

New York State Department of Health Delivery System Reform Incentive Payment (DSRIP) Program

Achievement Value (AV) Scorecard Finger Lakes Performing Provider Systems, Inc.

Print Summary Print All

	PPS Information					
Quarter	DY1, Q2 July 1, 2015 - September 30, 2015					
PPS	Finger Lakes Performing Provider Systems, Inc.					
PPS Number	9					

	Achievo	ement Value (AV) Scorecard	Summary				
		AV I	Data			Payme	nt Data	
Project Link (click on the purple link below to access each individual project report)	AVs Available	AVs Awarded	AV Adjustment	Net AVs Awarded	Payment Available	Payment Earned	High Performance Funds	Total Payment Earned
Domain I - Organizational (All Projects)	5.00	5.00	0.00	5.00	Organizati	ional funds are project's	e embedded w payment	ithin each
2.a.i	20.00	20.00	0.00	20.00	\$2,381,909.53	\$ 2,381,909.53	\$ -	\$2,381,909.53
2.b.iii	21.00	21.00	0.00	21.00	\$1,749,923.34	\$1,749,923.34	\$ -	\$1,749,923.34
2.b.iv	21.00	21.00	0.00	21.00	\$1,663,718.87	\$1,663,718.87	\$ -	\$1,663,718.87
2.b.vi	21.00	21.00	0.00	21.00	\$1,999,102.64	\$1,999,102.64	\$ -	\$1,999,102.64
2.d.i	10.00	10.00	0.00	10.00	\$1,466,921.05	\$1,466,921.05	\$ -	\$1,466,921.05
3.a.i	16.00	16.00	0.00	16.00	\$1,550,023.83	\$1,550,023.83	\$ -	\$1,550,023.83
3.a.ii	16.00	16.00	0.00	16.00	\$1,459,416.95	\$ 1,459,416.95	\$ -	\$1,459,416.95
3.a.v	8.00	8.00	0.00	8.00	\$1,701,363.95	\$1,701,363.95	\$ -	\$1,701,363.95
3.f.i	13.00	13.00	0.00	13.00	\$1,361,091.16	\$1,361,091.16	\$ -	\$1,361,091.16
4.a.iii	16.00	16.00	0.00	16.00	\$850,681.98	\$850,681.98	\$ -	\$850,681.98
4.b.ii	21.00	21.00	0.00	21.00	\$723,079.68	\$723,079.68	\$ -	\$723,079.68



New York State Department of Health Delivery System Reform Incentive Payment (DSRIP) Program

Print Summary
Print All

Achievement Value (AV) Scorecard Finger Lakes Performing Provider Systems, Inc.

AV Adjustments (Column F)								
Total	183.00	183.00	0.00	669.00	\$16,907,233	\$16,907,233	\$.	- \$16,907,2



Print

Achievement Value (AV) Scorecard DY1, Q2 July 1, 2015 - September 30, 2015 Finger Lakes Performing Provider Systems, Inc. - Domain 1 Organizational AVs

	Domain I Organizati	ional Scoresheet	:			
Domain I Organizational	Review Status	AVs Available	AVs Awarded	Adjustments	Net AVs	AV
Workforce Strategy	Complete	1.00	1.00	0.00	1.00	100%
Section 01 - Budget	Complete	1.00	1.00	0.00	1.00	100%
Section 02 - Governance	Complete	1.00	1.00	0.00	1.00	100%
Section 03 - Financial Sustainability	Complete	1.00	1.00	0.00	1.00	100%
Section 04 - Cultural Competency & Health Literacy	Complete	1.00	1.00	0.00	1.00	100%
Section 05 - IT Systems and Processes	Complete	N/A	N/A	N/A	N/A	N/A
Section 06 - Performance Reporting	Complete	N/A	N/A	N/A	N/A	N/A
Section 07 - Practitioner Engagement	Complete	N/A	N/A	N/A	N/A	N/A
Section 08 - Population Health Management	Complete	N/A	N/A	N/A	N/A	N/A
Section 09 - Clinical Integration	Complete	N/A	N/A	N/A	N/A	N/A
Section 10 - General Project Reporting	Complete	N/A	N/A	N/A	N/A	N/A
Total	Complete	5.00	5.00	0.00	5.00	100%

Net Organizational AVs Awarded: 5 out of 5

Hide Reviewer Comments

			Workforce S	Strategy			
Process Measure	AV Driving	Milestone	Required Due Date	Committed Due Date	Milestone Status	Reviewer Status	AV Awarde
Workforce Strategy							
Budget Jpdates				:			
		Define target workforce state (in line with DSRIP program's goals)	N/A Page	N/A	In Process	Pass & Ongoing	



Print

	PIIII					
		Create a workforce transition roadmap for achieving defined target workforce	N/A	N/A	In Process	Pass & Ongoing
dditional orkforce rategy		3. Perform detailed gap analysis between current state assessment of workforce and projected future state	N/A	N/A	Not Started	Pass & Ongoing
dget						
Jpdates non AV- driving)		4. Produce a compensation and benefit analysis, covering impacts on both retrained and redeployed staff, as well as new hires, particularly focusing on full and partial placements	N/A	N/A	In Process	Pass & Ongoing
		5. Develop training strategy	N/A	N/A	In Process	Pass & Ongoing
		Major Risks to Implementation & Risk Mitigation Strategies	N/A	N/A	In Process	Pass & Ongoing
		Major Dependencies on Organizational Workstreams	N/A	N/A	In Process	Pass & Ongoing
		Roles and Responsibilities	N/A	N/A	In Process	Pass & Ongoing
ditional orkforce						
trategy opic Areas		Key Stakeholders	N/A Page	N/A	In Process	Pass & Ongoing



Print		Fi	nger Lakes Perf	orming Provider	Systems, Inc Domain 1 Orga	ınizatioı
	IT Expectations	N/A	N/A	In Process	Pass & Ongoing	
	Progress Reporting	N/A	N/A	In Process	Pass & Ongoing	
		Total				1

			Section 01 -	Budget			
Process Measure	AV Driving	Milestone	Required Due Date	Committed Due Date	Milestone Status	Reviewer Status	AV Awarded
		Module 1.1 - PPS Budget Report (Baseline)	Ongoing	N/A	Completed	Pass & Complete	
		Module 1.2 - PPS Budget Report (Quarterly	Ongoing	N/A	In Process	Pass & Ongoing	
Quarterly Project							
Reports, Project		Module 1.3 - PPS Flow of Funds (Baseline)	Ongoing	N/A	Completed	Pass & Complete	1
Budget and Flow of							
Funds		Module 1.4 - PPS Flow of Funds (Quarterly)	Ongoing	N/A	In Process	Pass & Ongoing	
		Quarterly Progress Reports	N/A	N/A	In Process	Pass & Ongoing	
			Page	5			



Print

Achievement Value (AV) Scorecard DY1, Q2 July 1, 2015 - September 30, 2015 Finger Lakes Performing Provider Systems, Inc. - Domain 1 Organizational AVs

Total 1

			Section 02 - Go	overnance			
Process Measure	AV Driving	Milestone	Required Due Date	Committed Due Date	Milestone Status	Reviewer Status	AV Awarded
		1. Finalize governance structure and sub- committee structure	9/30/2015	9/30/2015	Completed	Pass & Complete	
Governance		Establish a clinical governance structure, including clinical quality	12/31/2015	12/31/2015	In Process	Pass & Ongoing	
Structure		committees for each DSRIP project	12/31/2013	12/31/2013	1111100033	1 433 & 011501115	
Updates							1
		3. Finalize bylaws and policies or Committee Guidelines where applicable	9/30/2015	9/30/2015	Completed	Pass & Complete	
Governance		Establish governance structure reporting and monitoring processes	12/31/2015	12/31/2015	In Process	Pass & Ongoing	
Process Update		reporting and monitoring processes					
		5. Finalize community engagement plan, including communications with the public and non-provider organizations (e.g. schools, churches, homeless services,	N/A	12/31/2015	In Process	Pass & Ongoing	
					•		
		6. Finalize partnership agreements or contracts with CBOs	N/A	3/31/2016	In Process	Pass & Ongoing	
۸ ddi+ic معا							
Additional Governance Milestones (non AV-		7. Finalize agency coordination plan aimed at engaging appropriate public sector agencies at state and local levels (e.g. local departments of health and	N/A	3/31/2016	In Process	Pass & Ongoing	N/A



	Print			,	J		
urivirig <i>j</i>							
		8. Finalize workforce communication and engagement plan	N/A	3/31/2016	In Process	Pass & Ongoing	
		9. Inclusion of CBOs in PPS Implementation	N/A	3/31/2016	In Process	Pass & Ongoing	
		Major Risks to Implementation & Risk Mitigation Strategies	N/A	N/A	In Process	Pass & Ongoing	
		Major Dependencies on Organizational Workstreams	N/A	N/A	In Process	Pass & Ongoing	
		Roles and Responsibilities	N/A	N/A	In Process	Pass & Ongoing	
Additional Governance Topic Areas		Key Stakeholders	N/A	N/A	In Process	Pass & Ongoing	N/A
		IT Expectations	N/A	N/A	In Process	Pass & Ongoing	
		Progress Reporting	N/A	N/A	In Process	Pass & Ongoing	
			Total				1



Print

		Sec	ction 03 - Financi	al Sustainability			
Process Measure	AV Driving	Milestone	Required Due Date	Committed Due Date	Milestone Status	Reviewer Status	AV Award
		1. Finalize PPS finance structure, including reporting structure	12/31/2015	12/31/2015	In Process	Pass & Ongoing	
Financial Stability		2. Perform network financial health current state assessment and develop financial sustainability strategy to address key issues.	3/31/2016	3/31/2016	In Process	Pass & Ongoing	
Update							
		3. Finalize Compliance Plan consistent with New York State Social Services Law 363-d	12/31/2015	12/31/2015	In Process	Pass & Ongoing	1
							_
PPS		4. Develop detailed baseline assessment of revenue linked to value-based payment, preferred compensation modalities for different provider-types	3/31/2016	3/31/2016	In Process	Pass & Ongoing	
Transition to Value							
Based Payment System		5. Finalize a plan towards achieving 90% value-based payments across network by year 5 of the waiver at the latest	12/31/2016	12/31/2016	In Process	Pass & Ongoing	
		6. Put in place Level 1 VBP arrangement for PCMH/APC care and one other care bundle or subpopulation	TBD	N/A	N/A	N/A	
Additional							



		Total				1
	Progress Reporting	N/A	N/A	In Process	Pass & Ongoing	
	IT Expectations	N/A	N/A	In Process	Pass & Ongoing	
Stability Topic Areas	Key Stakeholders	N/A	N/A	In Process	Pass & Ongoing	IV/A
Additional Financial						N/A
	Roles and Responsibilities	N/A	N/A	In Process	Pass & Ongoing	
	Major Dependencies on Organizational Workstreams	N/A	N/A	In Process	Pass & Ongoing	
	Major Risks to Implementation & Risk Mitigation Strategies	N/A	N/A	In Process	Pass & Ongoing	
	terms of total dollars) captured in at least Level 1 VBPs, and ≥ 70% of total costs	TBD	N/A	N/A	N/A	
System	8. ≥90% of total MCO-PPS payments (in	TDD	N1/A	N1/A	N/A	
Based Payment						
Transition to Value	Level 1 VBPs, and ≥ 30% of these costs through Level 2 VBPs or higher	TBD	N/A	N/A	N/A	N/A
PPS	7. Contract 50% of care-costs through					



Print

Section 04 - Cultural Competency & Health Literacy							
Process Measure	AV Driving	Milestone	Required Due Date	Committed Due Date	Milestone Status	Reviewer Status	AV Awarded
		Finalize cultural competency / health literacy strategy.	12/31/2015	12/31/2015	In Process	Pass & Ongoing	
Cultural							
Competency /Health Literacy		2. Develop a training strategy focused on addressing the drivers of health disparities (beyond the availability of language-appropriate material).	6/30/2016	6/30/2016	In Process	Pass & Ongoing	1
		Major Risks to Implementation & Risk Mitigation Strategies	N/A	N/A	In Process	Pass & Ongoing	
		Major Dependencies on Organizational Workstreams	N/A	N/A	In Process	Pass & Ongoing	
Additional		Roles and Responsibilities	N/A	N/A	In Process	Pass & Ongoing	
Cultural Competency							N1/A
/Health Literacy		Key Stakeholders	N/A	N/A	In Process	Pass & Ongoing	N/A
Topic Areas							
		IT Expectations	N/A	N/A	In Process	Pass & Ongoing	
		Progress Reporting	N/A	N/A	In Process	Pass & Ongoing	



Save & Return

Print

Achievement Value (AV) Scorecard DY1, Q2 July 1, 2015 - September 30, 2015 Finger Lakes Performing Provider Systems, Inc. - Domain 1 Organizational AVs

Total 1

Section 05 - IT Systems and Processes							
Process Measure	AV Driving	Milestone	Required Due Date	Committed Due Date	Milestone Status	Reviewer Status	AV Awarded
		1. Perform current state assessment of IT capabilities across network, identifying any critical gaps, including readiness for data sharing and the implementation of interoperable IT platform(s).	N/A	6/30/2016	In Process	Pass & Ongoing	
		Develop an IT Change Management Strategy.	N/A	6/30/2016	In Process	Pass & Ongoing	
T Systems —							
and Processes		3. Develop roadmap to achieving clinical data sharing and interoperable systems across PPS network	N/A	9/30/2016	In Process	Pass & Ongoing	N/A
		4. Develop a specific plan for engaging attributed members in Qualifying Entities	N/A	9/30/2016	In Process	Pass & Ongoing	
		5. Develop a data security and confidentiality plan.	N/A	9/30/2016	In Process	Pass & Ongoing	
		This milestone is Pass and Ongoing pending final review of security workbooks by DOH					
		Major Risks to Implementation & Risk Mitigation Strategies	N/A	N/A	In Process	Pass & Ongoing	



	Total						0
		Progress Reporting	N/A	N/A	In Process	Pass & Ongoing	
Topic Areas		Key Stakeholders	N/A	N/A	In Process	Pass & Ongoing	
Processes Topic Areas							N/A
IT Systems		Roles and Responsibilities	N/A	N/A	In Process	Pass & Ongoing	
Additional							
		Major Dependencies on Organizational Workstreams	N/A	N/A	In Process	Pass & Ongoing	
	PIIII						

	Section 06 - Performance Reporting						
Process Measure	AV Driving	Milestone	Required Due Date	Committed Due Date	Milestone Status	Reviewer Status	AV Awarded
Doufousses		Establish reporting structure for PPS-wide performance reporting and communication.	N/A	9/30/2016	In Process	Pass & Ongoing	N/A
Performanc e Reporting		2. Develop training program for organizations and individuals throughout the network, focused on clinical quality and performance reporting.	N/A	12/31/2017	In Process	Pass & Ongoing	N/A
		Major Risks to Implementation & Risk Mitigation Strategies	N/A	N/A	In Process	Pass & Ongoing	
			Page 1	12			

0



Save & Return

Achievement Value (AV) Scorecard DY1, Q2 July 1, 2015 - September 30, 2015 Finger Lakes Performing Provider Systems, Inc. - Domain 1 Organizational AVs

	Print		Fi	inger Lakes Perf	orming Provide	r Systems, Inc. - Domain 1 Orga	ınizational A
		Major Dependencies on Organizational Workstreams	N/A	N/A	In Process	Pass & Ongoing	
		Roles and Responsibilities	N/A	N/A	In Process	Pass & Ongoing	
Additional Performanc							N/A
e Reporting Topic Areas		Key Stakeholders	N/A	N/A	In Process	Pass & Ongoing	14//
		IT Expectations	N/A	N/A	In Process	Pass & Ongoing	
		Progress Reporting	N/A	N/A	In Process	Pass & Ongoing	

Section 07 - Practitioner Engagement							
Process Measure	AV Driving	Milestone	Required Due Date	Committed Due Date	Milestone Status	Reviewer Status	AV Awarded
		1. Develop Practitioners communication and engagement plan.	N/A	12/31/2015	In Process	Pass & Ongoing	
Practitioner Engagement		2. Develop training / education plan targeting practioners and other professional groups, designed to educate them about the DSRIP program and your PPS-specific quality improvement agenda.	N/A	3/31/2016	In Process	Pass & Ongoing	N/A
		Page 13					

Total



Print

		Major Risks to Implementation & Risk Mitigation Strategies	N/A	N/A	In Process	Pass & Ongoing		
		Major Dependencies on Organizational Workstreams	N/A	N/A	In Process	Pass & Ongoing		
		Roles and Responsibilities	N/A	N/A	In Process	Pass & Ongoing		
Additional Practitioner							N/A	
Engagement Topic Areas		Key Stakeholders	N/A	N/A	In Process	Pass & Ongoing	N/A	
		IT Expectations	N/A	N/A	In Process	Pass & Ongoing		
		Progress Reporting	N/A	N/A	In Process	Pass & Ongoing		
	Total							

	Section 08 - Population Health Management						
Process	AV	Milestone	Required Due	Committed Due	Milestone	Reviewer Status	AV Awarded
Measure	Driving	Willestone	Date	Date	Status	Neviewer status	AV Awarucu
		Develop population health management roadmap.	N/A	3/31/2016	In Process	Pass & Ongoing	N/A
Population							IN/A
Health		2. Finalize PPS-wide bed reduction plan.	N/A	9/30/2016	In Process	Pass & Ongoing	N/A



	Print								
							IN/PA		
		Major Risks to Implementation & Risk Mitigation Strategies	N/A	N/A	In Process	Pass & Ongoing			
		Major Dependencies on Organizational Workstreams	N/A	N/A	In Process	Pass & Ongoing			
Additional Population		Roles and Responsibilities	N/A	N/A	In Process	Pass & Ongoing	N/A		
Health Topic Areas		Key Stakeholders	N/A	N/A	In Process	Pass & Ongoing			
		IT Expectations	N/A	N/A	In Process	Pass & Ongoing			
		Progress Reporting	N/A	N/A	In Process	Pass & Ongoing			
			Total				0		

Section 09 - Clinical Integration							
Process Measure	AV Driving	Milestone	Required Due Date	Committed Due Date	Milestone Status	Reviewer Status	AV Awarded
		Perform a clinical integration 'needs assessment'.	N/A	3/31/2016	In Process	Pass & Ongoing	N/A
Clinical							IN/A



Save & Return Print

Total							0		
		Progress Reporting	N/A	N/A	In Process	Pass & Ongoing			
		IT Expectations	N/A	N/A	In Process	Pass & Ongoing			
·									
Integration Topic Areas		Key Stakeholders	N/A	N/A	In Process	Pass & Ongoing	N/A		
Additional Clinical							N/A		
		Roles and Responsibilities	N/A	N/A	In Process	Pass & Ongoing			
		Major Dependencies on Organizational Workstreams	N/A	N/A	In Process	Pass & Ongoing			
		Major Risks to Implementation & Risk Mitigation Strategies	N/A	N/A	In Process	Pass & Ongoing			
							IN/A		
Integration		2. Develop a Clinical Integration strategy.	N/A	9/30/2016	In Process	Pass & Ongoing	N/A		



Print

Achievement Value (AV) Scorecard DY1, Q2 July 1, 2015 - September 30, 2015 Finger Lakes Performing Provider Systems, Inc. - Project 2.a.i

Project Snapshot						
Project Domain System Transformation Projects (Domain 2)						
Project ID 2.a.i						
	Create an Integrated Delivery System focused on					
Project Title	Evidence Based Medicine and Population Health					
	Management					

Payment Snapshot					
Payment Available (DY1)	\$	11,909,547.66			
DY1 Payment Earned to Date	\$	7,145,728.59			
DY1 Payment Not Earned to Date	\$	-			
DY1 Funding Remaining	\$	4,763,819.06			
Funding Available for Distribution DY1Q2	\$	2,381,909.53			

	2.a.i Scoresheet								
Domain	Component	Review Status	AVs Available	Net AVs Awarded	Percentage AV	Domain Funding % (DY1)	Domain Funding % (DY1, Q2)	Payment Available (\$)	Net Payment Earned (\$)
	Domain 1 Organizational	Complete	5.00	5.00	100%		10%	1,190,955	
Domain 1	Project Implementation Speed	N/A	0.00	0.00	0%	80%			1,190,955
	Patient Engagement Speed	N/A	0.00	0.00	0%				
	Domain 1 Subtotal		5.00	5.00	100%	80%	10%	1,190,955	1,190,955
Domain 2	Domain 2 Pay for Reporting (P4R)	Complete	15.00	15.00	100%	20%	10%	1,190,955	1,190,955
Domain 2	Domain 2 Pay for Performance (P4P)	N/A	N/A	N/A	N/A	0%	0%	-	-
	Domain 2 Subtotal			15.00	100%	20%	10%	1,190,955	1,190,955
	Total	Complete	20.00	20.00	100%	100%	20%	2,381,910	2,381,910

Total Project 2.a.i AVs Awarded: 20 out of 20

Hide Reviewer Comments

	Domain 1 Project Milestones - Project 2.a.i								
AV Driving	Project Requirement and Metric/Deliverable	Required Due Date	Committed Due Date	Milestone Status	Reviewer Status	AVs Awarded			
	Module 1 - Major risks to implementation and mitigation strategies	Ongoing	N/A	In Process	Pass & Ongoing	N/A			
	Module 2 - Project Implementation Speed	Ongoing	N/A	Please Select	Pass & Ongoing	N/A			
Total						0.00			
	Page 1	7							



Print

Project Requirement and Metric/Deliverable	Required Due Date	Committed Due Date	Milestone Status	Reviewer Status	AVs Awarded
viders must be included in the Integrated Delivery System. If include all medical, behavioral, post-acute, long-term munity-based service providers within the PPS network; the IDS structure must include payers and social service as necessary to support its strategy.	3/31/2018	3/31/2018	In Process	Pass & Ongoing	N/A
nering HH and ACO population health management apabilities to implement the PPS' strategy towards an IDS.	3/31/2017	9/30/2016	In Process	Pass & Ongoing	N/A
ents receive appropriate health care and community ding medical and behavioral health, post-acute care, long public health services.	3/31/2017	3/31/2017	In Process	Pass & Ongoing	N/A
call PPS safety net providers are actively sharing EHR ocal health information exchange/RHIO/SHIN-NY and information among clinical partners, including directed ure messaging), alerts and patient record look up, by the stration Year (DY) 3.	3/31/2018	3/31/2018	In Process	Pass & Ongoing	N/A
EHR systems used by participating safety net providers and PCMH Level 3 standards and/or APCM by the stration Year 3.	3/31/2018	3/31/2018	In Process	Pass & Ongoing	N/A
pulation health management by actively using EHRs and rms, including use of targeted patient registries, for all afety net providers.	3/31/2018	12/31/2017	In Process	Pass & Ongoing	N/A
rms, including	use of targeted patient registries, for all	use of targeted patient registries, for all 3/31/2018	use of targeted patient registries, for all 3/31/2018 12/31/2017	use of targeted patient registries, for all 3/31/2018 12/31/2017 In Process	use of targeted patient registries, for all 3/31/2018 12/31/2017 In Process Pass & Ongoing



	Print		Finger Lak	es Performin	g Provider Systems, Inc	Project 2.a.i
	7. Achieve 2014 Level 3 PCMH primary care certification and/or meet state-determined criteria for Advanced Primary Care Models for all participating PCPs, expand access to primary care providers, and meet EHR Meaningful Use standards by the end of DY 3.	3/31/2018	3/31/2018	In Process	Pass & Ongoing	N/A
	8. Contract with Medicaid Managed Care Organizations and other payers, as appropriate, as an integrated system and establish value-based payment arrangements.	3/31/2018	9/30/2016	In Process	Pass & Ongoing	N/A
	9. Establish monthly meetings with Medicaid MCOs to discuss utilization trends, performance issues, and payment reform.	3/31/2017	9/30/2016	In Process	Pass & Ongoing	N/A
	10. Re-enforce the transition towards value-based payment reform by aligning provider compensation to patient outcomes.	3/31/2018	3/31/2018	In Process	Pass & Ongoing	N/A
	11. Engage patients in the integrated delivery system through outreach and navigation activities, leveraging community health workers, peers, and culturally competent community-based organizations, as	3/31/2018	3/31/2018	In Process	Pass & Ongoing	N/A
Total						0.00

	Domain 2 Pay for Performance and Pay for Reporting - Project 2.a.i (all Milestones are P4R in DY1)						
AV Driving	Measure	Reviewer Status	AVs Awarded				
	Adult Access to Preventive or Ambulatory Care - 20 to 44 years	Pass & Ongoing	0.3333333				
	Adult Access to Preventive or Ambulatory Care - 45 to 64 years	Pass & Ongoing	0.3333333				



Print

Adult Access to Preventive or Ambulatory Care - 65 and older CAHPS Measures - Care Coordination with provider up-to-date about care received from other providers CAHPS Measures - Care Coordination with provider up-to-date about care received from other providers Pass & Ongoing 1 Children's Access to Primary Care- 12 to 24 months Pass & Ongoing 0.25 Children's Access to Primary Care- 25 months to 6 years Pass & Ongoing 0.25 Children's Access to Primary Care- 7 to 11 years Pass & Ongoing 0.25 Children's Access to Primary Care- 12 to 19 years Pass & Ongoing 0.25 Helpful, Courteous, and Respectful Office Staff (Q24 and 25) Pass & Ongoing 0.5 H-CAHPS - Care Transition Metrics	Time		
Children's Access to Primary Care- 12 to 24 months Children's Access to Primary Care- 25 months to 6 years Children's Access to Primary Care- 7 to 11 years Pass & Ongoing 0.25 Children's Access to Primary Care- 7 to 11 years Pass & Ongoing 0.25 Children's Access to Primary Care- 12 to 19 years Pass & Ongoing 0.25 Getting Timely Appointments, Care and information (Q6, 8, 10, and 12) Pass & Ongoing 0.5 Helpful, Courteous, and Respectful Office Staff (Q24 and 25) Pass & Ongoing 0.5	Adult Access to Preventive or Ambulatory Care - 65 and older	Pass & Ongoing	0.3333333
Children's Access to Primary Care- 12 to 24 months Children's Access to Primary Care- 25 months to 6 years Children's Access to Primary Care- 7 to 11 years Pass & Ongoing 0.25 Children's Access to Primary Care- 7 to 11 years Pass & Ongoing 0.25 Children's Access to Primary Care- 12 to 19 years Pass & Ongoing 0.25 Getting Timely Appointments, Care and information (Q6, 8, 10, and 12) Pass & Ongoing 0.5 Helpful, Courteous, and Respectful Office Staff (Q24 and 25) Pass & Ongoing 0.5			
Children's Access to Primary Care- 25 months to 6 years Children's Access to Primary Care- 7 to 11 years Pass & Ongoing 0.25 Children's Access to Primary Care- 12 to 19 years Pass & Ongoing 0.25 Getting Timely Appointments, Care and information (Q6, 8, 10, and 12) Pass & Ongoing 0.5 Helpful, Courteous, and Respectful Office Staff (Q24 and 25) Pass & Ongoing 0.5	CAHPS Measures - Care Coordination with provider up-to-date about care received from other providers	Pass & Ongoing	1
Children's Access to Primary Care- 25 months to 6 years Children's Access to Primary Care- 7 to 11 years Pass & Ongoing 0.25 Children's Access to Primary Care- 12 to 19 years Pass & Ongoing 0.25 Getting Timely Appointments, Care and information (Q6, 8, 10, and 12) Pass & Ongoing 0.5 Helpful, Courteous, and Respectful Office Staff (Q24 and 25) Pass & Ongoing 0.5			
Children's Access to Primary Care- 7 to 11 years Children's Access to Primary Care- 12 to 19 years Children's Access to Primary Care- 12 to 19 years Pass & Ongoing 0.25 Getting Timely Appointments, Care and information (Q6, 8, 10, and 12) Pass & Ongoing 0.5 Helpful, Courteous, and Respectful Office Staff (Q24 and 25) Pass & Ongoing 0.5	Children's Access to Primary Care- 12 to 24 months	Pass & Ongoing	0.25
Children's Access to Primary Care- 7 to 11 years Children's Access to Primary Care- 12 to 19 years Children's Access to Primary Care- 12 to 19 years Pass & Ongoing 0.25 Getting Timely Appointments, Care and information (Q6, 8, 10, and 12) Pass & Ongoing 0.5 Helpful, Courteous, and Respectful Office Staff (Q24 and 25) Pass & Ongoing 0.5			
Children's Access to Primary Care- 12 to 19 years Pass & Ongoing 0.25 Getting Timely Appointments, Care and information (Q6, 8, 10, and 12) Pass & Ongoing 0.5 Helpful, Courteous, and Respectful Office Staff (Q24 and 25) Pass & Ongoing 0.5	Children's Access to Primary Care- 25 months to 6 years	Pass & Ongoing	0.25
Children's Access to Primary Care- 12 to 19 years Pass & Ongoing 0.25 Getting Timely Appointments, Care and information (Q6, 8, 10, and 12) Pass & Ongoing 0.5 Helpful, Courteous, and Respectful Office Staff (Q24 and 25) Pass & Ongoing 0.5			
Getting Timely Appointments, Care and information (Q6, 8, 10, and 12) Pass & Ongoing 0.5 Helpful, Courteous, and Respectful Office Staff (Q24 and 25) Pass & Ongoing 0.5	Children's Access to Primary Care- 7 to 11 years	Pass & Ongoing	0.25
Getting Timely Appointments, Care and information (Q6, 8, 10, and 12) Pass & Ongoing 0.5 Helpful, Courteous, and Respectful Office Staff (Q24 and 25) Pass & Ongoing 0.5			
Helpful, Courteous, and Respectful Office Staff (Q24 and 25) Pass & Ongoing 0.5	Children's Access to Primary Care- 12 to 19 years	Pass & Ongoing	0.25
Helpful, Courteous, and Respectful Office Staff (Q24 and 25) Pass & Ongoing 0.5			
	Getting Timely Appointments, Care and information (Q6, 8, 10, and 12)	Pass & Ongoing	0.5
H-CAHPS – Care Transition Metrics Pass & Ongoing 1	Helpful, Courteous, and Respectful Office Staff (Q24 and 25)	Pass & Ongoing	0.5
H-CAHPS – Care Transition Metrics Pass & Ongoing 1			
	H-CAHPS – Care Transition Metrics	Pass & Ongoing	1
Medicaid Spending on ER and Inpatient Services ± Page 20 Pass & Ongoing 1	Medicaid Spending on ER and Inpatient Services ± Page 20	Pass & Ongoing	1



Print

rillit		
Medicaid spending on Primary Care and community based behavioral health care	Pass & Ongoing	1
PDI 90– Composite of all measures +/-	Pass & Ongoing	1
Percent of eligible providers with participating agreements with RHIOs, meeting Meaningful Use criteria and able to participate in bidirectional exchange	Pass & Ongoing	1
Percent of PCP meeting PCMH (NCQA) or Advance Primary Care (SHIP) standards	Pass & Ongoing	1
Percent of total Medicaid provider reimbursement received through sub-capitation or other forms of non-FFS reimbursement	Pass & Ongoing	1
Potentially Avoidable Emergency Room Visits	Pass & Ongoing	1
Potentially Avoidable Readmissions	Pass & Ongoing	1
PQI 90 – Composite of all measures +/-	Pass & Ongoing	1
Primary Care - Length of Relationship - Q3	Pass & Ongoing	0.5
Page 21		



New York State Department of Health Delivery System Reform Incentive Payment (DSRIP) Program

Save & Return Achievement Value (AV) Scorecard DY1, Q2 July 1, 2015 - Septemb Finger Lakes Performing Provider Systems, Inc F				
Primary Care - Usual Source of Care - Q2	Pass & Ongoing	0.5		
Total		15.00		



Print

Achievement Value (AV) Scorecard DY1, Q2 July 1, 2015 - September 30, 2015 Finger Lakes Performing Provider Systems, Inc. - Project 2.b.iii

Project Snapshot					
Project Domain	System Transformation Projects				
Project ID	2.b.iii				
Project Title	ED care triage for at-risk populations				

Payment Snapshot					
Payment Available (DY1)	\$	8,749,616.72			
DY1 Payment Earned to Date	\$	5,249,770.03			
DY1 Payment Not Earned to Date	\$	-			
DY1 Funding Remaining	\$	3,499,846.69			
Funding Available for Distribution DY1Q2	\$	1,749,923.34			

	2.b.iii Scoresheet								
Domain	Component	Review Status	AVs Available	Net AVs Awarded	Percentage AV	Domain Funding % (DY1)	Domain Funding % (DY1, Q2)	Payment Available (\$)	Net Payment Earned (\$)
	Domain 1 Organizational	Complete	5.00	5.00	100%		0% 10%		874,962
Domain 1	Project Implementation Speed	N/A	0.00	0.00	0%	80%		874,962	
	Patient Engagement Speed	Complete	1.00	1.00	100%				
	Domain 1 Subtotal		6.00	6.00	100%	80%	10%	874,962	874,962
Domain 2	Domain 2 Pay for Reporting (P4R)	Complete	15.00	15.00	100%	20%	10%	874,962	874,962
Domain 2	Domain 2 Pay for Performance (P4P	N/A	N/A	N/A	N/A	0%	0%	-	-
	Domain 2 Subtotal			15.00	100%	20%	10%	874,962	874,962
	Total	Complete	21.00	21.00	100%	100%	20%	1,749,923	1,749,923

Total Project 2.b.iii AVs Awarded: 21 out of 21

Hide Reviewer Comments

	Domain 1 Project Milest	ones - Projec	t 2.b.iii			
AV Driving	Project Requirement and Metric/Deliverable	Required Due Date	Committed Due Date	Milestone Status	Reviewer Status	AVs Awarded
	Module 1 - Major risks to implementation and mitigation strategies	Ongoing	N/A	In Process	Pass & Ongoing	N/A
	Module 2 - Project Implementation Speed	Ongoing	N/A	Please Select	Pass & Ongoing	N/A



Achievement Value (AV) Scorecard DY1, Q2 July 1, 2015 - September 30, 2015 Finger Lakes Performing Provider Systems, Inc. - Project 2.b.iii

Print

Module 3 - Patient Engagement Speed	Ongoing	N/A	In Process	Pass & Ongoing	1	
Total						

	Domain 1 Project Prescribed N	Milestones - F	Project 2.b.iii			
AV Driving	Project Requirement and Metric/Deliverable	Required Due Date	Committed Due Date	Milestone Status	Reviewer Status	AVs Awarded
	1. Establish ED care triage program for at-risk populations	3/31/2018	3/31/2018	In Process	Pass & Ongoing	N/A
	Participating EDs will establish partnerships to community primary Participating EDs will establish partnerships to community primary Participating EDs will establish partnerships to community primary					
•	care providers with an emphasis on those that are PCMHs and have open access scheduling. a. Achieve NCQA 2014 Level 3 Medical Home standards or NYS Advanced Primary Care Model standards by the end of DSRIP Year 3. b. Develop process and procedures to establish connectivity between the emergency department and community primary care providers.	3/31/2018	3/31/2018	In Process	Pass & Ongoing	N/A
	For patients presenting with minor illnesses who do not have a					
	primary care provider: a. Patient navigators will assist the presenting patient to receive an immediate appointment with a primary care provider, after required medical screening examination, to validate a non-emergency need. b. Patient navigator will assist the patient with identifying and accessing needed community support resources. c. Patient navigator will assist the member in receiving a timely appointment with that provider's office (for patients with a primary care	3/31/2018	3/31/2018	In Process	Pass & Ongoing	N/A
	4. Established graterale allowing ED and first years and as a good as					
	4. Established protocols allowing ED and first responders - under supervision of the ED practitioners - to transport patients with non-acute disorders to alternate care sites including the PCMH to receive more appropriate level of care. (This requirement is optional.)	3/31/2017 24	3/31/2017	On Hold	Pass & Ongoing	N/A

0.00



Save & Return

Achievement Value (AV) Scorecard DY1, Q2 July 1, 2015 - September 30, 2015

Finaer Lakes Performina Provider Systems, Inc. - Project 2.b.iii

	Print		Finger Lake	s Performing	Provider Systems, Inc F	roject 2.b.iii
	5. Use EHRs and other technical platforms to track all patients engaged in the project.	3/31/2017	6/30/2016	In Process	Pass & Ongoing	N/A

Total

Domain 2 Pay for Performance and Pay for Reporting - Project 2.b.iii (all Milestones are P4R in DY1) **AV Driving** Measure **Reviewer Status** AVs Awarded Adult Access to Preventive or Ambulatory Care - 20 to 44 years Pass & Ongoing 0.3333333 Adult Access to Preventive or Ambulatory Care - 45 to 64 years Pass & Ongoing 0.3333333 Adult Access to Preventive or Ambulatory Care - 65 and older Pass & Ongoing 0.3333333 CAHPS Measures - Care Coordination with provider up-to-date about care received from other providers Pass & Ongoing 1 Children's Access to Primary Care- 12 to 19 years Pass & Ongoing 0.25 Children's Access to Primary Care- 12 to 24 months Pass & Ongoing 0.25 Children's Access to Primary Care- 25 months to 6 years Pass & Ongoing 0.25 Page 25



Print	, .	-
Children's Access to Primary Care- 7 to 11 years	Pass & Ongoing	0.25
Getting Timely Appointments, Care and information (Q6, 8, 10, and 12)	Pass & Ongoing	0.5
Helpful, Courteous, and Respectful Office Staff (Q24 and 25)	Pass & Ongoing	0.5
H-CAHPS – Care Transition Metrics	Pass & Ongoing	1
Medicaid Spending on ER and Inpatient Services ±	Pass & Ongoing	1
Medicaid spending on Primary Care and community based behavioral health care	Pass & Ongoing	1
PDI 90– Composite of all measures +/-	Pass & Ongoing	1
Percent of eligible providers with participating agreements with RHIOs, meeting Meaningful Use criteria and able to participate in bidirectional exchange	Pass & Ongoing	1
Percent of PCP meeting PCMH (NCQA) or Advance Primary Care (SHIP) standards	Pass & Ongoing	1
	Children's Access to Primary Care- 7 to 11 years Getting Timely Appointments, Care and information (Q6, 8, 10, and 12) Helpful, Courteous, and Respectful Office Staff (Q24 and 25) H-CAHPS – Care Transition Metrics Medicaid Spending on ER and Inpatient Services ± Medicaid spending on Primary Care and community based behavioral health care PDI 90– Composite of all measures +/- Percent of eligible providers with participating agreements with RHIOs, meeting Meaningful Use criteria and able to participate in bidirectional exchange	Getting Timely Appointments, Care and information (Q6, 8, 10, and 12) Pass & Ongoing Helpful, Courteous, and Respectful Office Staff (Q24 and 25) Pass & Ongoing H-CAHPS – Care Transition Metrics Pass & Ongoing Medicaid Spending on ER and Inpatient Services ± Pass & Ongoing Medicaid spending on Primary Care and community based behavioral health care Pass & Ongoing PDI 90– Composite of all measures +/- Pass & Ongoing Percent of eligible providers with participating agreements with RHIOs, meeting Meaningful Use criteria and able to participate in bidirectional exchange



Print		
Percent of total Medicaid provider reimbursement received through sub-capitation or other forms of non-FFS reimbursement	Pass & Ongoing	1
Potentially Avoidable Emergency Room Visits	Pass & Ongoing	1
Potentially Avoidable Readmissions	Pass & Ongoing	1
PQI 90 – Composite of all measures +/-	Pass & Ongoing	1
Primary Care - Length of Relationship - Q3	Pass & Ongoing	0.5
Primary Care - Usual Source of Care - Q2	Pass & Ongoing	0.5
Total		15.00



Save & Return

Print

Achievement Value (AV) Scorecard DY1, Q2 July 1, 2015 - September 30, 2015 Finger Lakes Performing Provider Systems, Inc. - Project 2.b.iv

	Project Snapshot							
Project Domain	System Transformation Projects (Domain 2)							
Project ID	2.b.iv							
Project Title	Care transitions intervention patients with a care transition plan developed prior to discharge.							

Payment Snapshot								
Payment Available (DY1)	\$	8,318,594.37						
DY1 Payment Earned to Date	\$	4,991,156.62						
DY1 Payment Not Earned to Date	\$	-						
DY1 Funding Remaining	\$	3,327,437.75						
Funding Available for Distribution DY1Q2	\$	1,663,718.87						

	2.b.iv Scoresheet														
Domain	Component	Review Status	AVs Available	Net AVs Awarded	Percentage AV	Domain Funding % (DY1)	Domain Funding % (DY1, Q2)	Payment Available (\$)	Net Payment Earned (\$)						
	Domain 1 Organizational	Complete	5.00	5.00	100%	80%									
Domain 1	Project Implementation Speed	N/A	0.00	0.00	0%		10%	831,859	831,859						
	Patient Engagement Speed	Complete	1.00	1.00	100%										
	Domain 1 Subtotal		6.00	6.00	100%	80%	10%	831,859	831,859						
Domain 2	Domain 2 Pay for Reporting (P4R)	Complete	15.00	15.00	100%	20%	10%	831,859	831,859						
Domain 2	Domain 2 Pay for Performance (P4P	N/A	N/A	N/A	N/A	0%	0%	-	-						
	Domain 2 Subtotal			15.00	100%	20%	10%	831,859	831,859						
	Total Complete		21.00	21.00	100%	100%	20%	1,663,719	1,663,719						

Total Project 2.b.iv AVs Awarded: 21 out of 21

Hide Reviewer Comments

	Domain 1 Project Milestones - Project 2.b.iv									
AV Driving	Project Requirement and Metric/Deliverable	Required Due Date	Committed Due Date	Milestone Status	Reviewer Status	AVs Awarded				
	Module 1 - Major risks to implementation and mitigation strategies	Ongoing	N/A	In Process	Pass & Ongoing	N/A				
	Module 2 - Project Implementation Speed	Ongoing	N/A	Please Select	Pass & Ongoing	N/A				

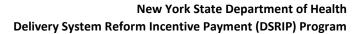


Achievement Value (AV) Scorecard DY1, Q2 July 1, 2015 - September 30, 2015 Finger Lakes Performing Provider Systems, Inc. - Project 2.b.iv

Time					
Module 3 - Patient Engagement Speed	Ongoing	N/A	In Process	Pass & Ongoing	1

Total 1.00

V Driving	Project Requirement and Metric/Deliverable	Required Due Date	Committed Due Date	Milestone Status	Reviewer Status	AVs Awarded
	 Develop standardized protocols for a Care Transitions Intervention Model with all participating hospitals, partnering with a home care service or other appropriate community agency. 	3/31/2017	3/31/2017	In Process	Pass & Ongoing	N/A
		ı				
	2. Engage with the Medicaid Managed Care Organizations and Health Homes to develop transition of care protocols that will ensure appropriate post-discharge protocols are followed.	3/31/2017	3/31/2017	In Process	Pass & Ongoing	N/A
				'		
	3. Ensure required social services participate in the project.	3/31/2017	3/31/2018	In Process	Pass & Ongoing	N/A
	4. Transition of care protocols will include early notification of planned discharges and the ability of the transition care manager to visit the patient in the hospital to develop the transition of care services.	3/31/2017	3/31/2017	In Process	Pass & Ongoing	N/A
	5. Protocols will include care record transitions with timely updates provided to the members' providers, particularly primary care provider.	3/31/2017	3/31/2017	In Process	Pass & Ongoing	N/A
	6. Ensure that a 30-day transition of care period is established.	3/31/2017	3/31/2017	In Process	Pass & Ongoing	N/A





Achievement Value (AV) Scorecard DY1, Q2 July 1, 2015 - September 30, 2015 Finger Lakes Performing Provider Systems, Inc. - Project 2.b.iv

Print

	7. Use EHRs and other technical platforms to track all patients engaged in the project.	3/31/2017	3/31/2017	In Process	Pass & Ongoing	N/A
Total						0.00

	Domain 2 Pay for Performance and Pay for Reporting - Project 2.b.iv (all Milestones are P4R in DY1)						
AV Driving	Measure	Reviewer Status	AVs Awarded				
	Adult Access to Preventive or Ambulatory Care - 20 to 44 years	Pass & Ongoing	0.3333333				
	Adult Access to Preventive or Ambulatory Care - 45 to 64 years	Pass & Ongoing	0.3333333				
	Adult Access to Preventive or Ambulatory Care - 65 and older	Pass & Ongoing	0.3333333				
	CAHPS Measures - Care Coordination with provider up-to-date about care received from other providers	Pass & Ongoing	1				
	Children's Access to Primary Care- 12 to 19 years	Pass & Ongoing	0.25				
	Children's Access to Primary Care- 12 to 24 months	Pass & Ongoing	0.25				
	Children's Access to Primary Care- 25 months to 6 years	Pass & Ongoing	0.25				
	Page 30						



Save & Return Print

	Children's Access to Primary Care- 7 to 11 years	Pass & Ongoing	0.25
	Getting Timely Appointments, Care and information (Q6, 8, 10, and 12)	Pass & Ongoing	0.5
	Halaful Courteque and Demostful Office Staff (O24 and 25)	Dans & Ouncinn	0.5
	Helpful, Courteous, and Respectful Office Staff (Q24 and 25)	Pass & Ongoing	0.5
	H-CAHPS – Care Transition Metrics	Pass & Ongoing	1
_			
	Medicaid Spending on ER and Inpatient Services ±	Pass & Ongoing	1
	Medicaid spending on Primary Care and community based behavioral health care	Pass & Ongoing	1
	PDI 90– Composite of all measures +/-	Pass & Ongoing	1
	Percent of eligible providers with participating agreements with RHIOs, meeting Meaningful Use criteria and able to participate in bidirectional exchange	Pass & Ongoing	1
	Percent of PCP meeting PCMH (NCQA) or Advance Primary Care (SHIP) standards	Pass & Ongoing	1



Print

Percent of total Medicaid provider reimbursement received through sub-capitation or other forms of non-FFS reimbursement	Pass & Ongoing	1
Potentially Avoidable Emergency Room Visits	Pass & Ongoing	1
Potentially Avoidable Readmissions	Pass & Ongoing	1
PQI 90 – Composite of all measures +/-	Pass & Ongoing	1
Primary Care - Length of Relationship - Q3	Pass & Ongoing	0.5
Primary Care - Usual Source of Care - Q2	Pass & Ongoing	0.5
Total		15.00

Print

Achievement Value (AV) Scorecard DY1, Q2 July 1, 2015 - September 30, 2015 Finger Lakes Performing Provider Systems, Inc. - Project 2.b.vi

Project Snapshot				
Project Domain	System Transformation Projects (Domain 2)			
Project ID	2.b.vi			
Project Title	Transitional supportive housing services			

Payment Snapshot				
Payment Available (DY1)	\$	9,995,513.21		
DY1 Payment Earned to Date	\$	5,997,307.93		
DY1 Payment Not Earned to Date	\$	-		
DY1 Funding Remaining	\$	3,998,205.28		
Funding Available for Distribution DY1Q2	\$	1,999,102.64		

	2.b.vi Scoresheet								
Domain	Component	Review Status	AVs Available	Net AVs Awarded	Percentage AV	Domain Funding % (DY1)	Domain Funding % (DY1, Q2)	Payment Available (\$)	Net Payment Earned (\$)
	Domain 1 Organizational	Complete	5.00	5.00	100%	80%	10%		999,551
Domain 1	Project Implementation Speed	N/A	0.00	0.00	0%			999,551	
	Patient Engagement Speed	Complete	1.00	1.00	100%				
	Domain 1 Subtotal			6.00	100%	80%	10%	999,551	999,551
Domain 2	Domain 2 Pay for Reporting (P4R)	Complete	15.00	15.00	100%	20%	10%	999,551	999,551
Domain 2	Domain 2 Pay for Performance (P4P	N/A	N/A	N/A	N/A	0%	0%	-	-
	Domain 2 Subtotal			15.00	100%	20%	10%	999,551	999,551
	Total	Complete	21.00	21.00	100%	100%	20%	1,999,103	1,999,103

Total Project 2.b.vi AVs Awarded: 21 out of 21

Hide Reviewer Comments

	Domain 1 Project Milestones - Project 2.b.vi								
AV Driving	Project Requirement and Metric/Deliverable	Required Due Date	Committed Due Date	Milestone Status	Reviewer Status	AVs Awarded			
	Module 1 - Major risks to implementation and mitigation strategies	Ongoing	N/A	In Process	Pass & Ongoing	N/A			
	Module 2 - Project Implementation Speed	Ongoing	N/A	Please Select	Pass & Ongoing	N/A			



Achievement Value (AV) Scorecard DY1, Q2 July 1, 2015 - September 30, 2015 Finger Lakes Performing Provider Systems, Inc. - Project 2.b.vi

Print

Total	1.00

	Domain 1 Project Prescribed N	Vilestones - F	Project 2.b.vi			
AV Driving	Project Requirement and Metric/Deliverable	Required Due Date	Committed Due Date	Milestone Status	Reviewer Status	AVs Awarded
	 Partner with community housing providers and home care service organizations to develop transitional supportive housing for high-risk patients. 	9/30/2018	9/30/2018	In Process	Pass & Ongoing	N/A
	2. Develop protocols to identify chronically ill super-utilizers who qualify for this service. Once identified, this targeted population will be monitored using a priority listing for access to transitional supportive housing.	3/31/2017	3/31/2017	In Process	Pass & Ongoing	N/A
	3. Establish MOUs and other service agreements between participating hospitals and community housing providers to allow the supportive housing and home care services staff to meet with patients in the hospital and coordinate the transition.	3/31/2017	3/31/2017	In Process	Pass & Ongoing	N/A
	4. Establish coordination of care strategies with Medicaid Managed Care Organizations to ensure needed services at discharge are covered and in place at the transitional supportive housing site.	9/30/2018	9/30/2018	In Process	Pass & Ongoing	N/A
	5. Develop transition of care protocols to ensure all chronically ill super- utilizers receive appropriate health care and community support including medical, behavioral health, post-acute care, long-term care and public health services.	3/31/2017	3/31/2017	In Process	Pass & Ongoing	N/A
	Page 3	34				



Print

6. Ensure medical records and post-discharge care plans are transmitted in a timely manner to the patient's primary care provider and frequently used specialists.	9/30/2018	9/30/2018	In Process	Pass & Ongoing	N/A
7. Establish procedures to connect the patient to their Health Home (if	I				
a HH member) care manager in the development of the transitional housing plan or provide a "warm" referral for assessment and enrollment into a Health Home (with assignment of a care manager).	3/31/2017	3/31/2017	In Process	Pass & Ongoing	N/A
8. Use EHRs and other technical platforms to track all patients engaged in the project.	3/31/2017	3/31/2017	In Process	Pass & Ongoing	N/A
Total					0.00

	Domain 2 Pay for Performance and Pay for Reporting - Project 2.b.vi (all Milestones are P4R in DY1)						
AV Driving	Measure	Reviewer Status	AVs Awarded				
	Adult Access to Preventive or Ambulatory Care - 20 to 44 years	Pass & Ongoing	0.3333333				
	Adult Access to Preventive or Ambulatory Care - 45 to 64 years	Pass & Ongoing	0.3333333				
	Adult Access to Preventive or Ambulatory Care - 65 and older	Pass & Ongoing	0.3333333				
	CAHPS Measures - Care Coordination with provider up-to-date about care received from other providers	Pass & Ongoing	1				



Save & Return Print

	Children's Access to Primary Care- 12 to 19 years	Pass & Ongoing	0.25
	Children's Access to Primary Care- 12 to 24 months	Pass & Ongoing	0.25
	Children's Access to Primary Care- 25 months to 6 years	Pass & Ongoing	0.25
	Children's Access to Primary Care- 7 to 11 years	Pass & Ongoing	0.25
	Getting Timely Appointments, Care and information (Q6, 8, 10, and 12)	Pass & Ongoing	0.5
	Helpful, Courteous, and Respectful Office Staff (Q24 and 25)	Pass & Ongoing	0.5
	H-CAHPS – Care Transition Metrics	Pass & Ongoing	1
	Medicaid Spending on ER and Inpatient Services ±	Pass & Ongoing	1
	Medicaid spending on Primary Care and community based behavioral health care	Pass & Ongoing	1



Print Finger Lakes Performing	Provider Systems, Inc.	· Project 2.b.vi
PDI 90– Composite of all measures +/-	Pass & Ongoing	1
Percent of eligible providers with participating agreements with RHIOs, meeting Meaningful Use criteria and able to participate in bidirectional exchange	Pass & Ongoing	1
Percent of PCP meeting PCMH (NCQA) or Advance Primary Care (SHIP) standards	Pass & Ongoing	1
Percent of total Medicaid provider reimbursement received through sub-capitation or other forms of non-FFS reimbursement	Pass & Ongoing	1
Potentially Avoidable Emergency Room Visits	Pass & Ongoing	1
Potentially Avoidable Readmissions	Pass & Ongoing	1
PQI 90 – Composite of all measures +/-	Pass & Ongoing	1
Primary Care - Length of Relationship - Q3	Pass & Ongoing	0.5
Primary Care - Usual Source of Care - Q2	Pass & Ongoing	0.5
TotalPage 37		15.00



Print

Achievement Value (AV) Scorecard DY1, Q2 July 1, 2015 - September 30, 2015 Finger Lakes Performing Provider Systems, Inc. - Project 2.d.i

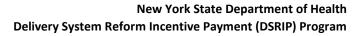
	Project Snapshot					
Project Domain	Project Domain System Transformation Projects (Domain 2)					
Project ID 2.d.i						
	Implementation of Patient Activation Activities to					
Drainst Title	Engage, Educate and Integrate the uninsured and					
Project Title	low/non-utilizing Medicaid populations into					
	Community Based Care					

Payment Snapshot				
Payment Available (DY1)	\$	7,334,605.27		
DY1 Payment Earned to Date	\$	4,400,763.16		
DY1 Payment Not Earned to Date	\$	-		
DY1 Funding Remaining	\$	2,933,842.11		
Funding Available for Distribution DY1Q2	\$	1,466,921.05		

	2.d.i Scoresheet									
Domain	Component	Review Status	AVs Available	Net AVs Awarded	Percentage AV	Domain Funding % (DY1)	Domain Funding % (DY1, Q2)	Payment Available (\$)	Net Payment Earned (\$)	
	Domain 1 Organizational	Complete	5.00	5.00	100%	80%				
Domain 1	Project Implementation Speed	N/A	0.00	0.00	0%		10%	733,461	733,461	
	Patient Engagement Speed	Complete	1.00	1.00	100%					
	Domain 1 Subtotal		6.00	6.00	100%	80%	10%	733,461	733,461	
Domain 2	Domain 2 Pay for Reporting (P4R)	Complete	4.00	4.00	100%	20%	10%	733,461	733,461	
Domain 2	Domain 2 Pay for Performance (P4P	N/A	N/A	N/A	N/A	0%	0%	-	-	
	Domain 2 Subtotal			4.00	100%	20%	10%	733,461	733,461	
	Total	Complete	10.00	10.00	100%	100%	20%	1,466,921	1,466,921	

Total Project 2.d.i AVs Awarded: 10 out of 10

	Domain 1 Project Milestones - Project 2.d.i					
AV Driving	Project Requirement and Metric/Deliverable	Required Due Date	Committed Due Date	Milestone Status	Reviewer Status	AVs Awarded
	Module 1 - Major risks to implementation and mitigation strategies	Ongoing	N/A	In Process	Pass & Ongoing	N/A
	Module 2 - Project Implementation Speed	Ongoing	N/A	Please Select	Pass & Ongoing	N/A
				23.550		
	Page 3	88				





Module 3 - Patient Engagement Speed	Ongoing	N/A	In Process	Pass & Ongoing	1
Total					1.00

	Domain 1 Project Prescribed	Milestones - I	Project 2.d.i			
AV Driving	Project Requirement and Metric/Deliverable	Required Due Date	Committed Due Date	Milestone Status	Reviewer Status	AVs Awarded
	1. Contract or partner with community-based organizations (CBOs) to engage target populations using PAM® and other patient activation techniques. The PPS must provide oversight and ensure that engagement is sufficient and appropriate.	12/31/2016	12/31/2016	In Process	Pass & Ongoing	N/A
	2. Establish a PPS-wide training team, comprised of members with training in PAM® and expertise in patient activation and engagement.	3/31/2017	3/31/2017	In Process	Pass & Ongoing	N/A
	3. Identify UI, NU, and LU "hot spot" areas (e.g., emergency rooms). Contract or partner with CBOs to perform outreach within the identified "hot spot" areas.	3/31/2017	3/31/2017	In Process	Pass & Ongoing	N/A
	4. Survey the targeted population about healthcare needs in the PPS' region.	3/31/2017	3/31/2017	In Process	Pass & Ongoing	N/A
	5. Train providers located within "hot spots" on patient activation techniques, such as shared decision-making, measurements of health literacy, and cultural competency.	12/31/2016	3/31/2017	In Process	Pass & Ongoing	N/A
	6. Obtain list of PCPs assigned to NU and LU enrollees from MCOs. Along with the member's MCO and assigned PCP, reconnect beneficiaries to his/her designated PCP (see outcome measurements in	3/31/2017	3/31/2017	In Process	Pass & Ongoing	N/A



Print

7. Baseline each beneficiary cohort (per method developed by state) to appropriately identify cohorts using PAM® during the first year of the project and again, at set intervals. Baselines, as well as intervals towards improvement, must be set for each cohort at the beginning of each performance period.	12/31/2016	3/31/2016	In Process	Pass & Ongoing	N/A
Include beneficiaries in development team to promote preventive care.	3/31/2017	3/31/2017	In Process	Pass & Ongoing	N/A
9. Measure PAM® components	12/31/2016	3/31/2018	In Process	Pass & Ongoing	N/A
10. Increase the values of non-americant (primary helpovioral depta))					
care provided to UI, NU, and LU persons.	12/31/2016	3/31/2018	In Process	Pass & Ongoing	N/A
11. Contract or partner with CBOs to develop a group of community navigators who are trained in connectivity to healthcare coverage, community healthcare resources (including for primary and preventive services) and patient education.	12/31/2016	3/31/2018	In Process	Pass & Ongoing	N/A
12. Develop a process for Medicaid recipients and project participants to report complaints and receive customer service.	3/31/2017	3/31/2016	In Process	Pass & Ongoing	N/A
13. Train community navigators in patient activation and education, including how to appropriately assist project beneficiaries using the PAM®.	3/31/2017	3/31/2017	In Process	Pass & Ongoing	N/A
	appropriately identify cohorts using PAM® during the first year of the project and again, at set intervals. Baselines, as well as intervals towards improvement, must be set for each cohort at the beginning of each performance period. 8. Include beneficiaries in development team to promote preventive care. 9. Measure PAM® components 10. Increase the volume of non-emergent (primary, behavioral, dental) care provided to UI, NU, and LU persons. 11. Contract or partner with CBOs to develop a group of community navigators who are trained in connectivity to healthcare coverage, community healthcare resources (including for primary and preventive services) and patient education. 12. Develop a process for Medicaid recipients and project participants to report complaints and receive customer service. 13. Train community navigators in patient activation and education, including how to appropriately assist project beneficiaries using the	appropriately identify cohorts using PAM® during the first year of the project and again, at set intervals. Baselines, as well as intervals towards improvement, must be set for each cohort at the beginning of each performance period. 8. Include beneficiaries in development team to promote preventive care. 9. Measure PAM® components 12/31/2016 10. Increase the volume of non-emergent (primary, behavioral, dental) care provided to UI, NU, and LU persons. 11. Contract or partner with CBOs to develop a group of community navigators who are trained in connectivity to healthcare coverage, community healthcare resources (including for primary and preventive services) and patient education. 12. Develop a process for Medicaid recipients and project participants to report complaints and receive customer service. 3/31/2017	appropriately identify cohorts using PAM® during the first year of the project and again, at set intervals. Baselines, as well as intervals towards improvement, must be set for each cohort at the beginning of each performance period. 8. Include beneficiaries in development team to promote preventive care. 9. Measure PAM® components 12/31/2016 3/31/2017 3/31/2017 10. Increase the volume of non-emergent (primary, behavioral, dental) care provided to UI, NU, and LU persons. 11. Contract or partner with CBOs to develop a group of community navigators who are trained in connectivity to healthcare coverage, community healthcare resources (including for primary and preventive services) and patient education. 12. Develop a process for Medicaid recipients and project participants to report complaints and receive customer service. 3/31/2017 3/31/2017 3/31/2017 3/31/2017	appropriately identify cohorts using PAM® during the first year of the project and again, at set intervals. Baselines, as well as intervals towards improvement, must be set for each cohort at the beginning of each performance period. 8. Include beneficiaries in development team to promote preventive care. 9. Measure PAM® components 12/31/2016 3/31/2017 3/31/2017 In Process 10. Increase the volume of non-emergent (primary, behavioral, dental) care provided to UI, NU, and LU persons. 11. Contract or partner with CBOs to develop a group of community navigators who are trained in connectivity to healthcare coverage, community healthcare resources (including for primary and preventive services) and patient education. 12. Develop a process for Medicaid recipients and project participants to report complaints and receive customer service. 13. Train community navigators in patient activation and education, including how to appropriately assist project beneficiaries using the 3/31/2017 3/31/2017 3/31/2017 In Process	appropriately identify cohorts using PAM® during the first year of the project and again, at set intervals. Baselines, as well as intervals towards improvement, must be set for each cohort at the beginning of each performance period. 8. Include beneficiaries in development team to promote preventive care. 9. Measure PAM® components 12/31/2016 3/31/2017 In Process Pass & Ongoing 10. Increase the volume of non-emergent (primary, behavioral, dental) care provided to UI, NU, and LU persons. 11. Contract or partner with CBOs to develop a group of community navigators who are trained in connectivity to healthcare coverage, community healthcare resources (including for primary and preventive services) and patient education. 12. Develop a process for Medicaid recipients and project participants to report complaints and receive customer service. 13. Train community navigators in patient activation and education, including how to appropriately assist project beneficiaries using the 3/31/2017 3/31/2017 3/31/2017 In Process Pass & Ongoing



	Print		Finger Lak	es Perjormin	g Provider Systems, Inc	Project 2.a.i
	14. Ensure direct hand-offs to navigators who are prominently placed at "hot spots," partnered CBOs, emergency departments, or community events, so as to facilitate education regarding health insurance coverage, age-appropriate primary and preventive healthcare services	12/31/2016	3/31/2019	In Process	Pass & Ongoing	N/A
	15. Inform and educate navigators about insurance options and healthcare resources available to UI, NU, and LU populations.	12/31/2016	3/31/2019	In Process	Pass & Ongoing	N/A
	16. Ensure appropriate and timely access for navigators when attempting to establish primary and preventive services for a	12/31/2016	3/31/2019	In Process	Pass & Ongoing	N/A
	17. Perform population health management by actively using EHRs and other IT platforms, including use of targeted patient registries, to track all patients engaged in the project.	3/31/2017	3/31/2017	In Process	Pass & Ongoing	N/A
Total 0.00						0.00

	Domain 2 Pay for Performance and Pay for Reporting - Project 2.d.i (all Milestones are P4R in DY1)				
AV Driving	Measure	Reviewer Status	AVs Awarded		
	C&G CAHPS by PPS for uninsured- Getting timely appointments, care, and information	Pass & Ongoing	0.25		
	C&G CAHPS by PPS for uninsured- Patients' rating of the provider (or doctor)	Pass & Ongoing	0.25		
	C&G CAHPS by PPS for uninsured- How well providers (or doctors) communicate with patients	Pass & Ongoing	0.25		



New York State Department of Health Delivery System Reform Incentive Payment (DSRIP) Program

Save & Return Print

C&G CAHPS by PPS for uninsured- Helpful, courteous, and respectful office staff	Pass & Ongoing	0.25
ED use by uninsured	Pass & Ongoing	1
PAM Level	Pass & Ongoing	1
Use of primary and preventive care services Percent of attributed Medicaid members with no claims history for primary care and preventive services in measurement year compared to same in baseline year	Pass & Ongoing	1
Total		4.00



Print

Achievement Value (AV) Scorecard DY1, Q2 July 1, 2015 - September 30, 2015 Finger Lakes Performing Provider Systems, Inc. - Project 3.a.ii

	Project Snapshot				
Project Domain Clinical Improvement Projects (Domain 3)					
Project ID 3.a.ii					
Project Title	Behavioral health community crisis stabilization services				

Payment Snapshot						
Payment Available (DY1)	\$	7,297,084.76				
DY1 Payment Earned to Date	\$	4,378,250.86				
DY1 Payment Not Earned to Date	\$	-				
DY1 Funding Remaining	\$	2,918,833.91				
Funding Available for Distribution DY1Q2	\$	1,459,416.95				

	3.a.ii Scoresheet															
Domain	Component	Review Status	AVs Available	Net AVs Awarded	Percentage AV	Domain Funding % (DY1)	Domain Funding % (DY1, Q2)	Payment Available (\$)	Net Payment Earned (\$)							
	Domain 1 Organizational	Complete	5.00	5.00	100%	80%										
Domain 1	Project Implementation Speed	N/A	0.00	0.00	0%		10%	729,708	729,708							
	Patient Engagement Speed	Complete	1.00	1.00	100%											
	Domain 1 Subtotal		6.00	6.00	100%	80%	10%	729,708	729,708							
Domain 3	Domain 3 Pay for Reporting (P4R)	Complete	10.00	10.00	100%	20%	10%	729,708	729,708							
Domain 3	Domain 3 Pay for Performance (P4P	N/A	N/A	N/A	N/A	0%	0%	-	-							
	Domain 2 Subtotal			10.00	100%	20%	10%	729,708	729,708							
	Total	Complete	16.00	16.00	100%	100%	20%	1,459,417	1,459,417							

Total Project 3.a.ii AVs Awarded: 16 out of 16

	Domain 1 Project Milestones - Project 3.a.ii							
AV Driving	Project Requirement and Metric/Deliverable	Required Due Date	Committed Due Date	Milestone Status	Reviewer Status	AVs Awarded		
	Module 1 - Major risks to implementation and mitigation strategies	Ongoing	N/A	In Process	Pass & Ongoing	N/A		
	Module 2 - Project Implementation Speed	Ongoing	N/A	Please Select	Pass & Ongoing	N/A		



Achievement Value (AV) Scorecard DY1, Q2 July 1, 2015 - September 30, 2015 Finger Lakes Performing Provider Systems, Inc. - Project 3.a.ii

Print

	Module 3 - Patient Engagement Speed	Ongoing	N/A	In Process	Pass & Ongoing	1
						4.00
Total						1.00

	Domain 1 Project Prescribed I	Milestones - I	Project 3.a.ii						
AV Driving	Project Requirement and Metric/Deliverable	Required Due Date	Committed Due Date	Milestone Status	Reviewer Status	AVs Awarded			
	1. Implement a crisis intervention program that, at a minimum, includes outreach, mobile crisis, and intensive crisis services.	3/31/2018	3/31/2018	In Process	Pass & Ongoing	NA			
	2. Establish clear linkages with Health Homes, ER and hospital services		_ , ,						
	to develop and implement protocols for diversion of patients from emergency room and inpatient services.	3/31/2018	3/31/2018	In Process	Pass & Ongoing	N/A			
	3. Establish agreements with the Medicaid Managed Care organizations								
	serving the affected population to provide coverage for the service array under this project.	3/31/2018	3/31/2018	In Process	Pass & Ongoing	NA			
	4. Develop written treatment protocols with consensus from	3/31/2017	3/31/2017	In Process	Pass & Ongoing	NA			
	participating providers and facilities.								
	5. Include at least one hospital with specialty psychiatric services and								
	crisis-oriented psychiatric services; expansion of access to specialty	3/31/2017	3/31/2017	In Process	Pass & Ongoing	NA			
	psychiatric and crisis-oriented services.								
	6. Expand access to observation unit within hospital outpatient or at an		2/24/2245		D 0. O				
	off campus crisis residence for stabilization monitoring services (up to 48 hours).	3/31/2018	3/31/2018	In Process	Pass & Ongoing	NA			
	Page 44								



	Print		Finger Lak	es Performin <u>g</u>	g Provider Systems, Inc	Project 3.a.ii
	7. Deploy mobile crisis team(s) to provide crisis stabilization services using evidence-based protocols developed by medical staff.	3/31/2018	3/31/2018	In Process	Pass & Ongoing	NA
	8. Ensure that all PPS safety net providers have actively connected EHR systems with local health information exchange/RHIO/SHIN-NY and share health information among clinical partners, including direct exchange (secure messaging), alerts and patient record look up by the end of Demonstration Year (DY) 3.	3/31/2018	3/31/2018	In Process	Pass & Ongoing	NA
	9. Establish central triage service with agreements among participating psychiatrists, mental health, behavioral health, and substance abuse providers.	3/31/2018	3/31/2018	In Process	Pass & Ongoing	NA
	providers.					
	10. Ensure quality committee is established for oversight and surveillance of compliance with protocols and quality of care.	3/31/2017	3/31/2017	In Process	Pass & Ongoing	NA
	11. Use EHRs or other technical platforms to track all patients engaged in this project.	3/31/2017	3/31/2017	In Process	Pass & Ongoing	NA
Total 0						

	Domain 3 Pay for Performance and Pay for Reporting - Project 3.a.ii (all Milestones are P4R in DY1)						
AV Driving	Measure	Reviewer Status	AVs Awarded				
	Adherence to Antipsychotic Medications for People with Schizophrenia	Pass & Ongoing	1				
	Antidepressant Medication Management - Effective Acute Phase Treatment	Pass & Ongoing	0.5				
	Page 45						



Antidepressant Medication Management - Effective Continuation Phase Treatment	Pass & Ongoing	0.5
Cardiovascular Monitoring for People with Cardiovascular Disease and Schizophrenia	Pass & Ongoing	1
Diabetes Monitoring for People with Diabetes and Schizophrenia	Pass & Ongoing	1
Diabetes Screening for People with Schizophrenia or Bipolar Disease who are Using Antipsychotic Medication	Pass & Ongoing	1
Follow-up after hospitalization for Mental Illness - within 30 days	Pass & Ongoing	0.5
Follow-up after hospitalization for Mental Illness - within 7 days	Pass & Ongoing	0.5
Follow-up care for Children Prescribed ADHD Medications - Continuation Phase	Pass & Ongoing	0.5
Follow-up care for Children Prescribed ADHD Medications - Initiation Phase	Pass & Ongoing	0.5
Engagement of Alcohol and Other Drug Dependence Treatment (initiation and 2 visits within 44 days)	Pass & Ongoing	0.5



New York State Department of Health Delivery System Reform Incentive Payment (DSRIP) Program

Save & Return

	PIIIL				
	Initiation of Alcohol and Other Drug Dependence Treatment (1 visit within 14 days)	Pass & Ongoing	0.5		
	Potentially Preventable Emergency Department Visits (for persons with BH diagnosis) ±	Pass & Ongoing	1		
	Screening for Clinical Depression and follow-up	Pass & Ongoing	1		
Total					



Achievement Value (AV) Scorecard DY1, Q2 July 1, 2015 - September 30, 2015 Finger Lakes Performing Provider Systems, Inc. - Project 3.a.v

Project Snapshot							
Project Domain	Clinical Improvement Projects(Domain 3)						
Project ID	3.a.v						
Project Title	Behavioral Interventions Paradigm (BIP) in Nursing Homes						

Payment Snapshot						
Payment Available (DY1)	\$	8,506,819.75				
DY1 Payment Earned to Date	\$	5,104,091.85				
DY1 Payment Not Earned to Date	\$	-				
DY1 Funding Remaining	\$	3,402,727.90				
Funding Available for Distribution DY1Q2	\$	1,701,363.95				

	3.a.v Scoresheet															
Domain	Component	Review Status	AVs Available	Net AVs Awarded	Percentage AV	Domain Funding % (DY1)	Domain Funding % (DY1, Q2)	Payment Available (\$)	Net Payment Earned (\$)							
	Domain 1 Organizational	Complete	5.00	5.00	100%	80%										
Domain 1	Project Implementation Speed	N/A	0.00	0.00	0%		10%	850,682	850,682							
	Patient Engagement Speed	Complete	1.00	1.00	100%											
	Domain 1 Subtotal		6.00	6.00	100%	80%	10%	850,682	850,682							
Domain 3	Domain 3 Pay for Reporting (P4R)	Complete	2.00	2.00	100%	20%	10%	850,682	850,682							
Domain 3	Domain 3 Pay for Performance (P4P	N/A	N/A	N/A	N/A	0%	0%	-	-							
	Domain 2 Subtotal			2.00	100%	20%	10%	850,682	850,682							
	Total	Complete	8.00	8.00	100%	100%	20%	1,701,364	1,701,364							

Total Project 3.a.v AVs Awarded: 8 out of 8

	Domain 1 Project Milestones - Project 3.a.v									
AV Driving	Project Requirement and Metric/Deliverable	Required Due Date	Committed Due Date	Milestone Status	Reviewer Status	AVs Awarded				
	Module 1 - Major risks to implementation and mitigation strategies	Ongoing	N/A	In Process	Pass & Ongoing	N/A				
	Module 2 - Project Implementation Speed	Ongoing	N/A	Please Select	Pass & Ongoing	N/A				

1.00



Save & Return Print

Achievement Value (AV) Scorecard DY1, Q2 July 1, 2015 - September 30, 2015 Finger Lakes Performing Provider Systems, Inc. - Project 3.a.v

Module 3 - Patient Engagement Speed	Ongoing	N/A	In Process	Pass & Ongoing	1

Total

	Domain 1 Project Prescribed	Milestones - I	Project 3.a.v			
AV Driving	Project Requirement and Metric/Deliverable	Required Due Date	Committed Due Date	Milestone Status	Reviewer Status	AVs Awarded
•	 Implement BIP Model in Nursing Homes model using SNF skilled nurse practitioners (NP) and psychiatric social workers to provide early assessment, reassessment, intervention, and care coordination for at risk residents to reduce the risk of crisis requiring transfer to higher level of care. 	3/31/2017	3/31/2017	In Process	Pass & Ongoing	NA
	2. Augment skills of the clinical professionals in managing behavioral health issues.	3/31/2017	3/31/2017	In Process	Pass & Ongoing	N/A
	3. Enable the non-clinical staff to effectively interact with a behavioral population	3/31/2017	3/31/2017	In Process	Pass & Ongoing	NA
	4. Assign a NP with Behavioral Health Training as a coordinator of care.	3/31/2017	3/31/2017	In Process	Pass & Ongoing	NA
	5. Implement a Behavior Management Interdisciplinary Team Approach to care.	3/31/2017	3/31/2017	In Process	Pass & Ongoing	NA
	6. Implement a medication reduction and reconciliation program.	3/31/2017	3/31/2017	In Process	Pass & Ongoing	NA
	Page /	. ^				



Print

 Print					
7. Increase the availability of psychiatric and psychological services via telehealth and urgently available providers.	3/31/2017	3/31/2017	In Process	Pass & Ongoing	NA
8. Provide holistic psychological Interventions.	3/31/2017	3/31/2017	In Process	Pass & Ongoing	NA
9. Provide enhanced recreational services.	3/31/2017	3/31/2017	In Process	Pass & Ongoing	NA
10. Develop crisis intervention strategies via development of an algorithm for staff intervention and utilization of sitter services.	3/31/2017	3/31/2017	In Process	Pass & Ongoing	NA
11. Improve documentation and communication re: patient status.	3/31/2017	3/31/2017	In Process	Pass & Ongoing	NA
12. Modify the facility environment.	3/31/2017	3/31/2017	In Process	Pass & Ongoing	NA
13. Formal agreements with the Medicaid Managed Care organizations (including MLTC and FIDA plans) serving the affected population to provide coverage for the service array under this project.	3/31/2017	3/31/2017	In Process	Pass & Ongoing	NA
14. Use EHRs or other technical platforms to track all patients engaged in this project.	3/31/2017	3/31/2016	In Process	Pass & Ongoing	NA
Total					0.00



New York State Department of Health Delivery System Reform Incentive Payment (DSRIP) Program

Save & Return

Print

AV Driving	Measure	Reviewer Status	AVs Awarded
	Percent of Long Stay Residents who have Depressive Symptoms	Pass & Ongoing	1
	Potentially Preventable Readmissions for SNF patients ±	Pass & Ongoing	1
	Total		2.00



Achievement Value (AV) Scorecard DY1, Q2 July 1, 2015 - September 30, 2015 Finger Lakes Performing Provider Systems, Inc. - Project 3.f.i

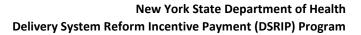
	Project Snapshot								
Project Domain Clinical Improvement Projects (Domain 3)									
Project ID	3.f.i								
Project Title	Increase support programs for maternal and child health (including high risk pregnancies)								

Payment Snapshot								
Payment Available (DY1)	\$	6,805,455.80						
DY1 Payment Earned to Date	\$	4,083,273.48						
DY1 Payment Not Earned to Date	\$	-						
DY1 Funding Remaining	\$	2,722,182.32						
Funding Available for Distribution DY1Q2	\$	1,361,091.16						

	3.f.i Scoresheet										
Domain	Component	Review Status	AVs Available	Net AVs Awarded	Percentage AV	Domain Funding % (DY1)	Domain Funding % (DY1, Q2)	Payment Available (\$)	Net Payment Earned (\$)		
	Domain 1 Organizational	Complete	5.00	5.00	1/1/1900	0%					
Domain 1	Project Implementation Speed	N/A	0.00	0.00	1/0/1900		10%	680,546	680,546		
	Patient Engagement Speed	Complete	1.00	1.00	1/1/1900						
	Domain 1 Subtotal		6.00	6.00	1/1/1900	0%	10%	680,546	680,546		
Domain 3	Domain 3 Pay for Reporting (P4R)	Complete	7.00	7.00	1/1/1900	0%	10%	680,546	680,546		
Domain 5	Domain 3 Pay for Performance	N/A	N/A	N/A	N/A	0%	0%	-	-		
	Domain 3 Subtotal			7.00	1/1/1900	0%	10%	680,546	680,546		
Total Complete			13.00	13.00	1/1/1900	0%	20%	1,361,091	1,361,091		

Total Project 3.f.i AVs Awarded: 13 out of 13

	Domain 1 Project Milestones - Project 3.f.i									
AV Driving	Project Requirement and Metric/Deliverable	Required Due Date	Committed Due Date	Milestone Status	Reviewer Status	AVs Awarded				
	Module 1 - Major risks to implementation and mitigation strategies	Ongoing	N/A	In Process	Pass & Ongoing	N/A				
	Module 2 - Project Implementation Speed	Ongoing	N/A	Please Select	Pass & Ongoing	N/A				





Save	& Return

	Module 3 - Patient Engagement Speed	Ongoing	N/A	In Process	Pass & Ongoing	1
Total						1

Domain 1 Project Prescribed Milestones - Project 3.f.i Models 1, 2 and 3									
		✓ 3.f.i Model 1 ✓ 3.f.i	Model 2	✓ 3.f.i Model 3					
Model	AV Driving	Project Requirement and Metric/Deliverable	Reviewer Status	AVs Awarded					
		Implement an evidence-based home visitation model, such as the Nurse Family Partnership, for pregnant high-risk mothers including high-risk first time mothers.	3/31/2020	3/31/2020	On Hold	Pass & Ongoing	N/A		
		2. Develop a referral system for early identification of women who are or may be at high-risk.	3/31/2017	3/31/2020	On Hold	Pass & Ongoing	N/A		
3.f.i Model 1									
J.I.I WOUCH I		3. Establish a quality oversight committee of OB/GYN and primary care providers to monitor quality outcomes and implement new or change activities as appropriate.	3/31/2017	3/31/2020	On Hold	Pass & Ongoing	N/A		
		4. Use EHRs or other IT platforms to track all patients engaged in this project.	3/31/2017	3/31/2020	On Hold	Pass & Ongoing	N/A		
	•	5. Identify and engage a regional medical center with expertise in management of high-risk pregnancies and infants (must have Level 3 NICU services or Regional Perinatal Center).	3/31/2020	3/31/2020	On Hold	Pass & Ongoing	N/A		




Print

	PIIII						
		6. Develop a multidisciplinary team of experts with clinical and social support expertise who will co-manage care of the high-risk mother and infant with local community obstetricians and pediatric providers.	3/31/2017	3/31/2020	On Hold	Pass & Ongoing	N/A
		7. Develop service MOUs between multidisciplinary team and OB/GYN providers.	3/31/2020	3/31/2020	On Hold	Pass & Ongoing	N/A
3.f.i Model 2		8. Utilize best evidence care guidelines for management of high risk pregnancies and newborns and implement uniform clinical protocols based upon evidence-based guidelines.	3/31/2017	3/31/2020	On Hold	Pass & Ongoing	N/A
3.1.1 Model 2							
		9. Ensure that all PPS safety net providers are actively sharing EHR systems or other IT platforms with local health information exchange/RHIO/SHIN-NY and sharing health information among clinical partners, including direct exchange (secure messaging), alerts and patient record look up, by the end of DY 3.	3/31/2018	3/31/2020	On Hold	Pass & Ongoing	N/A
		10. Ensure that EHR systems or other IT platforms used by participating safety net providers meet Meaningful Use and PCMH Level 3 standards and/or APCM by the end of Demonstration Year 3.	3/31/2018	3/31/2020	On Hold	Pass & Ongoing	N/A
		11. Use EHRs or other IT platforms to track all patients engaged in this project.	3/31/2017	3/31/2020	On Hold	Pass & Ongoing	N/A
		12. Develop a community nearth worker (Cnvv) program on					
		the model of the Maternal and Infant Community Health Collaboratives (MICHC) program: access NYSDOH-funded CHW Page 5	3/31/2020	9/30/2016	In Process	Pass & Ongoing	N/A



Print				ringer La	kes Perjormir	ig Provider Systems, inc	Project 3.j.i
		13. Employ a Community Health Worker Coordinator responsible for supervision of 4 – 6 community health workers. Duties and qualifications are per NYS DOH criteria.	3/31/2020	6/30/2016	In Process	Pass & Ongoing	N/A
		Workers who meet criteria such as cultural competence,	3/31/2017	6/30/2016	In Process	Pass & Ongoing	N/A
3.f.i Model 3							
		15. Establish protocols for deployment of CHW.	3/31/2017	6/30/2016	In Process	Pass & Ongoing	N/A
					_		
		16. Coordinate with the Medicaid Managed Care organizations serving the target population.	3/31/2020	9/30/2016	In Process	Pass & Ongoing	N/A
		17. Use EHRs or other IT platforms to track all patients engaged in this project.	3/31/2017	9/30/2016	In Process	Pass & Ongoing	N/A
		Total					0

	Domain 3 Pay for Performance and Pay for Reporting - Project 3.f.i (all Milestones are P4R in DY1)						
AV Driving	Measure	Reviewer Status	AVs Awarded				
	Childhood Immunization Status (Combination 3 – 4313314)	Pass & Ongoing	1				
	Early Elective Deliveries ±	Pass & Ongoing	1				
	Page 55						





Print

Frequency of Ongoing Prenatal Care (81% or more)	Pass & Ongoing	1
Lead Screening in Children	Pass & Ongoing	1
Prenatal and Postpartum Care - Postpartum Visits	Pass & Ongoing	0.5
Prenatal and Postpartum Care - Timeliness of Prenatal Care	Pass & Ongoing	0.5
Prevention Quality Indicator # 9 Low Birth Weight ±	Pass & Ongoing	1
Well Care Visits in the first 15 months (5 or more Visits)	Pass & Ongoing	1
Total		7



Print

Achievement Value (AV) Scorecard DY1, Q2 July 1, 2015 - September 30, 2015 Finger Lakes Performing Provider Systems, Inc. - Project 4.a.iii

	Project Snapshot					
Project Domain Domain 4: Population-wide Projects: New York's						
Project ID	4.a.iii					
Project Title	Strengthen Mental Health and Substance Abuse Infrastructure Across Systems					

Payment Snapshot					
Payment Available (DY1)	\$	4,253,409.88			
DY1 Payment Earned to Date	\$	2,552,045.93			
DY1 Payment Not Earned to Date	\$	-			
DY1 Funding Remaining	\$	1,701,363.95			
Funding Available for Distribution DY1Q2	\$	850,681.98			

	4.a.iii Scoresheet								
Domain	Component	Review Status	AVs Available	Net AVs Awarded	Percentage AV	Domain Funding % (DY1)	Domain Funding % (DY1, Q2)	Payment Available (\$)	Net Payment Earned (\$)
	Domain 1 Organizational	Complete	5.00	5.00	100%	80%	10% 425,341		
Domain 1	Project Implementation Speed	N/A	0.00	0.00	0%			425,341	425,341
	Patient Engagement Speed	N/A	0.00	0.00	0%				
	Domain 1 Subtotal		5.00	5.00	100%	80%	10%	425,341	425,341
Domain 4	Domain 4 Pay for Reporting (P4R)	Complete	11.00	11.00	100%	20%	10%	425,341	425,341
Domain 4	Domain 4 Pay for Performance (P4P	N/A	N/A	N/A	N/A	0%	0%	-	-
	Domain 4 Subtotal			11.00	100%	20%	10%	425,341	425,341
	Total	Complete	16.00	16.00	100%	100%	20%	850,682	850,682

Total Project 4.a.iii AVs Awarded: 16 out of 16

	Domain 4 Pay for Performance and Pay for Reporting - Project 4.a.iii (all Milestones are P4R in DY1)							
AV Driving	Measure	Reviewer Status	AVs Awarded					
	Age-adjusted preventable hospitalizations rate per 10,000 - Aged 18+ years – Ratio of Hispanics to White non- Hispanics	Pass & Ongoing	1					
	Age-adjusted suicide death rate per 100,000	Pass & Ongoing	1					



Print Finger Lakes Performing	g Provider Systems, Inc	Project 4.a.iii
Percentage of adults with health insurance - Aged 18- 64 years	Pass & Ongoing	1
Percentage of premature death (before age 65 years)	Pass & Ongoing	1
Percentage of premature death (before age 65 years) – Ratio of Black non-Hispanics to White non-Hispanics	Pass & Ongoing	1
Percentage of premature death (before age 65 years) – Ratio of Hispanics to White non-Hispanics	Pass & Ongoing	1
Age-adjusted percentage of adult binge drinking during the past month	Pass & Ongoing	1
Age-adjusted percentage of adults who have a regular health care provider - Aged 18+ years	Pass & Ongoing	1
Age-adjusted percentage of adults with poor mental health for 14 or more days in the last month	Pass & Ongoing	1
Age-adjusted preventable hospitalizations rate per 10,000 - Aged 18+ years	Pass & Ongoing	1
Age-adjusted preventable hospitalizations rate per 10,000 - Aged 18+ years – Ratio of Black non-Hispanics to		
White non-Hispanics White non-Hispanics	Pass & Ongoing	1
TotalPage 58		11.00
Intali age 20		11.00



Achievement Value (AV) Scorecard DY1, Q2 July 1, 2015 - September 30, 2015 Finger Lakes Performing Provider Systems, Inc. - Project 4.b.ii

Project Snapshot					
Project Domain Domain 4: Population-wide Projects: New York's					
Project ID	4.b.ii				
	Increase Access to High Quality Chronic Disease				
Project Title	Preventive Care and Management in Both Clinical				
	and Community Settings				

Payment Snapshot					
Payment Available (DY1)	\$	3,615,398.40			
DY1 Payment Earned to Date	\$	2,169,239.04			
DY1 Payment Not Earned to Date	\$	-			
DY1 Funding Remaining	\$	1,446,159.36			
Funding Available for Distribution DY1Q2	\$	723,079.68			


	4.b.ii Scoresheet								
Domain	Component	Review Status	AVs Available	Net AVs Awarded	Percentage AV	Domain Funding % (DY1)	Domain Funding % (DY1, Q2)	Payment Available (\$)	Net Payment Earned (\$)
	Domain 1 Organizational	Complete	5.00	5.00	100%	80%	10% 361,540		
Domain 1	Project Implementation Speed	N/A	0.00	0.00	0%			361,540	361,540
	Patient Engagement Speed	N/A	0.00	0.00	0%				
	Domain 1 Subtotal		5.00	5.00	100%	80%	10%	361,540	361,540
Domain 4	Domain 4 Pay for Reporting (P4R)	Complete	16.00	16.00	100%	20%	10%	361,540	361,540
Domain 4	Domain 4 Pay for Performance (P4P	N/A	N/A	N/A	N/A	0%	0%	-	-
	Domain 4 Subtotal			16.00	100%	20%	10%	361,540	361,540
	Total	Complete	21.00	21.00	100%	100%	20%	723,080	723,080

Total Project 4.b.ii AVs Awarded: 21 out of 21

Domain 4 Pay for Performance and Pay for Reporting - Project 4.b.ii (all Milestones are P4R in DY1)						
AV Driving	Measure	Reviewer Status	AVs Awarded			
	Age-adjusted preventable hospitalizations rate per 10,000 - Aged 18+ years – Ratio of Hispanics to White non-Hispanics	Pass & Ongoing	1			
	Asthma emergency department visit rate per 10,000	Pass & Ongoing	1			



	Asthma emergency department visit rate per 10,000 - Aged 0-4 years	Pass & Ongoing	1
	Percentage of adults who are obese	Pass & Ongoing	1
	Percentage of adults who receive a colorectal cancer screening based on the most recent guidelines - Aged 50-75 years	Pass & Ongoing	1
	Percentage of adults with health insurance - Aged 18- 64 years	Pass & Ongoing	1
	Percentage of children and adolescents who are obese	Pass & Ongoing	1
	Percentage of premature death (before age 65 years)	Pass & Ongoing	1
	Percentage of premature death (before age 65 years) – Ratio of Black non-Hispanics to White non-Hispanics	Pass & Ongoing	1
	Percentage of premature death (before age 65 years) – Ratio of Hispanics to White non-Hispanics	Pass & Ongoing	1
	Age-adjusted heart attack hospitalization rate per 10,000	Pass & Ongoing	1





Total			
	Age-adjusted preventable hospitalizations rate per 10,000 - Aged 18+ years – Ratio of Black non-Hispanics to White non-Hispanics	Pass & Ongoing	1
	Age-adjusted preventable hospitalizations rate per 10,000 - Aged 18+ years	Pass & Ongoing	1
	Age-adjusted percentage of adults who have a regular health care provider - Aged 18+ years	Pass & Ongoing	1
	Rate of hospitalizations for short-term complications of diabetes per 10,000 - Aged 6- 17 years	Pass & Ongoing	1
	Rate of hospitalizations for short-term complications of diabetes per 10,000 – Aged 18+ years	Pass & Ongoing	1