

New York State Department of Health Delivery System Reform Incentive Payment (DSRIP) Program

Print Summary

Print All

Achievement Value (AV) Scorecard
Maimonides Medical Center

PPS Information						
Quarter	DY1, Q2 July 1, 2015 - September 30, 2015					
PPS	Maimonides Medical Center					
PPS Number	33					

	Achiev	ement Value (AV) Scorecard	Summary				
		AV I	Data			Payme	nt Data	
Project Link (click on the purple link below to access each individual project report)	AVs Available	AVs Awarded	AV Adjustment	Net AVs Awarded	Payment Available	Payment Earned	High Performance Funds	Total Payment Earned
Domain I - Organizational (All Projects)	5.00	5.00	0.00	5.00	Organizati	-	e embedded w payment	ithin each
2.a.i	20.00	20.00	0.00	20.00	\$1,166,108.62	\$1,166,108.62		\$1,166,108.6
2.a.iii	20.00	20.00	0.00	20.00	\$914,048.79	\$914,048.79	\$ -	\$914,048.7
2.b.iii	20.00	20.00	0.00	20.00	\$831,364.65	\$831,364.65	\$ -	\$831,364.6
2.b.iv	20.00	20.00	0.00	20.00	\$824,338.16	\$824,338.16	\$ -	\$824,338.1
3.a.i	15.00	15.00	0.00	15.00	\$756,794.47	\$756,794.47	\$ -	\$756,794.4
3.b.i	12.00	12.00	0.00	12.00	\$561,690.12	\$561,690.12	\$ -	\$561,690.1
3.d.ii	9.00	9.00	0.00	9.00	\$608,475.17	\$608,475.17	\$ -	\$608,475.1
3.g.i	10.00	10.00	0.00	10.00	\$432,355.92	\$432,355.92	\$ -	\$432,355.9
4.a.iii	16.00	16.00	0.00	16.00	\$431,511.15	\$431,511.15	\$ -	\$431,511.1
4.c.ii	16.00	16.00	0.00	16.00	\$415,692.78	\$415,692.78	\$ -	\$415,692.7
AV Adjustments (Column F)								
Total	158.00	158.00 _p	age 1 0.00	662.00	\$6,942,380	\$6,942,380	\$ -	\$6,942,380



Print Summary

Print All

New York State Department of Health Delivery System Reform Incentive Payment (DSRIP) Program

Achievement Value (AV) Scorecard
Maimonides Medical Center



Print

Achievement Value (AV) Scorecard DY1, Q2 July 1, 2015 - September 30, 2015

Maimonides Medical Center - Domain 1 Organizational AVs

D	omain I Organizati	onal Scoresheet				
Domain I Organizational	Review Status	AVs Available	AVs Awarded	Adjustments	Net AVs	AV
Workforce Strategy	Complete	1.00	1.00	0.00	1.00	100%
Section 01 - Budget	Complete	1.00	1.00	0.00	1.00	100%
Section 02 - Governance	Complete	1.00	1.00	0.00	1.00	100%
Section 03 - Financial Sustainability	Complete	1.00	1.00	0.00	1.00	100%
Section 04 - Cultural Competency & Health Literacy	Complete	1.00	1.00	0.00	1.00	100%
Section 05 - IT Systems and Processes	Complete	N/A	N/A	N/A	N/A	N/A
Section 06 - Performance Reporting	Complete	N/A	N/A	N/A	N/A	N/A
Section 07 - Practitioner Engagement	Complete	N/A	N/A	N/A	N/A	N/A
Section 08 - Population Health Management	Complete	N/A	N/A	N/A	N/A	N/A
Section 09 - Clinical Integration	Complete	N/A	N/A	N/A	N/A	N/A
Section 10 - General Project Reporting	Complete	N/A	N/A	N/A	N/A	N/A
Total	Complete	5.00	5.00	0.00	5.00	100%

Net Organizational AVs Awarded: 5 out of 5

Hide Reviewer Comments

	Workforce Strategy								
Process Measure	AV Driving	Milestone	Required Due Date	Committed Due Date	Milestone Status	Reviewer Status	AV Awarded		
Workforce Strategy									
Budget Updates									
		Define target workforce state (in line with DSRIP program's goals)	N/A Page	N/A	In Process	Pass & Ongoing			

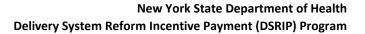


	Prin	t			wannomaes n	neulcai center - Domain 1 Orga	iilizationai Av.
		Create a workforce transition roadmap for achieving defined target workforce	N/A	N/A	Not Started	Pass & Ongoing	
Additional Workforce Strategy Budget Updates (non AV- driving)		3. Perform detailed gap analysis between current state assessment of workforce and projected future state	N/A	N/A	Not Started	Pass & Ongoing	
		4. Produce a compensation and benefit analysis, covering impacts on both retrained and redeployed staff, as well as new hires, particularly focusing on full and partial placements	N/A	N/A	In Process	Pass & Ongoing	1
		5. Develop training strategy	N/A	N/A	Not Started	Pass & Ongoing	
		Major Risks to Implementation & Risk Mitigation Strategies	N/A	N/A	In Process	Pass & Ongoing	
		Major Dependencies on Organizational Workstreams	N/A	N/A	In Process	Pass & Ongoing	
Additional		Roles and Responsibilities	N/A	N/A	In Process	Pass & Ongoing	
Workforce Strategy Topic Areas		Key Stakeholders	N/A Page	N/A	In Process	Pass & Ongoing	N/A



Pr	int				Medical Center - Domain 1 Orga
	IT Expectations	N/A	N/A	In Process	Pass & Ongoing
		·	•		
	Progress Reporting	N/A	N/A	In Process	Pass & Ongoing
			-		
		Total			

			Section 01 -	Budget			
Process Measure	AV Driving	Milestone	Required Due Date	Committed Due Date	Milestone Status	Reviewer Status	AV Awarded
		Module 1.1 - PPS Budget Report (Baseline)	Ongoing	N/A	Completed	Pass & Complete	
		Module 1.2 - PPS Budget Report (Quarterly	Ongoing	N/A	In Process	Pass & Ongoing	
Quarterly Project							
Reports, Project		Module 1.3 - PPS Flow of Funds (Baseline)	Ongoing	N/A	Completed	Pass & Complete	1
Budget and Flow of							
Funds		Module 1.4 - PPS Flow of Funds (Quarterly)	Ongoing	N/A	In Process	Pass & Ongoing	
		Quarterly Progress Reports	N/A	N/A	In Process	Pass & Ongoing	
			Page	5			





Print

Achievement Value (AV) Scorecard DY1, Q2 July 1, 2015 - September 30, 2015

Maimonides Medical Center - Domain 1 Organizational AVs

Total 1

			Section 02 - G	overnance			
Process Measure	AV Driving	Milestone	Required Due Date	Committed Due Date	Milestone Status	Reviewer Status	AV Awarde
		1. Finalize governance structure and sub- committee structure	9/30/2015	9/30/2015	Completed	Pass & Complete	
Governance Structure		2. Establish a clinical governance structure, including clinical quality committees for each DSRIP project	12/31/2015	12/31/2015	In Process	Pass & Ongoing	
Updates							1
		3. Finalize bylaws and policies or Committee Guidelines where applicable	9/30/2015	9/30/2015	Completed	Pass & Complete	
Governance Process		4. Establish governance structure reporting and monitoring processes	12/31/2015	12/31/2015	In Process	Pass & Ongoing	
Update							
		5. Finalize community engagement plan, including communications with the public and non-provider organizations (e.g. schools, churches, homeless services,	N/A	3/31/2016	In Process	Pass & Ongoing	
		6. Finalize partnership agreements or contracts with CBOs	N/A	9/30/2016	In Process	Pass & Ongoing	
Additional							
Governance Milestones (non AV-		7. Finalize agency coordination plan aimed at engaging appropriate public sector agencies at state and local levels (e.g. local departments of health and	N/A Page	6/30/2016	In Process	Pass & Ongoing	N/A



,	Print						
uriviligj							
		8. Finalize workforce communication and engagement plan	N/A	6/30/2016	In Process	Pass & Ongoing	
,		9. Inclusion of CBOs in PPS Implementation	N/A	9/30/2016	In Process	Pass & Ongoing	
		Major Risks to Implementation & Risk Mitigation Strategies	N/A	N/A	In Process	Pass & Ongoing	
		Major Dependencies on Organizational Workstreams	N/A	N/A	In Process	Pass & Ongoing	
		Roles and Responsibilities	N/A	N/A	In Process	Pass & Ongoing	
Additional Governance Topic Areas		Key Stakeholders	N/A	N/A	In Process	Pass & Ongoing	N/A
			_				
		IT Expectations	N/A	N/A	In Process	Pass & Ongoing	
		Progress Reporting	N/A	N/A	In Process	Pass & Ongoing	
			Total				1



Print

Section 03 - Financial Sustainability									
Process Measure	AV Driving	Milestone	Required Due Date	Committed Due Date	Milestone Status	Reviewer Status	AV Award		
		1. Finalize PPS finance structure, including reporting structure	12/31/2015	12/31/2015	In Process	Pass & Ongoing			
Financial Stability Update _		2. Perform network financial health current state assessment and develop financial sustainability strategy to address key issues.	3/31/2016	3/31/2016	In Process	Pass & Ongoing			
		3. Finalize Compliance Plan consistent with New York State Social Services Law 363-d	12/31/2015	12/31/2015	In Process	Pass & Ongoing	1		
							_		
PPS Transition		4. Develop detailed baseline assessment of revenue linked to value-based payment, preferred compensation modalities for different provider-types	3/31/2016	3/31/2016	In Process	Pass & Ongoing			
to Value									
Based Payment System		5. Finalize a plan towards achieving 90% value-based payments across network by year 5 of the waiver at the latest	12/31/2016	12/31/2016	In Process	Pass & Ongoing			
		6. Put in place Level 1 VBP arrangement for PCMH/APC care and one other care bundle or subpopulation	TBD	N/A	N/A	N/A			
Additional									



P	Print						
PPS Transition to Value Based		7. Contract 50% of care-costs through Level 1 VBPs, and ≥ 30% of these costs through Level 2 VBPs or higher	TBD	N/A	N/A	N/A	N/A
Payment System	•	8. ≥90% of total MCO-PPS payments (in terms of total dollars) captured in at least Level 1 VBPs, and ≥ 70% of total costs	TBD	N/A	N/A	N/A	
		Major Risks to Implementation & Risk Mitigation Strategies	N/A	N/A	In Process	Pass & Ongoing	
		Major Dependencies on Organizational Workstreams	N/A	N/A	In Process	Pass & Ongoing	
_		Roles and Responsibilities	N/A	N/A	In Process	Pass & Ongoing	
Additional Financial Stability		Key Stakeholders	N/A	N/A	In Process	Pass & Ongoing	N/A
Topic Areas			.47.	.,,		, , , , , , , , , , , , , , , , , , , ,	
		IT Expectations	N/A	N/A	In Process	Pass & Ongoing	
		Progress Reporting	N/A	N/A	In Process	Pass & Ongoing	
			Total				1



Print

Section 04 - Cultural Competency & Health Literacy									
Process Measure	AV Driving	Milestone	Required Due Date	Committed Due Date	Milestone Status	Reviewer Status	AV Awarded		
		Finalize cultural competency / health literacy strategy.	12/31/2015	12/31/2015	In Process	Pass & Ongoing			
Cultural									
Competency /Health Literacy		2. Develop a training strategy focused on addressing the drivers of health disparities (beyond the availability of language-appropriate material).	6/30/2016	6/30/2015	In Process	Pass & Ongoing	1		
		Major Risks to Implementation & Risk Mitigation Strategies	N/A	N/A	In Process	Pass & Ongoing			
		Major Dependencies on Organizational Workstreams	N/A	N/A	In Process	Pass & Ongoing			
Additional		Roles and Responsibilities	N/A	N/A	In Process	Pass & Ongoing			
Cultural Competency							N/A		
/Health Literacy		Key Stakeholders	N/A	N/A	In Process	Pass & Ongoing	N/A		
Topic Areas									
		IT Expectations	N/A	N/A	In Process	Pass & Ongoing			
		Progress Reporting	N/A	N/A	In Process	Pass & Ongoing			



Save & Return

Print

Achievement Value (AV) Scorecard DY1, Q2 July 1, 2015 - September 30, 2015

Maimonides Medical Center - Domain 1 Organizational AVs

Total 1

Section 05 - IT Systems and Processes							
Process Measure	AV Driving	Milestone	Required Due Date	Committed Due Date	Milestone Status	Reviewer Status	AV Awarded
		1. Perform current state assessment of IT capabilities across network, identifying any critical gaps, including readiness for data sharing and the implementation of interoperable IT platform(s).	N/A	9/30/2016	In Process	Pass & Ongoing	
		Develop an IT Change Management Strategy.	N/A	9/30/2016	In Process	Pass & Ongoing	
IT Systems and Processes		3. Develop roadmap to achieving clinical data sharing and interoperable systems across PPS network	N/A	9/30/2016	In Process	Pass & Ongoing	N/A
		Develop a specific plan for engaging attributed members in Qualifying Entities	N/A	9/30/2016	In Process	Pass & Ongoing	
		5. Develop a data security and confidentiality plan. This milestone is Pass and	N/A	3/31/2016	In Process	Pass & Ongoing	
		Major Risks to Implementation & Risk Mitigation Strategies	N/A	N/A	In Process	Pass & Ongoing	



	Total						0
		Progress Reporting	N/A	N/A	In Process	Pass & Ongoing	
Topic Areas		Key Stakeholders	N/A	N/A	In Process	Pass & Ongoing	
IT Systems and Processes Topic Areas							IN/A
		Roles and Responsibilities	N/A	N/A	In Process	Pass & Ongoing	N/A
Additional							
		Major Dependencies on Organizational Workstreams	N/A	N/A	In Process	Pass & Ongoing	
	PIIII						

Section 06 - Performance Reporting							
Process Measure	AV Driving	Milestone	Required Due Date	Committed Due Date	Milestone Status	Reviewer Status	AV Awarded
Performanc ·		Establish reporting structure for PPS-wide performance reporting and communication.	N/A	9/30/2016	In Process	Pass & Ongoing	N/A
e Reporting		2. Develop training program for organizations and individuals throughout the network, focused on clinical quality and performance reporting.	N/A	12/31/2016	In Process	Pass & Ongoing	N/A
		Major Risks to Implementation & Risk Mitigation Strategies	N/A	N/A	In Process	Pass & Ongoing	
			Page 1	12			

0



Save & Return

Achievement Value (AV) Scorecard DY1, Q2 July 1, 2015 - September 30, 2015 Maimonides Medical Center - Domain 1 Organizational AVs

	Print				Maimonides I	Medical Center - Domain 1 Orga	ınizational AV
		Major Dependencies on Organizational Workstreams	N/A	N/A	In Process	Pass & Ongoing	
		Roles and Responsibilities	N/A	N/A	In Process	Pass & Ongoing	
Additional Performanc							N/A
e Reporting Topic Areas		Key Stakeholders	N/A	N/A	In Process	Pass & Ongoing	.,,
		IT Expectations	N/A	N/A	In Process	Pass & Ongoing	
		Progress Reporting	N/A	N/A	In Process	Pass & Ongoing	

Section 07 - Practitioner Engagement							
Process Measure	AV Driving	Milestone	Required Due Date	Committed Due Date	Milestone Status	Reviewer Status	AV Awarded
		1. Develop Practitioners communication and engagement plan.	N/A	3/31/2020	In Process	Pass & Ongoing	
Practitioner Engagement		2. Develop training / education plan targeting practioners and other professional groups, designed to educate them about the DSRIP program and your PPS-specific quality improvement agenda.	N/A	6/30/2016	In Process	Pass & Ongoing	N/A
			Page :	13			

Total



Achievement Value (AV) Scorecard DY1, Q2 July 1, 2015 - September 30, 2015 \Vs

I.	56.15 54.11566.1.11		•		(* * * *) * * * * * * * * * * * * * *	, ¬ =, -,	,
	Print				Maimonides I	Medical Center - Domain 1 Orga	nizational AV
	Major Risks to In	nplementation & Risk	N/A	N/A	In Process	Pass & Ongoing	

		Major Risks to Implementation & Risk Mitigation Strategies	N/A	N/A	In Process	Pass & Ongoing	
		Major Dependencies on Organizational Workstreams	N/A	N/A	In Process	Pass & Ongoing	
		Roles and Responsibilities	N/A	N/A	In Process	Pass & Ongoing	N/A
Additional Practitioner							
Engagement Topic Areas		Key Stakeholders	N/A	N/A	In Process	Pass & Ongoing	
		IT Expectations	N/A	N/A	In Process	Pass & Ongoing	
		Progress Reporting	N/A	N/A	In Process	Pass & Ongoing	
	Total						

	Section 08 - Population Health Management						
Process Measure	AV Driving	Milestone	Required Due Date	Committed Due Date	Milestone Status	Reviewer Status	AV Awarded
		Develop population health management roadmap.	N/A	9/30/2016	In Process	Pass & Ongoing	N/A
Population							IN/A
Health		2. Finalize PPS-wide bed reduction plan.	N/A	9/30/2017	In Process	Pass & Ongoing	N/A



	Print						
							IN/A
		Major Risks to Implementation & Risk Mitigation Strategies	N/A	N/A	In Process	Pass & Ongoing	
		Major Dependencies on Organizational Workstreams	N/A	N/A	In Process	Pass & Ongoing	
Additional Population		Roles and Responsibilities	N/A	N/A	In Process	Pass & Ongoing	N/A
Health Topic Areas		Key Stakeholders	N/A	N/A	In Process	Pass & Ongoing	
		IT Expectations	N/A	N/A	In Process	Pass & Ongoing	
_							
		Progress Reporting	N/A	N/A	In Process	Pass & Ongoing	
			Total				0

Section 09 - Clinical Integration							
Process Measure	AV Driving	Milestone	Required Due Date	Committed Due Date	Milestone Status	Reviewer Status	AV Awarded
		Perform a clinical integration 'needs assessment'.	N/A	9/30/2016	In Process	Pass & Ongoing	N/A
Clinical							



Print

			Total				0	
		Progress Reporting	N/A	N/A	In Process	Pass & Ongoing		
		IT Expectations	N/A	N/A	In Process	Pass & Ongoing		
·							N/A	
Integration Topic Areas		Key Stakeholders	N/A	N/A	In Process	Pass & Ongoing		
Additional Clinical								
		Roles and Responsibilities	N/A	N/A	In Process	Pass & Ongoing		
		Major Dependencies on Organizational Workstreams	N/A	N/A	In Process	Pass & Ongoing		
		Major Risks to Implementation & Risk Mitigation Strategies	N/A	N/A	In Process	Pass & Ongoing		
							IN/A	
Integration		2. Develop a Clinical Integration strategy.	N/A	9/30/2016	In Process	Pass & Ongoing	N/A	



Print

Achievement Value (AV) Scorecard DY1, Q2 July 1, 2015 - September 30, 2015 Maimonides Medical Center - Project 2.a.i

Project Snapshot					
Project Domain System Transformation Projects (Domain 2)					
Project ID 2.a.i					
	Create an Integrated Delivery System focused on				
Project Title	Evidence Based Medicine and Population Health				
	Management				

Payment Snapshot					
Payment Available (DY1)	\$	5,830,543.12			
DY1 Payment Earned to Date	\$	3,498,325.87			
DY1 Payment Not Earned to Date	\$	-			
DY1 Funding Remaining	\$	2,332,217.25			
Funding Available for Distribution DY1Q2	\$	1,166,108.62			

	2.a.i Scoresheet									
Domain	Component	Review Status	AVs Available	Net AVs Awarded	Percentage AV	Domain Funding % (DY1)	Domain Funding % (DY1, Q2)	Payment Available (\$)	Net Payment Earned (\$)	
	Domain 1 Organizational	Complete	5.00	5.00	100%	80%	10%	583,054	583,054	
Domain 1	Project Implementation Speed	N/A	0.00	0.00	0%					
	Patient Engagement Speed	N/A	0.00	0.00	0%					
	Domain 1 Subtotal		5.00	5.00	100%	80%	10%	583,054	583,054	
Domain 2	Domain 2 Pay for Reporting (P4R)	Complete	15.00	15.00	100%	20%	10%	583,054	583,054	
Donald Z	Domain 2 Pay for Performance (P4P)	N/A	N/A	N/A	N/A	0%	0%	-	-	
	Domain 2 Subtotal			15.00	100%	20%	10%	583,054	583,054	
	Total	Complete	20.00	20.00	100%	100%	20%	1,166,109	1,166,109	

Total Project 2.a.i AVs Awarded: 20 out of 20

Hide Reviewer Comments

	Domain 1 Project Milestones - Project 2.a.i								
AV Driving	Project Requirement and Metric/Deliverable	Required Due Date	Committed Due Date	Milestone Status	Reviewer Status	AVs Awarded			
	Module 1 - Major risks to implementation and mitigation strategies	Ongoing	N/A	In Process	Pass & Ongoing	N/A			
	Module 2 - Project Implementation Speed	Ongoing	N/A	Please Select	Pass & Ongoing	N/A			
Total						0.00			
	Page 1	7							



Print

Project Requirement and Metric/Deliverable providers must be included in the Integrated Delivery System. De	3/31/2017 3/31/2017	3/31/2018 3/31/2017	Milestone Status In Process In Process	Pass & Ongoing Pass & Ongoing	AVs Awarded N/A
ould include all medical, behavioral, post-acute, long-term ommunity-based service providers within the PPS network; y, the IDS structure must include payers and social service ons, as necessary to support its strategy. Partnering HH and ACO population health management d capabilities to implement the PPS' strategy towards to an IDS. Patients receive appropriate health care and community cluding medical and behavioral health, post-acute care, long	3/31/2017				
d capabilities to implement the PPS' strategy towards to an IDS. patients receive appropriate health care and community cluding medical and behavioral health, post-acute care, long		3/31/2017	In Process	Pass & Ongoing	N/A
cluding medical and behavioral health, post-acute care, long	2/21/2017	I			
and public health services.	3/31/2017	3/31/2017	In Process	Pass & Ongoing	N/A
that all PPS safety net providers are actively sharing EHR th local health information exchange/RHIO/SHIN-NY and alth information among clinical partners, including directed secure messaging), alerts and patient record look up, by the nonstration Year (DY) 3.	3/31/2018	3/31/2018	In Process	Pass & Ongoing	N/A
that EHR systems used by participating safety net providers ningful Use and PCMH Level 3 standards and/or APCM by the nonstration Year 3.	3/31/2018	3/31/2018	In Process	Pass & Ongoing	N/A
population health management by actively using EHRs and atforms, including use of targeted patient registries, for all ag safety net providers.	3/31/2018	3/31/2018	In Process	Pass & Ongoing	N/A
that that no	th information among clinical partners, including directed cure messaging), alerts and patient record look up, by the instration Year (DY) 3. At EHR systems used by participating safety net providers negful Use and PCMH Level 3 standards and/or APCM by the instration Year 3. Appendix of the providers of the p	th information among clinical partners, including directed cure messaging), alerts and patient record look up, by the instration Year (DY) 3. at EHR systems used by participating safety net providers angful Use and PCMH Level 3 standards and/or APCM by the instration Year 3. Sopulation health management by actively using EHRs and forms, including use of targeted patient registries, for all	th information among clinical partners, including directed cure messaging), alerts and patient record look up, by the instration Year (DY) 3. at EHR systems used by participating safety net providers agful Use and PCMH Level 3 standards and/or APCM by the instration Year 3. Sopulation health management by actively using EHRs and forms, including use of targeted patient registries, for all 3/31/2018 3/31/2018 3/31/2018 3/31/2018	th information among clinical partners, including directed cure messaging), alerts and patient record look up, by the instration Year (DY) 3. In Process and EHR systems used by participating safety net providers and PCMH Level 3 standards and/or APCM by the instration Year 3. In Process 3/31/2018 In Process 3/31/2018 In Process and In Process instration Year 3.	th information among clinical partners, including directed cure messaging), alerts and patient record look up, by the instration Year (DY) 3. The text EHR systems used by participating safety net providers angful Use and PCMH Level 3 standards and/or APCM by the instration Year 3. The text EHR systems used by participating safety net providers and year and providers are the text and and year are the text and



	Print			Mai	monides Medical Center -	Project 2.a.i
	7. Achieve 2014 Level 3 PCMH primary care certification and/or meet state-determined criteria for Advanced Primary Care Models for all participating PCPs, expand access to primary care providers, and meet EHR Meaningful Use standards by the end of DY 3.	3/31/2018	3/31/2018	In Process	Pass & Ongoing	N/A
	8. Contract with Medicaid Managed Care Organizations and other payers, as appropriate, as an integrated system and establish value-based payment arrangements.	3/31/2018	3/31/2018	In Process	Pass & Ongoing	N/A
	Establish monthly meetings with Medicaid MCOs to discuss	3/31/2017	3/31/2017	In Process	Pass & Ongoing	N/A
	utilization trends, performance issues, and payment reform.	37337333	3,23,232			.,,.
	10. Re-enforce the transition towards value-based payment reform by aligning provider compensation to patient outcomes.	3/31/2018	3/31/2018	In Process	Pass & Ongoing	N/A
	11. Engage patients in the integrated delivery system through outreach and navigation activities, leveraging community health workers, peers, and culturally competent community-based organizations, as	3/31/2018	3/31/2018	In Process	Pass & Ongoing	N/A
						0.00
Total						

	Domain 2 Pay for Performance and Pay for Reporting - Project 2.a.i (all Milestones are P4R in DY1)							
AV Driving	Measure	Reviewer Status	AVs Awarded					
	Adult Access to Preventive or Ambulatory Care - 20 to 44 years	Pass & Ongoing	0.3333333					
	Adult Access to Preventive or Ambulatory Care - 45 to 64 years	Pass & Ongoing	0.3333333					



Print

Adult Access to Preventive or Ambulatory Care - 65 and older	Pass & Ongoing	0.3333333
CAHPS Measures - Care Coordination with provider up-to-date about care received from other providers	Pass & Ongoing	1
Children's Access to Primary Care- 12 to 24 months	Pass & Ongoing	0.25
Children's Access to Primary Care- 25 months to 6 years	Pass & Ongoing	0.25
Children's Access to Primary Care- 7 to 11 years	Pass & Ongoing	0.25
Children's Access to Primary Care- 12 to 19 years	Pass & Ongoing	0.25
Getting Timely Appointments, Care and information (Q6, 8, 10, and 12)	Pass & Ongoing	0.5
Helpful, Courteous, and Respectful Office Staff (Q24 and 25)	Pass & Ongoing	0.5
H-CAHPS – Care Transition Metrics	Pass & Ongoing	1
Medicaid Spending on ER and Inpatient Services ± Page 20	Pass & Ongoing	1



Print		_
Medicaid spending on Primary Care and community based behavioral health care	Pass & Ongoing	1
PDI 90– Composite of all measures +/-	Pass & Ongoing	1
Percent of eligible providers with participating agreements with RHIOs, meeting Meaningful Use criteria and able to participate in bidirectional exchange	Pass & Ongoing	1
Percent of PCP meeting PCMH (NCQA) or Advance Primary Care (SHIP) standards	Pass & Ongoing	1
Percent of total Medicaid provider reimbursement received through sub-capitation or other forms of non-FFS reimbursement	Pass & Ongoing	1
Potentially Avoidable Emergency Room Visits	Pass & Ongoing	1
Potentially Avoidable Readmissions	Pass & Ongoing	1
PQI 90 – Composite of all measures +/-	Pass & Ongoing	1
Primary Care - Length of Relationship - Q3	Pass & Ongoing	0.5
Page 21		



New York State Department of Health Delivery System Reform Incentive Payment (DSRIP) Program

Save & Return Achievement Value (AV) Scorecard DY1, Q2 July 1, 2015 - September - Maimonides Medical Center -				
Primary Care - Usual Source of Care - Q2	Pass & Ongoing	0.5		
Total		15.00		



Print

Achievement Value (AV) Scorecard DY1, Q2 July 1, 2015 - September 30, 2015 Maimonides Medical Center - Project 2.a.iii

Project Snapshot					
Project Domain	System Transformation Projects (Domain 2)				
Project ID	2.a.iii				
Project Title	Health Home At-Risk Intervention Program: Proactive management of higher risk patients not currently eligible for Health Homes through access to high quality primary care and support services				

Payment Snapshot					
Payment Available (DY1)	\$	4,570,243.94			
DY1 Payment Earned to Date	\$	2,742,146.37			
DY1 Payment Not Earned to Date	\$	-			
DY1 Funding Remaining	\$	1,828,097.58			
Funding Available for Distribution DY1Q2	\$	914,048.79			

2.a.iii Scoresheet									
Domain	Component	Review Status	AVs Available	Net AVs Awarded	Percentage AV	Domain Funding % (DY1)	Domain Funding % (DY1, Q2)	Payment Available (\$)	Net Payment Earned (\$)
	Domain 1 Organizational	Complete	5.00	5.00	100%			457,024	457,024
Domain 1	Project Implementation Speed	N/A	0.00	0.00	0%	80%	10%		
	Patient Engagement Speed	Complete	0.00	0.00	0%				
Domain 1 Subtotal			5.00	5.00	100%	80%	10%	457,024	457,024
Domain 2	Domain 2 Pay for Reporting (P4R)	Complete	15.00	15.00	100%	20%	10%	457,024	457,024
Domain 2	Domain 2 Pay for Performance (P4P)	N/A	N/A	N/A	N/A	0%	0%	-	-
Domain 2 Subtotal			15.00	15.00	100%	20%	10%	457,024	457,024
	Total	Complete	20.00	20.00	100%	100%	20%	914,049	914,049

Total Project 2.a.iii AVs Awarded: 20 out of 20

Hide Reviewer Comments

	Domain 1 Project Milestones - Project 2.a.iii								
AV Driving	Project Requirement and Metric/Deliverable	Required Due Date	Committed Due Date	Milestone Status	Reviewer Status	AVs Awarded			
	Module 1 - Major risks to implementation and mitigation strategies	Ongoing	N/A	In Process	Pass & Ongoing	N/A			
	Module 2 - Project Implementation Speed	Ongoing	N/A	Please Select	Pass & Ongoing	N/A			
	Page 23								



Achievement Value (AV) Scorecard DY1, Q2 July 1, 2015 - September 30, 2015 Maimonides Medical Center - Project 2.a.iii

Print

	Module 3 - Patient Engagement Speed	Ongoing	N/A	Not Started	Pass & Ongoing	N/A
	Total					0.00

	Domain 1 Project Prescribed I	Villestones - F	Project 2.a.iii			
AV Driving	Project Requirement and Metric/Deliverable	Required Due Date	Committed Due Date	Milestone Status	Reviewer Status	AVs Awarded
	1. Develop a Health Home At-Risk Intervention Program, utilizing participating HHs as well as PCMH/APC PCPs in care coordination within the program.	3/31/2017	3/31/2017	In Process	Pass & Ongoing	N/A
	2. Ensure all primary care providers participating in the project meet NCQA (2011) accredited Patient Centered Medical Home, Level 3 standards and will achieve NCQA 2014 Level 3 PCMH and/or Advanced Primary Care accreditation by Demonstration Year (DY) 3.	3/31/2018	3/31/2018	In Process	Pass & Ongoing	N/A
	3. Ensure that all participating safety net providers are actively sharing EHR systems with local health information exchange/RHIO/SHIN-NY and sharing health information among clinical partners, including direct exchange (secure messaging), alerts and patient record look up.	3/31/2018	3/31/2018	In Process	Pass & Ongoing	N/A
	exertainge (seedire messagning), dieres and patient record look up.					
	4. Ensure that EHR systems used by participating safety net providers meet Meaningful Use and PCMH Level 3 standards and/or APCM.	3/31/2018	3/31/2018	In Process	Pass & Ongoing	N/A
	5. Perform population health management by actively using EHRs and other IT platforms, including use of targeted patient registries, for all participating safety net providers.	3/31/2018	3/31/2018	In Process	Pass & Ongoing	N/A
	6. Develop a comprehensive care management plan for each patient to engage him/her in care and to reduce patient risk factors. Page 2	43/31/2018	3/31/2018	In Process	Pass & Ongoing	N/A



Print					-
7. Establish partnerships between primary care providers and the local Health Home for care management services. This plan should clearly delineate roles and responsibilities for both parties.	3/31/2017	3/31/2017	In Process	Pass & Ongoing	N/A
8. Establish partnerships between the primary care providers, in concert with the Health Home, with network resources for needed services. Where necessary, the provider will work with local government units (such as SPOAs and public health departments).	3/31/2017	3/31/2017	In Process	Pass & Ongoing	N/A
9. Implement evidence-based practice guidelines to address risk factor reduction as well as to ensure appropriate management of chronic diseases. Develop educational materials consistent with cultural and linguistic needs of the population.	3/31/2017	3/31/2017	In Process	Pass & Ongoing	N/A
Total					0.00

	Domain 2 Pay for Performance and Pay for Reporting - Project 2.a.iii (all Milestones are P4R in DY1)								
AV Driving	Measure	Reviewer Status	AVs Awarded						
	Adult Access to Preventive or Ambulatory Care - 20 to 44 years	Pass & Ongoing	0.3333333						
	Adult Access to Preventive or Ambulatory Care - 45 to 64 years	Pass & Ongoing	0.3333333						
	Adult Access to Preventive or Ambulatory Care - 65 and older	Pass & Ongoing	0.3333333						



Print

CAHPS Measures - Care Coordination with provider up-to-date about care received from other providers	Pass & Ongoing	1
Children's Access to Primary Care- 12 to 19 years	Pass & Ongoing	0.25
Children's Access to Primary Care- 12 to 24 months	Pass & Ongoing	0.25
Children's Access to Primary Care- 25 months to 6 years	Pass & Ongoing	0.25
		ı
Children's Access to Primary Care- 7 to 11 years	Pass & Ongoing	0.25
Getting Timely Appointments, Care and information (Q6, 8, 10, and 12)	Pass & Ongoing	0.5
Getting fillery Appointments, care and information (Q0, 8, 10, and 12)	r ass & Oligonig	0.3
Helpful, Courteous, and Respectful Office Staff (Q24 and 25)	Pass & Ongoing	0.5
H-CAHPS – Care Transition Metrics	Pass & Ongoing	1
Medicaid Spending on ER and Inpatient Services ±	Pass & Ongoing	1
Medicaid spending on Primary Care and community based behavioral health care	Pass & Ongoing	1



Print		.,
PDI 90– Composite of all measures +/-	Pass & Ongoing	1
Percent of eligible providers with participating agreements with RHIOs, meeting Meaningful Use criteria and able to participate in bidirectional exchange	Pass & Ongoing	1
Percent of PCP meeting PCMH (NCQA) or Advance Primary Care (SHIP) standards	Pass & Ongoing	1
Percent of total Medicaid provider reimbursement received through sub-capitation or other forms of non-FFS reimbursement	Pass & Ongoing	1
		,
Potentially Avoidable Emergency Room Visits	Pass & Ongoing	1
Potentially Avoidable Readmissions	Pass & Ongoing	1
PQI 90 – Composite of all measures +/-	Pass & Ongoing	1
Primary Care - Length of Relationship - Q3	Pass & Ongoing	0.5
Primary Care - Usual Source of Care - Q2	Pass & Ongoing	0.5



New York State Department of Health Delivery System Reform Incentive Payment (DSRIP) Program

Save & Return		rd DY1, Q2 July 1, 2015 - September 30, 2015
Print		Maimonides Medical Center - Project 2.a.iii
	Total	15.00



Print

Achievement Value (AV) Scorecard DY1, Q2 July 1, 2015 - September 30, 2015 Maimonides Medical Center - Project 2.b.iii

Project Snapshot					
Project Domain	System Transformation Projects				
Project ID	2.b.iii				
Project Title	ED care triage for at-risk populations				

Payment Snapshot					
Payment Available (DY1)	\$	4,156,823.23			
DY1 Payment Earned to Date	\$	2,494,093.94			
DY1 Payment Not Earned to Date	\$	-			
DY1 Funding Remaining	\$	1,662,729.29			
Funding Available for Distribution DY1Q2	\$	831,364.65			

	2.b.iii Scoresheet										
Domain	Component	Review Status	AVs Available	Net AVs Awarded	Percentage AV	Domain Funding % (DY1)	Domain Funding % (DY1, Q2)	Payment Available (\$)	Net Payment Earned (\$)		
	Domain 1 Organizational	Complete	5.00	5.00	100%						
Domain 1	Project Implementation Speed	N/A	0.00	0.00	0%	80%	10%	415,682	415,682		
	Patient Engagement Speed	Complete	0.00	0.00	0%						
	Domain 1 Subtotal		5.00	5.00	100%	80%	10%	415,682	415,682		
Domain 2	Domain 2 Pay for Reporting (P4R)	Complete	15.00	15.00	100%	20%	10%	415,682	415,682		
Domain 2	Domain 2 Pay for Performance (P4P	N/A	N/A	N/A	N/A	0%	0%	-	-		
	Domain 2 Subtotal			15.00	100%	20%	10%	415,682	415,682		
	Total Complete		20.00	20.00	100%	100%	20%	831,365	831,365		

Total Project 2.b.iii AVs Awarded: 20 out of 20

Hide Reviewer Comments

	Domain 1 Project Milestones - Project 2.b.iii									
AV Driving	Project Requirement and Metric/Deliverable	Required Due Date	Committed Due Date	Milestone Status	Reviewer Status	AVs Awarded				
	Module 1 - Major risks to implementation and mitigation strategies	Ongoing	N/A	In Process	Pass & Ongoing	N/A				
	Module 2 - Project Implementation Speed	Ongoing	N/A	Please Select	Pass & Ongoing	N/A				



Achievement Value (AV) Scorecard DY1, Q2 July 1, 2015 - September 30, 2015 Maimonides Medical Center - Project 2.b.iii

Print

	Module 3 - Patient Engagement Speed	Ongoing	N/A	Not Started	Pass & Ongoing	N/A
Total						0.00

	Domain 1 Project Prescribed N	/lilestones - F	Project 2.b.iii			
AV Driving	Project Requirement and Metric/Deliverable	Required Due Date	Committed Due Date	Milestone Status	Reviewer Status	AVs Awarded
	1. Establish ED care triage program for at-risk populations	3/31/2017	3/31/2017	In Process	Pass & Ongoing	N/A
•	2. Participating EDs will establish partnerships to community primary care providers with an emphasis on those that are PCMHs and have open access scheduling. a. Achieve NCQA 2014 Level 3 Medical Home standards or NYS Advanced Primary Care Model standards by the end of DSRIP Year 3.	3/31/2018	3/31/2017	In Process	Pass & Ongoing	N/A
	b. Develop process and procedures to establish connectivity between the emergency department and community primary care providers.					
•	3. For patients presenting with minor illnesses who do not have a primary care provider: a. Patient navigators will assist the presenting patient to receive an immediate appointment with a primary care provider, after required medical screening examination, to validate a non-emergency need. b. Patient navigator will assist the patient with identifying and accessing needed community support resources. c. Patient navigator will assist the member in receiving a timely appointment with that provider's office (for patients with a primary care	3/31/2017	3/31/2017	In Process	Pass & Ongoing	N/A
	4. Established protocols allowing ED and first responders - under supervision of the ED practitioners - to transport patients with non-acute disorders to alternate care sites including the PCMH to receive more appropriate level of care. (This requirement is optional.)	3/31/2017	3/31/2017	On Hold	Pass & Ongoing	N/A



Print			Main	nonides Medical Center - P	roject 2.b.iii
5. Use EHRs and other technical platforms to track all patients engaged in the project.	3/31/2017	3/31/2017	In Process	Pass & Ongoing	N/A
Total					0.00

	Domain 2 Pay for Performance and Pay for Reporting - Project 2.b.iii (all Milestones are P4F	R in DY1)	
AV Driving	Measure	Reviewer Status	AVs Awarded
	Adult Access to Preventive or Ambulatory Care - 20 to 44 years	Pass & Ongoing	0.3333333
	Adult Access to Preventive or Ambulatory Care - 45 to 64 years	Pass & Ongoing	0.3333333
	Adult Access to Preventive or Ambulatory Care - 65 and older	Pass & Ongoing	0.3333333
	CAHPS Measures - Care Coordination with provider up-to-date about care received from other providers	Pass & Ongoing	1
	Children's Access to Primary Care- 12 to 19 years	Pass & Ongoing	0.25
	Children's Access to Primary Care- 12 to 24 months	Pass & Ongoing	0.25
	Children's Access to Primary Care- 25 months to 6 years Page 31	Pass & Ongoing	0.25



Print		
Children's Access to Primary Care- 7 to 11 years	Pass & Ongoing	0.25
Getting Timely Appointments, Care and information (Q6, 8, 10, and 12)	Pass & Ongoing	0.5
Helpful, Courteous, and Respectful Office Staff (Q24 and 25)	Pass & Ongoing	0.5
H-CAHPS – Care Transition Metrics	Pass & Ongoing	1
Medicaid Spending on ER and Inpatient Services ±	Pass & Ongoing	1
Medicaid spending on Primary Care and community based behavioral health care	Pass & Ongoing	1
PDI 90– Composite of all measures +/-	Pass & Ongoing	1
Percent of eligible providers with participating agreements with RHIOs, meeting Meaningful Use criteria and able to participate in bidirectional exchange	Pass & Ongoing	1
Percent of PCP meeting PCMH (NCQA) or Advance Primary Care (SHIP) standards	Pass & Ongoing	1



Print		
Percent of total Medicaid provider reimbursement received through sub-capitation or other forms of non-FFS reimbursement	Pass & Ongoing	1
Potentially Avoidable Emergency Room Visits	Pass & Ongoing	1
Potentially Avoidable Readmissions	Pass & Ongoing	1
PQI 90 – Composite of all measures +/-	Pass & Ongoing	1
Primary Care - Length of Relationship - Q3	Pass & Ongoing	0.5
Primary Care - Usual Source of Care - Q2	Pass & Ongoing	0.5
Total		15.00

Save & Return

Print

Achievement Value (AV) Scorecard DY1, Q2 July 1, 2015 - September 30, 2015 Maimonides Medical Center - Project 2.b.iv

Project Snapshot							
Project Domain	System Transformation Projects (Domain 2)						
Project ID	2.b.iv						
Project Title	Care transitions intervention patients with a care transition plan developed prior to discharge.						

Payment Snapshot						
Payment Available (DY1)	\$	4,121,690.82				
DY1 Payment Earned to Date	\$	2,473,014.49				
DY1 Payment Not Earned to Date	\$	-				
DY1 Funding Remaining	\$	1,648,676.33				
Funding Available for Distribution DY1Q2	\$	824,338.16				

	2.b.iv Scoresheet																		
Domain	Component	Review Status	AVs Available	Net AVs Awarded	Percentage AV	Domain Funding % (DY1)	Domain Funding % (DY1, Q2)	Payment Available (\$)	Net Payment Earned (\$)										
	Domain 1 Organizational	Complete	5.00	5.00	100%	80%													
Domain 1	Project Implementation Speed	N/A	0.00	0.00	0%		10%	412,169	412,169										
	Patient Engagement Speed	Complete	0.00	0.00	0%														
	Domain 1 Subtotal		5.00	5.00	100%	80%	10%	412,169	412,169										
Domain 2	Domain 2 Pay for Reporting (P4R)	Complete	15.00	15.00	100%	20%	10%	412,169	412,169										
Domain 2	Domain 2 Pay for Performance (P4P	N/A	N/A	N/A	N/A	0%	0%	-	-										
Domain 2 Subtotal			15.00	15.00	100%	20%	10%	412,169	412,169										
Total Complete			20.00	20.00	100%	100%	20%	824,338	824,338										

Total Project 2.b.iv AVs Awarded: 20 out of 20

Hide Reviewer Comments

	Domain 1 Project Milestones - Project 2.b.iv							
AV Driving	Project Requirement and Metric/Deliverable	Required Due Date	Committed Due Date	Milestone Status	Reviewer Status	AVs Awarded		
	Module 1 - Major risks to implementation and mitigation strategies	Ongoing	N/A	In Process	Pass & Ongoing	N/A		
	Module 2 - Project Implementation Speed	Ongoing	N/A	Please Select	Pass & Ongoing	N/A		

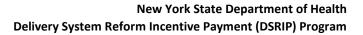


Save & Return Print

Achievement Value (AV) Scorecard DY1, Q2 July 1, 2015 - September 30, 2015 Maimonides Medical Center - Project 2.b.iv

	Module 3 - Patient Engagement Speed	Ongoing	N/A	Not Started	Pass & Ongoing	N/A
Total						0.00

	Domain 1 Project Prescribed I	Milestones - F	Project 2.b.iv			
AV Driving	Project Requirement and Metric/Deliverable	Required Due Date	Committed Due Date	Milestone Status	Reviewer Status	AVs Awarded
	Develop standardized protocols for a Care Transitions Intervention Model with all participating hospitals, partnering with a home care service or other appropriate community agency.	3/31/2017	3/31/2017	In Process	Pass & Ongoing	N/A
	Engage with the Medicaid Managed Care Organizations and Health Homes to develop transition of care protocols that will ensure appropriate post-discharge protocols are followed.	3/31/2017	3/31/2017	In Process	Pass & Ongoing	N/A
	3. Ensure required social services participate in the project.	3/31/2017	3/31/2017	In Process	Pass & Ongoing	N/A
	4. Transition of care protocols will include early notification of planned discharges and the ability of the transition care manager to visit the patient in the hospital to develop the transition of care services.	3/31/2017	3/31/2017	In Process	Pass & Ongoing	N/A
	5. Protocols will include care record transitions with timely updates provided to the members' providers, particularly primary care provider.	3/31/2017	3/31/2017	In Process	Pass & Ongoing	N/A
	6. Ensure that a 30-day transition of care period is established.	3/31/2017	3/31/2017	In Process	Pass & Ongoing	N/A





Achievement Value (AV) Scorecard DY1, Q2 July 1, 2015 - September 30, 2015

Maimonides Medical Center - Project 2.b.iv

Print

	7. Use EHRs and other technical platforms to track all patients engaged in the project.	3/31/2017	3/31/2017	In Process	Pass & Ongoing	N/A
Total						0.00

	Domain 2 Pay for Performance and Pay for Reporting - Project 2.b.iv (all Milestones are P4F	R in DY1)	
AV Driving	Measure	Reviewer Status	AVs Awarded
	Adult Access to Preventive or Ambulatory Care - 20 to 44 years	Pass & Ongoing	0.3333333
	Adult Access to Preventive or Ambulatory Care - 45 to 64 years	Pass & Ongoing	0.3333333
	Adult Access to Preventive or Ambulatory Care - 65 and older	Pass & Ongoing	0.3333333
	CAHPS Measures - Care Coordination with provider up-to-date about care received from other providers	Pass & Ongoing	1
	Children's Assess to Drimany Care 13 to 10 years	Dass ^Q Ongoing	0.25
	Children's Access to Primary Care- 12 to 19 years	Pass & Ongoing	0.25
	Children's Access to Primary Care- 12 to 24 months	Pass & Ongoing	0.25
	Children's Access to Finitally Care 12 to 24 months	T uss & Ongoing	0.25
	Children's Access to Primary Care- 25 months to 6 years	Pass & Ongoing	0.25
	Page 36		
	i age 30		



Print

Achievement Value (AV) Scorecard DY1, Q2 July 1, 2015 - September 30, 2015 Maimonides Medical Center - Project 2.b.iv

 Trine		
Children's Access to Primary Care- 7 to 11 years	Pass & Ongoing	0.25
Getting Timely Appointments, Care and information (Q6, 8, 10, and 12)	Pass & Ongoing	0.5
Helpful, Courteous, and Respectful Office Staff (Q24 and 25)	Pass & Ongoing	0.5
H-CAHPS – Care Transition Metrics	Pass & Ongoing	1
Medicaid Spending on ER and Inpatient Services ±	Pass & Ongoing	1
Medicaid spending on Primary Care and community based behavioral health care	Pass & Ongoing	1
PDI 90– Composite of all measures +/-	Pass & Ongoing	1
Percent of eligible providers with participating agreements with RHIOs, meeting Meaningful Use criteria and able to participate in bidirectional exchange	Pass & Ongoing	1
Percent of PCP meeting PCMH (NCQA) or Advance Primary Care (SHIP) standards	Pass & Ongoing	1



Print

Achievement Value (AV) Scorecard DY1, Q2 July 1, 2015 - September 30, 2015 Maimonides Medical Center - Project 2.b.iv

Total		15.00
	. 400 % 0.16011.6	0.5
Primary Care - Usual Source of Care - Q2	Pass & Ongoing	0.5
, , , , , , , , , , , , , , , , , , , ,	0.0	5.5
Primary Care - Length of Relationship - Q3	Pass & Ongoing	0.5
PQI 90 – Composite of all measures +/-	Pass & Ongoing	1
Potentially Avoidable Readmissions	Pass & Ongoing	1
Potentially Avoidable Emergency Room Visits	Pass & Ongoing	1
Percent of total Medicaid provider reimbursement received through sub-capitation or other forms of non-FFS reimbursement	Pass & Ongoing	1



Achievement Value (AV) Scorecard DY1, Q2 July 1, 2015 - September 30, 2015

Maimonides Medical Center - Project 3.a.i

	Project Snapshot					
Project Domain	Clinical Improvement Projects (Domain 3)					
Project ID	3.a.i					
Project Title	Integration of primary care and behavioral health services					

Payment Snapshot				
Payment Available (DY1)	\$	3,783,972.34		
DY1 Payment Earned to Date	\$	2,270,383.40		
DY1 Payment Not Earned to Date	\$	-		
DY1 Funding Remaining	\$	1,513,588.94		
Funding Available for Distribution DY1Q2	\$	756,794.47		

	3.a.i Scoresheet								
Domain	Component	Review Status	AVs Available	Net AVs Awarded	Percentage AV	Domain Funding % (DY1)	Domain Funding % (DY1, Q2)	Payment Available (\$)	Net Payment Earned (\$)
	Domain 1 Organizational	Complete	5.00	5.00	1/1/1900		10%	378,397	378,397
Domain 1	Project Implementation Speed	N/A	0.00	0.00	1/0/1900	80%			
	Patient Engagement Speed	Complete	0.00	0.00	1/0/1900				
	Domain 1 Subtotal		5.00	5.00	1/1/1900	80%	10%	378,397	378,397
Domain 3	Domain 3 Pay for Reporting (P4R)	Complete	10.00	10.00	1/1/1900	20%	10%	378,397	378,397
Domain 5	Domain 3 Pay for Performance N/A		N/A	N/A	N/A	0%	0%	-	-
	Domain 3 Subtotal			10.00	1/1/1900	20%	10%	378,397	378,397
Total Complete				15.00	1/1/1900	100%	20%	756,794	756,794

Total Project 3.a.i AVs Awarded: 15 out of 15

	Domain 1 Project Milestones - Project 3.a.i					
AV Driving	Project Requirement and Metric/Deliverable	Required Due Date	Committed Due Date	Milestone Status	Reviewer Status	AVs Awarded
	Module 1 - Major risks to implementation and mitigation strategies	Ongoing	N/A	In Process	Pass & Ongoing	N/A
	Module 2 - Project Implementation Speed	Ongoing	N/A	Please Select	Pass & Ongoing	N/A



Achievement Value (AV) Scorecard DY1, Q2 July 1, 2015 - September 30, 2015

Maimonides Medical Center - Project 3.a.i

Print

	Module 3 - Patient Engagement Speed	Ongoing	N/A	Not Started	Pass & Ongoing	N/A
	Total					0

Domain 1 Project Prescribed Milestones - Project 3.a.i Models 1, 2 and 3 ✓ 3.a.i Model 2 ✓ 3.a.i Model 1 ✓ 3.a.i Model 3 ΑV Committed Milestone Required Model Project Requirement and Metric/Deliverable **Reviewer Status AVs Awarded** Driving **Due Date Due Date** Status 1. Co-locate behavioral health services at primary care practice sites. All participating primary care practices must Pass & Ongoing N/A 3/31/2018 3/31/2018 In Process meet 2014 NCQA level 3 PCMH or Advance Primary Care Model standards by DY 3. 2. Develop collaborative evidence-based standards of care Pass & Ongoing including medication management and care engagement 3/31/2017 N/A 3/31/2017 In Process process. 3.a.i Model 1 3. Conduct preventive care screenings, including behavioral health screenings (PHQ-2 or 9 for those screening positive, 3/31/2018 3/31/2018 In Process Pass & Ongoing N/A SBIRT) implemented for all patients to identify unmet needs. 4. Use EHRs or other technical platforms to track all patients 3/31/2017 3/31/2017 In Process Pass & Ongoing N/A engaged in this project. 5. Co-locate primary care services at behavioral health sites. Pass & Ongoing 3/31/2018 3/31/2018 In Process N/A



Achievement Value (AV) Scorecard DY1, Q2 July 1, 2015 - September 30, 2015

Maimonides Medical Center - Project 3.a.i

	Print				Mai	monides Medical Center -	Project 3.a.i
		6. Develop collaborative evidence-based standards of care including medication management and care engagement process.	3/31/2017	3/31/2017	In Process	Pass & Ongoing	N/A
3.a.i Model 2		7. Conduct preventive care screenings, including behavioral health screenings (PHQ-2 or 9 for those screening positive, SBIRT) implemented for all patients to identify unmet needs.	3/31/2018	3/31/2018	In Process	Pass & Ongoing	N/A
		8. Use EHRs or other technical platforms to track all patients engaged in this project.	3/31/2017	3/31/2017	In Process	Pass & Ongoing	N/A
		9. Implement IMPACT Model at Primary Care Sites.	3/31/2018	3/31/2018	In Process	Pass & Ongoing	N/A
		10. Utilize IMPACT Model collaborative care standards, including developing coordinated evidence-based care standards and policies and procedures for care engagement.	3/31/2017	3/31/2017	In Process	Pass & Ongoing	N/A
		11. Employ a trained Depression Care Manager meeting requirements of the IMPACT model.	3/31/2017	3/31/2017	In Process	Pass & Ongoing	N/A
3.a.i Model 3		12. Designate a Psychiatrist meeting requirements of the IMPACT Model.	3/31/2017	3/31/2017	In Process	Pass & Ongoing	N/A
		13. Measure outcomes as required in the IMPACT Model.	3/31/2018	3/31/2018	In Process	Pass & Ongoing	N/A
		Page 4	11				



Achievement Value (AV) Scorecard DY1, O2 July 1, 2015 - September 30, 2015

Save & Retuin		•	Acmevement	value (AV) 3		, Q2 July 1, 2015 - Septemb	-
Print		1			Mai	imonides Medical Center -	Project 3.a.i
•	14. Provide	"stepped care" as required by the IMPACT Model.	3/31/2018	3/31/2018	In Process	Pass & Ongoing	N/A
	15. Use EHF engaged in t	Rs or other technical platforms to track all patients his project.	3/31/2017	3/31/2017	In Process	Pass & Ongoing	N/A
		Total					0

	Domain 3 Pay for Performance and Pay for Reporting - Project 3.a.i (all Milestones are P4R	in DY1)	
AV Driving	Meas ure	Reviewer Status	AVs Awarded
	Adherence to Antipsychotic Medications for People with Schizophrenia	Pass & Ongoing	1
	Antidepressant Medication Management - Effective Acute Phase Treatment	Pass & Ongoing	0.5
	Antidepressant Medication Management - Effective Continuation Phase Treatment	Pass & Ongoing	0.5
	Cardiovascular Monitoring for People with Cardiovascular Disease and Schizophrenia	Pass & Ongoing	1
	Diabetes Monitoring for People with Diabetes and Schizophrenia	Pass & Ongoing	1
	Diabetes Screening for People with Schizophrenia or Bipolar Disease who are Using Antipsychotic Medication	Pass & Ongoing	1
	Page 42		



Achievement Value (AV) Scorecard DY1, Q2 July 1, 2015 - September 30, 2015 Maimonides Medical Center - Project 3.a.i

Total		10
Screening for Clinical Depression and follow-up	Pass & Ongoing	1
rotentially rieventable Lineigency Department visits (for persons with Bir diagnosis) ±	r ass & Oligoling	1
Potentially Preventable Emergency Department Visits (for persons with BH diagnosis) ±	Pass & Ongoing	1
Initiation of Alcohol and Other Drug Dependence Treatment (1 visit within 14 days)	Pass & Ongoing	0.5
Engagement of Alcohol and Other Drug Dependence Treatment (initiation and 2 visits within 44 days)	Pass & Ongoing	0.5
Follow-up care for Children Prescribed ADHD Medications - Initiation Phase	Pass & Ongoing	0.5
Follow-up care for Children Frescribed Abrib Medications - Continuation Friase	rass & Oligoling	0.5
Follow-up care for Children Prescribed ADHD Medications - Continuation Phase	Pass & Ongoing	0.5
Follow-up after hospitalization for Mental Illness - within 7 days	Pass & Ongoing	0.5
Follow-up after hospitalization for Mental Illness - within 30 days	Pass & Ongoing	0.5



Achievement Value (AV) Scorecard DY1, Q2 July 1, 2015 - September 30, 2015

Maimonides Medical Center - Project 3.b.i

	Project Snapshot				
Project Domain Clinical Improvement Projects (Domain 3)					
Project ID 3.b.i					
	Evidence-based strategies for disease				
Project Title	management in high risk/affected populations.				
	(adult only)				

Payment Snapshot							
Payment Available (DY1)	\$	2,808,450.62					
DY1 Payment Earned to Date	\$	1,685,070.37					
DY1 Payment Not Earned to Date	\$	-					
DY1 Funding Remaining	\$	1,123,380.25					
Funding Available for Distribution DY1Q2	\$	561,690.12					

	3.b.i Scoresheet													
Domain	Component	Review Status	AVs Available	Net AVs Awarded	Percentage AV	Domain Funding % (DY1)	Domain Funding % (DY1, Q2)	Payment Available (\$)	Net Payment Earned (\$)					
	Domain 1 Organizational	Complete	5.00	5.00	100%	80%	80%							
Domain 1	Project Implementation Speed	N/A	0.00	0.00	0%			10%	280,845	280,845				
	Patient Engagement Speed	Complete	0.00	0.00	0%									
	Domain 1 Subtotal		5.00	5.00	100%	80%	10%	280,845	280,845					
Domain 3	Domain 3 Pay for Reporting (P4R)	Complete	7.00	7.00	100%	20%	10%	280,845	280,845					
Domain 3	Domain 3 Pay for Performance (P4P	N/A	N/A	N/A	N/A	0%	0%	-	-					
	Domain 2 Subtotal			7.00	100%	20%	10%	280,845	280,845					
	Total Complete		12.00	12.00	100%	100%	20%	561,690	561,690					

Total Project 3.b.i AVs Awarded: 12 out of 12

	Domain 1 Project Milestones - Project 3.b.i									
AV Driving	Project Requirement and Metric/Deliverable	Required Due Date	Committed Due Date	Milestone Status	Reviewer Status	AVs Awarded				
	Module 1 - Major risks to implementation and mitigation strategies	Ongoing	N/A	In Process	Pass & Ongoing	N/A				
	Module 2 - Project Implementation Speed	Ongoing	N/A	Please Select	Pass & Ongoing	N/A				



Achievement Value (AV) Scorecard DY1, Q2 July 1, 2015 - September 30, 2015

Maimonides Medical Center - Project 3.b.i

Print

	Module 3 - Patient Engagement Speed	Ongoing	N/A	Not Started	Pass & Ongoing	N/A
						0.00
Total						

	Domain 1 Project Prescribed	Milestones -	Project 3.b.i							
AV Driving	Project Requirement and Metric/Deliverable	Required Due Date	Committed Due Date	Milestone Status	Reviewer Status	AVs Awarded				
	Implement program to improve management of cardiovascular disease using evidence-based strategies in the ambulatory and community care setting.		3/31/2018	In Process	Pass & Ongoing	N/A				
	2. Ensure that all PPS safety net providers are actively connected to EHR systems with local health information exchange/RHIO/SHIN-NY and share health information among clinical partners, including direct exchange (secure messaging), alerts and patient record look up, by the	3/31/2018	3/31/2018	In Process	Pass & Ongoing	N/A				
	3. Ensure that EHR systems used by participating safety net providers meet Meaningful Use and PCMH Level 3 standards and/or APCM by the end of Demonstration Year 3.	3/31/2018	3/31/2018	In Process	Pass & Ongoing	N/A				
	4. Use EHRs or other technical platforms to track all patients engaged in this project.	3/31/2017	3/31/2017	In Process	Pass & Ongoing	N/A				
	5. Use the EHR to prompt providers to complete the 5 A's of tobacco control (Ask, Assess, Advise, Assist, and Arrange).	3/31/2017	3/31/2017	In Process	Pass & Ongoing	N/A				
	6. Adopt and follow standardized treatment protocols for hypertension and elevated cholesterol.	3/31/2017	3/31/2017	In Process	Pass & Ongoing	N/A				
	Page 45									



Print

Achievement Value (AV) Scorecard DY1, Q2 July 1, 2015 - September 30, 2015

Maimonides Medical Center - Project 3.b.i

7. Develop care coordination teams including use of nursing staff, pharmacists, dieticians and community health workers to address lifestyle changes, medication adherence, health literacy issues, and patient self-efficacy and confidence in self-management.	3/31/2017	3/31/2017	In Process	Pass & Ongoing	N/A
8. Provide opportunities for follow-up blood pressure checks without a copayment or advanced appointment.	3/31/2018	3/31/2018	In Process	Pass & Ongoing	N/A
9. Ensure that all staff involved in measuring and recording blood pressure are using correct measurement techniques and equipment.	3/31/2017	3/31/2017	In Process	Pass & Ongoing	N/A
10. Identify patients who have repeated elevated blood pressure readings in the medical record but do not have a diagnosis of hypertension and schedule them for a hypertension visit.	3/31/2018	3/31/2018	In Process	Pass & Ongoing	N/A
11. 'Prescribe once-daily regimens or fixed-dose combination pills when appropriate.	3/31/2017	3/31/2017	In Process	Pass & Ongoing	N/A
12. Document patient driven self-management goals in the medical record and review with patients at each visit.	3/31/2018	3/31/2018	In Process	Pass & Ongoing	N/A
13. Follow up with referrals to community based programs to document participation and behavioral and health status changes.	3/31/2018	3/31/2018	In Process	Pass & Ongoing	N/A
14. Develop and implement protocols for home blood pressure monitoring with follow up support.	3/31/2017	3/31/2017	In Process	Pass & Ongoing	N/A
15. Generate lists of patients with hypertension who have not had a recent visit and schedule a follow up visit.	6 ^{3/31/2017}	3/31/2017	In Process	Pass & Ongoing	N/A



Achievement Value (AV) Scorecard DY1, Q2 July 1, 2015 - September 30, 2015

Maimonides Medical Center - Project 3.b.i

 Print					
16. Facilitate referrals to NYS Smoker's Quitline.	3/31/2017	3/31/2017	In Process	Pass & Ongoing	N/A
17. Perform additional actions including "hot spotting" strategies in high risk neighborhoods, linkages to Health Homes for the highest risk	3/31/2018	3/31/2018	In Process	Pass & Ongoing	N/A
18. Adopt strategies from the Million Hearts Campaign.	3/31/2017	3/31/2017	In Process	Pass & Ongoing	N/A
19. Form agreements with the Medicaid Managed Care organizations serving the affected population to coordinate services under this	3/31/2018	3/31/2018	In Process	Pass & Ongoing	N/A
20. Engage a majority (at least 80%) of primary care providers in this project.	3/31/2017	3/31/2017	In Process	Pass & Ongoing	N/A
Total					0.00

	Domain 3 Pay for Performance and Pay for Reporting - Project 3.b.i (all Milestones are P4R in DY1)								
AV Driving	Measure	Reviewer Status	AVs Awarded						
	Aspirin Use	Pass & Ongoing	0.5						
	Discussion of Risks and Benefits of Aspirin Use	Pass & Ongoing	0.5						
	Controlling High Blood Pressure Page 47	Pass & Ongoing	1						



Achievement Value (AV) Scorecard DY1, Q2 July 1, 2015 - September 30, 2015

Maimonides Medical Center - Project 3.b.i

Print		•
Flu Shots for Adults Ages 18 – 64	Pass & Ongoing	1
Health Literacy (QHL13, 14, and 16)	Pass & Ongoing	1
Medical Assistance with Smoking and Tobacco Use Cessation - Advised to Quit	Pass & Ongoing	0.3333333
Medical Assistance with Smoking and Tobacco Use Cessation - Discussed Cessation Medication	Pass & Ongoing	0.3333333
Medical Assistance with Smoking and Tobacco Use Cessation - Discussed Cessation Strategies	Pass & Ongoing	0.3333333
Prevention Quality Indicator # 13 (Angina without procedure) ±	Pass & Ongoing	1
Prevention Quality Indicator # 7 (HTN) ±	Pass & Ongoing	1
Total		7.00

Achievement Value (AV) Scorecard DY1, Q2 July 1, 2015 - September 30, 2015 Maimonides Medical Center - Project 3.d.ii

Project Snapshot							
Project Domain Clinical Improvement Projects (Domain 3)							
Project ID	3.d.ii						
Project Title	Expansion of asthma home-based self- management program						

Payment Snapshot							
Payment Available (DY1)	\$	3,042,375.84					
DY1 Payment Earned to Date	\$	1,825,425.50					
DY1 Payment Not Earned to Date	\$	-					
DY1 Funding Remaining	\$	1,216,950.34					
Funding Available for Distribution DY1Q2	\$	608,475.17					

	3.d.ii Scoresheet													
Domain	Component	Review Status	AVs Available	Net AVs Awarded	Percentage AV	Domain Funding % (DY1)	Domain Funding % (DY1, Q2)	Payment Available (\$)	Net Payment Earned (\$)					
	Domain 1 Organizational	Complete	5.00	5.00	100%	80%	80%							
Domain 1	Project Implementation Speed	N/A	0.00	0.00	0%			10%	304,238	304,238				
	Patient Engagement Speed	Complete	0.00	0.00	0%									
	Domain 1 Subtotal		5.00	5.00	100%	80%	10%	304,238	304,238					
Domain 3	Domain 3 Pay for Reporting (P4R)	Complete	4.00	4.00	100%	20%	10%	304,238	304,238					
Domain 5	Domain 3 Pay for Performance (P4P	N/A	N/A	N/A	N/A	0%	0%	-	-					
Domain 2 Subtotal			4.00	4.00	100%	20%	10%	304,238	304,238					
	Total	Complete	9.00	9.00	100%	100%	20%	608,475	608,475					

Total Project 3.d.ii AVs Awarded: 9 out of 9

Domain 1 Project Milestones - Project 3.d.ii						
AV Driving	AV Driving Project Requirement and Metric/Deliverable		Committed Due Date	Milestone Status	Reviewer Status	AVs Awarded
	Module 1 - Major risks to implementation and mitigation strategies	Ongoing	N/A	In Process	Pass & Ongoing	N/A
	Module 2 - Project Implementation Speed	Ongoing	N/A	Please Select	Pass & Ongoing	N/A



Achievement Value (AV) Scorecard DY1, Q2 July 1, 2015 - September 30, 2015 Maimonides Medical Center - Project 3.d.ii

Print	

•	Module 3 - Patient Engagement Speed	Ongoing	N/A	Not Started	Pass & Ongoing	N/A
	Total					0.00

	Domain 1 Project Prescribed I	Milestones - F	Project 3.d.ii			
AV Driving	Project Requirement and Metric/Deliverable		Committed Due Date	Milestone Status	Reviewer Status	AVs Awarded
	1. Expand asthma home-based self-management program to include home environmental trigger reduction, self-monitoring, medication use, and medical follow-up.	3/31/2018	3/31/2017	In Process	Pass & Ongoing	N/A
	2. Establish procedures to provide, coordinate, or link the client to resources for evidence-based trigger reduction interventions. Specifically, change the patient's indoor environment to reduce	3/31/2017	3/31/2017	In Process	Pass & Ongoing	N/A
	3. Develop and implement evidence-based asthma management guidelines.	3/31/2017	3/31/2017	In Process	Pass & Ongoing	N/A
	4. Implement training and asthma self-management education services, including basic facts about asthma, proper medication use, identification and avoidance of environmental exposures that worsen asthma, self-monitoring of asthma symptoms and asthma control, and using written asthma action plans.	3/31/2017	3/31/2017	In Process	Pass & Ongoing	N/A
	5. Ensure coordinated care for asthma patients includes social services and support.	3/31/2018	3/31/2017	In Process	Pass & Ongoing	N/A



Achievement Value (AV) Scorecard DY1, Q2 July 1, 2015 - September 30, 2015 Maimonides Medical Center - Project 3.d.ii

Print			IVIAII	monides Medicai Center - I	Project 3.a.ii	
6. Implement periodic follow-up services, particularly after ED or hospital visit occurs, to provide patients with root cause analysis of what happened and how to avoid future events.	3/31/2017	3/31/2017	In Process	Pass & Ongoing	N/A	
7. Ensure communication, coordination, and continuity of care with Medicaid Managed Care plans, Health Home care managers, primary care providers, and specialty providers.	3/31/2018	3/31/2017	In Process	Pass & Ongoing	N/A	
8. Use EHRs or other technical platforms to track all patients engaged in this project.	3/31/2017	3/31/2017	In Process	Pass & Ongoing	N/A	
Total						

	Domain 3 Pay for Performance and Pay for Reporting - Project 3.d.ii (all Milestones are P4F	R in DY1)	
AV Driving	Measure	Reviewer Status	AVs Awarded
	Asthma Medication Ratio (5 – 64 Years)	Pass & Ongoing	1
	Medication Management for People with Asthma (5 - 64 years) - 50% of Treatment days covered	Pass & Ongoing	0.5
	Medication Management for People with Asthma (5 - 64 years) - 75% of Treatment days covered	Pass & Ongoing	0.5
	Pediatric Quality Indicator # 14 Pediatric Asthma ±	Pass & Ongoing	1
	Prevention Quality Indicator # 15 Younger Adult Asthma ± Page 51	Pass & Ongoing	1



New York State Department of Health Delivery System Reform Incentive Payment (DSRIP) Program

Save & Return	Achievement Value (AV) Scorecard DY1, Q2 July 1, 2	015 - September 30, 2015 lical Center - Project 3.d.ii
Print	ividinionides ivied	ical center - Project 3.a.ii
	Total	4.00



Print

Achievement Value (AV) Scorecard DY1, Q2 July 1, 2015 - September 30, 2015

Maimonides Medical Center - Project 3.g.i

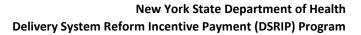
Project Snapshot						
Project Domain	Clinical Improvement Projects (Domain 3)					
Project ID	3.g.i					
Project Title	Integration of palliative care into the PCMH model					

Payment Snapshot						
Payment Available (DY1)	\$	2,161,779.60				
DY1 Payment Earned to Date	\$	1,297,067.76				
DY1 Payment Not Earned to Date	\$	-				
DY1 Funding Remaining	\$	864,711.84				
Funding Available for Distribution DY1Q2	\$	432,355.92				

3.g.i Scoresheet									
Domain	Component	Review Status	AVs Available	Net AVs Awarded	Percentage AV	Domain Funding % (DY1)	Domain Funding % (DY1, Q2)	Payment Available (\$)	Net Payment Earned (\$)
	Domain 1 Organizational	Complete	5.00	5.00	100%				
Domain 1	Project Implementation Speed	N/A	0.00	0.00	0%	80%	10%	216,178	216,178
	Patient Engagement Speed	Complete	0.00	0.00	0%				
	Domain 1 Subtotal		5.00	5.00	100%	80%	10%	216,178	216,178
Domain 3	Domain 3 Pay for Reporting (P4R)	Complete	5.00	5.00	100%	20%	10%	216,178	216,178
Domain 5	Domain 3 Pay for Performance (P4P	N/A	N/A	N/A	N/A	0%	0%	-	-
	Domain 2 Subtotal		5.00	5.00	100%	20%	10%	216,178	216,178
	Total	Complete	10.00	10.00	100%	100%	20%	432,356	432,356

Total Project 3.g.i AVs Awarded: 10 out of 10

Domain 1 Project Milestones - Project 3.g.i						
AV Driving	AV Driving Project Requirement and Metric/Deliverable		Committed Due Date	Milestone Status	Reviewer Status	AVs Awarded
	Module 1 - Major risks to implementation and mitigation strategies	Ongoing	N/A	In Process	Pass & Ongoing	N/A
	Module 2 - Project Implementation Speed	Ongoing	N/A	Please Select	Pass & Ongoing	N/A





Print

Achievement Value (AV) Scorecard DY1, Q2 July 1, 2015 - September 30, 2015 Maimonides Medical Center - Project 3.g.i

	Module 3 - Patient Engagement Speed	Ongoing	N/A	Not Started	Pass & Ongoing	N/A

Total 0.00

	Domain 1 Project Prescribed	Milestones -	Project 3.g.i			
AV Driving	Project Requirement and Metric/Deliverable	Required Due Date	Committed Due Date	Milestone Status	Reviewer Status	AVs Awarded
	1. Integrate Palliative Care into appropriate participating PCPs that have, or will have, achieved NCQA PCMH and/or APCM certification.	3/31/2018	3/31/2018	In Process	Pass & Ongoing	N/A
	2. Develop partnerships with community and provider resources including Hospice to bring the palliative care supports and services into	3/31/2017	3/31/2017	In Process	Pass & Ongoing	N/A
	3. Develop and adopt clinical guidelines agreed to by all partners including services and eligibility.	3/31/2017	3/31/2017	In Process	Pass & Ongoing	N/A
	4. Engage staff in trainings to increase role-appropriate competence in palliative care skills and protocols developed by the PPS.	3/31/2017	3/31/2017	In Process	Pass & Ongoing	N/A
	5. Engage with Medicaid Managed Care to address coverage of services.	3/31/2018	3/31/2018	In Process	Pass & Ongoing	N/A
	6. Use EHRs or other IT platforms to track all patients engaged in this project.	3/31/2017	3/31/2017	In Process	Pass & Ongoing	N/A
	Total					0.00



Achievement Value (AV) Scorecard DY1, Q2 July 1, 2015 - September 30, 2015

Maimonides Medical Center - Project 3.g.i

Print	

AV Driving	Measure	Reviewer Status	AVs Awarded
	Advanced Directives – Talked about Appointing for Health Decisions	Pass & Ongoing	1
	Depressive feelings - percentage of members who experienced some depression feeling ±	Pass & Ongoing	1
	Percentage of members who had severe or more intense daily pain ±	Pass & Ongoing	1
	Percentage of members who remained stable or demonstrated improvement in pain	Pass & Ongoing	1
	Percentage of members whose pain was not controlled ±	Pass & Ongoing	1
	Total		5.00



Achievement Value (AV) Scorecard DY1, Q2 July 1, 2015 - September 30, 2015 Maimonides Medical Center - Project 4.a.iii

	Project Snapshot							
Project Domain Domain 4: Population-wide Projects: New York's								
Project ID	Project ID 4.a.iii							
Project Title	Strengthen Mental Health and Substance Abuse Infrastructure Across Systems							

Payment Snapshot					
Payment Available (DY1)	\$	2,157,555.73			
DY1 Payment Earned to Date	\$	1,294,533.44			
DY1 Payment Not Earned to Date	\$	-			
DY1 Funding Remaining	\$	863,022.29			
Funding Available for Distribution DY1Q2	\$	431,511.15			

	4.a.iii Scoresheet									
Domain	Component	Review Status	AVs Available	Net AVs Awarded	Percentage AV	Domain Funding % (DY1)	Domain Funding % (DY1, Q2)	Payment Available (\$)	Net Payment Earned (\$)	
	Domain 1 Organizational	Complete	5.00	5.00	100%					
Domain 1	Project Implementation Speed	N/A	0.00	0.00	0%	80%	10%	215,756	215,756	
	Patient Engagement Speed	N/A	0.00	0.00	0%					
	Domain 1 Subtotal		5.00	5.00	100%	80%	10%	215,756	215,756	
Domain 4	Domain 4 Pay for Reporting (P4R)	Complete	11.00	11.00	100%	20%	10%	215,756	215,756	
Domain 4	Domain 4 Pay for Performance (P4P	N/A	N/A	N/A	N/A	0%	0%	-	-	
	Domain 4 Subtotal			11.00	100%	20%	10%	215,756	215,756	
	Total Complete			16.00	100%	100%	20%	431,511	431,511	

Total Project 4.a.iii AVs Awarded: 16 out of 16

	Domain 4 Pay for Performance and Pay for Reporting - Project 4.a.iii (all Milestones are P4F	R in DY1)	
AV Driving	Measure	Reviewer Status	AVs Awarded
	Age-adjusted preventable hospitalizations rate per 10,000 - Aged 18+ years – Ratio of Hispanics to White non- Hispanics	Pass & Ongoing	1
	Age-adjusted suicide death rate per 100,000	Pass & Ongoing	1



Achievement Value (AV) Scorecard DY1, Q2 July 1, 2015 - September 30, 2015 Maimonides Medical Center - Project 4.a.iii

Main Print Print	nonides Medical Center - F	roject 4.a.iii
Percentage of adults with health insurance - Aged 18- 64 years	Pass & Ongoing	1
Percentage of premature death (before age 65 years)	Pass & Ongoing	1
Percentage of premature death (before age 65 years) – Ratio of Black non-Hispanics to White non-Hispanics	Pass & Ongoing	1
Percentage of premature death (before age 65 years) – Ratio of Hispanics to White non-Hispanics	Pass & Ongoing	1
Age-adjusted percentage of adult binge drinking during the past month	Pass & Ongoing	1
Age-adjusted percentage of adults who have a regular health care provider - Aged 18+ years	Pass & Ongoing	1
Age-adjusted percentage of adults with poor mental health for 14 or more days in the last month	Pass & Ongoing	1
Age-adjusted preventable hospitalizations rate per 10,000 - Aged 18+ years	Pass & Ongoing	1
Age-adjusted preventable hospitalizations rate per 10,000 - Aged 18+ years – Ratio of Black non-Hispanics to White non-Hispanics	Pass & Ongoing	1
TotalPage 57		11.00



Print

Achievement Value (AV) Scorecard DY1, Q2 July 1, 2015 - September 30, 2015

Maimonides Medical Center - Project 4.c.ii

Project Snapshot							
Project Domain	Domain 4: Population-wide Projects: New York's						
Project ID	4.c.ii						
Project Title	Increase early access to, and retention in, HIV care						

Payment Snapshot					
Payment Available (DY1)	\$	2,078,463.90			
DY1 Payment Earned to Date	\$	1,247,078.34			
DY1 Payment Not Earned to Date	\$	-			
DY1 Funding Remaining	\$	831,385.56			
Funding Available for Distribution DY1Q2	\$	415,692.78			

	4.c.ii Scoresheet									
Domain	Component	Review Status	AVs Available	Net AVs Awarded	Percentage AV	Domain Funding % (DY1)	Domain Funding % (DY1, Q2)	Payment Available (\$)	Net Payment Earned (\$)	
	Domain 1 Organizational	Complete	5.00	5.00	100%					
Domain 1	Project Implementation Speed	N/A	0.00	0.00	0%	80%	10%	207,846	207,846	
	Patient Engagement Speed	N/A	0.00	0.00	0%					
	Domain 1 Subtotal		5.00	5.00	100%	80%	10%	207,846	207,846	
Domain 4	Domain 4 Pay for Reporting (P4R)	Complete	11.00	11.00	100%	20%	10%	207,846	207,846	
Domain 4	Domain 4 Pay for Performance (P4P	N/A	N/A	N/A	N/A	0%	0%	-	-	
	Domain 4 Subtotal			11.00	100%	20%	10%	207,846	207,846	
	Total Complete			16.00	100%	100%	20%	415,693	415,693	

Total Project 4.c.ii AVs Awarded: 16 out of 16

	Domain 4 Pay for Performance and Pay for Reporting - Project 4.c.ii (all Milestones are P4R in DY1)								
AV Driving	Measure	Reviewer Status	AVs Awarded						
	Age-adjusted preventable hospitalizations rate per 10,000 - Aged 18+ years – Ratio of Hispanics to White non-Hispanics	Pass & Ongoing	1						
	Newly diagnosed HIV case rate per 100,000	Pass & Ongoing	1						



Achievement Value (AV) Scorecard DY1, Q2 July 1, 2015 - September 30, 2015

Maimonides Medical Center - Project 4.c.ii

Print Print Project 4.0			
	Newly diagnosed HIV case rate per 100,000—Difference in rates (Black and White) of new HIV diagnoses	Pass & Ongoing	1
	Newly diagnosed HIV case rate per 100,000—Difference in rates (Hispanic and White) of new HIV diagnoses	Pass & Ongoing	1
	Percentage of adults with health insurance - Aged 18- 64 years	Pass & Ongoing	1
	Percentage of premature death (before age 65 years)	Pass & Ongoing	1
	Percentage of premature death (before age 65 years) – Ratio of Black non-Hispanics to White non-Hispanics	Pass & Ongoing	1
	Percentage of premature death (before age 65 years) – Ratio of Hispanics to White non-Hispanics	Pass & Ongoing	1
	Age-adjusted percentage of adults who have a regular health care provider - Aged 18+ years	Pass & Ongoing	1
	Age-adjusted preventable hospitalizations rate per 10,000 - Aged 18+ years	Pass & Ongoing	1
	Age-adjusted preventable hospitalizations rate per 10,000 - Aged 18+ years – Ratio of Black non-Hispanics to		
	White non-Hispanics White non-Hispanics	Pass & Ongoing	1
	TotalPage 59		11.00
IO(9) age 33			11.00