

New York State Department of Health Delivery System Reform Incentive Payment (DSRIP) Program

Achievement Value (AV) Scorecard Millennium Collaborative Care

Print Summary Print All

	PPS Information					
Quarter	DY1, Q2 July 1, 2015 - September 30, 2015					
PPS	Millennium Collaborative Care					
PPS Number	48					

	Achieve	ement Value (AV) Scorecard	Summary					
		AV I	Data			Payme	nt Data		
Project Link (click on the purple link below to access each individual project report)	AVs Available	AVs Awarded	AV Adjustment	Net AVs Awarded	Payment Available	Payment Earned	High Performance Funds	Total Payment Earned	
Domain I - Organizational (All Projects)	5.00	5.00	0.00	5.00	Organizational funds are embedded within each				
2.a.i	20.00	20.00	0.00	20.00	\$835,656.62	\$835,656.62	payment \$ -	\$835,656.62	
2.b.iii	21.00	21.00	0.00	21.00	\$626,917.70	\$626,917.70	\$ -	\$626,917.70	
2.b.vii	21.00	21.00	0.00	21.00	\$611,820.03	\$611,820.03	\$ -	\$611,820.03	
2.b.viii	21.00	21.00	0.00	21.00	\$671,509.79	\$671,509.79	\$ -	\$671,509.79	
2.d.i	10.00	10.00	0.00	10.00	\$614,076.66	\$614,076.66	\$ -	\$614,076.66	
3.a.i	16.00	16.00	0.00	16.00	\$577,523.52	\$577,523.52	\$ -	\$577,523.52	
3.a.ii	16.00	16.00	0.00	16.00	\$552,130.27	\$552,130.27	\$ -	\$552,130.27	
3.b.i	13.00	12.00	0.00	12.00	\$439,733.15	\$403,088.72	\$ -	\$403,088.72	
3.f.i	13.00	13.00	0.00	13.00	\$477,518.07	\$477,518.07	\$ -	\$477,518.07	
4.a.i	16.00	16.00	0.00	16.00	\$298,448.79	\$298,448.79	\$ -	\$298,448.79	
4.d.i	32.00	32.00	0.00	32.00	\$358,138.55	\$358,138.55	\$ -	\$358,138.55	



New York State Department of Health Delivery System Reform Incentive Payment (DSRIP) Program

Achievement Value (AV) Scorecard
Millennium Collaborative Care

Print Summary	
Print All	

AV Adjustments (Column F)								
Total	199.00	198.00	0.00	671.00	\$6,063,473	\$6,026,829	\$ -	\$6,026,829



Print

Achievement Value (AV) Scorecard DY1, Q2 July 1, 2015 - September 30, 2015

Millennium Collaborative Care - Domain 1 Organizational AVs

	Domain I Organizational Scoresheet										
Domain I Organizational	Review Status	AVs Available	AVs Awarded	Adjustments	Net AVs	AV					
Workforce Strategy	Complete	1.00	1.00	0.00	1.00	100%					
Section 01 - Budget	Complete	1.00	1.00	0.00	1.00	100%					
Section 02 - Governance	Complete	1.00	1.00	0.00	1.00	100%					
Section 03 - Financial Sustainability	Complete	1.00	1.00	0.00	1.00	100%					
Section 04 - Cultural Competency & Health Literacy	Complete	1.00	1.00	0.00	1.00	100%					
Section 05 - IT Systems and Processes	Complete	N/A	N/A	N/A	N/A	N/A					
Section 06 - Performance Reporting	Complete	N/A	N/A	N/A	N/A	N/A					
Section 07 - Practitioner Engagement	Complete	N/A	N/A	N/A	N/A	N/A					
Section 08 - Population Health Management	Complete	N/A	N/A	N/A	N/A	N/A					
Section 09 - Clinical Integration	Complete	N/A	N/A	N/A	N/A	N/A					
Section 10 - General Project Reporting	Complete	N/A	N/A	N/A	N/A	N/A					
Total	Complete	5.00	5.00	0.00	5.00	100%					

Net Organizational AVs Awarded: 5 out of 5

Hide Reviewer Comments

			Workforce S	Strategy			
Process Measure	AV Driving	Milestone	Required Due Date	Committed Due Date	Milestone Status	Reviewer Status	AV Awarded
Workforce Strategy Budget Updates							
		Define target workforce state (in line with DSRIP program's goals)	N/A Page	N/A	In Process	Pass & Ongoing	




	Print				ivillennium Colla	borative Care - Domain 1 Org
		Create a workforce transition roadmap for achieving defined target workforce	N/A	N/A	In Process	Pass & Ongoing
Additional Workforce Strategy		Perform detailed gap analysis between current state assessment of workforce and projected future state	N/A	N/A	In Process	Pass & Ongoing
Budget						
Updates (non AV- driving)		4. Produce a compensation and benefit analysis, covering impacts on both retrained and redeployed staff, as well as new hires, particularly focusing on full and partial placements	N/A	N/A	In Process	Pass & Ongoing
		5. Develop training strategy	N/A	N/A	In Process	Pass & Ongoing
		Major Risks to Implementation & Risk Mitigation Strategies	N/A	N/A	In Process	Pass & Ongoing
		Major Dependencies on Organizational Workstreams	N/A	N/A	In Process	Pass & Ongoing
		Roles and Responsibilities	N/A	N/A	In Process	Pass & Ongoing
Additional Workforce						
Strategy Topic Areas		Key Stakeholders	N/A	N/A	In Process	Pass & Ongoing
opic Aleas			Page	4		



	Print			1	Millennium Coll	aborative Care - Domain 1 Org
		IT Expectations	N/A	N/A	In Process	Pass & Ongoing
		Progress Reporting	N/A	N/A	In Process	Pass & Ongoing
			Total			

			Section 01 -	Budget			
Process Measure	AV Driving	Milestone	Required Due Date	Committed Due Date	Milestone Status	Reviewer Status	AV Awarded
		Module 1.1 - PPS Budget Report (Baseline)	Ongoing	N/A	Completed	Pass & Complete	
		Module 1.2 - PPS Budget Report (Quarterly	Ongoing	N/A	In Process	Pass & Ongoing	
Quarterly Project							
Reports, Project		Module 1.3 - PPS Flow of Funds (Baseline)	Ongoing	N/A	Completed	Pass & Complete	1
Budget and Flow of							
Funds		Module 1.4 - PPS Flow of Funds (Quarterly)	Ongoing	N/A	In Process	Pass & Ongoing	
		Quarterly Progress Reports	N/A	N/A	In Process	Pass & Ongoing	
			Page	5			





Print

Achievement Value (AV) Scorecard DY1, Q2 July 1, 2015 - September 30, 2015

Millennium Collaborative Care - Domain 1 Organizational AVs

Total 1

			Section 02 - G	overnance			
Process Measure	AV Driving	Milestone	Required Due Date	Committed Due Date	Milestone Status	Reviewer Status	AV Awarde
		Finalize governance structure and sub- committee structure	9/30/2015	9/30/2015	Completed	Pass & Complete	
Governance Structure Updates		Establish a clinical governance structure, including clinical quality committees for each DSRIP project	12/31/2015	12/31/2015	In Process	Pass & Ongoing	
							1
		3. Finalize bylaws and policies or Committee Guidelines where applicable	9/30/2015	9/30/2015	Completed	Pass & Complete	
Governance Process		4. Establish governance structure reporting and monitoring processes	12/31/2015	12/31/2015	In Process	Pass & Ongoing	
Update							
		5. Finalize community engagement plan, including communications with the public and non-provider organizations (e.g. schools, churches, homeless services,	N/A	6/30/2016	In Process	Pass & Ongoing	
		6. Finalize partnership agreements or contracts with CBOs	N/A	6/30/2016	In Process	Pass & Ongoing	
Additional							
Governance Milestones (non AV-		7. Finalize agency coordination plan aimed at engaging appropriate public sector agencies at state and local levels (e.g. local departments of health and	N/A Page	6/30/2016	Not Started	Pass & Ongoing	N/A



,	Print						
uriviligj							
		8. Finalize workforce communication and engagement plan	N/A	6/30/2016	In Process	Pass & Ongoing	
		9. Inclusion of CBOs in PPS Implementation	N/A	12/31/2016	In Process	Pass & Ongoing	
		Major Risks to Implementation & Risk Mitigation Strategies	N/A	N/A	In Process	Pass & Ongoing	
		Major Dependencies on Organizational Workstreams	N/A	N/A	In Process	Pass & Ongoing	
		Roles and Responsibilities	N/A	N/A	In Process	Pass & Ongoing	
Additional Governance Topic Areas		Key Stakeholders	N/A	N/A	In Process	Pass & Ongoing	N/A
		IT Expectations	N/A	N/A	In Process	Pass & Ongoing	
		Progress Reporting	N/A	N/A	In Process	Pass & Ongoing	
			Total				1



Print

		Sec	ction 03 - Financi	al Sustainability			
Process Measure	AV Driving	Milestone	Required Due Date	Committed Due Date	Milestone Status	Reviewer Status	AV Award
		1. Finalize PPS finance structure, including reporting structure	12/31/2015	12/31/2015	In Process	Pass & Ongoing	
Financial Stability		2. Perform network financial health current state assessment and develop financial sustainability strategy to address key issues.	3/31/2016	3/31/2016	In Process	Pass & Ongoing	
Update							
-		3. Finalize Compliance Plan consistent with New York State Social Services Law 363-d	12/31/2015	12/31/2015	In Process	Pass & Ongoing	1
PPS Transition		4. Develop detailed baseline assessment of revenue linked to value-based payment, preferred compensation modalities for different provider-types	3/31/2016	3/31/2016	In Process	Pass & Ongoing	
to Value							
Based Payment System		5. Finalize a plan towards achieving 90% value-based payments across network by year 5 of the waiver at the latest	12/31/2016	12/31/2016	Not Started	Pass & Ongoing	
		6. Put in place Level 1 VBP arrangement for PCMH/APC care and one other care bundle or subpopulation	TBD	N/A	N/A	N/A	
Additional							



)	Print					-	
PPS Transition to Value Based		7. Contract 50% of care-costs through Level 1 VBPs, and ≥ 30% of these costs through Level 2 VBPs or higher	TBD	N/A	N/A	N/A	N/A
Payment							
System		8. ≥90% of total MCO-PPS payments (in terms of total dollars) captured in at least Level 1 VBPs, and ≥ 70% of total costs	TBD	N/A	N/A	N/A	
		Major Risks to Implementation & Risk Mitigation Strategies	N/A	N/A	In Process	Pass & Ongoing	
		Major Dependencies on Organizational Workstreams	N/A	N/A	In Process	Pass & Ongoing	
		Roles and Responsibilities	N/A	N/A	In Process	Pass & Ongoing	
Additional Financial							
Stability Topic Areas		Key Stakeholders	N/A	N/A	In Process	Pass & Ongoing	N/A
-		IT Expectations	N/A	N/A	In Process	Pass & Ongoing	
		Progress Reporting	N/A	N/A	In Process	Pass & Ongoing	
			Total				1



Print

		Section 04	- Cultural Compe	tency & Health L	iteracy		
Process Measure	AV Driving	Milestone	Required Due Date	Committed Due Date	Milestone Status	Reviewer Status	AV Awarded
		Finalize cultural competency / health literacy strategy.	12/31/2015	12/31/2015	In Process	Pass & Ongoing	
Cultural							
Competency /Health Literacy		2. Develop a training strategy focused on addressing the drivers of health disparities (beyond the availability of language-appropriate material).	6/30/2016	6/30/2016	In Process	Pass & Ongoing	1
		Major Risks to Implementation & Risk Mitigation Strategies	N/A	N/A	In Process	Pass & Ongoing	
		Major Dependencies on Organizational Workstreams	N/A	N/A	In Process	Pass & Ongoing	
Additional		Roles and Responsibilities	N/A	N/A	In Process	Pass & Ongoing	
Cultural Competency							N1/A
/Health Literacy		Key Stakeholders	N/A	N/A	In Process	Pass & Ongoing	N/A
Topic Areas							
		IT Expectations	N/A	N/A	In Process	Pass & Ongoing	
		Progress Reporting	N/A	N/A	In Process	Pass & Ongoing	



Save & Return

Print

Achievement Value (AV) Scorecard DY1, Q2 July 1, 2015 - September 30, 2015

Millennium Collaborative Care - Domain 1 Organizational AVs

Total 1

Milestone					
ivillestoffe	Required Due Date	Committed Due Date	Milestone Status	Reviewer Status	AV Awarded
Perform current state assessment of IT apabilities across network, identifying my critical gaps, including readiness for ata sharing and the implementation of teroperable IT platform(s).	N/A	3/31/2016	In Process	Pass & Ongoing	
Develop an IT Change Management	N/A	3/31/2017	Not Started	Pass & Ongoing	
rategy.	. 7	3/32/2021			
Develop roadmap to achieving clinical ata sharing and interoperable systems cross PPS network	N/A	3/31/2016	In Process	Pass & Ongoing	N/A
Develop a specific plan for engaging tributed members in Qualifying Entities	N/A	3/31/2018	Not Started	Pass & Ongoing	
Develop a data security and onfidentiality plan.	N/A	12/31/2015	In Process	Pass & Ongoing	
This milestone is Pass and	d Ongoing pendir	ng final review of	security workbo	ooks by DOH	
lajor Risks to Implementation & Risk litigation Strategies	N/A	N/A	In Process	Pass & Ongoing	
lajoı	This milestone is Pass and Risks to Implementation & Risk	This milestone is Pass and Ongoing pendir Risks to Implementation & Risk	This milestone is Pass and Ongoing pending final review of Risks to Implementation & Risk N/A N/A N/A	This milestone is Pass and Ongoing pending final review of security workborn Risks to Implementation & Risk	This milestone is Pass and Ongoing pending final review of security workbooks by DOH Risks to Implementation & Risk N/A In Process Pass & Ongoing



Print

	FIIII						
		Major Dependencies on Organizational Workstreams	N/A	N/A	In Process	Pass & Ongoing	
Additional							
IT Systems and		Roles and Responsibilities	N/A	N/A	In Process	Pass & Ongoing	N/A
Processes Topic Areas							N/A
Topic Areas		Key Stakeholders	N/A	N/A	In Process	Pass & Ongoing	
		Progress Reporting	N/A	N/A	In Process	Pass & Ongoing	
			Total				0

		Sec	tion 06 - Perform	nance Reporting			
Process Measure	AV Driving	Milestone	Required Due Date	Committed Due Date	Milestone Status	Reviewer Status	AV Awarded
Performanc		Establish reporting structure for PPS-wide performance reporting and communication.	N/A	12/31/2016	In Process	Pass & Ongoing	N/A
e Reporting		2. Develop training program for organizations and individuals throughout the network, focused on clinical quality and performance reporting.	N/A	12/31/2017	In Process	Pass & Ongoing	N/A
		Major Risks to Implementation & Risk Mitigation Strategies	N/A	N/A	In Process	Pass & Ongoing	
			Page 1	12			

Pass & Ongoing



Progress Reporting

Save & Return

Print

Achievement Value (AV) Scorecard DY1, Q2 July 1, 2015 - September 30, 2015

Millennium Collaborative Care - Domain 1 Organizational AVs

	Major Dependencies on Organizational Workstreams	N/A	N/A	In Process	Pass & Ongoing	
	Roles and Responsibilities	N/A	N/A	In Process	Pass & Ongoing	
dditional erformanc						
Reporting opic Areas	Key Stakeholders	N/A	N/A	In Process	Pass & Ongoing	
	IT Expectations	N/A	N/A	In Process	Pass & Ongoing	

N/A

N/A

Total 0

In Process

		Sec	tion 07 - Practitio	ner Engagement	t		
Process Measure	AV Driving	Milestone	Required Due Date	Committed Due Date	Milestone Status	Reviewer Status	AV Awarded
		1. Develop Practitioners communication and engagement plan.	N/A	12/31/2016	In Process	Pass & Ongoing	
Practitioner Engagement		2. Develop training / education plan targeting practioners and other professional groups, designed to educate them about the DSRIP program and your PPS-specific quality improvement agenda.	N/A	9/30/2016	In Process	Pass & Ongoing	N/A
			Page :	13			



Achievement Value (AV) Scorecard DY1, Q2 July 1, 2015 - September 30, 2015 Millennium Collaborative Care - Domain 1 Organizational AVs

Print

		Major Risks to Implementation & Risk Mitigation Strategies	N/A	N/A	In Process	Pass & Ongoing	
		Major Dependencies on Organizational Workstreams	N/A	N/A	In Process	Pass & Ongoing	
		Roles and Responsibilities	N/A	N/A	In Process	Pass & Ongoing	
Additional Practitioner							N/A
Engagement Topic Areas		Key Stakeholders	N/A	N/A	In Process	Pass & Ongoing	
			ı	ı			
		IT Expectations	N/A	N/A	In Process	Pass & Ongoing	
			I				
		Progress Reporting	N/A	N/A	In Process	Pass & Ongoing	
			Total				0

	Section 08 - Population Health Management										
Process	AV	Milestone	Required Due	Committed Due	Milestone	Reviewer Status	AV Awarded				
Measure	Driving		Date	Date	Status						
		 Develop population health management roadmap. 	N/A	6/30/2017	In Process	Pass & Ongoing	N/A				
Population	on						IN/A				
Health		2. Finalize PPS-wide bed reduction plan.	N/A	3/31/2017	Not Started	Pass & Ongoing	N/A				



	Print						
							IN/A
		Major Risks to Implementation & Risk Mitigation Strategies	N/A	N/A	In Process	Pass & Ongoing	
		Major Dependencies on Organizational Workstreams	N/A	N/A	In Process	Pass & Ongoing	
		Roles and Responsibilities	N/A	N/A	In Process	Pass & Ongoing	N/A
Additional Population							
lealth Topic reas		Key Stakeholders	N/A	N/A	In Process	Pass & Ongoing	
		IT Expectations	N/A	N/A	In Process	Pass & Ongoing	
_							
		Progress Reporting	N/A	N/A	In Process	Pass & Ongoing	
			Total				0

	Section 09 - Clinical Integration										
Process Measure	AV Driving	Milestone	Required Due Date	Committed Due Date	Milestone Status	Reviewer Status	AV Awarded				
		Perform a clinical integration 'needs assessment'.	N/A	3/31/2017	In Process	Pass & Ongoing	N/A				
Clinical							N/A				



Save & Return Print

Integration		2. Develop a Clinical Integration strategy.	N/A	12/31/2016	In Process	Pass & Ongoing	N/A
							IN/A
		Major Risks to Implementation & Risk Mitigation Strategies	N/A	N/A	In Process	Pass & Ongoing	
		Major Dependencies on Organizational Workstreams	N/A	N/A	In Process	Pass & Ongoing	
							N/A
		Roles and Responsibilities	N/A	N/A	In Process	Pass & Ongoing	
Additional Clinical							
Integration Topic Areas		Key Stakeholders	N/A	N/A	In Process	Pass & Ongoing	
		IT Expectations	N/A	N/A	In Process	Pass & Ongoing	
		Progress Reporting	N/A	N/A	In Process	Pass & Ongoing	
			Total				0



Print

Achievement Value (AV) Scorecard DY1, Q2 July 1, 2015 - September 30, 2015

Millennium Collaborative Care - Project 2.a.i

	Project Snapshot				
Project Domain	System Transformation Projects (Domain 2)				
Project ID	2.a.i				
	Create an Integrated Delivery System focused on				
Project Title	Evidence Based Medicine and Population Health				
	Management				

Payment Snapshot					
Payment Available (DY1)	\$	4,178,283.11			
DY1 Payment Earned to Date	\$	2,506,969.86			
DY1 Payment Not Earned to Date	\$	-			
DY1 Funding Remaining	\$	1,671,313.24			
Funding Available for Distribution DY1Q2	\$	835,656.62			

	2.a.i Scoresheet										
Domain	Component	Review Status	AVs Available	Net AVs Awarded	Percentage AV	Domain Funding % (DY1)	Domain Funding % (DY1, Q2)	Payment Available (\$)	Net Payment Earned (\$)		
	Domain 1 Organizational	Complete	5.00	5.00	100%	80%					
Domain 1	Project Implementation Speed	N/A	0.00	0.00	0%		10%	417,828	417,828		
	Patient Engagement Speed	N/A	0.00	0.00	0%						
	Domain 1 Subtotal		5.00	5.00	100%	80%	10%	417,828	417,828		
Domain 2	Domain 2 Pay for Reporting (P4R)	Complete	15.00	15.00	100%	20%	10%	417,828	417,828		
Domain 2	Domain 2 Pay for Performance (P4P)	N/A	N/A	N/A	N/A	0%	0%	-	-		
	Domain 2 Subtotal			15.00	100%	20%	10%	417,828	417,828		
	Total	Complete	20.00	20.00	100%	100%	20%	835,657	835,657		

Total Project 2.a.i AVs Awarded: 20 out of 20

Hide Reviewer Comments

	Domain 1 Project Milestones - Project 2.a.i							
AV Driving	Project Requirement and Metric/Deliverable	Required Due Date	Committed Due Date	Milestone Status	Reviewer Status	AVs Awarded		
	Module 1 - Major risks to implementation and mitigation strategies	Ongoing	N/A	In Process	Pass & Ongoing	N/A		
	Module 2 - Project Implementation Speed	Ongoing	N/A	Please Select	Pass & Ongoing	N/A		
Total						0.00		
	Page 1	7						



Print

Domain 1 Project Prescribed	Milestones -	Project 2.a.i			
Project Requirement and Metric/Deliverable	Required Due Date	Committed Due Date	Milestone Status	Reviewer Status	AVs Awarded
PPS providers must be included in the Integrated Delivery System. S should include all medical, behavioral, post-acute, long-term and community-based service providers within the PPS network; conally, the IDS structure must include payers and social service trations, as necessary to support its strategy.	3/31/2017	3/31/2017	In Process	Pass & Ongoing	N/A
lize partnering HH and ACO population health management one and capabilities to implement the PPS' strategy towards one into an IDS.	3/31/2017	3/31/2017	In Process	Pass & Ongoing	N/A
sure patients receive appropriate health care and community rt, including medical and behavioral health, post-acute care, long care and public health services.	3/31/2017	3/31/2017	In Process	Pass & Ongoing	N/A
sure that all PPS safety net providers are actively sharing EHR as with local health information exchange/RHIO/SHIN-NY and g health information among clinical partners, including directed ange (secure messaging), alerts and patient record look up, by the Demonstration Year (DY) 3.	3/31/2018	3/31/2018	In Process	Pass & Ongoing	N/A
sure that EHR systems used by participating safety net providers Meaningful Use and PCMH Level 3 standards and/or APCM by the Demonstration Year 3.	3/31/2018	3/31/2018	In Process	Pass & Ongoing	N/A
form population health management by actively using EHRs and IT platforms, including use of targeted patient registries, for all pating safety net providers.	3/31/2017	3/31/2017	In Process	Pass & Ongoing	N/A
IT platforms, including ι	use of targeted patient registries, for all	use of targeted patient registries, for all 3/31/2017	use of targeted patient registries, for all 3/31/2017 3/31/2017	use of targeted patient registries, for all 3/31/2017 3/31/2017 In Process	use of targeted patient registries, for all 3/31/2017 3/31/2017 In Process Pass & Ongoing



Print			Millen	nium Collaborative Care -	Project 2.a.i
7. Achieve 2014 Level 3 PCMH primary care certification and/or meet state-determined criteria for Advanced Primary Care Models for all participating PCPs, expand access to primary care providers, and meet EHR Meaningful Use standards by the end of DY 3.	3/31/2018	3/31/2018	In Process	Pass & Ongoing	N/A
8. Contract with Medicaid Managed Care Organizations and other payers, as appropriate, as an integrated system and establish value-based payment arrangements.	3/31/2017	3/31/2017	In Process	Pass & Ongoing	N/A
Establish monthly meetings with Medicaid MCOs to discuss					
utilization trends, performance issues, and payment reform.	3/31/2017	3/31/2017	In Process	Pass & Ongoing	N/A
10. Re-enforce the transition towards value-based payment reform by aligning provider compensation to patient outcomes.	3/31/2017	3/31/2017	In Process	Pass & Ongoing	N/A
11. Engage patients in the integrated delivery system through outreach and navigation activities, leveraging community health workers, peers, and culturally competent community-based organizations, as	3/31/2017	3/31/2017	In Process	Pass & Ongoing	N/A
					0.00
Total					0.00

	Domain 2 Pay for Performance and Pay for Reporting - Project 2.a.i (all Milestones are P4R in DY1)					
AV Driving	Measure	Reviewer Status	AVs Awarded			
	Adult Access to Preventive or Ambulatory Care - 20 to 44 years	Pass & Ongoing	0.3333333			
	Adult Access to Preventive or Ambulatory Care - 45 to 64 years	Pass & Ongoing	0.3333333			



Print		
Adult Access to Preventive or Ambulatory Care - 65 and older	Pass & Ongoing	0.3333333
CAHPS Measures - Care Coordination with provider up-to-date about care received from other providers	Pass & Ongoing	1
Children's Access to Primary Care- 12 to 24 months	Pass & Ongoing	0.25
Children's Access to Primary Care- 25 months to 6 years	Pass & Ongoing	0.25
Children's Access to Primary Care- 7 to 11 years	Pass & Ongoing	0.25
Children's Access to Primary Care- 12 to 19 years	Pass & Ongoing	0.25
Getting Timely Appointments, Care and information (Q6, 8, 10, and 12)	Pass & Ongoing	0.5
Helpful, Courteous, and Respectful Office Staff (Q24 and 25)	Pass & Ongoing	0.5
H-CAHPS – Care Transition Metrics	Pass & Ongoing	1
Medicaid Spending on ER and Inpatient Services ± Page 20	Pass & Ongoing	1



Print	Millennium Collaborative Care - Pro	ojei
Medicaid spending on Primary Care and community based behavioral health care	Pass & Ongoing	
PDI 90– Composite of all measures +/-	Pass & Ongoing	
Percent of eligible providers with participating agreements with RHIOs, meeting Meaningful Use criteria an able to participate in bidirectional exchange	d Pass & Ongoing	
Percent of PCP meeting PCMH (NCQA) or Advance Primary Care (SHIP) standards	Pass & Ongoing	
Percent of total Medicaid provider reimbursement received through sub-capitation or other forms of non-Freimbursement	Pass & Ongoing	
Potentially Avoidable Emergency Room Visits	Pass & Ongoing	
Potentially Avoidable Readmissions	Pass & Ongoing	
PQI 90 – Composite of all measures +/-	Pass & Ongoing	
Primary Care - Length of Relationship - Q3	Pass & Ongoing	(
Page 21		



New York State Department of Health Delivery System Reform Incentive Payment (DSRIP) Program

	Achievement Value (AV) Scorecard DY1, Q2 July 1, 2015 - September 30, 2015 Millennium Collaborative Care - Project 2.a.i			
Primary Care - Usual Source of Care - Q2	Pass & Ongoing	0.5		
Total		15.00		



Save & Return

Print

Achievement Value (AV) Scorecard DY1, Q2 July 1, 2015 - September 30, 2015

Millennium Collaborative Care - Project 2.b.iii

	Project Snapshot				
Project Domain	System Transformation Projects				
Project ID	2.b.iii				
Project Title	ED care triage for at-risk populations				

Payment Snapshot				
Payment Available (DY1)	\$	3,134,588.48		
DY1 Payment Earned to Date	\$	1,880,753.09		
DY1 Payment Not Earned to Date	\$	-		
DY1 Funding Remaining	\$	1,253,835.39		
Funding Available for Distribution DY1Q2	\$	626,917.70		

	2.b.iii Scoresheet											
Domain	Component	Review Status	AVs Available	Net AVs Awarded	Percentage AV	Domain Funding % (DY1)	Domain Funding % (DY1, Q2)	Payment Available (\$)	Net Payment Earned (\$)			
	Domain 1 Organizational	Complete	5.00	5.00	100%							
Domain 1	Project Implementation Speed	N/A	0.00	0.00	0%	80%	10%	313,459	313,459			
	Patient Engagement Speed	Complete	1.00	1.00	100%							
	Domain 1 Subtotal		6.00	6.00	100%	80%	10%	313,459	313,459			
Domain 2	Domain 2 Pay for Reporting (P4R)	Complete	15.00	15.00	100%	20%	10%	313,459	313,459			
Domain 2	Domain 2 Pay for Performance (P4P	N/A	N/A	N/A	N/A	0%	0%	-	-			
	Domain 2 Subtotal		15.00	15.00	100%	20%	10%	313,459	313,459			
	Total Complete		21.00	21.00	100%	100%	20%	626,918	626,918			

Total Project 2.b.iii AVs Awarded: 21 out of 21

Hide Reviewer Comments

	Domain 1 Project Milestones - Project 2.b.iii										
AV Driving	Project Requirement and Metric/Deliverable	Required Due Date	Committed Due Date	Milestone Status	Reviewer Status	AVs Awarded					
	Module 1 - Major risks to implementation and mitigation strategies	Ongoing	N/A	Please Select	Pass & Ongoing	N/A					
	Module 2 - Project Implementation Speed	Ongoing	N/A	Please Select	Pass & Ongoing	N/A					



Achievement Value (AV) Scorecard DY1, Q2 July 1, 2015 - September 30, 2015

Millennium Collaborative Care - Project 2.b.iii

Print

	Module 3 - Patient Engagement Speed		N/A	In Process	Pass & Ongoing	1
	Total					1.00
	Total					1.00

	Domain 1 Project Prescribed N	/lilestones - F	Project 2.b.iii			
AV Driving	Project Requirement and Metric/Deliverable	Required Due Date	Committed Due Date	Milestone Status	Reviewer Status	AVs Awarded
	1. Establish ED care triage program for at-risk populations	6/30/2017	6/30/2017	In Process	Pass & Ongoing	N/A
	 Participating EDs will establish partnerships to community primary care providers with an emphasis on those that are PCMHs and have open access scheduling. Achieve NCQA 2014 Level 3 Medical Home standards or NYS Advanced Primary Care Model standards by the end of DSRIP Year 3. Develop process and procedures to establish connectivity between 	3/31/2018	3/31/2018	In Process	Pass & Ongoing	N/A
	the emergency department and community primary care providers.					
	3. For patients presenting with minor illnesses who do not have a primary care provider: a. Patient navigators will assist the presenting patient to receive an immediate appointment with a primary care provider, after required medical screening examination, to validate a non-emergency need. b. Patient navigator will assist the patient with identifying and accessing needed community support resources. c. Patient navigator will assist the member in receiving a timely appointment with that provider's office (for patients with a primary care	6/30/2017	9/30/2017	In Process	Pass & Ongoing	N/A
	4. Established protocols allowing ED and first responders - under supervision of the ED practitioners - to transport patients with non-acute disorders to alternate care sites including the PCMH to receive more appropriate level of care. (This requirement is optional.)	3/31/2017	6/30/2015	Completed	Pass & Complete	N/A



Print			iviiienn	iium Collaborative Care - P	roject 2.b.iii
5. Use EHRs and other technical platforms to track all patients engaged in the project.	3/31/2017	3/31/2017	In Process	Pass & Ongoing	N/A
Total					

	Domain 2 Pay for Performance and Pay for Reporting - Project 2.b.iii (all Milestones are P4R in DY1)									
AV Driving	Measure	Reviewer Status	AVs Awarded							
	Adult Access to Preventive or Ambulatory Care - 20 to 44 years	Pass & Ongoing	0.3333333							
	Adult Access to Preventive or Ambulatory Care - 45 to 64 years	Pass & Ongoing	0.3333333							
	Adult Access to Preventive or Ambulatory Care - 65 and older	Pass & Ongoing	0.3333333							
	CAHPS Measures - Care Coordination with provider up-to-date about care received from other providers	Pass & Ongoing	1							
	Children's Access to Primary Care- 12 to 19 years	Pass & Ongoing	0.25							
	Children's Access to Primary Care- 12 to 24 months	Pass & Ongoing	0.25							
	Children's Access to Primary Care- 25 months to 6 years Page 25	Pass & Ongoing	0.25							



Print		•
Children's Access to Primary Care- 7 to 11 years	Pass & Ongoing	0.25
Getting Timely Appointments, Care and information (Q6, 8, 10, and 12)	Pass & Ongoing	0.5
Helpful, Courteous, and Respectful Office Staff (Q24 and 25)	Pass & Ongoing	0.5
H-CAHPS – Care Transition Metrics	Pass & Ongoing	1
Medicaid Spending on ER and Inpatient Services ±	Pass & Ongoing	1
Medicaid spending on Primary Care and community based behavioral health care	Pass & Ongoing	1
PDI 90– Composite of all measures +/-	Pass & Ongoing	1
Percent of eligible providers with participating agreements with RHIOs, meeting Meaningful Use criteria and able to participate in bidirectional exchange	Pass & Ongoing	1
Percent of PCP meeting PCMH (NCQA) or Advance Primary Care (SHIP) standards	Pass & Ongoing	1



Print

Percent of total Medicaid provider reimbursement received through sub-capitation or other forms of non-FFS reimbursement	Pass & Ongoing	1
Potentially Avoidable Emergency Room Visits	Pass & Ongoing	1
Potentially Avoidable Readmissions	Pass & Ongoing	1
PQI 90 – Composite of all measures +/-	Pass & Ongoing	1
Primary Care - Length of Relationship - Q3	Pass & Ongoing	0.5
Primary Care - Usual Source of Care - Q2	Pass & Ongoing	0.5
		47.00
Total		15.00

Save & Return Print

Achievement Value (AV) Scorecard DY1, Q2 July 1, 2015 - September 30, 2015

Millennium Collaborative Care - Project 2.b.vii

Project Snapshot								
Project Domain System Transformation Projects (Domain 2)								
Project ID	2.b.vii							
Project Title	Implementing the INTERACT project (inpatient transfer avoidance program for SNF)							

Payment Snapshot							
Payment Available (DY1)	\$	3,059,100.13					
DY1 Payment Earned to Date	\$	1,835,460.08					
DY1 Payment Not Earned to Date	\$	-					
DY1 Funding Remaining	\$	1,223,640.05					
Funding Available for Distribution DY1Q2	\$	611,820.03					

	2.b.vii Scoresheet											
Domain	Component	Review Status	AVs Available	Net AVs Awarded	Percentage AV	Domain Funding % (DY1)	Domain Funding % (DY1, Q2)	Payment Available (\$)	Net Payment Earned (\$)			
	Domain 1 Organizational	Complete	5.00	5.00	100%		10%					
Domain 1	Project Implementation Speed	N/A	0.00	0.00	0%	80%		305,910	305,910			
	Patient Engagement Speed	Complete	1.00	1.00	100%							
	Domain 1 Subtotal		6.00	6.00	100%	80%	10%	305,910	305,910			
Domain 2	Domain 2 Pay for Reporting (P4R)	Complete	15.00	15.00	100%	20%	10%	305,910	305,910			
Domain 2	Domain 2 Pay for Performance (P4P	N/A	N/A	N/A	N/A	0%	0%	-	-			
Domain 2 Subtotal			15.00	15.00	100%	20%	10%	305,910	305,910			
Total Complete			21.00	21.00	100%	100%	20%	611,820	611,820			

Total Project 2.b.vii AVs Awarded: 21 out of 21

Hide Reviewer Comments

	Domain 1 Project Milestones - Project 2.b.vii										
AV Driving	Project Requirement and Metric/Deliverable	Required Due Date	Committed Due Date	Milestone Status	Reviewer Status	AVs Awarded					
	Module 1 - Major risks to implementation and mitigation strategies	Ongoing	N/A	In Process	Pass & Ongoing	N/A					
	Module 2 - Project Implementation Speed	Ongoing	N/A	Please Select	Pass & Ongoing	N/A					



Save & Return Print

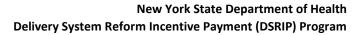
	Module 3 - Patient Engagement Speed	Ongoing	N/A	In Process	Pass & Ongoing	1
Total						1.00

	Domain 1 Project Prescribed N	Milestones - P	roject 2.b.vii			
AV Driving	Project Requirement and Metric/Deliverable	Due Date Due Date Status		Reviewer Status	AVs Awarded	
	1. Implement INTERACT at each participating SNF, demonstrated by active use of the INTERACT 3.0 toolkit and other resources available at http://interact2.net.	9/30/2016	9/30/2016	In Process	Pass & Ongoing	N/A
	2. Identify a facility champion who will engage other staff and serve as a coach and leader of INTERACT program.	3/31/2017	3/31/2017	In Process	Pass & Ongoing	N/A
	3. Implement care pathways and other clinical tools for monitoring chronically ill patients, with the goal of early identification of potential instability and intervention to avoid hospital transfer.	3/31/2017	3/31/2017	In Process	Pass & Ongoing	N/A
	4. Educate all staff on care pathways and INTERACT principles.	9/30/2016	9/30/2016	In Process	Pass & Ongoing	N/A
	5. Implement Advance Care Planning tools to assist residents and families in expressing and documenting their wishes for near end of life and end of life care.	3/31/2017	3/31/2017	In Process	Pass & Ongoing	N/A
	6. Create coaching program to facilitate and support implementation.	3/31/2017	3/31/2017	In Process	Pass & Ongoing	N/A
	Page 1	20				



7. Educate patient and family/caretakers, to facilitate participation in planning of care.	3/31/2017	6/30/2016	Not Started	Pass & Ongoing	N/A	
8. Establish enhanced communication with acute care hospitals, preferably with EHR and HIE connectivity.	9/30/2016	9/30/2016	In Process	Pass & Ongoing	N/A	
 Measure outcomes (including quality assessment/root cause analysis)						
9. Measure outcomes (including quality assessment/root cause analysis of transfer) in order to identify additional interventions.	9/30/2016	9/30/2016	In Process	Pass & Ongoing	N/A	
10. Use EHRs and other technical platforms to track all patients engaged in the project.	3/31/2017	3/31/2017	In Process	Pass & Ongoing	N/A	
Total 0.00						

	Domain 2 Pay for Performance and Pay for Reporting - Project 2.b.vii (all Milestones are P4R in DY1)							
AV Driving	Measure	Reviewer Status	AVs Awarded					
	Adult Access to Preventive or Ambulatory Care - 20 to 44 years	Pass & Ongoing	0.3333333					
	Adult Access to Preventive or Ambulatory Care - 45 to 64 years	Pass & Ongoing	0.3333333					
	Adult Access to Preventive or Ambulatory Care - 65 and older	Pass & Ongoing	0.3333333					
	CAHPS Measures - Care Coordination with provider up-to-date about care received from other providers	Pass & Ongoing	1					
	Page 30							





Print

7	Time		
	Children's Access to Primary Care- 12 to 19 years	Pass & Ongoing	0.25
	Children's Access to Primary Care- 12 to 24 months	Pass & Ongoing	0.25
	Children's Access to Primary Care- 25 months to 6 years	Pass & Ongoing	0.25
	Children's Access to Primary Care- 7 to 11 years	Pass & Ongoing	0.25
	Getting Timely Appointments, Care and information (Q6, 8, 10, and 12)	Pass & Ongoing	0.5
	Helpful, Courteous, and Respectful Office Staff (Q24 and 25)	Pass & Ongoing	0.5
	H-CAHPS – Care Transition Metrics	Pass & Ongoing	1
	Medicaid Spending on ER and Inpatient Services ±	Pass & Ongoing	1
	Medicaid spending on Primary Care and community based behavioral health care	Pass & Ongoing	1



Millenn	ium Collaborative Care - Pl	roject 2.b.vii
PDI 90– Composite of all measures +/-	Pass & Ongoing	1
Percent of eligible providers with participating agreements with RHIOs, meeting Meaningful Use criteria and able to participate in bidirectional exchange	Pass & Ongoing	1
Percent of PCP meeting PCMH (NCQA) or Advance Primary Care (SHIP) standards	Pass & Ongoing	1
Percent of total Medicaid provider reimbursement received through sub-capitation or other forms of non-FFS reimbursement	Pass & Ongoing	1
Potentially Avoidable Emergency Room Visits	Pass & Ongoing	1
Potentially Avoidable Readmissions	Pass & Ongoing	1
PQI 90 – Composite of all measures +/-	Pass & Ongoing	1
Primary Care - Length of Relationship - Q3	Pass & Ongoing	0.5
Primary Care - Usual Source of Care - Q2	Pass & Ongoing	0.5
Total ^P age 32		15.00



Save & Return

Print

Achievement Value (AV) Scorecard DY1, Q2 July 1, 2015 - September 30, 2015 Millennium Collaborative Care - Project 2.b.viii

Project Snapshot						
Project Domain	System Transformation Projects (Domain 2)					
Project ID	2.b.viii					
Project Title	Hospital-Home Care Collaboration Solutions					

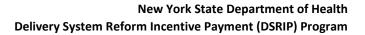
Payment Snapshot						
Payment Available (DY1)	\$	3,357,548.93				
DY1 Payment Earned to Date	\$	2,014,529.36				
DY1 Payment Not Earned to Date	\$	-				
DY1 Funding Remaining	\$	1,343,019.57				
Funding Available for Distribution DY1Q2	\$	671,509.79				

	2.b.viii Scoresheet													
Domain	Component	Review Status	AVs Available	Net AVs Awarded	Percentage AV	Domain Funding % (DY1)	Domain Funding % (DY1, Q2)	Payment Available (\$)	Net Payment Earned (\$)					
	Domain 1 Organizational	Complete	5.00	5.00	100%	80%								
Domain 1	Project Implementation Speed	N/A	0.00	0.00	0%		10%	335,755	335,755					
	Patient Engagement Speed	Complete	1.00	1.00	100%									
	Domain 1 Subtotal		6.00	6.00	100%	80%	10%	335,755	335,755					
Domain 2	Domain 2 Pay for Reporting (P4R)	Complete	15.00	15.00	100%	20%	10%	335,755	335,755					
Domain 2	Domain 2 Pay for Performance (P4P	N/A	N/A	N/A	N/A	0%	0%	-	-					
	Domain 2 Subtotal			15.00	100%	20%	10%	335,755	335,755					
	Total Complete			21.00	100%	100%	20%	671,510	671,510					

Total Project 2.b.viii AVs Awarded: 21 out of 21

Hide Reviewer Comments

	Domain 1 Project Milestones - Project 2.b.viii								
AV Driving	Project Requirement and Metric/Deliverable	Required Due Date	Committed Due Date	Milestone Status	Reviewer Status	AVs Awarded			
	Module 1 - Major risks to implementation and mitigation strategies	Ongoing	N/A	In Process	Pass & Ongoing	N/A			
	Module 2 - Project Implementation Speed	Ongoing	N/A	Please Select	Pass & Ongoing	N/A			





Achievement Value (AV) Scorecard DY1, Q2 July 1, 2015 - September 30, 2015

Millennium Collaborative Care - Project 2.b.viii

Print

	Module 3 - Patient Engagement Speed	Ongoing	N/A	In Process	Pass & Ongoing	1
						4.00
Total						1.00

	Domain 1 Project Prescribed N	/lilestones - P	roject 2.b.viii			
AV Driving	Project Requirement and Metric/Deliverable		Committed Due Date	Milestone Status	Reviewer Status	AVs Awarded
	1. Assemble Rapid Response Teams (hospital/home care) to facilitate patient discharge to home and assure needed home care services are in place, including, if appropriate, hospice.	Please Select	Please Select	In Process	Pass & Ongoing	N/A
	2. Ensure home care staff have knowledge and skills to identify and respond to patient risks for readmission, as well as to support evidence-based medicine and chronic care management.	3/31/2017	Please Select	In Process	Pass & Ongoing	N/A
	3. Develop care pathways and other clinical tools for monitoring chronically ill patients, with the goal of early identification of potential instability and intervention to avoid hospital transfer.	3/31/2017	Please Select	In Process	Pass & Ongoing	N/A
	4. Educate all staff on care pathways and INTERACT-like principles.	3/31/2017	Please Select	In Process	Pass & Ongoing	N/A
	5. Develop Advance Care Planning tools to assist residents and ramilies in expressing and documenting their wishes for near end of life and end of life care	3/31/2017	Please Select	In Process	Pass & Ongoing	N/A
	6. Create coaching program to facilitate and support implementation.	3/31/2017	Please Select	In Process	Pass & Ongoing	N/A



	Print Millennium Collaborative Care - Project of						
	7. Educate patient and family/caretakers, to facilitate participation in planning of care.	3/31/2017	Please Select	Not Started	Pass & Ongoing	N/A	
	8. Integrate primary care, benavioral nealth, pharmacy, and other services into the model in order to enhance coordination of care and medication management	Please Select	Please Select	In Process	Pass & Ongoing	N/A	
	9. Utilize telehealth/telemedicine to enhance hospital-home care collaborations.	Please Select	Please Select	In Process	Pass & Ongoing	N/A	
	10. Utilize interoperable EHR to enhance communication and avoid medication errors and/or duplicative services.	Please Select	Please Select	In Process	Pass & Ongoing	N/A	
	11. Measure outcomes (including quality assessment/root cause analysis of transfer) in order to identify additional interventions.	Please Select	Please Select	In Process	Pass & Ongoing	N/A	
	12. Use EHRs and other technical platforms to track all patients engaged in the project.	3/31/2017	Please Select	In Process	Pass & Ongoing	N/A	
Total						0.00	

Domain 2 Pay for Performance and Pay for Reporting - Project 2.b.viii (all Milestones are P4R in DY1)								
AV Driving	Measure	Reviewer Status	AVs Awarded					
	Adult Access to Preventive or Ambulatory Care - 20 to 44 years	Pass & Ongoing	0.3333333					



Print		
Adult Access to Preventive or Ambulatory Care - 45 to 64 years	Pass & Ongoing	0.3333333
Adult Access to Preventive or Ambulatory Care - 65 and older	Pass & Ongoing	0.3333333
CAHPS Measures - Care Coordination with provider up-to-date about care received from other providers	Pass & Ongoing	1
Children's Access to Primary Care- 12 to 19 years	Pass & Ongoing	0.25
Children's Access to Primary Care- 12 to 24 months	Pass & Ongoing	0.25
Children's Access to Primary Care- 25 months to 6 years	Pass & Ongoing	0.25
Children's Access to Primary Care- 7 to 11 years	Pass & Ongoing	0.25
Getting Timely Appointments, Care and information (Q6, 8, 10, and 12)	Pass & Ongoing	0.5
Helpful, Courteous, and Respectful Office Staff (Q24 and 25)	Pass & Ongoing	0.5



Print	am conaborative care Tr	0,000 = 1.011
H-CAHPS – Care Transition Metrics	Pass & Ongoing	1
Medicaid Spending on ER and Inpatient Services ±	Pass & Ongoing	1
Medicaid spending on Primary Care and community based behavioral health care	Pass & Ongoing	1
PDI 90– Composite of all measures +/-	Pass & Ongoing	1
Percent of eligible providers with participating agreements with RHIOs, meeting Meaningful Use criteria and	Pass & Ongoing	1
able to participate in bidirectional exchange	T uss & Ongoing	
Percent of PCP meeting PCMH (NCQA) or Advance Primary Care (SHIP) standards	Pass & Ongoing	1
Percent of total Medicaid provider reimbursement received through sub-capitation or other forms of non-FFS reimbursement	Pass & Ongoing	1
Potentially Avoidable Emergency Room Visits	Pass & Ongoing	1
Potentially Avoidable Readmissions	Pass & Ongoing	1



New York State Department of Health Delivery System Reform Incentive Payment (DSRIP) Program

Print Print			
	PQI 90 – Composite of all measures +/-	Pass & Ongoing	1
	Primary Care - Length of Relationship - Q3	Pass & Ongoing	0.5
	Primary Care - Usual Source of Care - Q2	Pass & Ongoing	0.5
	Total		15.00



Print

Achievement Value (AV) Scorecard DY1, Q2 July 1, 2015 - September 30, 2015

Millennium Collaborative Care - Project 2.d.i

Project Snapshot				
Project Domain System Transformation Projects (Domain 2)				
Project ID 2.d.i				
	Implementation of Patient Activation Activities to			
Project Title	Engage, Educate and Integrate the uninsured and			
Project ritle	low/non-utilizing Medicaid populations into			
	Community Based Care			

Payment Snapshot	
Payment Available (DY1)	\$ 3,070,383.28
DY1 Payment Earned to Date	\$ 1,842,229.97
DY1 Payment Not Earned to Date	\$ -
DY1 Funding Remaining	\$ 1,228,153.31
Funding Available for Distribution DY1Q2	\$ 614,076.66

	2.d.i Scoresheet								
Domain	Component	Review Status	AVs Available	Net AVs Awarded	Percentage AV	Domain Funding % (DY1)	Domain Funding % (DY1, Q2)	Payment Available (\$)	Net Payment Earned (\$)
	Domain 1 Organizational	Complete	5.00	5.00	100%	80%	6 10%	307,038	307,038
Domain 1	Project Implementation Speed	N/A	0.00	0.00	0%				
	Patient Engagement Speed	Complete	1.00	1.00	100%				
	Domain 1 Subtotal		6.00	6.00	100%	80%	10%	307,038	307,038
Domain 2	Domain 2 Pay for Reporting (P4R)	Complete	4.00	4.00	100%	20%	10%	307,038	307,038
Domain 2	Domain 2 Pay for Performance (P4P	N/A	N/A	N/A	N/A	0%	0%	-	-
Domain 2 Subtotal		4.00	4.00	100%	20%	10%	307,038	307,038	
	Total	Complete	10.00	10.00	100%	100%	20%	614,077	614,077

Total Project 2.d.i AVs Awarded: 10 out of 10

	Domain 1 Project Milestones - Project 2.d.i					
AV Driving	Project Requirement and Metric/Deliverable	Required Due Date	Committed Due Date	Milestone Status	Reviewer Status	AVs Awarded
	Module 1 - Major risks to implementation and mitigation strategies	Ongoing	N/A	In Process	Pass & Ongoing	N/A
	Module 2 - Project Implementation Speed	Ongoing	N/A	Please Select	Pass & Ongoing	N/A
	Page 3	39				



Achievement Value (AV) Scorecard DY1, Q2 July 1, 2015 - September 30, 2015

Millennium Collaborative Care - Project 2.d.i

Print

Module 3 - Patient Engagement Speed

Ongoing N/A In Process Pass & Ongoing 1

Actively engaged is greater than the 75% target which reflects ongoing efforts to generate regional discount factors currently under development.

Total

1.00

	Domain 1 Project Prescribed	Milestones -	Project 2.d.i			
AV Driving	Project Requirement and Metric/Deliverable	Required Due Date	Committed Due Date	Milestone Status	Reviewer Status	AVs Awarded
	1. Contract or partner with community-based organizations (CBOs) to engage target populations using PAM® and other patient activation techniques. The PPS must provide oversight and ensure that engagement is sufficient and appropriate.	3/31/2017	3/31/2017	In Process	Pass & Ongoing	N/A
						-
	2. Establish a PPS-wide training team, comprised of members with training in PAM® and expertise in patient activation and engagement.	3/31/2017	3/31/2017	In Process	Pass & Ongoing	N/A
	3. Identify UI, NU, and LU "hot spot" areas (e.g., emergency rooms). Contract or partner with CBOs to perform outreach within the identified "hot spot" areas.	3/31/2017	3/31/2017	In Process	Pass & Ongoing	N/A
	4. Survey the targeted population about healthcare needs in the PPS' region.	3/31/2017	6/30/2015	Completed	Pass & Complete	N/A
	5. Train providers located within "hot spots" on patient activation techniques, such as shared decision-making, measurements of health literacy, and cultural competency.	3/31/2017	3/31/2017	In Process	Pass & Ongoing	N/A
	6. Obtain list of PCPs assigned to NU and LU enrollees from MCOs. Along with the member's MCO and assigned PCP, reconnect beneficiaries to his/her designated PCP (see outcome measurements in	3/31/2017	3/31/2017	In Process	Pass & Ongoing	N/A
	Page 4	10				



_	Print					
)	7. Baseline each beneficiary cohort (per method developed by state) to appropriately identify cohorts using PAM® during the first year of the project and again, at set intervals. Baselines, as well as intervals towards improvement, must be set for each cohort at the beginning of each performance period.	3/31/2017	3/31/2017	In Process	Pass & Ongoing	N,
<u> </u>	8. Include beneficiaries in development team to promote preventive care.	3/31/2017	3/31/2017	In Process	Pass & Ongoing	N
	9. Measure PAM® components	3/31/2017	3/31/2017	In Process	Pass & Ongoing	N
	10. Increase the volume of non-emergent (primary, behavioral, dental)	2/24/2247	2/24/2247		David Council	
	care provided to UI, NU, and LU persons.	3/31/2017	3/31/2017	Not Started	Pass & Ongoing	N,
)	11. Contract or partner with CBOs to develop a group of community navigators who are trained in connectivity to healthcare coverage, community healthcare resources (including for primary and preventive services) and patient education.	3/31/2017	3/31/2017	In Process	Pass & Ongoing	N,
	12. Development for Madissides distinct and accident authorized to the control of					
)	12. Develop a process for Medicaid recipients and project participants to report complaints and receive customer service.	3/31/2017	3/31/2017	In Process	Pass & Ongoing	N,
	13. Train community navigators in patient activation and education, including how to appropriately assist project beneficiaries using the PAM®.	3/31/2017	3/31/2017	In Process	Pass & Ongoing	N,



Print

14. Ensure direct hand-offs to navigators who are prominently placed at "hot spots," partnered CBOs, emergency departments, or community events, so as to facilitate education regarding health insurance coverage, age-appropriate primary and preventive healthcare services	3/31/2017	12/31/2016	In Process	Pass & Ongoing	N/A
15. Inform and educate navigators about insurance options and	3/31/2017	3/31/2017	In Process	Pass & Ongoing	N/A
healthcare resources available to UI, NU, and LU populations.					
16. Ensure appropriate and timely access for navigators when attempting to establish primary and preventive services for a	3/31/2017	3/31/2017	In Process	Pass & Ongoing	N/A
17. Perform population health management by actively using EHRs and other IT platforms, including use of targeted patient registries, to track all patients engaged in the project.	3/31/2017	3/31/2017	In Process	Pass & Ongoing	N/A
Total					0.00

	Domain 2 Pay for Performance and Pay for Reporting - Project 2.d.i (all Milestones are P4R in DY1)				
AV Driving	Measure	Reviewer Status	AVs Awarded		
	C&G CAHPS by PPS for uninsured- Getting timely appointments, care, and information	Pass & Ongoing	0.25		
	C&G CAHPS by PPS for uninsured- Patients' rating of the provider (or doctor)	Pass & Ongoing	0.25		
	C&G CAHPS by PPS for uninsured- How well providers (or doctors) communicate with patients	Pass & Ongoing	0.25		
	Dogo 42				



New York State Department of Health Delivery System Reform Incentive Payment (DSRIP) Program

Save & Return

Print	nnium Collaborative Care -	Project 2.a.i
C&G CAHPS by PPS for uninsured- Helpful, courteous, and respectful office staff	Pass & Ongoing	0.25
ED use by uninsured	Pass & Ongoing	1
PAM Level	Pass & Ongoing	1
Use of primary and preventive care services Percent of attributed Medicaid members with no claims history for primary care and preventive services in measurement year compared to same in baseline year	Pass & Ongoing	1
Total		4.00



Achievement Value (AV) Scorecard DY1, Q2 July 1, 2015 - September 30, 2015

Millennium Collaborative Care - Project 3.a.i

Project Snapshot				
Project Domain Clinical Improvement Projects (Domain 3)				
Project ID	3.a.i			
Project Title	Integration of primary care and behavioral health services			

Payment Snapshot							
Payment Available (DY1)	\$	2,887,617.60					
DY1 Payment Earned to Date	\$	1,732,570.56					
DY1 Payment Not Earned to Date	\$	-					
DY1 Funding Remaining	\$	1,155,047.04					
Funding Available for Distribution DY1Q2	\$	577,523.52					

	3.a.i Scoresheet									
Domain	Component	Review Status	AVs Available	Net AVs Awarded	Percentage AV	Domain Funding % (DY1)	Domain Funding % (DY1, Q2)	Payment Available (\$)	Net Payment Earned (\$)	
	Domain 1 Organizational	Complete	5.00	5.00	1/1/1900				288,762	
Domain 1	Project Implementation Speed	N/A	0.00	0.00	1/0/1900	80%	10%	288,762		
	Patient Engagement Speed	Complete	1.00	1.00	1/1/1900					
	Domain 1 Subtotal		6.00	6.00	1/1/1900	80%	10%	288,762	288,762	
Domain 3	Domain 3 Pay for Reporting (P4R)	Complete	10.00	10.00	1/1/1900	20%	10%	288,762	288,762	
Domain 5	Domain 3 Pay for Performance	N/A	N/A	N/A	N/A	0%	0%	-	-	
	Domain 3 Subtotal			10.00	1/1/1900	20%	10%	288,762	288,762	
	Total	Complete	16.00	16.00	1/1/1900	100%	20%	577,524	577,524	

Total Project 3.a.i AVs Awarded: 16 out of 16

	Domain 1 Project Milestones - Project 3.a.i									
AV Driving	Project Requirement and Metric/Deliverable	Required Due Date	Committed Due Date	Milestone Status	Reviewer Status	AVs Awarded				
	Module 1 - Major risks to implementation and mitigation strategies	Ongoing	N/A	In Process	Pass & Ongoing	N/A				
	Module 2 - Project Implementation Speed		N/A	Please Select	Pass & Ongoing	N/A				

1



Save & Return	
Print	

Achievement Value (AV) Scorecard DY1, Q2 July 1, 2015 - September 30, 2015

Millennium Collaborative Care - Project 3.a.i

Module 3 - Patient Engagement Speed

Ongoing N/A In Process Pass & Ongoing 1

Total

Domain 1 Project Prescribed Milestones - Project 3.a.i Models 1, 2 and 3								
	✓ 3.a.i Model 1 ✓ 3.a.i Model 2 ✓ 3.a.i Model 3							
Model	AV Project Requirement and Metric/Deliverable Due Date Due					Reviewer Status	AVs Awarded	
		Co-locate behavioral health services at primary care practice sites. All participating primary care practices must meet 2014 NCQA level 3 PCMH or Advance Primary Care Model standards by DY 3.	3/31/2018	3/31/2018	In Process	Pass & Ongoing	N/A	
		2. Develop collaborative evidence-based standards of care including medication management and care engagement process.	3/31/2017	3/31/2017	In Process	Pass & Ongoing	N/A	
3.a.i Model 1								
		3. Conduct preventive care screenings, including behavioral health screenings (PHQ-2 or 9 for those screening positive, SBIRT) implemented for all patients to identify unmet needs.	3/31/2018	9/30/2017	In Process	Pass & Ongoing	N/A	
		4. Use EHRs or other technical platforms to track all patients engaged in this project.	3/31/2017	3/31/2017	In Process	Pass & Ongoing	N/A	
		5. Co-locate primary care services at behavioral health sites.	3/31/2017	3/31/2018	In Process	Pass & Ongoing	N/A	



	Print				iviilien	imum conaborative care -	Project 3.u.i
		6. Develop collaborative evidence-based standards of care including medication management and care engagement process.	3/31/2017	3/31/2017	In Process	Pass & Ongoing	N/A
3.a.i Model 2		7. Conduct preventive care screenings, including behavioral health screenings (PHQ-2 or 9 for those screening positive, SBIRT) implemented for all patients to identify unmet needs.	3/31/2017	9/30/2017	In Process	Pass & Ongoing	N/A
		8. Use EHRs or other technical platforms to track all patients engaged in this project.	3/31/2017	3/31/2017	In Process	Pass & Ongoing	N/A
		9. Implement IMPACT Model at Primary Care Sites.	3/31/2017	3/31/2020	On Hold	Pass & Ongoing	N/A
		10. Utilize IMPACT Model collaborative care standards, including developing coordinated evidence-based care standards and policies and procedures for care engagement.	3/31/2017	3/31/2020	On Hold	Pass & Ongoing	N/A
		11. Employ a trained Depression Care Manager meeting requirements of the IMPACT model.	3/31/2017	3/31/2020	On Hold	Pass & Ongoing	N/A
3.a.i Model 3		12. Designate a Psychiatrist meeting requirements of the IMPACT Model.	3/31/2017	3/31/2020	On Hold	Pass & Ongoing	N/A
		13. Measure outcomes as required in the IMPACT Model.	3/31/2017	3/31/2020	On Hold	Pass & Ongoing	N/A
		Page 4	16				



Achievement Value (AV) Scorecard DY1, Q2 July 1, 2015 - September 30, 2015

Print				Millen	nium Collaborative Care -	Project 3.a.i
	14. Provide "stepped care" as required by the IMPACT Model.	3/31/2017	3/31/2020	On Hold	Pass & Ongoing	N/A
	15. Use EHRs or other technical platforms to track all patients engaged in this project.	3/31/2017	3/31/2020	On Hold	Pass & Ongoing	N/A
	Total					0

	Domain 3 Pay for Performance and Pay for Reporting - Project 3.a.i (all Milestones are P4R in DY1)								
AV Driving	Meas ure	Reviewer Status	AVs Awarded						
	Adherence to Antipsychotic Medications for People with Schizophrenia	Pass & Ongoing	1						
	Antidepressant Medication Management - Effective Acute Phase Treatment	Pass & Ongoing	0.5						
	Antidepressant Medication Management - Effective Continuation Phase Treatment	Pass & Ongoing	0.5						
	Cardiovascular Monitoring for People with Cardiovascular Disease and Schizophrenia	Pass & Ongoing	1						
	Diabetes Monitoring for People with Diabetes and Schizophrenia	Pass & Ongoing	1						
	Diabetes Screening for People with Schizophrenia or Bipolar Disease who are Using Antipsychotic Medication	Pass & Ongoing	1						
	Page 47								



Total		10				
Screening for Clinical Depression and follow-up	Pass & Ongoing	1				
rotentially rieventable Lineigency Department visits (for persons with Bir diagnosis) ±	r ass & Oligoling	1				
Potentially Preventable Emergency Department Visits (for persons with BH diagnosis) ±	Pass & Ongoing	1				
Initiation of Alcohol and Other Drug Dependence Treatment (1 visit within 14 days)	Pass & Ongoing	0.5				
Engagement of Alcohol and Other Drug Dependence Treatment (initiation and 2 visits within 44 days)	Pass & Ongoing	0.5				
Follow-up care for Children Prescribed ADHD Medications - Initiation Phase	Pass & Ongoing	0.5				
Follow-up care for Children Frescribed Abrib Medications - Continuation Friase	rass & Oligoling	0.5				
Follow-up care for Children Prescribed ADHD Medications - Continuation Phase	Pass & Ongoing	0.5				
Follow-up after hospitalization for Mental Illness - within 7 days	Pass & Ongoing	0.5				
Follow-up after hospitalization for Mental Illness - within 30 days	Pass & Ongoing	0.5				



Print

Achievement Value (AV) Scorecard DY1, Q2 July 1, 2015 - September 30, 2015 Millennium Collaborative Care - Project 3.a.ii

Project Snapshot							
Project Domain Clinical Improvement Projects (Domain 3)							
Project ID	3.a.ii						
Project Title	Behavioral health community crisis stabilization services						

Payment Snapshot							
Payment Available (DY1)	\$	2,760,651.34					
DY1 Payment Earned to Date	\$	1,656,390.80					
DY1 Payment Not Earned to Date	\$	-					
DY1 Funding Remaining	\$	1,104,260.54					
Funding Available for Distribution DY1Q2	\$	552,130.27					

	3.a.ii Scoresheet											
Domain	Component	Review Status	AVs Available	Net AVs Awarded	Percentage AV	Domain Funding % (DY1)	Domain Funding % (DY1, Q2)	Payment Available (\$)	Net Payment Earned (\$)			
	Domain 1 Organizational	Complete	5.00	5.00	100%		80% 10%					
Domain 1	Project Implementation Speed	N/A	0.00	0.00	0%	80%		276,065	276,065			
	Patient Engagement Speed	Complete	1.00	1.00	100%							
	Domain 1 Subtotal		6.00	6.00	100%	80%	10%	276,065	276,065			
Domain 3	Domain 3 Pay for Reporting (P4R)	Complete	10.00	10.00	100%	20%	10%	276,065	276,065			
Domain 3	Domain 3 Pay for Performance (P4P N/A		N/A	N/A	N/A	0%	0%	-	-			
	Domain 2 Subtotal			10.00	100%	20%	10%	276,065	276,065			
	Total Complete			16.00	100%	100%	20%	552,130	552,130			

Total Project 3.a.ii AVs Awarded: 16 out of 16

	Domain 1 Project Milestones - Project 3.a.ii									
AV Driving	Project Requirement and Metric/Deliverable	Required Due Date	Committed Due Date	Milestone Status	Reviewer Status	AVs Awarded				
	Module 1 - Major risks to implementation and mitigation strategies	Ongoing	N/A	In Process	Pass & Ongoing	N/A				
	Module 2 - Project Implementation Speed	Ongoing	N/A	Please Select	Pass & Ongoing	N/A				
						_				



Achievement Value (AV) Scorecard DY1, Q2 July 1, 2015 - September 30, 2015 Millennium Collaborative Care - Project 3.a.ii

Print

	Module 3 - Patient Engagement Speed	Ongoing	N/A	In Process	Pass & Ongoing	1
Total						1.00

	Domain 1 Project Prescribed I	Milestones - I	Project 3.a.ii					
AV Driving			Committed Due Date	Milestone Status	Reviewer Status	AVs Awarded		
	1. Implement a crisis intervention program that, at a minimum, includes outreach, mobile crisis, and intensive crisis services.	3/31/2016	3/31/2016	In Process	Pass & Ongoing	NA		
	2. Establish clear linkages with Health Homes, ER and hospital services							
	to develop and implement protocols for diversion of patients from	3/31/2016	3/31/2016	In Process	Pass & Ongoing	N/A		
	emergency room and inpatient services.							
	3. Establish agreements with the Medicaid Managed Care organizations							
	serving the affected population to provide coverage for the service array under this project.	3/31/2016	3/31/2016	Not Started	Pass & Ongoing	NA		
	4. Develop written treatment protocols with consensus from participating providers and facilities.	3/31/2017	3/31/2017	In Process	Pass & Ongoing	NA		
	5. Include at least one hospital with specialty psychiatric services and							
	crisis-oriented psychiatric services; expansion of access to specialty	3/31/2017	3/31/2017	In Process	Pass & Ongoing	NA		
	psychiatric and crisis-oriented services.							
	6. Expand access to observation unit within hospital outpatient or at an							
	off campus crisis residence for stabilization monitoring services (up to	3/31/2016	3/31/2016	In Process	Pass & Ongoing	NA		
	48 hours).	-, 5-, -510	-, -,,					
	Page 50							



	Print			Milleni	nium Collaborative Care - I	Project 3.a.ii	
	7. Deploy mobile crisis team(s) to provide crisis stabilization services using evidence-based protocols developed by medical staff.	3/31/2016	12/31/2016	In Process	Pass & Ongoing	NA	
	8. Ensure that all PPS safety net providers have actively connected EHR systems with local health information exchange/RHIO/SHIN-NY and share health information among clinical partners, including direct exchange (secure messaging), alerts and patient record look up by the end of Demonstration Year (DY) 3.	3/31/2018	3/31/2018	In Process	Pass & Ongoing	NA	
	9. Establish central triage service with agreements among participating psychiatrists, mental health, behavioral health, and substance abuse	3/31/2016	6/30/2016	In Process	Pass & Ongoing	NA	
	providers.						
	10. Ensure quality committee is established for oversight and surveillance of compliance with protocols and quality of care.	3/31/2017	3/31/2017	In Process	Pass & Ongoing	NA	
	11. Use EHRs or other technical platforms to track all patients engaged in this project.	3/31/2017	3/31/2017	In Process	Pass & Ongoing	NA	
Total							

	Domain 3 Pay for Performance and Pay for Reporting - Project 3.a.ii (all Milestones are P4R in DY1)							
AV Driving	Measure	Reviewer Status	AVs Awarded					
	Adherence to Antipsychotic Medications for People with Schizophrenia	Pass & Ongoing	1					
	Antidepressant Medication Management - Effective Acute Phase Treatment	Pass & Ongoing	0.5					
	Page 51							



	Antidepressant Medication Management - Effective Continuation Phase Treatment	Pass & Ongoing	0.5
	Cardiovascular Monitoring for People with Cardiovascular Disease and Schizophrenia	Pass & Ongoing	1
	Diabetes Monitoring for People with Diabetes and Schizophrenia	Pass & Ongoing	1
	Diabetes Screening for People with Schizophrenia or Bipolar Disease who are Using Antipsychotic Medication	Pass & Ongoing	1
	Follow-up after hospitalization for Mental Illness - within 30 days	Pass & Ongoing	0.5
	Follow-up after hospitalization for Mental Illness - within 7 days	Pass & Ongoing	0.5
	Follow-up care for Children Prescribed ADHD Medications - Continuation Phase	Pass & Ongoing	0.5
	Follow-up care for Children Prescribed ADHD Medications - Initiation Phase	Pass & Ongoing	0.5
_	Engagement of Alcohol and Other Drug Dependence Treatment (initiation and 2 visits within 44 days)	Pass & Ongoing	0.5



New York State Department of Health Delivery System Reform Incentive Payment (DSRIP) Program

Save & Return

Print		
Initiation of Alcohol and Other Drug Dependence Treatment (1 visit within 14 days)	Pass & Ongoing	0.5
Potentially Preventable Emergency Department Visits (for persons with BH diagnosis) ±	Pass & Ongoing	1
Screening for Clinical Depression and follow-up	Pass & Ongoing	1
Total		10.00



Achievement Value (AV) Scorecard DY1, Q2 July 1, 2015 - September 30, 2015

Millennium Collaborative Care - Project 3.b.i

Project Snapshot							
Project Domain	Clinical Improvement Projects (Domain 3)						
Project ID	3.b.i						
	Evidence-based strategies for disease						
Project Title	management in high risk/affected populations.						
	(adult only)						

Payment Snapshot							
Payment Available (DY1)	\$	2,198,665.74					
DY1 Payment Earned to Date	\$	1,319,199.44					
DY1 Payment Not Earned to Date	\$	-					
DY1 Funding Remaining	\$	879,466.29					
Funding Available for Distribution DY1Q2	\$	439,733.15					

	3.b.i Scoresheet															
Domain	Component	Review Status	AVs Available	Net AVs Awarded	Percentage AV	Domain Funding % (DY1)	Domain Funding % (DY1, Q2)	Payment Available (\$)	Net Payment Earned (\$)							
	Domain 1 Organizational	Complete	5.00	5.00	100%	80%										183,222
Domain 1	Project Implementation Speed	N/A	0.00	0.00	0%		10%	219,867	183,222							
	Patient Engagement Speed	Complete	1.00	0.00	0%											
	Domain 1 Subtotal		6.00	5.00	83%	80%	10%	219,867	183,222							
Domain 3	Domain 3 Pay for Reporting (P4R)	Complete	7.00	7.00	100%	20%	10%	219,867	219,867							
Domain 5	Domain 3 Pay for Performance (P4P)	N/A	N/A	N/A	N/A	0%	0%	-	-							
Domain 2 Subtotal				7.00	100%	20%	10%	219,867	219,867							
	Total	Complete	13.00	12.00	92%	100%	20%	439,733	403,089							

Total Project 3.b.i AVs Awarded: 12 out of 13

	Domain 1 Project Milestones - Project 3.b.i									
AV Driving	Project Requirement and Metric/Deliverable	Required Due Date	Committed Due Date	Milestone Status	Reviewer Status	AVs Awarded				
	Module 1 - Major risks to implementation and mitigation strategies	Ongoing	N/A	In Process	Pass & Ongoing	N/A				
	Module 2 - Project Implementation Speed	Ongoing	N/A	Please Select	Pass & Ongoing	N/A				
						_				



Achievement Value (AV) Scorecard DY1, Q2 July 1, 2015 - September 30, 2015

Millennium Collaborative Care - Project 3.b.i

Print

	Module 3 - Patient Engagement Speed	Ongoing	N/A	In Process	Fail	0	
	The PPS failed to meet at least 80% of its actively engaged commitments for DY1,Q2.						
	Total						

	Domain 1 Project Prescribed	Milestones -	Project 3.b.i							
AV Driving	Project Requirement and Metric/Deliverable	Required Due Date	Committed Due Date	Milestone Status	Reviewer Status	AVs Awarded				
	Implement program to improve management of cardiovascular disease using evidence-based strategies in the ambulatory and community care setting.	9/30/2017	9/30/2017	In Process	Pass & Ongoing	N/A				
	2. Ensure that all PPS safety net providers are actively connected to EHR systems with local health information exchange/RHIO/SHIN-NY and share health information among clinical partners, including direct exchange (secure messaging), alerts and patient record look up, by the	3/31/2018	3/31/2018	In Process	Pass & Ongoing	N/A				
	3. Ensure that EHR systems used by participating safety net providers meet Meaningful Use and PCMH Level 3 standards and/or APCM by the end of Demonstration Year 3.	3/31/2018	3/31/2018	In Process	Pass & Ongoing	N/A				
	4. Use EHRs or other technical platforms to track all patients engaged in this project.	3/31/2017	3/31/2017	In Process	Pass & Ongoing	N/A				
	5. Use the EHR to prompt providers to complete the 5 A's of tobacco control (Ask, Assess, Advise, Assist, and Arrange).	3/31/2017	3/31/2017	In Process	Pass & Ongoing	N/A				
	6. Adopt and follow standardized treatment protocols for hypertension and elevated cholesterol.	3/31/2017	3/31/2017	In Process	Pass & Ongoing	N/A				
	Page 55									



Print

/	Print					
	7. Develop care coordination teams including use of nursing staff, pharmacists, dieticians and community health workers to address lifestyle changes, medication adherence, health literacy issues, and patient self-efficacy and confidence in self-management.	3/31/2017	3/31/2017	In Process	Pass & Ongoing	N/A
	8. Provide opportunities for follow-up blood pressure checks without a copayment or advanced appointment.	9/30/2017	9/30/2017	Not Started	Pass & Ongoing	N/A
	9. Ensure that all staff involved in measuring and recording blood pressure are using correct measurement techniques and equipment.	3/31/2017	3/31/2017	Not Started	Pass & Ongoing	N/A
	10. Identify patients who have repeated elevated blood pressure readings in the medical record but do not have a diagnosis of hypertension and schedule them for a hypertension visit.	9/30/2017	9/30/2017	Not Started	Pass & Ongoing	N/A
	11. 'Prescribe once-daily regimens or fixed-dose combination pills when appropriate.	3/31/2017	3/31/2017	Not Started	Pass & Ongoing	N/A
	12. Document patient driven self-management goals in the medical record and review with patients at each visit.	9/30/2017	12/31/2017	Not Started	Pass & Ongoing	N/A
	13. Follow up with referrals to community based programs to document participation and behavioral and health status changes.	9/30/2017	9/30/2017	Not Started	Pass & Ongoing	N/A
	14. Develop and implement protocols for home blood pressure monitoring with follow up support.	3/31/2017	3/31/2017	Not Started	Pass & Ongoing	N/A
		6 ^{3/31/2017}	3/31/2017	Not Started	Pass & Ongoing	N/A
	Company of the compan					



 Print					
16. Facilitate referrals to NYS Smoker's Quitline.	3/31/2017	3/31/2017	Not Started	Pass & Ongoing	N/A
17. Perform additional actions including "hot spotting" strategies in high risk neighborhoods, linkages to Health Homes for the highest risk	9/30/2017	9/30/2017	Not Started	Pass & Ongoing	N/A
18. Adopt strategies from the Million Hearts Campaign.	3/31/2017	3/31/2017	Not Started	Pass & Ongoing	N/A
19. Form agreements with the Medicaid Managed Care organizations serving the affected population to coordinate services under this	9/30/2017	9/30/2017	In Process	Pass & Ongoing	N/A
20. Engage a majority (at least 80%) of primary care providers in this project.	3/31/2017	3/31/2017	Not Started	Pass & Ongoing	N/A
Total					0.00

	Domain 3 Pay for Performance and Pay for Reporting - Project 3.b.i (all Milestones are P4R in DY1)								
AV Driving	Measure	Reviewer Status	AVs Awarded						
	Aspirin Use	Pass & Ongoing	0.5						
	Discussion of Risks and Benefits of Aspirin Use	Pass & Ongoing	0.5						
	Controlling High Blood Pressure Page 57	Pass & Ongoing	1						



Print	ennium Collaborative Care -	· Project 3.b.i
Flu Shots for Adults Ages 18 – 64	Pass & Ongoing	1
Health Literacy (QHL13, 14, and 16)	Pass & Ongoing	1
Medical Assistance with Smoking and Tobacco Use Cessation - Advised to Quit	Pass & Ongoing	0.3333333
Medical Assistance with Smoking and Tobacco Use Cessation - Discussed Cessation Medication	Pass & Ongoing	0.3333333
Medical Assistance with Smoking and Tobacco Use Cessation - Discussed Cessation Strategies	Pass & Ongoing	0.3333333
Prevention Quality Indicator # 13 (Angina without procedure) ±	Pass & Ongoing	1
Prevention Quality Indicator # 7 (HTN) ±	Pass & Ongoing	1
Total		7.00



Achievement Value (AV) Scorecard DY1, Q2 July 1, 2015 - September 30, 2015 Millennium Collaborative Care - Project 3.f.i

Project Snapshot									
Project Domain Clinical Improvement Projects (Domain 3)									
Project ID 3.f.i									
Project Title	Increase support programs for maternal and child health (including high risk pregnancies)								

Payment Snapshot								
Payment Available (DY1)	\$	2,387,590.35						
DY1 Payment Earned to Date	\$	1,432,554.21						
DY1 Payment Not Earned to Date	\$	-						
DY1 Funding Remaining	\$	955,036.14						
Funding Available for Distribution DY1Q2	\$	477,518.07						

	3.f.i Scoresheet									
Domain	Component	Review Status	AVs Available	Net AVs Awarded	Percentage AV	Domain Funding % (DY1)	Domain Funding % (DY1, Q2)	Payment Available (\$)	Net Payment Earned (\$)	
	Domain 1 Organizational	Complete	5.00	5.00	1/1/1900		10%			
Domain 1	Project Implementation Speed	N/A	0.00	0.00	1/0/1900	0%		238,759	238,759	
	Patient Engagement Speed	ent Engagement Speed Complete 1.00 1.00 1/1/1900								
	Domain 1 Subtotal		6.00	6.00	1/1/1900	0%	10%	238,759	238,759	
Domain 3	Domain 3 Pay for Reporting (P4R)	Complete	7.00	7.00	1/1/1900	0%	10%	238,759	238,759	
Domain 5	Domain 3 Pay for Performance	N/A	N/A	N/A	N/A	0%	0%	-	-	
	Domain 3 Subtotal			7.00	1/1/1900	0%	10%	238,759	238,759	
	Total Complete			13.00	1/1/1900	0%	20%	477,518	477,518	

Total Project 3.f.i AVs Awarded: 13 out of 13

	Domain 1 Project Milestones - Project 3.f.i											
AV Driving	Project Requirement and Metric/Deliverable	Required Due Date	Committed Due Date	Milestone Status	Reviewer Status	AVs Awarded						
	Module 1 - Major risks to implementation and mitigation strategies	Ongoing	N/A	In Process	Pass & Ongoing	N/A						
	Module 2 - Project Implementation Speed	Ongoing	N/A	Please Select	Pass & Ongoing	N/A						
				20.000								



	Module 3 - Patient Engagement Speed	Ongoing	N/A	In Process	Pass & Ongoing	1	
	Total						

		Domain 1 Project Prescribed Mileston	es - Project 3	.f.i Models 1,	2 and 3		
		✓ 3.f.i Model 1 ✓ 3.f.i	Model 2	✓ 3.f.i Model 3			
Model	AV Driving	Project Requirement and Metric/Deliverable	Required Due Date	Committed Due Date	Milestone Status	Reviewer Status	AVs Awarded
		Implement an evidence-based home visitation model, such as the Nurse Family Partnership, for pregnant high- risk mothers including high-risk first time mothers.	3/31/2020	3/31/2020	On Hold	Pass & Ongoing	N/A
		2. Develop a referral system for early identification of women who are or may be at high-risk.	3/31/2017	3/31/2020	On Hold	Pass & Ongoing	N/A
3.f.i Model 1							
J.I.I WOUCH I		3. Establish a quality oversight committee of OB/GYN and primary care providers to monitor quality outcomes and implement new or change activities as appropriate.	3/31/2017	3/31/2020	On Hold	Pass & Ongoing	N/A
		4. Use EHRs or other IT platforms to track all patients engaged in this project.	3/31/2017	3/31/2020	On Hold	Pass & Ongoing	N/A
	•	5. Identify and engage a regional medical center with expertise in management of high-risk pregnancies and infants (must have Level 3 NICU services or Regional Perinatal Center).	3/31/2020	3/31/2020	On Hold	Pass & Ongoing	N/A

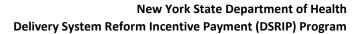


Print						
	6. Develop a multidisciplinary team of experts with clinical and social support expertise who will co-manage care of the high-risk mother and infant with local community obstetricians and pediatric providers.	3/31/2017	3/31/2020	On Hold	Pass & Ongoing	N/A
	7. Develop service MOUs between multidisciplinary team and OB/GYN providers.	3/31/2020	3/31/2020	On Hold	Pass & Ongoing	N/A
	8. Utilize best evidence care guidelines for management of high risk pregnancies and newborns and implement uniform clinical protocols based upon evidence-based guidelines.	3/31/2017	3/31/2020	On Hold	Pass & Ongoing	N/A
	9. Ensure that all PPS safety net providers are actively sharing EHR systems or other IT platforms with local health information exchange/RHIO/SHIN-NY and sharing health information among clinical partners, including direct exchange (secure messaging), alerts and patient record look up, by the end of DY 3.	3/31/2018	3/31/2020	On Hold	Pass & Ongoing	N/A
	10. Ensure that EHR systems or other IT platforms used by participating safety net providers meet Meaningful Use and PCMH Level 3 standards and/or APCM by the end of Demonstration Year 3.	3/31/2018	3/31/2020	On Hold	Pass & Ongoing	N/A
	11. Use EHRs or other IT platforms to track all patients engaged in this project.	3/31/2017	3/31/2020	On Hold	Pass & Ongoing	N/A
	the model of the Maternal and Infant Community Health Collaboratives (MICHC) program: access NYSDOH-funded CHW Page 6	3/31/2020	3/31/2017	In Process	Pass & Ongoing	N/A
		6. Develop a multidisciplinary team of experts with clinical and social support expertise who will co-manage care of the high-risk mother and infant with local community obstetricians and pediatric providers. 7. Develop service MOUs between multidisciplinary team and OB/GYN providers. 8. Utilize best evidence care guidelines for management of high risk pregnancies and newborns and implement uniform clinical protocols based upon evidence-based guidelines. 9. Ensure that all PPS safety net providers are actively sharing EHR systems or other IT platforms with local health information exchange/RHIO/SHIN-NY and sharing health information among clinical partners, including direct exchange (secure messaging), alerts and patient record look up, by the end of DY 3. 10. Ensure that EHR systems or other IT platforms used by participating safety net providers meet Meaningful Use and PCMH Level 3 standards and/or APCM by the end of Demonstration Year 3. 11. Use EHRs or other IT platforms to track all patients engaged in this project.	6. Develop a multidisciplinary team of experts with clinical and social support expertise who will co-manage care of the high-risk mother and infant with local community obstetricians and pediatric providers. 7. Develop service MOUs between multidisciplinary team and OB/GYN providers. 8. Utilize best evidence care guidelines for management of high risk pregnancies and newborns and implement uniform clinical protocols based upon evidence-based guidelines. 9. Ensure that all PPS safety net providers are actively sharing EHR systems or other IT platforms with local health information exchange/RHIO/SHIN-NY and sharing health information among clinical partners, including direct exchange (secure messaging), alerts and patient record look up, by the end of DY 3. 10. Ensure that EHR systems or other IT platforms used by participating safety net providers meet Meaningful Use and PCMH Level 3 standards and/or APCM by the end of Demonstration Year 3. 11. Use EHRs or other IT platforms to track all patients engaged in this project. 3/31/2017	6. Develop a multidisciplinary team of experts with clinical and social support expertise who will co-manage care of the high-risk mother and infant with local community obstetricians and pediatric providers. 7. Develop service MOUs between multidisciplinary team and OB/GYN providers. 8. Utilize best evidence care guidelines for management of high risk pregnancies and newborns and implement uniform clinical protocols based upon evidence-based guidelines. 9. Ensure that all PPS safety net providers are actively sharing EHR systems or other IT platforms with local health information exchange/RHIO/SHIN-NY and sharing health information among clinical partners, including direct exchange (secure messaging), alerts and patient record look up, by the end of DY 3. 10. Ensure that EHR systems or other IT platforms used by participating safety net providers meet Meaningful Use and PCMH Level 3 standards and/or APCM by the end of Demonstration Year 3. 11. Use EHRs or other IT platforms to track all patients engaged in this project. 12. Develop a community nearth worker (CHW) program on the model of the Maternal and Infant Community Health 3/31/2020 3/31/2017	6. Develop a multidisciplinary team of experts with clinical and social support expertise who will co-manage care of the high-risk mother and infant with local community obstetricians and pediatric providers. 7. Develop service MOUs between multidisciplinary team and OB/GYN providers. 8. Utilize best evidence care guidelines for management of high risk pregnancies and newborns and implement uniform clinical protocols based upon evidence-based guidelines. 9. Ensure that all PPS safety net providers are actively sharing EHR systems or other IT platforms with local health information exchange/RHIO/SHIN-NY and sharing health information among clinical partners, including direct exchange (secure messaging), alerts and patient record look up, by the end of DY 3. 10. Ensure that EHR systems or other IT platforms used by participating safety net providers meet Meaningful Use and PCMH Level 3 standards and/or APCM by the end of Demonstration Year 3. 11. Use EHRs or other IT platforms to track all patients engaged in this project. 3/31/2017 3/31/2020 On Hold 11. Use EHRs or other IT platforms to track all patients engaged in this project.	6. Develop a multidisciplinary team of experts with clinical and social support expertise who will co-manage care of the high-risk mother and infant with local community obstetricians and pediatric providers. 7. Develop service MOUs between multidisciplinary team and OB/GYN providers. 8. Utilize best evidence care guidelines for management of high risk pregnancies and newborns and implement uniform clinical protocols based upon evidence-based guidelines. 9. Ensure that all PPS safety net providers are actively sharing EHR systems or other IT platforms with local health information exchange/RHIO/SHIN-Y and sharing health information among clinical partners, including direct exchange (secure messaging), alerts and patient record look up, by the end of DY 3. 10. Ensure that EHR systems or other IT platforms used by participating safety net providers meet Meaningful Use and PCMH Level 3 standards and/or APCM by the end of Demonstration Year 3. 11. Use EHRs or other IT platforms to track all patients engaged in this project. 12. Develop a commontry nearty worker (CHW) program on the model of the Maternal and Infant Community Health 3/31/2020 In Process Pass & Ongoing



	Print Print								
		13. Employ a Community Health Worker Coordinator responsible for supervision of 4 – 6 community health workers. Duties and qualifications are per NYS DOH criteria.	3/31/2020	3/31/2017	In Process	Pass & Ongoing	N/A		
		Workers who meet criteria such as cultural competence,	3/31/2017	3/31/2017	In Process	Pass & Ongoing	N/A		
3.f.i Model 3			ı						
		15. Establish protocols for deployment of CHW.	3/31/2017	3/31/2017	In Process	Pass & Ongoing	N/A		
		16. Coordinate with the Medicaid Managed Care organizations serving the target population.	3/31/2020	3/31/2017	In Process	Pass & Ongoing	N/A		
		17. Use EHRs or other IT platforms to track all patients engaged in this project.	3/31/2017	3/31/2017	In Process	Pass & Ongoing	N/A		
		Total					0		

	Domain 3 Pay for Performance and Pay for Reporting - Project 3.f.i (all Milestones are P4R in DY1)							
AV Driving	Measure	Reviewer Status	AVs Awarded					
	Childhood Immunization Status (Combination 3 – 4313314)	Pass & Ongoing	1					
	Early Elective Deliveries ±	Pass & Ongoing	1					
	Page 62							





Print

Frequency of Ongoing Prenatal Care (81% or more)	Pass & Ongoing	1
Lead Screening in Children	Pass & Ongoing	1
Prenatal and Postpartum Care - Postpartum Visits	Pass & Ongoing	0.5
Prenatal and Postpartum Care - Timeliness of Prenatal Care	Pass & Ongoing	0.5
Prevention Quality Indicator # 9 Low Birth Weight ±	Pass & Ongoing	1
Well Care Visits in the first 15 months (5 or more Visits)	Pass & Ongoing	1
Total		7



Achievement Value (AV) Scorecard DY1, Q2 July 1, 2015 - September 30, 2015 Millennium Collaborative Care - Project 4.a.i

Project Snapshot								
Project Domain Domain 4: Population-wide Projects: New York's								
Project ID	4.a.i							
Project Title	Promote mental, emotional and behavioral (MEB) well-being in communities							

Payment Snapshot						
Payment Available (DY1)	\$	1,492,243.97				
DY1 Payment Earned to Date	\$	895,346.38				
DY1 Payment Not Earned to Date	\$	-				
DY1 Funding Remaining	\$	596,897.59				
Funding Available for Distribution DY1Q2	\$	298,448.79				

	4.a.i Scoresheet										
Domain	Component	Review Status	AVs Available	Net AVs Awarded	Percentage AV	Domain Funding % (DY1)	Domain Funding % (DY1, Q2)	Payment Available (\$)	Net Payment Earned (\$)		
	Domain 1 Organizational	Complete	5.00	5.00	100%	80%					
Domain 1	Project Implementation Speed	N/A	0.00	0.00	0%		10%	149,224	149,224		
	Patient Engagement Speed	N/A	0.00	0.00	0%						
	Domain 1 Subtotal		5.00	5.00	100%	80%	10%	149,224	149,224		
Domain 4	Domain 4 Pay for Reporting (P4R)	Complete	11.00	11.00	100%	20%	10%	149,224	149,224		
Domain 4	Domain 4 Pay for Performance (P4P N/A		N/A	N/A	N/A	0%	0%	-	-		
	Domain 4 Subtotal			11.00	100%	20%	10%	149,224	149,224		
	Total Complete			16.00	100%	100%	20%	298,449	298,449		

Total Project 4.a.i AVs Awarded: 16 out of 16

	Domain 4 Pay for Performance and Pay for Reporting - Project 4.a.i (all Milestones are P4R in DY1)								
AV Driving	Measure	Reviewer Status	AVs Awarded						
	Age-adjusted preventable hospitalizations rate per 10,000 - Aged 18+ years – Ratio of Hispanics to White non- Hispanics	Pass & Ongoing	1						
	Age-adjusted suicide death rate per 100,000	Pass & Ongoing	1						



Print		
Percentage of adults with health insurance - Aged 18- 64 years	Pass & Ongoing	1
Percentage of premature death (before age 65 years)	Pass & Ongoing	1
Percentage of premature death (before age 65 years) – Ratio of Black non-Hispanics to White non-Hispanics	Pass & Ongoing	1
Percentage of premature death (before age 65 years) – Ratio of Hispanics to White non-Hispanics	Pass & Ongoing	1
Age-adjusted percentage of adult binge drinking during the past month	Pass & Ongoing	1
Age-adjusted percentage of adults who have a regular health care provider - Aged 18+ years	Pass & Ongoing	1
Age-adjusted percentage of adults with poor mental health for 14 or more days in the last month	Pass & Ongoing	1
Age-adjusted preventable hospitalizations rate per 10,000 - Aged 18+ years	Pass & Ongoing	1
Age-adjusted preventable hospitalizations rate per 10,000 - Aged 18+ years – Ratio of Black non-Hispanics to White non-Hispanics	Pass & Ongoing	1
TotalPage 65		11.00



Achievement Value (AV) Scorecard DY1, Q2 July 1, 2015 - September 30, 2015 Millennium Collaborative Care - Project 4.d.i

Project Snapshot							
Project Domain Domain 4: Population-wide Projects: New York's							
Project ID 4.d.i							
Project Title	Reduce Premature Births						

Payment Snapshot					
Payment Available (DY1)	\$	1,790,692.76			
DY1 Payment Earned to Date	\$	1,074,415.66			
DY1 Payment Not Earned to Date	\$	-			
DY1 Funding Remaining	\$	716,277.10			
Funding Available for Distribution DY1Q2	\$	358,138.55			

	4.d.i Scoresheet										
Domain	Component	Review Status	AVs Available	Net AVs Awarded	Percentage AV	Domain Funding % (DY1)	Domain Funding % (DY1, Q2)	Payment Available (\$)	Net Payment Earned (\$)		
	Domain 1 Organizational	Complete	5.00	5.00	100%	80%					
Domain 1	Project Implementation Speed	N/A	0.00	0.00	0%		10%	179,069	179,069		
	Patient Engagement Speed	N/A	0.00	0.00	0%						
	Domain 1 Subtotal		5.00	5.00	100%	80%	10%	179,069	179,069		
Domain 4	Domain 4 Pay for Reporting (P4R)	Complete	27.00	27.00	100%	20%	10%	179,069	179,069		
Domain 4	Domain 4 Pay for Performance (P4P	N/A	N/A	N/A	N/A	0%	0%	-	-		
	Domain 4 Subtotal			27.00	100%	20%	10%	179,069	179,069		
	Total	Complete	32.00	32.00	100%	100%	20%	358,139	358,139		

Total Project 4.d.i AVs Awarded: 32 out of 32

	Domain 4 Pay for Performance and Pay for Reporting - Project 4.d.i (all Milestones are P4R in DY1)								
AV Driving	Measure	Reviewer Status	AVs Awarded						
	Adolescent pregnancy rate per 1,000 females - Aged 15- 17 years	Pass & Ongoing	1						
	Adolescent pregnancy rate per 1,000 females - Aged 15- 17 years – Ratio of Black non-Hispanics to White nonHispanics	Pass & Ongoing	1						



	·		
	Adolescent pregnancy rate per 1,000 females - Aged 15- 17 years—Ratio of Hispanics to White non-Hispanics	Pass & Ongoing	1
	Age-adjusted percentage of adults who have a regular health care provider - Aged 18+ years	Pass & Ongoing	1
	Age-adjusted preventable hospitalizations rate per 10,000 - Aged 18+ years	Pass & Ongoing	1
	Age-adjusted preventable hospitalizations rate per 10,000 - Aged 18+ years – Ratio of Black non-Hispanics to White non-Hispanics	Pass & Ongoing	1
	Age-adjusted preventable hospitalizations rate per 10,000 - Aged 18+ years – Ratio of Hispanics to White non- Hispanics	Pass & Ongoing	1
	Maternal mortality rate per 100,000 births	Pass & Ongoing	1
	Percentage of adults with health insurance - Aged 18- 64 years	Pass & Ongoing	1
	Percentage of children with any kind of health insurance - Aged under 19 years	Pass & Ongoing	1
	Percentage of infants exclusively breastfed in the hospital	Pass & Ongoing	1



	Trinc		
	Percentage of infants exclusively breastfed in the hospital – Ratio of Black nonHispanics to White nonHispanics	Pass & Ongoing	1
	Percentage of infants exclusively breastfed in the hospital – Ratio of Hispanics to White non-Hispanics	Pass & Ongoing	1
	Percentage of infants exclusively breastfed in the hospital – Ratio of Medicaid births to non-Medicaid births	Pass & Ongoing	1
	Percentage of live births that occur within 24 months of a previous pregnancy	Pass & Ongoing	1
	Percentage of premature death (before age 65 years)	Pass & Ongoing	1
	Percentage of premature death (before age 65 years) – Ratio of Black non-Hispanics to White non-Hispanics	Pass & Ongoing	1
	Percentage of premature death (before age 65 years) – Ratio of Hispanics to White non-Hispanics	Pass & Ongoing	1
	Percentage of preterm births	Pass & Ongoing	1
	Percentage of preterm births – Ratio of Black nonHispanics to White nonHispanics	Pass & Ongoing	1





Total			
	Percentage of women with health coverage - Aged 18-64 years	Pass & Ongoing	1
	Percentage of unintended pregnancy among live births—Ratio of Medicaid births to non-Medicaid births	Pass & Ongoing	1
	Percentage of unintended pregnancy among live births—Ratio of Hispanics to White non-Hispanics	Pass & Ongoing	1
	Percentage of unintended pregnancy among live births – Ratio of Black nonHispanics to White nonHispanics	Pass & Ongoing	1
	Percentage of unintended pregnancy among live births	Pass & Ongoing	1
	Percentage of preterm births – Ratio of Medicaid births to non-Medicaid births	Pass & Ongoing	1
		33333	_
	Percentage of preterm births – Ratio of Hispanics to White non-Hispanics	Pass & Ongoing	1