



Print Summary

Print All

Achievement Value (AV) Scorecard Montefiore Medical Center

PPS Information						
Quarter	DY1, Q3 October 1, 2015 - December 31, 2015					
PPS	Montefiore Medical Center					
PPS Number	19					

	Achiev	ement Value (AV) Scorecard	Summary				
		AV [Data			Payme	ent Data	
Project Link (click on the purple link below to access each individual project report)	AVs Available	AVs Awarded	AV Adjustment	Net AVs Awarded	Payment Available	Payment Earned	High Performance Funds	Total Payment Earned
Domain I - Organizational (All Projects)	5.00	5.00	0.00	5.00	Organizat	Organizational funds are embedded wi project's payment		
2.a.i	20.00	20.00	0.00	20.00	\$ -	\$ -	\$ -	\$ -
2.a.iii	21.00	20.00	0.00	20.00	\$ -	\$ -	\$ -	\$ -
2.a.iv	21.00	20.00	0.00	20.00	\$ -	\$ -	\$ -	\$ -
2.b.iii	21.00	20.00	0.00	20.00	\$ -	\$ -	\$ -	\$ -
3.a.i	16.00	15.00	0.00	15.00	\$ -	\$ -	\$ -	\$ -
3.a.ii	16.00	15.00	0.00	15.00	\$ -	\$ -	\$ -	\$ -
3.b.i	13.00	13.00	0.00	13.00	\$ -	\$ -	\$ -	\$ -
3.d.iii	10.00	9.00	0.00	9.00	\$ -	\$ -	\$ -	\$ -
4.b.i	14.00	14.00	0.00	14.00	\$ -	\$ -	\$ -	\$ -
4.b.ii	21.00	21.00	0.00	21.00	\$ -	\$ -	\$ -	\$ -
AV Adjustments (Column F)								
Total	173.00	167.00 _{p;}	age 1 0.00	167.00	\$ -	\$ -	\$ -	\$



Print Summary

Print All

New York State Department of Health Delivery System Reform Incentive Payment (DSRIP) Program

Achievement Value (AV) Scorecard Montefiore Medical Center



Print

Achievement Value (AV) Scorecard DY1, Q3 October 1, 2015 - December 31, 2015

Montefiore Medical Center - Domain 1 Organizational AVs

Do	main I Organizati	onal Scoresheet				
Domain I Organizational	Review Status	AVs Available	AVs Awarded	Adjustments	Net AVs	AV
Workforce Strategy	Complete	1.00	1.00	0.00	1.00	100%
Section 01 - Budget	Complete	1.00	1.00	0.00	1.00	100%
Section 02 - Governance	Complete	1.00	1.00	0.00	1.00	100%
Section 03 - Financial Sustainability	Complete	1.00	1.00	0.00	1.00	100%
Section 04 - Cultural Competency & Health Literacy	Complete	1.00	1.00	0.00	1.00	100%
Section 05 - IT Systems and Processes	Complete	N/A	N/A	N/A	N/A	N/A
Section 06 - Performance Reporting	Complete	N/A	N/A	N/A	N/A	N/A
Section 07 - Practitioner Engagement	Complete	N/A	N/A	N/A	N/A	N/A
Section 08 - Population Health Management	Complete	N/A	N/A	N/A	N/A	N/A
Section 09 - Clinical Integration	Complete	N/A	N/A	N/A	N/A	N/A
Section 10 - General Project Reporting	Complete	N/A	N/A	N/A	N/A	N/A
Total	Complete	5.00	5.00	0.00	5.00	100%

Net Organizational AVs Awarded: 5 out of 5

Hide Reviewer Comments

	Workforce Strategy									
Process Measure	AV Driving	Milestone	Required Due Date	Committed Due Date	Milestone Status	Reviewer Status	AV Awarde			
Workforce Strategy										
Budget Updates				:						
		Define target workforce state (in line with DSRIP program's goals)	N/A Page	3/31/2016	In Process	Pass & Ongoing				

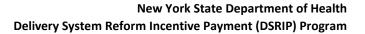


	Prin ⁻					nearear center Bonnam I orge
		Create a workforce transition roadmap for achieving defined target workforce	N/A	9/30/2016	In Process	Pass & Ongoing
- Additional Workforce Strategy		3. Perform detailed gap analysis between current state assessment of workforce and projected future state	N/A	12/31/2016	Not Started	Pass & Ongoing
udget pdates						
(non AV- driving)		4. Produce a compensation and benefit analysis, covering impacts on both retrained and redeployed staff, as well as new hires, particularly focusing on full and partial placements	N/A	6/30/2016	In Process	Pass & Ongoing
		5. Develop training strategy	N/A	9/30/2016	In Process	Pass & Ongoing
		Major Risks to Implementation & Risk Mitigation Strategies	N/A	N/A	In Process	Pass & Ongoing
		Major Dependencies on Organizational Workstreams	N/A	N/A	In Process	Pass & Ongoing
Additional Workforce		Roles and Responsibilities	N/A	N/A	In Process	Pass & Ongoing
Strategy Fopic Areas		Key Stakeholders	N/A Page	N/A	In Process	Pass & Ongoing



Print				Montefiore I	Medical Center - Domain 1 Orgo
	IT Expectations	N/A	N/A	In Process	Pass & Ongoing
	Progress Reporting	N/A	N/A	In Process	Pass & Ongoing
		Total			

			Section 01 -	Budget			
Process Measure	AV Driving	Milestone	Required Due Date	Committed Due Date	Milestone Status	Reviewer Status	AV Awarded
		Module 1.1 - PPS Budget Report (Baseline)	Ongoing	3/31/2016	Completed	Pass & Complete	
		Module 1.2 - PPS Budget Report (Quarterly	Ongoing	N/A	In Process	Pass & Ongoing	
Quarterly Project							
Reports, Project		Module 1.3 - PPS Flow of Funds (Baseline)	Ongoing	N/A	Completed	Pass & Complete	1
Budget and Flow of							
Funds		Module 1.4 - PPS Flow of Funds (Quarterly)	Ongoing	N/A	In Process	Pass & Ongoing	
		Quarterly Progress Reports	N/A	N/A	In Process	Pass & Ongoing	
			Page	5			





Print

Achievement Value (AV) Scorecard DY1, Q3 October 1, 2015 - December 31, 2015 Montefiore Medical Center - Domain 1 Organizational AVs

Total 1

			Section 02 - G	overnance			
Process Measure	AV Driving	Milestone	Required Due Date	Committed Due Date	Milestone Status	Reviewer Status	AV Awarded
		1. Finalize governance structure and subcommittee structure	9/30/2015	9/30/2015	Completed	Pass & Complete	
Governance Structure Updates		Establish a clinical governance structure, including clinical quality committees for each DSRIP project	12/31/2015	12/31/2015	Completed	Pass & Complete	
							1
		3. Finalize bylaws and policies or Committee Guidelines where applicable	9/30/2015	9/30/2015	Completed	Pass & Complete	
Governance Process		Establish governance structure reporting and monitoring processes	12/31/2015	12/31/2015	Completed	Pass & Complete	
Update							
		5. Finalize community engagement plan, including communications with the public and non-provider organizations (e.g. schools, churches, homeless services,	N/A	3/31/2016	In Process	Pass & Ongoing	
		6. Finalize partnership agreements or contracts with CBOs	N/A	3/31/2020	In Process	Pass & Ongoing	
Additional							
Governance Milestones (non AV-		7. Finalize agency coordination plan aimed at engaging appropriate public sector agencies at state and local levels (e.g. local departments of health and	N/A Page	6/30/2016	In Process	Pass & Ongoing	N/A



)	Print				-	_	
urivirigj							
		8. Finalize workforce communication and engagement plan	N/A	3/31/2020	In Process	Pass & Ongoing	
		9. Inclusion of CBOs in PPS Implementation	N/A	3/31/2020	On Hold	Pass & Ongoing	
		Major Risks to Implementation & Risk Mitigation Strategies	N/A	N/A	In Process	Pass & Ongoing	
		Major Dependencies on Organizational Workstreams	N/A	N/A	In Process	Pass & Ongoing	
		Roles and Responsibilities	N/A	N/A	In Process	Pass & Ongoing	
Additional Governance Topic Areas		Key Stakeholders	N/A	N/A	In Process	Pass & Ongoing	N/A
		IT Expectations	N/A	N/A	In Process	Pass & Ongoing	
		Progress Reporting	N/A	N/A	In Process	Pass & Ongoing	
			Total				1



Print

		Sec	tion 03 - Financi	al Sustainability			
Process Measure	AV Driving	Milestone	Required Due Date	Committed Due Date	Milestone Status	Reviewer Status	AV Av
		1. Finalize PPS finance structure, including reporting structure	12/31/2015	12/31/2015	Completed	Pass & Complete	
Financial Stability		2. Perform network financial health current state assessment and develop financial sustainability strategy to address key issues.	3/31/2016	3/31/2016	In Process	Pass & Ongoing	
Update							
		3. Finalize Compliance Plan consistent with New York State Social Services Law 363-d	12/31/2015	12/31/2015	Completed	Pass & Complete	
							1
PPS Transition		4. Develop detailed baseline assessment of revenue linked to value-based payment, preferred compensation modalities for different provider-types	9/30/2016	3/31/2016	In Process	Pass & Ongoing	
to Value							
Based Payment System		5. Finalize a plan towards achieving 90% value-based payments across network by year 5 of the waiver at the latest	3/31/2017	12/31/2016	In Process	Pass & Ongoing	
		6. Put in place Level 1 VBP arrangement for PCMH/APC care and one other care bundle or subpopulation	3/31/2018	3/31/2020	On Hold	Pass & Ongoing	
Additional							



	Print				wontejiore i	vieultai tentei - Domain 1 Orgi	IIIIZULIOIIUI AVS
PPS Transition to Value Based		7. Contract 50% of care-costs through Level 1 VBPs, and ≥ 30% of these costs through Level 2 VBPs or higher	3/31/2019	3/31/2020	On Hold	Pass & Ongoing	N/A
Payment System	•	8. ≥90% of total MCO-PPS payments (in terms of total dollars) captured in at least Level 1 VBPs, and ≥ 70% of total costs	3/31/2020	3/31/2020	On Hold	Pass & Ongoing	
		Major Risks to Implementation & Risk Mitigation Strategies	N/A	N/A	In Process	Pass & Ongoing	
		Major Dependencies on Organizational Workstreams	N/A	N/A	In Process	Pass & Ongoing	
		Roles and Responsibilities	N/A	N/A	In Process	Pass & Ongoing	
Additional Financial Stability Topic Areas		Key Stakeholders	N/A	N/A	In Process	Pass & Ongoing	N/A
		IT Expectations	N/A	N/A	In Process	Pass & Ongoing	
		The Expectations	IVA	19/4	iii i i i i i i i i i i i i i i i i i i	1 ass & ongoing	
		Progress Reporting	N/A	N/A	In Process	Pass & Ongoing	
			Total				1



Print

		Section 04	- Cultural Compe	tency & Health I	iteracy		
Process Measure	AV Driving	Milestone	Required Due Date	Committed Due Date	Milestone Status	Reviewer Status	AV Awarded
		Finalize cultural competency / health literacy strategy.	12/31/2015	12/31/2015	Completed	Pass & Complete	
Cultural							
Competency /Health Literacy		2. Develop a training strategy focused on addressing the drivers of health disparities (beyond the availability of language-appropriate material).	6/30/2016	3/31/2020	On Hold	Pass & Ongoing	1
		Major Risks to Implementation & Risk Mitigation Strategies	N/A	N/A	In Process	Pass & Ongoing	
		Major Dependencies on Organizational Workstreams	N/A	N/A	In Process	Pass & Ongoing	
							-
Additional		Roles and Responsibilities	N/A	N/A	In Process	Pass & Ongoing	
Cultural Competency							N/A
/Health Literacy		Key Stakeholders	N/A	N/A	In Process	Pass & Ongoing	N/A
Topic Areas							
		IT Expectations	N/A	N/A	In Process	Pass & Ongoing	
		Progress Reporting	N/A	N/A	In Process	Pass & Ongoing	
Topic Areas							



Save & Return

Print

Achievement Value (AV) Scorecard DY1, Q3 October 1, 2015 - December 31, 2015

Montefiore Medical Center - Domain 1 Organizational AVs

Total 1

Section 05 - IT Systems and Processes								
Process Measure	AV Driving	Milestone	Required Due Date	Committed Due Date	Milestone Status	Reviewer Status	AV Awarded	
IT Systems and Processes		1. Perform current state assessment of IT capabilities across network, identifying any critical gaps, including readiness for data sharing and the implementation of interoperable IT platform(s).	N/A	6/30/2016	In Process	Pass & Ongoing		
		Develop an IT Change Management Strategy.	N/A	6/30/2016	On Hold	Pass & Ongoing		
		3. Develop roadmap to achieving clinical data sharing and interoperable systems across PPS network	N/A	9/30/2016	In Process	Pass & Ongoing	N/A	
		Develop a specific plan for engaging attributed members in Qualifying Entities	N/A	3/31/2016	In Process	Pass & Ongoing		
		5. Develop a data security and confidentiality plan.	6/30/2016	6/30/2016	In Process	Pass & Ongoing		
		Major Risks to Implementation & Risk Mitigation Strategies	N/A	N/A	In Process	Pass & Ongoing		



	Print								
		Major Dependencies on Organizational Workstreams	N/A	N/A	In Process	Pass & Ongoing			
Additional									
IT Systems		Roles and Responsibilities	N/A	N/A	In Process	Pass & Ongoing	N/A		
Processes Topic Areas							N/A		
Topic Areas		Key Stakeholders	N/A	N/A	In Process	Pass & Ongoing			
		Progress Reporting	N/A	N/A	In Process	Pass & Ongoing			
	Total								

		Sec	tion 06 - Perform	nance Reporting				
Process Measure	AV Driving	Milestone	Required Due Date	Committed Due Date	Milestone Status	Reviewer Status	AV Awarded	
		Establish reporting structure for PPS-wide performance reporting and communication.	N/A	3/31/2016	In Process	Pass & Ongoing	N/A	
Performanc								
e Reporting		2. Develop training program for organizations and individuals throughout the network, focused on clinical quality and performance reporting.	N/A	6/30/2016	In Process	Pass & Ongoing	N/A	
		Major Risks to Implementation & Risk Mitigation Strategies	N/A	N/A	In Process	Pass & Ongoing		
			Page 1	12				

Pass & Ongoing

Pass & Ongoing



IT Expectations

Progress Reporting

Save & Return

Achievement Value (AV) Scorecard DY1, Q3 October 1, 2015 - December 31, 2015 Montefiore Medical Center - Domain 1 Organizational AVs

/	FIIII						
		Major Dependencies on Organizational Workstreams	N/A	N/A	In Process	Pass & Ongoing	
		Roles and Responsibilities	N/A	N/A	In Process	Pass & Ongoing	
Additional Performanc							
e Reporting Topic Areas		Key Stakeholders	N/A	N/A	In Process	Pass & Ongoing	

N/A

N/A

N/A

N/A

Total 0

In Process

In Process

		Sec	tion 07 - Practitio	ner Engagement	t				
Process Measure	AV Driving	Milestone	Required Due Date	Committed Due Date	Milestone Status	Reviewer Status	AV Awarded		
		1. Develop Practitioners communication and engagement plan.	N/A	6/30/2016	In Process	Pass & Ongoing			
Practitioner Engagement		2. Develop training / education plan targeting practioners and other professional groups, designed to educate them about the DSRIP program and your PPS-specific quality improvement agenda.	N/A	12/31/2016	In Process	Pass & Ongoing	N/A		
			Page :	13					



Print

		Major Risks to Implementation & Risk Mitigation Strategies	N/A	N/A	In Process	Pass & Ongoing					
		Major Dependencies on Organizational Workstreams	N/A	N/A	In Process	Pass & Ongoing					
		Roles and Responsibilities	N/A	N/A	In Process	Pass & Ongoing					
Additional Practitioner							N/A				
Engagement Topic Areas		Key Stakeholders	N/A	N/A	In Process	Pass & Ongoing					
		IT Expectations	N/A	N/A	In Process	Pass & Ongoing					
		Progress Reporting	N/A	N/A	In Process	Pass & Ongoing					
			Total				0				

Section 08 - Population Health Management									
Process Measure	AV Driving	Milestone	Required Due Date	Committed Due Date	Milestone Status	Reviewer Status	AV Awarded		
		Develop population health management roadmap.	N/A	6/30/2016	In Process	Pass & Ongoing	N/A		
Population									
Health		2. Finalize PPS-wide bed reduction plan.	N/A	3/31/2020	In Process	Pass & Ongoing	N/A		



	Print										
							IN/A				
		Major Risks to Implementation & Risk Mitigation Strategies	N/A	N/A	In Process	Pass & Ongoing					
		Major Dependencies on Organizational Workstreams	N/A	N/A	In Process	Pass & Ongoing					
		Roles and Responsibilities	N/A	N/A	In Process	Pass & Ongoing	N/A				
Additional Population											
lealth Topic reas		Key Stakeholders	N/A	N/A	In Process	Pass & Ongoing					
		IT Expectations	N/A	N/A	In Process	Pass & Ongoing					
		Progress Reporting	N/A	N/A	In Process	Pass & Ongoing					
			Total				0				

Section 09 - Clinical Integration										
Process Measure	AV Driving	Milestone	Required Due Date	Committed Due Date	Milestone Status	Reviewer Status	AV Awarded			
		Perform a clinical integration 'needs assessment'.	N/A	3/31/2016	In Process	Pass & Ongoing	N/A			
Clinical							N/A			



Save & Return Print

Integration		2. Develop a Clinical Integration strategy.	N/A	12/31/2016	In Process	Pass & Ongoing	N/A			
							IN/A			
		Major Risks to Implementation & Risk Mitigation Strategies	N/A	N/A	In Process	Pass & Ongoing				
		Major Dependencies on Organizational Workstreams	N/A	N/A	In Process	Pass & Ongoing				
		Roles and Responsibilities	N/A	N/A	In Process	Pass & Ongoing				
Additional Clinical										
Integration Topic Areas		Key Stakeholders	N/A	N/A	In Process	Pass & Ongoing	N/A			
		IT Expectations	N/A	N/A	In Process	Pass & Ongoing				
		Progress Reporting	N/A	N/A	In Process	Pass & Ongoing				
			Total				0			

New York State Department of Health Delivery System Reform Incentive Payment (DSRIP) Program

Save & Return

Print

AV Adjustment Scoresheet									
	AVs Per	Total	Total AVs	Total AVs Awarded		Adjusted	Net AVs Awarded		
Adjustment	justment Avs Per Project		Available	Net	Percentage	Aujusteu AVs	Net	Percentage AV	
	Project	Selected	Available	Awarded	AV	AVS	Awarded	reiteiltage Av	
Organizational Adjustments (applied to all projects)	5.00	10.00	50.00	50.00	100%	0.00	50.00	100%	
Project Adjustments (applied to one project only)	Various	10.00	123.00	117.00	95%	0.00	117.00	95%	
Total			173.00	167.00	97%	0.00	167.00	97%	

Hid	le Reviewer Comments	Organizational	Project Adjustments					
	No AV Adjustments							
	Please note that there are no AV adjustments for Montefiore Medical Center in DY1, Q3							

Print

Achievement Value (AV) Scorecard DY1, Q3 October 1, 2015 - December 31, 2015 Montefiore Medical Center - Project 2.a.i

Project Snapshot					
Project Domain System Transformation Projects (Domain 2)					
Project ID 2.a.i					
Project Title	Create an Integrated Delivery System focused on Evidence Based Medicine and Population Health Management				

Payment Snapshot				
Payment Available (DY1)	\$	2,887,893.11		
DY1 Initial Payment	\$	1,732,735.86		
DY1 Q2 Payment Earned	\$	577,578.62		
DY1 Payment Not Earned to Date	\$	(0.00)		
DY1 Funding Remaining	\$	577,578.62		
Funding Available for Distribution DY1Q3	\$	-		

		2.a.i Score	sheet										
Domain	Component	Review Status	AVs Available	Net AVs Awarded	Percentage AV	Domain Funding % (DY1)	Domain Funding % (DY1, Q3)	Payment Available (\$)	Net Payment Earned (\$)				
	Domain 1 Organizational	Complete	5.00	5.00	100%	80%							
Domain 1	Project Implementation Speed	N/A	0.00	0.00	0%		0%	-	-				
	Patient Engagement Speed	N/A	0.00	0.00	0%								
	Domain 1 Subtotal		5.00	5.00	100%	80%	0%	-	-				
Domain 2	Domain 2 Pay for Reporting (P4R)	Complete	15.00	15.00	100%	20%	0%	-	-				
Domain 2	Domain 2 Pay for Performance (P4P)	N/A	N/A	N/A	N/A	0%	0%	-	-				
Domain 2 Subtotal			15.00	15.00	100%	20%	0%	-	-				
	Total	Complete	20.00	20.00	100%	100%	0%	-	-				

Total Project 2.a.i AVs Awarded: 20 out of 20

Hide Reviewer Comments

	Domain 1 Project Milestones - Project 2.a.i						
AV Driving	Project Requirement and Metric/Deliverable	Required Due Date	Committed Due Date	Milestone Status	Reviewer Status	AVs Awarded	
	Module 1 - Major risks to implementation and mitigation strategies	Ongoing	N/A	In Process	Pass & Ongoing	N/A	
		:	:			•	
Total	Page 1	8				0.00	



Print

Domain 1 Project Prescribed Milestones - Project 2.a.i							
NV Driving	Project Requirement and Metric/Deliverable	Required Due Date	Committed Due Date	Milestone Status	Reviewer Status	AVs Awarde	
	1. All PPS providers must be included in the Integrated Delivery System. The IDS should include all medical, behavioral, post-acute, long-term care, and community-based service providers within the PPS network; additionally, the IDS structure must include payers and social service organizations, as necessary to support its strategy.	3/31/2018	3/31/2018	In Process	Pass & Ongoing	N/A	
	Utilize partnering HH and ACO population health management systems and capabilities to implement the PPS' strategy towards	3/31/2017	3/31/2017	In Process	Pass & Ongoing	N/A	
	evolving into an IDS.						
	3. Ensure patients receive appropriate health care and community support, including medical and behavioral health, post-acute care, long term care and public health services.	3/31/2017	3/31/2017	In Process	Pass & Ongoing	N/A	
	4. Ensure that all PPS safety net providers are actively sharing EHR systems with local health information exchange/RHIO/SHIN-NY and						
	sharing health information among clinical partners, including directed exchange (secure messaging), alerts and patient record look up, by the end of Demonstration Year (DY) 3.	3/31/2018	3/31/2018	In Process	Pass & Ongoing	N/A	
	Ensure that EHR systems used by participating safety net providers						
	meet Meaningful Use and PCMH Level 3 standards and/or APCM by the end of Demonstration Year 3.	3/31/2018	3/31/2018	In Process	Pass & Ongoing	N/A	
	Perform population health management by actively using EHRs and						
	other IT platforms, including use of targeted patient registries, for all participating safety net providers.	3/31/2018	3/31/2020	On Hold	Pass & Ongoing	N/A	



	Print			Мо	ontefiore Medical Center -	Project 2.a.i
	7. Achieve 2014 Level 3 PCMH primary care certification and/or meet state-determined criteria for Advanced Primary Care Models for all participating PCPs, expand access to primary care providers, and meet EHR Meaningful Use standards by the end of DY 3.	3/31/2018	3/31/2018	In Process	Pass & Ongoing	N/A
	Contract with Medicaid Managed Care Organizations and other					
	payers, as appropriate, as an integrated system and establish value-based payment arrangements.	3/31/2018	9/30/2018	On Hold	Pass & Ongoing	N/A
	9. Establish monthly meetings with Medicaid MCOs to discuss utilization trends, performance issues, and payment reform.	3/31/2017	3/1/2017	On Hold	Pass & Ongoing	N/A
	10. Re-enforce the transition towards value-based payment reform by aligning provider compensation to patient outcomes.	3/31/2018	9/30/2018	On Hold	Pass & Ongoing	N/A
	11. Engage patients in the integrated delivery system through outreach and navigation activities, leveraging community health workers, peers,	3/31/2018	9/30/2018	On Hold	Pass & Ongoing	N/A
	and culturally competent community-based organizations, as					
Total 0.						

	Domain 2 Pay for Performance and Pay for Reporting - Project 2.a.i (all Milestones are P4R in DY1)					
AV Driving	Measure	Reviewer Status	AVs Awarded			
	Adult Access to Preventive or Ambulatory Care - 20 to 44 years	Pass & Ongoing	0.3333333			
	Adult Access to Preventive or Ambulatory Care - 45 to 64 years	Pass & Ongoing	0.3333333			



Print

/	Fint		
	Adult Access to Preventive or Ambulatory Care - 65 and older	Pass & Ongoing	0.3333333
	CAHPS Measures - Care Coordination with provider up-to-date about care received from other providers	Pass & Ongoing	1
	Children's Access to Primary Care- 12 to 24 months	Pass & Ongoing	0.25
	Children's Access to Primary Care- 25 months to 6 years	Pass & Ongoing	0.25
	Children's Access to Primary Care- 7 to 11 years	Pass & Ongoing	0.25
	Children's Access to Primary Care- 12 to 19 years	Pass & Ongoing	0.25
	Getting Timely Appointments, Care and information (Q6, 8, 10, and 12)	Pass & Ongoing	0.5
	Helpful, Courteous, and Respectful Office Staff (Q24 and 25)	Pass & Ongoing	0.5
	H-CAHPS – Care Transition Metrics	Pass & Ongoing	1
	Medicaid Spending on ER and Inpatient Services ± Page 21	Pass & Ongoing	1



Print	Montefiore Medical Center -	Project 2.a.i
Medicaid spending on Primary Care and community based behavioral health care	Pass & Ongoing	1
PDI 90– Composite of all measures +/-	Pass & Ongoing	1
Percent of eligible providers with participating agreements with RHIOs, meeting Meaningful Use criteria and able to participate in bidirectional exchange	Pass & Ongoing	1
Percent of PCP meeting PCMH (NCQA) or Advance Primary Care (SHIP) standards	Pass & Ongoing	1
Percent of total Medicaid provider reimbursement received through sub-capitation or other forms of non-FFS reimbursement	Pass & Ongoing	1
Potentially Avoidable Emergency Room Visits	Pass & Ongoing	1
Potentially Avoidable Readmissions	Pass & Ongoing	1
PQI 90 – Composite of all measures +/-	Pass & Ongoing	1
Primary Care - Length of Relationship - Q3	Pass & Ongoing	0.5
Page 22		



New York State Department of Health Delivery System Reform Incentive Payment (DSRIP) Program

Save & Return Achievement Value (AV) Score Print		- December 31, 2015 Center - Project 2.a.i
Primary Care - Usual Source of Care - Q2	Pass & Ongo	oing 0.5
	·	
Total		15.00



Print

Achievement Value (AV) Scorecard DY1, Q3 October 1, 2015 - December 31, 2015 Montefiore Medical Center - Project 2.a.iii

	Project Snapshot				
Project Domain System Transformation Projects (Domain 2)					
Project ID	2.a.iii				
Project Title	Health Home At-Risk Intervention Program: Proactive management of higher risk patients not currently eligible for Health Homes through access to high quality primary care and support services				

Payment Snapshot					
Payment Available (DY1)	\$	2,465,679.88			
DY1 Initial Payment	\$	1,479,407.93			
DY1 Q2 Payment Earned	\$	452,041.31			
DY1 Payment Not Earned to Date	\$	41,094.66			
DY1 Funding Remaining	\$	493,135.98			
Funding Available for Distribution DY1Q3	\$	-			

	2.a.iii Scoresheet										
Domain	Component	Review Status	AVs Available	Net AVs Awarded	Percentage AV	Domain Funding % (DY1)	Domain Funding % (DY1, Q3)	Payment Available (\$)	Net Payment Earned (\$)		
	Domain 1 Organizational	Complete	5.00	5.00	100%	80% 0%					
Domain 1	Project Implementation Speed	N/A	0.00	0.00	0%		0%	-	-		
	Patient Engagement Speed	Complete	1.00	0.00	0%						
	Domain 1 Subtotal		6.00	5.00	83%	80%	0%	-	-		
Domain 2	Domain 2 Pay for Reporting (P4R)	Complete	15.00	15.00	100%	20%	0%	-	-		
Domain 2	Domain 2 Pay for Performance (P4P	N/A	N/A	N/A	N/A	0%	0%	-	-		
	Domain 2 Subtotal			15.00	100%	20%	0%	-	-		
	Total Complete			20.00	95%	100%	0%	-	-		

Total Project 2.a.iii AVs Awarded: 20 out of 21

Hide Reviewer Comments

	Domain 1 Project Milestones - Project 2.a.iii									
AV Driving	Project Requirement and Metric/Deliverable	Required Due Date	Committed Due Date	Milestone Status	Reviewer Status	AVs Awarded				
	Module 1 - Major risks to implementation and mitigation strategies	Ongoing	N/A	In Process	Pass & Ongoing	N/A				



	Print			IVIOI	itefiore Medical Center - P	roject 2.a.iii
	Module 3 - Patient Engagement Speed	Ongoing	N/A	In Process	Fail	0
The PPS failed to meet at least 80% of its actively engaged comitments for DY1, Q3						
	Total					

	Domain 1 Project Prescribed I	Milestones - F	Project 2.a.iii						
AV Driving	Project Requirement and Metric/Deliverable	Required Due Date	Committed Due Date	Milestone Status	Reviewer Status	AVs Awarded			
	1. Develop a Health Home At-Risk Intervention Program, utilizing participating HHs as well as PCMH/APC PCPs in care coordination within the program.	3/31/2017	3/31/2017	In Process	Pass & Ongoing	N/A			
	2. Ensure all primary care providers participating in the project meet NCQA (2011) accredited Patient Centered Medical Home, Level 3 standards and will achieve NCQA 2014 Level 3 PCMH and/or Advanced Primary Care accreditation by Demonstration Year (DY) 3.	3/31/2018	3/31/2018	In Process	Pass & Ongoing	N/A			
	3. Ensure that all participating safety net providers are actively sharing EHR systems with local health information exchange/RHIO/SHIN-NY and sharing health information among clinical partners, including direct exchange (secure messaging), alerts and patient record look up.	3/31/2018	3/31/2018	On Hold	Pass & Ongoing	N/A			
	4. Ensure that EHR systems used by participating safety net providers meet Meaningful Use and PCMH Level 3 standards and/or APCM.	3/31/2018	3/31/2018	In Process	Pass & Ongoing	N/A			
	5. Perform population health management by actively using EHRs and other IT platforms, including use of targeted patient registries, for all participating safety net providers.	3/31/2018	3/31/2020	In Process	Pass & Ongoing	N/A			
	Page 25								



Print

	6. Develop a comprehensive care management plan for each patient to engage him/her in care and to reduce patient risk factors.	3/31/2018	3/31/2020	In Process	Pass & Ongoing	N/A	
	7. Establish partnerships between primary care providers and the local Health Home for care management services. This plan should clearly delineate roles and responsibilities for both parties.	3/31/2017	3/31/2017	On Hold	Pass & Ongoing	N/A	
	8. Establish partnerships between the primary care providers, in concert with the Health Home, with network resources for needed services. Where necessary, the provider will work with local government units (such as SPOAs and public health departments).	3/31/2017	3/31/2017	In Process	Pass & Ongoing	N/A	
	9. Implement evidence-based practice guidelines to address risk factor reduction as well as to ensure appropriate management of chronic diseases. Develop educational materials consistent with cultural and linguistic needs of the population.	3/31/2017	3/31/2017	On Hold	Pass & Ongoing	N/A	
Total							

	Domain 2 Pay for Performance and Pay for Reporting - Project 2.a.iii (all Milestones are P4R in DY1)							
AV Driving	Measure	Reviewer Status	AVs Awarded					
	Adult Access to Preventive or Ambulatory Care - 20 to 44 years	Pass & Ongoing	0.3333333					
	Adult Access to Preventive or Ambulatory Care - 45 to 64 years	Pass & Ongoing	0.3333333					
	Adult Access to Preventive or Ambulatory Care - 65 and older	Pass & Ongoing	0.3333333					



Print		_
CAHPS Measures - Care Coordination with provider up-to-date about care received from other providers	Pass & Ongoing	1
Children's Access to Primary Care- 12 to 19 years	Pass & Ongoing	0.25
Children's Access to Primary Care- 12 to 24 months	Pass & Ongoing	0.25
Children's Access to Primary Care- 25 months to 6 years	Pass & Ongoing	0.25
Children's Access to Primary Care- 7 to 11 years	Pass & Ongoing	0.25
Catting Timely Appaintments Care and information (OC 9, 10, and 12)	Page 9 Ongoing	0.5
Getting Timely Appointments, Care and information (Q6, 8, 10, and 12)	Pass & Ongoing	0.5
Helpful, Courteous, and Respectful Office Staff (Q24 and 25)	Pass & Ongoing	0.5
H-CAHPS – Care Transition Metrics	Pass & Ongoing	1
Medicaid Spending on ER and Inpatient Services ±	Pass & Ongoing	1
Page 27		



Save & Return Print

	Medicaid spending on Primary Care and community based behavioral health care	Pass & Ongoing	1
	PDI 90– Composite of all measures +/-	Pass & Ongoing	1
	Percent of eligible providers with participating agreements with RHIOs, meeting Meaningful Use criteria and able to participate in bidirectional exchange	Pass & Ongoing	1
)	asie to participate in significational exendinge		
	Percent of PCP meeting PCMH (NCQA) or Advance Primary Care (SHIP) standards	Pass & Ongoing	1
	Percent of total Medicaid provider reimbursement received through sub-capitation or other forms of non-FFS reimbursement	Pass & Ongoing	1
)			
	Potentially Avoidable Emergency Room Visits	Pass & Ongoing	1
1			
	Potentially Avoidable Readmissions	Pass & Ongoing	1
)			
	PQI 90 – Composite of all measures +/-	Pass & Ongoing	1
)			
	Primary Care - Length of Relationship - Q3	Pass & Ongoing	0.



New York State Department of Health Delivery System Reform Incentive Payment (DSRIP) Program

Save & Return Print Achievement Value (AV) Scorecard	Achievement Value (AV) Scorecard DY1, Q3 October 1, 2015 - December 31, 20 Montefiore Medical Center - Project 2.0				
Primary Care - Usual Source of Care - Q2	Pass & Ongoing	0.5			
Total		15.00			



Print

Achievement Value (AV) Scorecard DY1, Q3 October 1, 2015 - December 31, 2015 Montefiore Medical Center - Project 2.a.iv

	Project Snapshot						
Project Domain	System Transformation Projects (Domain 2)						
Project ID 2.a.iv							
Project Title	Create a medical village using existing hospital infrastructure						

Payment Snapshot						
Payment Available (DY1)	\$	2,890,471.18				
DY1 Initial Payment	\$	1,734,282.71				
DY1 Q2 Payment Earned	\$	578,094.24				
DY1 Payment Not Earned to Date	\$	0.00				
DY1 Funding Remaining	\$	578,094.24				
Funding Available for Distribution DY1Q3	\$	-				

	2.a.iv Scoresheet										
Domain	Component	Review Status	AVs Available	Net AVs Awarded	Percentage AV	Domain Funding % (DY1)	Domain Funding % (DY1, Q3)	Payment Available (\$)	Net Payment Earned (\$)		
	Domain 1 Organizational	Complete	5.00	5.00	100%	80% 0%					
Domain 1	Project Implementation Speed	N/A	0.00	0.00	0%		0%	-	-		
	Patient Engagement Speed	Complete	1.00	0.00	0%						
	Domain 1 Subtotal		6.00	5.00	83%	80%	0%	-	-		
Domain 2	Domain 2 Pay for Reporting (P4R)	Complete	15.00	15.00	100%	20%	0%	-	-		
Domain 2	Domain 2 Pay for Performance (P4P	N/A	N/A	N/A	N/A	0%	0%	-	-		
	Domain 2 Subtotal			15.00	100%	20%	0%	-	-		
	Total Complete		21.00	20.00	95%	100%	0%	-	-		

Total Project 2.a.iv AVs Awarded: 20 out of 21

Hide Reviewer Comments

	Domain 1 Project Milestones - Project 2.a.iv							
AV Driving	Project Requirement and Metric/Deliverable	Required Due Date	Committed Due Date	Milestone Status	Reviewer Status	AVs Awarded		
	Module 1 - Major risks to implementation and mitigation strategies	Ongoing	N/A	In Process	Pass & Ongoing	N/A		
	Page 3	80						

0.00



Save & Return

Achievement Value (AV) Scorecard DY1, Q3 October 1, 2015 - December 31, 2015 Montefiore Medical Center - Project 2.a.iv

Module 3 - Patient Engagement Speed

Ongoing N/A In Process Fail 0

The PPS failed to meet at least 80% of its actively engaged comitments for DY1, Q3

Total

Domain 1 Project Prescribed Milestones - Project 2.a.iv Committed Required Milestone **AV Driving** Project Requirement and Metric/Deliverable **Reviewer Status** AVs Awarded **Due Date Due Date** Status 1. Convert outdated or unneeded hospital capacity into an outpatient services center, stand-alone emergency department/urgent care center 9/30/2018 Pass & Ongoing N/A 9/30/2018 In Process or other healthcare-related purpose. 2. Provide a detailed timeline documenting the specifics of bed reduction and rationale. Specified bed reduction proposed in the 3/31/2017 3/31/2020 Pass & Ongoing N/A On Hold project must include active or "staffed" beds. 3. Ensure that all participating PCPs meet NCQA 2014 Level 3 PCMH accreditation and/or meet state-determined criteria for Advanced Pass & Ongoing 3/31/2018 3/31/2020 On Hold N/A Primary Care Models by the end of DSRIP Year 3. 4. Ensure that all safety net providers participating in Medical Villages are actively sharing EHR systems with local health information exchange/RHIO/SHIN-NY and sharing health information among clinical Pass & Ongoing 9/30/2018 3/31/2020 On Hold N/A partners, including direct exchange (secure messaging), alerts and patient record look up. 5. Use EHRs and other technical platforms to track all patients engaged 3/31/2018 3/31/2020 On Hold Pass & Ongoing N/A in the project. 6. Ensure that EHR systems used in Medical Villages meet Meaningful Page 313/31/2018 3/31/2020 On Hold Pass & Ongoing N/A Use Stage 2



Print			Moi	ntefiore Medical Center - P	roject 2.a.iv
7. Ensure that services which migrate to a different setting or location (clinic, hospitals, etc.) are supported by the comprehensive community needs assessment.	3/31/2018	3/31/2017	In Process	Pass & Ongoing	N/A
Total					0.00

	Domain 2 Pay for Performance and Pay for Reporting - Project 2.a.iv (all Milestones are P4R in DY1)							
AV Driving	Measure	Reviewer Status	AVs Awarded					
	Adult Access to Preventive or Ambulatory Care - 20 to 44 years	Pass & Ongoing	0.3333333					
	Adult Access to Preventive or Ambulatory Care - 45 to 64 years	Pass & Ongoing	0.3333333					
	Adult Access to Preventive or Ambulatory Care - 65 and older	Pass & Ongoing	0.3333333					
	CAHPS Measures - Care Coordination with provider up-to-date about care received from other providers	Pass & Ongoing	1					
	Children's Access to Primary Care- 12 to 19 years	Pass & Ongoing	0.25					
	Children's Access to Primary Care- 12 to 24 months	Pass & Ongoing	0.25					
	D 22							



Save & Return Print

Time		
Children's Access to Primary Care- 25 months to 6 years	Pass & Ongoing	0.25
Children's Access to Primary Care- 7 to 11 years	Pass & Ongoing	0.25
Getting Timely Appointments, Care and information (Q6, 8, 10, and 12)	Pass & Ongoing	0.5
Helpful, Courteous, and Respectful Office Staff (Q24 and 25)	Pass & Ongoing	0.5
H-CAHPS – Care Transition Metrics	Pass & Ongoing	1
Medicaid Spending on ER and Inpatient Services ±	Pass & Ongoing	1
Medicaid spending on Primary Care and community based behavioral health care	Pass & Ongoing	1
PDI 90– Composite of all measures +/-	Pass & Ongoing	1
Percent of eligible providers with participating agreements with RHIOs, meeting Meaningful Use criteria and able to participate in bidirectional exchange	Pass & Ongoing	1



Print

Percent of PCP meeting PCMH (NCQA) or Advance Primary Care (SHIP) standards	Pass & Ongoing	1
Percent of total Medicaid provider reimbursement received through sub-capitation or other forms of non-FFS reimbursement	Pass & Ongoing	1
Potentially Avoidable Emergency Room Visits	Pass & Ongoing	1
Potentially Avoidable Readmissions	Pass & Ongoing	1
PQI 90 – Composite of all measures +/-	Pass & Ongoing	1
Primary Care - Length of Relationship - Q3	Pass & Ongoing	0.5
Primary Care - Usual Source of Care - Q2	Pass & Ongoing	0.5
Total		15.00



Print

Achievement Value (AV) Scorecard DY1, Q3 October 1, 2015 - December 31, 2015 Montefiore Medical Center - Project 2.b.iii

Project Snapshot				
Project Domain	System Transformation Projects			
Project ID	2.b.iii			
Project Title	ED care triage for at-risk populations			

Payment Snapshot					
Payment Available (DY1)	\$	2,090,938.51			
DY1 Initial Payment	\$	1,254,563.11			
DY1 Q2 Payment Earned	\$	383,338.73			
DY1 Payment Not Earned to Date	\$	34,848.98			
DY1 Funding Remaining	\$	418,187.70			
Funding Available for Distribution DY1Q3	\$	-			

	2.b.iii Scoresheet								
Domain	Component	Review Status	AVs Available	Net AVs Awarded	Percentage AV	Domain Funding % (DY1)	Domain Funding % (DY1, Q3)	Payment Available (\$)	Net Payment Earned (\$)
	Domain 1 Organizational	Complete	5.00	5.00	100%	80% 0%			
Domain 1	Project Implementation Speed	N/A	0.00	0.00	0%		0%	-	-
	Patient Engagement Speed	Complete	1.00	0.00	0%				
	Domain 1 Subtotal		6.00	5.00	83%	80%	0%	-	-
Domain 2	Domain 2 Pay for Reporting (P4R)	Complete	15.00	15.00	100%	20%	0%	-	-
Domain 2	Domain 2 Pay for Performance (P4P	N/A	N/A	N/A	N/A	0%	0%	-	-
Domain 2 Subtotal			15.00	15.00	100%	20%	0%	-	-
	Total	Complete	21.00	20.00	95%	100%	0%	-	-

Total Project 2.b.iii AVs Awarded: 20 out of 21

Hide Reviewer Comments

	Domain 1 Project Milestones - Project 2.b.iii							
AV Driving	Project Requirement and Metric/Deliverable	Required Due Date	Committed Due Date	Milestone Status	Reviewer Status	AVs Awarded		
	Module 1 - Major risks to implementation and mitigation strategies	Ongoing	N/A	In Process	Pass & Ongoing	N/A		
	Page 3	35						



Achievement Value (AV) Scorecard DY1, Q3 October 1, 2015 - December 31, 2015 Montefiore Medical Center - Project 2.b.iii

Print

Module 3 - Patient Engagement Speed	Ongoing	N/A	In Process	Fail	0	
The PPS failed to meet at least 80% of its actively engaged commitments for DY1,Q3						
Total						

	Domain 1 Project Prescribed N	/lilestones - F	Project 2.b.iii			
AV Driving	Project Requirement and Metric/Deliverable	Required Due Date	Committed Due Date	Milestone Status	Reviewer Status	AVs Awarded
	1. Establish ED care triage program for at-risk populations	9/30/2017	9/30/2017	In Process	Pass & Ongoing	N/A
	 Participating EDs will establish partnerships to community primary care providers with an emphasis on those that are PCMHs and have open access scheduling. Achieve NCQA 2014 Level 3 Medical Home standards or NYS Advanced Primary Care Model standards by the end of DSRIP Year 3. Develop process and procedures to establish connectivity between the emergency department and community primary care providers. 	3/31/2018	3/31/2020	On Hold	Pass & Ongoing	N/A
	 For patients presenting with minor illnesses who do not have a primary care provider: a. Patient navigators will assist the presenting patient to receive an immediate appointment with a primary care provider, after required medical screening examination, to validate a non-emergency need. b. Patient navigator will assist the patient with identifying and accessing needed community support resources. c. Patient navigator will assist the member in receiving a timely appointment with that provider's office (for patients with a primary care 	3/31/2017	3/31/2020	On Hold	Pass & Ongoing	N/A
	Established protocols allowing ED and first responders - under supervision of the ED practitioners - to transport patients with non-					
	acute disorders to alternate care sites including the PCMH to receive more appropriate level of care. (This requirement is optional.)	3/31/2017 6	3/31/2020	On Hold	Pass & Ongoing	N/A



Achievement Value (AV) Scorecard DY1, Q3 October 1, 2015 - December 31, 2015

Montefiore Medical Center - Project 2.b.iii

Print			IVIOI	ntefiore Medical Center - F	roject 2.b.iii
5. Use EHRs and other technical platforms to track all patients engaged in the project.	3/31/2017	3/31/2020	On Hold	Pass & Ongoing	N/A
Total					0.00

	Domain 2 Pay for Performance and Pay for Reporting - Project 2.b.iii (all Milestones are P4R in DY1)						
AV Driving	Measure	Reviewer Status	AVs Awarded				
	Adult Access to Preventive or Ambulatory Care - 20 to 44 years	Pass & Ongoing	0.3333333				
	Adult Access to Preventive or Ambulatory Care - 45 to 64 years	Pass & Ongoing	0.3333333				
	Adult Access to Preventive or Ambulatory Care - 65 and older	Pass & Ongoing	0.3333333				
	CAHPS Measures - Care Coordination with provider up-to-date about care received from other providers	Pass & Ongoing	1				
	Children's Access to Primary Care- 12 to 19 years	Pass & Ongoing	0.25				
	Children's Access to Primary Care- 12 to 24 months	Pass & Ongoing	0.25				
	Children's Access to Primary Care- 25 months to 6 years Page 37	Pass & Ongoing	0.25				



Achievement Value (AV) Scorecard DY1, Q3 October 1, 2015 - December 31, 2015 Montefiore Medical Center - Project 2.b.iii

Print	Wontejiore Wealcar center	
Children's Access to Primary Care- 7 to 11 years	Pass & Ongoing	0.25
Getting Timely Appointments, Care and information (Q6, 8, 10, and 12)	Pass & Ongoing	0.5
Helpful, Courteous, and Respectful Office Staff (Q24 and 25)	Pass & Ongoing	0.5
H-CAHPS – Care Transition Metrics	Pass & Ongoing	1
• To this care transition interies	1 433 & 011801118	
Medicaid Spending on ER and Inpatient Services ±	Pass & Ongoing	1
Medicaid spending on Primary Care and community based behavioral health care	Pass & Ongoing	1
PDI 90– Composite of all measures +/-	Pass & Ongoing	1
Percent of eligible providers with participating agreements with RHIOs, meeting Meaningful Use criteria and able to participate in bidirectional exchange	Pass & Ongoing	1
Percent of PCP meeting PCMH (NCQA) or Advance Primary Care (SHIP) standards	Pass & Ongoing	1



Achievement Value (AV) Scorecard DY1, Q3 October 1, 2015 - December 31, 2015 Montefiore Medical Center - Project 2.b.iii

Print	•	•
Percent of total Medicaid provider reimbursement received through sub-capitation or other forms of non-FFS reimbursement	Pass & Ongoing	1
Potentially Avoidable Emergency Room Visits	Pass & Ongoing	1
Potentially Avoidable Readmissions	Pass & Ongoing	1
PQI 90 – Composite of all measures +/-	Pass & Ongoing	1
Primary Care - Length of Relationship - Q3	Pass & Ongoing	0.5
 Primary Care - Usual Source of Care - Q2	Pass & Ongoing	0.5
Total		15.00



Print

Achievement Value (AV) Scorecard DY1, Q3 October 1, 2015 - December 31, 2015 Montefiore Medical Center - Project 3.a.i

	Project Snapshot					
Project Domain	Clinical Improvement Projects (Domain 3)					
Project ID	3.a.i					
Project Title	Integration of primary care and behavioral health services					

Payment Snapshot					
Payment Available (DY1)	\$	2,026,643.01			
DY1 Initial Payment	\$	1,215,985.81			
DY1 Q2 Payment Earned	\$	405,328.60			
DY1 Payment Not Earned to Date	\$	(0.00)			
DY1 Funding Remaining	\$	405,328.60			
Funding Available for Distribution DY1Q3	\$	-			

	3.a.i Scoresheet									
Domain Component		Review Status	AVs Available	Net AVs Awarded	Percentage AV	Domain Funding % (DY1)	Domain Funding % (DY1, Q3)	Payment Available (\$)	Net Payment Earned (\$)	
	Domain 1 Organizational	Complete	5.00	5.00	100%	80%				
Domain 1	Project Implementation Speed	N/A	0.00	0.00	0%		0%	-	-	
	Patient Engagement Speed	Complete	1.00	0.00	0%					
	Domain 1 Subtotal		6.00	5.00	83%	80%	0%	-	-	
Domain 3	Domain 3 Pay for Reporting (P4R)	Complete	10.00	10.00	100%	20%	0%	-	-	
Domain 5	Domain 3 Pay for Performance N/A		N/A	N/A	N/A	0%	0%	-	-	
Domain 3 Subtotal			10.00	10.00	100%	20%	0%	-	-	
	Total	Complete	16.00	15.00	94%	100%	0%	-	-	

Total Project 3.a.i AVs Awarded: 15 out of 16

	Domain 1 Project Milestones - Project 3.a.i							
AV Driving	Project Requirement and Metric/Deliverable	Required Due Date	Committed Due Date	Milestone Status	Reviewer Status	AVs Awarded		
	Module 1 - Major risks to implementation and mitigation strategies	Ongoing	N/A	In Process	Pass & Ongoing	N/A		
	Page 4	10						

0



Save & Return

Achievement Value (AV) Scorecard DY1, Q3 October 1, 2015 - December 31, 2015 Montefiore Medical Center - Project 3.a.i

Module 3 - Patient Engagement Speed

Ongoing N/A In Process Fail

The PPS failed to meet at least 80% of its actively engaged commitments for DY1,Q3

Total

Domain 1 Project Prescribed Milestones - Project 3.a.i Models 1, 2 and 3 ✓ 3.a.i Model 2 ✓ 3.a.i Model 3 ✓ 3.a.i Model 1 Committed Milestone ΑV Required Model Project Requirement and Metric/Deliverable **Reviewer Status AVs Awarded** Driving **Due Date Due Date** Status 1. Co-locate behavioral health services at primary care practice sites. All participating primary care practices must Pass & Ongoing N/A 3/31/2018 3/31/2020 On Hold meet 2014 NCQA level 3 PCMH or Advance Primary Care Model standards by DY 3. 2. Develop collaborative evidence-based standards of care Pass & Ongoing including medication management and care engagement 3/31/2017 N/A 3/31/2020 On Hold process. 3.a.i Model 1 3. Conduct preventive care screenings, including behavioral health screenings (PHQ-2 or 9 for those screening positive, 3/31/2020 3/31/2020 In Process Pass & Ongoing N/A SBIRT) implemented for all patients to identify unmet needs. 4. Use EHRs or other technical platforms to track all patients 3/31/2017 3/31/2020 On Hold Pass & Ongoing N/A engaged in this project. 5. Co-locate primary care services at behavioral health sites. Pass & Ongoing 3/31/2020 3/31/2020 On Hold N/A



Achievement Value (AV) Scorecard DY1, Q3 October 1, 2015 - December 31, 2015 Montefiore Medical Center - Project 3.a.i

	Print				IVIC	ontejiore Medical Center -	Project 3.a.i
		6. Develop collaborative evidence-based standards of care including medication management and care engagement process.	3/31/2017	12/31/2017	In Process	Pass & Ongoing	N/A
3.a.i Model 2		7. Conduct preventive care screenings, including behavioral health screenings (PHQ-2 or 9 for those screening positive, SBIRT) implemented for all patients to identify unmet needs.	3/31/2020	3/31/2020	In Process	Pass & Ongoing	N/A
		8. Use EHRs or other technical platforms to track all patients engaged in this project.	3/31/2017	3/31/2020	On Hold	Pass & Ongoing	N/A
		9. Implement IMPACT Model at Primary Care Sites.	3/31/2020	3/31/2020	In Process	Pass & Ongoing	N/A
		10. Utilize IMPACT Model collaborative care standards, including developing coordinated evidence-based care standards and policies and procedures for care engagement.	3/31/2017	3/31/2017	In Process	Pass & Ongoing	N/A
		11. Employ a trained Depression Care Manager meeting requirements of the IMPACT model.	3/31/2017	3/31/2020	On Hold	Pass & Ongoing	N/A
3.a.i Model 3		12. Designate a Psychiatrist meeting requirements of the IMPACT Model.	3/31/2017	3/31/2020	On Hold	Pass & Ongoing	N/A
		13. Measure outcomes as required in the IMPACT Model.	3/31/2020	3/31/2020	On Hold	Pass & Ongoing	N/A
		Page 4	12				



Achievement Value (AV) Scorecard DY1, Q3 October 1, 2015 - December 31, 2015

Print				Mo	ontefiore Medical Center -	Project 3.a.i
	14. Provide "stepped care" as required by the IMPACT Model.	3/31/2020	3/31/2020	On Hold	Pass & Ongoing	N/A
	15. Use EHRs or other technical platforms to track all patients engaged in this project.	3/31/2017	3/31/2020	On Hold	Pass & Ongoing	N/A
	Total					0

	Domain 3 Pay for Performance and Pay for Reporting - Project 3.a.i (all Milestones are P4R	in DY1)	
AV Driving	Meas ure	Reviewer Status	AVs Awarded
	Adherence to Antipsychotic Medications for People with Schizophrenia	Pass & Ongoing	1
	Antidepressant Medication Management - Effective Acute Phase Treatment	Pass & Ongoing	0.5
	Antidepressant Medication Management - Effective Continuation Phase Treatment	Pass & Ongoing	0.5
	Cardiovascular Monitoring for People with Cardiovascular Disease and Schizophrenia	Pass & Ongoing	1
	Diabetes Monitoring for People with Diabetes and Schizophrenia	Pass & Ongoing	1
	Diabetes Screening for People with Schizophrenia or Bipolar Disease who are Using Antipsychotic Medication	Pass & Ongoing	1
	Page 43		



Print

Achievement Value (AV) Scorecard DY1, Q3 October 1, 2015 - December 31, 2015 Montefiore Medical Center - Project 3.a.i

Total		10
Screening for Clinical Depression and follow-up	Pass & Ongoing	1
Potentially Preventable Emergency Department Visits (for persons with BH diagnosis) ±	Pass & Ongoing	1
Initiation of Alcohol and Other Drug Dependence Treatment (1 visit within 14 days)	Pass & Ongoing	0.5
Engagement of Alcohol and Other Drug Dependence Treatment (initiation and 2 visits within 44 days)	Pass & Ongoing	0.5
Follow-up care for Children Prescribed ADHD Medications - Initiation Phase	Pass & Ongoing	0.5
Follow-up care for Children Prescribed ADHD Medications - Continuation Phase	Pass & Ongoing	0.5
Follow-up after hospitalization for Mental Illness - within 7 days	Pass & Ongoing	0.5
Follow-up after hospitalization for Mental Illness - within 30 days	Pass & Ongoing	0.5



Print

Achievement Value (AV) Scorecard DY1, Q3 October 1, 2015 - December 31, 2015 Montefiore Medical Center - Project 3.a.ii

	Project Snapshot					
Project Domain Clinical Improvement Projects (Domain 3)						
Project ID	3.a.ii					
Project Title	Behavioral health community crisis stabilization services					

Payment Snapshot					
Payment Available (DY1)	\$	1,949,674.77			
DY1 Initial Payment	\$	1,169,804.86			
DY1 Q2 Payment Earned	\$	357,440.37			
DY1 Payment Not Earned to Date	\$	32,494.58			
DY1 Funding Remaining	\$	389,934.95			
Funding Available for Distribution DY1Q3	\$	-			

	3.a.ii Scoresheet									
Domain	Component	Review Status	AVs Available	Net AVs Awarded	Percentage AV	Domain Funding % (DY1)	Domain Funding % (DY1, Q3)	Payment Available (\$)	Net Payment Earned (\$)	
	Domain 1 Organizational	Complete	5.00	5.00	100%	80%				
Domain 1	Project Implementation Speed	N/A	0.00	0.00	0%		0%	-	-	
	Patient Engagement Speed	Complete	1.00	0.00	0%					
	Domain 1 Subtotal		6.00	5.00	83%	80%	0%	-	-	
Domain 3	Domain 3 Pay for Reporting (P4R)	Complete	10.00	10.00	100%	20%	0%	-	-	
Domain 5	Domain 3 Pay for Performance (P4P	N/A	N/A	N/A	N/A	0%	0%	-	-	
	Domain 2 Subtotal			10.00	100%	20%	0%	-	-	
	Total	Complete	16.00	15.00	94%	100%	0%	-	-	

Total Project 3.a.ii AVs Awarded: 15 out of 16

	Domain 1 Project Milestones - Project 3.a.ii						
AV Driving	Project Requirement and Metric/Deliverable	Required Due Date	Committed Due Date	Milestone Status	Reviewer Status	AVs Awarded	
	Module 1 - Major risks to implementation and mitigation strategies	Ongoing	N/A	In Process	Pass & Ongoing	N/A	
	Module 2 - Project Implementation Speed	Ongoing	N/A	Please Select	Pass & Ongoing	N/A	
	Page 4	15					



Achievement Value (AV) Scorecard DY1, Q3 October 1, 2015 - December 31, 2015 Montefiore Medical Center - Project 3.a.ii

Print

	Module 3 - Patient Engagement Speed	Ongoing	N/A	In Process	Fail	0
the PPS failed to meet at least 80% of its actively engaged commitments for DY1,Q3						
Total						0.00

	Domain 1 Project Prescribed I	Milestones - I	Project 3.a.ii			
AV Driving	Project Requirement and Metric/Deliverable	Required Due Date	Committed Due Date	Milestone Status	Reviewer Status	AVs Awarded
	1. Implement a crisis intervention program that, at a minimum, includes outreach, mobile crisis, and intensive crisis services.	3/31/2018	3/31/2018	In Process	Pass & Ongoing	NA
	2. Establish clear linkages with Health Homes, ER and hospital services					
_	to develop and implement protocols for diversion of patients from	3/31/2018	3/31/2020	On Hold	Pass & Ongoing	N/A
	emergency room and inpatient services.					
	3. Establish agreements with the Medicaid Managed Care organizations					
	serving the affected population to provide coverage for the service array	3/31/2018	3/31/2020	On Hold	Pass & Ongoing	NA
	under this project.					
	4. Develop written treatment protocols with consensus from	3/31/2017	3/31/2020	On Hold	Pass & Ongoing	NA
	participating providers and facilities.	3/31/2017	3/31/2020	On Hold	Pass & Oligoling	IVA
	5. Include at least one hospital with specialty psychiatric services and					
	crisis-oriented psychiatric services; expansion of access to specialty	3/31/2017	3/31/2020	On Hold	Pass & Ongoing	NA
	psychiatric and crisis-oriented services.					
	6. Expand access to observation unit within hospital outpatient or at an					
	off campus crisis residence for stabilization monitoring services (up to	3/31/2018	3/31/2020	On Hold	Pass & Ongoing	NA
	48 hours).					
	Page 4	16				



Achievement Value (AV) Scorecard DY1, Q3 October 1, 2015 - December 31, 2015 Montefiore Medical Center - Project 3.a.ii

/	Print					
	7. Deploy mobile crisis team(s) to provide crisis stabilization services using evidence-based protocols developed by medical staff.	3/31/2018	3/31/2020	On Hold	Pass & Ongoing	NA
	using evidence bused protocols developed by intedical starr.					
	8. Ensure that all PPS safety net providers have actively connected EHR systems with local health information exchange/RHIO/SHIN-NY and share health information among clinical partners, including direct exchange (secure messaging), alerts and patient record look up by the end of Demonstration Year (DY) 3.	3/31/2018	3/31/2020	On Hold	Pass & Ongoing	NA
	9. Establish central triage service with agreements among participating psychiatrists, mental health, behavioral health, and substance abuse providers.	3/31/2018	3/31/2017	In Process	Pass & Ongoing	NA
	10. Ensure quality committee is established for oversight and surveillance of compliance with protocols and quality of care.	3/31/2017	3/31/2017	In Process	Pass & Ongoing	NA
	11. Use EHRs or other technical platforms to track all patients engaged in this project.	3/31/2017	3/31/2020	On Hold	Pass & Ongoing	NA
	Total					0.00

	Domain 3 Pay for Performance and Pay for Reporting - Project 3.a.ii (all Milestones are P4R in DY1)						
AV Driving	Measure	Reviewer Status	AVs Awarded				
	Adherence to Antipsychotic Medications for People with Schizophrenia	Pass & Ongoing	1				
	Antidepressant Medication Management - Effective Acute Phase Treatment	Pass & Ongoing	0.5				
	Page 47						



Save & Return Print

Achievement Value (AV) Scorecard DY1, Q3 October 1, 2015 - December 31, 2015 Montefiore Medical Center - Project 3.a.ii

Antidepressant Medication Management - Effective Continuation Phase Treatment	Pass & Ongoing	0.5
Cardiovascular Monitoring for People with Cardiovascular Disease and Schizophrenia	Pass & Ongoing	1
Diabetes Monitoring for People with Diabetes and Schizophrenia	Pass & Ongoing	1
Diabetes Screening for People with Schizophrenia or Bipolar Disease who are Using Antipsychotic Medication	Pass & Ongoing	1
Follow-up after hospitalization for Mental Illness - within 30 days	Pass & Ongoing	0.5
Follow-up after hospitalization for Mental Illness - within 7 days	Pass & Ongoing	0.5
Follow-up care for Children Prescribed ADHD Medications - Continuation Phase	Pass & Ongoing	0.5
Follow-up care for Children Prescribed ADHD Medications - Initiation Phase	Pass & Ongoing	0.5
Engagement of Alcohol and Other Drug Dependence Treatment (initiation and 2 visits within 44 days)	Pass & Ongoing	0.5
	Antidepressant Medication Management - Effective Continuation Phase Treatment Cardiovascular Monitoring for People with Cardiovascular Disease and Schizophrenia Diabetes Monitoring for People with Diabetes and Schizophrenia Diabetes Screening for People with Schizophrenia or Bipolar Disease who are Using Antipsychotic Medication Follow-up after hospitalization for Mental Illness - within 30 days Follow-up after hospitalization for Mental Illness - within 7 days Follow-up care for Children Prescribed ADHD Medications - Continuation Phase Follow-up care for Children Prescribed ADHD Medications - Initiation Phase Engagement of Alcohol and Other Drug Dependence Treatment (initiation and 2 visits within 44 days)	Cardiovascular Monitoring for People with Cardiovascular Disease and Schizophrenia Pass & Ongoing Diabetes Monitoring for People with Diabetes and Schizophrenia Pass & Ongoing Diabetes Screening for People with Schizophrenia or Bipolar Disease who are Using Antipsychotic Medication Pass & Ongoing Follow-up after hospitalization for Mental Illness - within 30 days Pass & Ongoing Follow-up after hospitalization for Mental Illness - within 7 days Pass & Ongoing Follow-up care for Children Prescribed ADHD Medications - Continuation Phase Pass & Ongoing Follow-up care for Children Prescribed ADHD Medications - Initiation Phase Pass & Ongoing



New York State Department of Health Delivery System Reform Incentive Payment (DSRIP) Program

Save & Return

Achievement Value (AV) Scorecard DY1, Q3 October 1, 2015 - December 31, 2015 Montefiore Medical Center - Project 3.a.ii

Print	ontejiore iviedicai Center - i	Project 3.a.ii
Initiation of Alcohol and Other Drug Dependence Treatment (1 visit within 14 days)	Pass & Ongoing	0.5
Potentially Preventable Emergency Department Visits (for persons with BH diagnosis) ±	Pass & Ongoing	1
Screening for Clinical Depression and follow-up	Pass & Ongoing	1
Total		10.00



Print

Achievement Value (AV) Scorecard DY1, Q3 October 1, 2015 - December 31, 2015 Montefiore Medical Center - Project 3.b.i

	Project Snapshot				
Project Domain Clinical Improvement Projects (Domain 3)					
Project ID	3.b.i				
Project Title	Evidence-based strategies for disease management in high risk/affected populations. (adult only)				

Payment Snapshot				
Payment Available (DY1)	\$	1,457,711.62		
DY1 Initial Payment	\$	874,626.97		
DY1 Q2 Payment Earned	\$	291,542.32		
DY1 Payment Not Earned to Date	\$	0.00		
DY1 Funding Remaining	\$	291,542.32		
Funding Available for Distribution DY1Q3	\$	-		

			3.b.i Score	sheet					
Domain	Component	Review Status	AVs Available	Net AVs Awarded	Percentage AV	Domain Funding % (DY1)	Domain Funding % (DY1, Q3)	Payment Available (\$)	Net Payment Earned (\$)
	Domain 1 Organizational	Complete	5.00	5.00	100%	80%	0%		
Domain 1	Project Implementation Speed	N/A	0.00	0.00	0%			-	-
	Patient Engagement Speed	Complete	1.00	1.00	100%				
	Domain 1 Subtotal		6.00	6.00	100%	80%	0%	-	-
Domain 3	Domain 3 Pay for Reporting (P4R)	Complete	7.00	7.00	100%	20%	0%	-	-
Domain 5	Domain 3 Pay for Performance (P4P	N/A	N/A	N/A	N/A	0%	0%	-	-
	Domain 2 Subtotal			7.00	100%	20%	0%	-	-
	Total	Complete	13.00	13.00	100%	100%	0%	-	-

Total Project 3.b.i AVs Awarded: 13 out of 13

	Domain 1 Project Milestones - Project 3.b.i										
AV Driving	Project Requirement and Metric/Deliverable	Required Due Date	Committed Due Date	Milestone Status	Reviewer Status	AVs Awarded					
	Module 1 - Major risks to implementation and mitigation strategies	Ongoing	N/A	In Process	Pass & Ongoing	N/A					
	Page 5	in									



Achievement Value (AV) Scorecard DY1, Q3 October 1, 2015 - December 31, 2015 Montefiore Medical Center - Project 3.b.i

Print

Module 3 - Patient Engagement Speed	Ongoing	N/A	In Process	Pass & Ongoing	1
Total					1.00
Total					1.00

	Domain 1 Project Prescribed	Milestones -	Project 3.b.i			
AV Driving	Project Requirement and Metric/Deliverable	Required Due Date	Committed Due Date	Milestone Status	Reviewer Status	AVs Awarded
	Implement program to improve management of cardiovascular disease using evidence-based strategies in the ambulatory and community care setting.	3/31/2018	3/31/2018	In Process	Pass & Ongoing	N/A
	2. Ensure that all PPS safety net providers are actively connected to EHR systems with local health information exchange/RHIO/SHIN-NY and share health information among clinical partners, including direct exchange (secure messaging), alerts and patient record look up, by the	3/31/2018	3/31/2018	In Process	Pass & Ongoing	N/A
	3. Ensure that EHR systems used by participating safety net providers meet Meaningful Use and PCMH Level 3 standards and/or APCM by the end of Demonstration Year 3.	3/31/2018	3/31/2018	In Process	Pass & Ongoing	N/A
	4. Use EHRs or other technical platforms to track all patients engaged in this project.	3/31/2017	3/31/2020	On Hold	Pass & Ongoing	N/A
	5. Use the EHR to prompt providers to complete the 5 A's of tobacco control (Ask, Assess, Advise, Assist, and Arrange).	3/31/2017	3/31/2020	On Hold	Pass & Ongoing	N/A
	6. Adopt and follow standardized treatment protocols for hypertension and elevated cholesterol.	3/31/2017	3/31/2017	In Process	Pass & Ongoing	N/A
	Page 5	51				



Achievement Value (AV) Scorecard DY1, Q3 October 1, 2015 - December 31, 2015 Montefiore Medical Center - Project 3.b.i

Print			М	ontefiore Medical Center -	Project 3.b.i
7. Develop care coordination teams including use of nursing staff, pharmacists, dieticians and community health workers to address lifestyle changes, medication adherence, health literacy issues, and patient self-efficacy and confidence in self-management.	3/31/2017	3/31/2020	On Hold	Pass & Ongoing	N/A
8. Provide opportunities for follow-up blood pressure checks without a copayment or advanced appointment.	3/31/2018	3/31/2020	On Hold	Pass & Ongoing	N/A
9. Ensure that all staff involved in measuring and recording blood pressure are using correct measurement techniques and equipment.	3/31/2017	3/31/2020	On Hold	Pass & Ongoing	N/A
10. Identify patients who have repeated elevated blood pressure readings in the medical record but do not have a diagnosis of hypertension and schedule them for a hypertension visit.	3/31/2018	3/31/2020	On Hold	Pass & Ongoing	N/A
11. 'Prescribe once-daily regimens or fixed-dose combination pills when appropriate.	3/31/2017	3/31/2020	On Hold	Pass & Ongoing	N/A
12. Document patient driven self-management goals in the medical record and review with patients at each visit.	3/31/2018	3/31/2020	In Process	Pass & Ongoing	N/A
13. Follow up with referrals to community based programs to document participation and behavioral and health status changes.	3/31/2018	3/31/2018	In Process	Pass & Ongoing	N/A
14. Develop and implement protocols for home blood pressure monitoring with follow up support.	3/31/2017	3/31/2020	On Hold	Pass & Ongoing	N/A
15. Generate lists of patients with hypertension who have not had a recent visit and schedule a follow up visit.	3/31/2017	3/31/2020	On Hold	Pass & Ongoing	N/A



Achievement Value (AV) Scorecard DY1, Q3 October 1, 2015 - December 31, 2015 Montefiore Medical Center - Project 3.b.i

Print					
16. Facilitate referrals to NYS Smoker's Quitline.	3/31/2017	3/31/2017	In Process	Pass & Ongoing	N/A
17. Perform additional actions including "hot spotting" strategies in high risk neighborhoods, linkages to Health Homes for the highest risk	3/31/2018	3/31/2020	On Hold	Pass & Ongoing	N/A
18. Adopt strategies from the Million Hearts Campaign.	3/31/2017	3/31/2020	On Hold	Pass & Ongoing	N/A
19. Form agreements with the Medicaid Managed Care organizations serving the affected population to coordinate services under this	3/31/2018	3/31/2020	On Hold	Pass & Ongoing	N/A
20. Engage a majority (at least 80%) of primary care providers in this project.	3/31/2017	3/31/2020	On Hold	Pass & Ongoing	N/A
Total					0.00

	Domain 3 Pay for Performance and Pay for Reporting - Project 3.b.i (all Milestones are P4R in DY1)						
AV Driving	Measure	Reviewer Status	AVs Awarded				
	Aspirin Use	Pass & Ongoing	0.5				
	Discussion of Risks and Benefits of Aspirin Use	Pass & Ongoing	0.5				
	Controlling High Blood Pressure Page 53	Pass & Ongoing	1				



Achievement Value (AV) Scorecard DY1, Q3 October 1, 2015 - December 31, 2015 Montefiore Medical Center - Project 3.b.i

Print	romejiore medical center	
Flu Shots for Adults Ages 18 – 64	Pass & Ongoing	1
Health Literacy (QHL13, 14, and 16)	Pass & Ongoing	1
Medical Assistance with Smoking and Tobacco Use Cessation - Advised to Quit	Pass & Ongoing	0.3333333
Medical Assistance with Smoking and Tobacco Use Cessation - Discussed Cessation Medication	Pass & Ongoing	0.3333333
Medical Assistance with Smoking and Tobacco Use Cessation - Discussed Cessation Strategies	Pass & Ongoing	0.3333333
Prevention Quality Indicator # 13 (Angina without procedure) ±	Pass & Ongoing	1
Prevention Quality Indicator # 7 (HTN) ±	Pass & Ongoing	1
Total		7.00



Print

Achievement Value (AV) Scorecard DY1, Q3 October 1, 2015 - December 31, 2015 Montefiore Medical Center - Project 3.d.iii

	Project Snapshot					
Project Domain Clinical Improvement Projects (Domain 3)						
Project ID	3.d.iii					
Project Title	Implementation of evidence-based medicine guidelines for asthma management					

Payment Snapshot					
Payment Available (DY1)	\$	1,561,984.09			
DY1 Initial Payment	\$	937,190.46			
DY1 Q2 Payment Earned	\$	286,363.75			
DY1 Payment Not Earned to Date	\$	26,033.07			
DY1 Funding Remaining	\$	312,396.82			
Funding Available for Distribution DY1Q3	\$	-			

	3.d.iii Scoresheet								
Domain	Component	Review Status	AVs Available	Net AVs Awarded	Percentage AV	Domain Funding % (DY1)	Domain Funding % (DY1, Q3)	Payment Available (\$)	Net Payment Earned (\$)
	Domain 1 Organizational	Complete	5.00	5.00	100%	80%	80% 0%		
Domain 1	Project Implementation Speed	N/A	0.00	0.00	0%			-	-
	Patient Engagement Speed	Complete	1.00	0.00	0%				
	Domain 1 Subtotal		6.00	5.00	83%	80%	0%	-	-
Domain 3	Domain 3 Pay for Reporting (P4R)	Complete	4.00	4.00	100%	20%	0%	-	-
Domain 5	Domain 3 Pay for Performance (P4P	N/A	N/A	N/A	N/A	0%	0%	-	-
	Domain 2 Subtotal			4.00	100%	20%	0%	-	-
	Total Complete		10.00	9.00	90%	100%	0%	-	-

Total Project 3.d.iii AVs Awarded: 9 out of 10

	Domain 1 Project Milestones - Project 3.d.iii										
AV Driving	Project Requirement and Metric/Deliverable		Committed Due Date	Milestone Status	Reviewer Status	AVs Awarded					
	Module 1 - Major risks to implementation and mitigation strategies	Ongoing	N/A	In Process	Pass & Ongoing	N/A					
	Page 5	55									



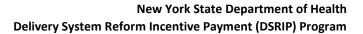
Achievement Value (AV) Scorecard DY1, Q3 October 1, 2015 - December 31, 2015 Montefiore Medical Center - Project 3.d.iii

Print

Module 3 - Patient Engagement Speed Ongoing N/A In Process Fail 0 The PPS failed to meet at least 80% of its actively engaged commitments for DY1,Q3 Total 0.00

	Domain 1 Project Prescribed Milestones - Project 3.d.iii								
AV Driving	Project Requirement and Metric/Deliverable	Required Due Date	Committed Due Date	Milestone Status	Reviewer Status	AVs Awarded			
	1. Implement evidence-based asthma management guidelines between primary care practitioners, specialists, and community-based asthma programs (e.g., NYS Regional Asthma Coalitions) to ensure a regional population based approach to asthma management.	3/31/2017	3/31/2017	In Process	Pass & Ongoing	N/A			
	2. Establish agreements to adhere to national guidelines for asthma management and protocols for access to asthma specialists, including EHR-HIE connectivity and telemedicine.	3/31/2017	3/31/2017	In Process	Pass & Ongoing	N/A			
	3. Deliver educational activities addressing asthma management to participating primary care providers.	3/31/2017	3/31/2017	Not Started	Pass & Ongoing	N/A			
	4. Ensure coordination with the Medicaid Managed Care organizations and Health Homes serving the affected population.	3/31/2017	3/31/2020	On Hold	Pass & Ongoing	N/A			
	5. Use EHRs or other technical platforms to track all patients engaged in this project.	3/31/2017	3/31/2017	In Process	Pass & Ongoing	N/A			
	Total					0.00			

	Domain 3 Pay for Performance and Pay for Reporting - Project 3.d.iii (all Milestones are P4R in DY1)							
A	AV Dri ving	Measure Page 56	Reviewer Status	AVs Awarded				





Print

Achievement Value (AV) Scorecard DY1, Q3 October 1, 2015 - December 31, 2015 Montefiore Medical Center - Project 3.d.iii

Asthma Medication Ratio (5 – 64 Years)	Pass & Ongoing	1
Medication Management for People with Asthma (5 - 64 years) - 50% of Treatment days covered	Pass & Ongoing	0.5
Medication Management for People with Asthma (5 - 64 years) - 75% of Treatment days covered	Pass & Ongoing	0.5
Pediatric Quality Indicator # 14 Pediatric Asthma ±	Pass & Ongoing	1
Prevention Quality Indicator # 15 Younger Adult Asthma ±	Pass & Ongoing	1
Total		4.00



Print

Achievement Value (AV) Scorecard DY1, Q3 October 1, 2015 - December 31, 2015 Montefiore Medical Center - Project 4.b.i

	Project Snapshot							
Project Domain Domain 4: Population-wide Projects: New Yor								
Project ID	4.b.i							
Project Title	Promote Tobacco Use Cessation, especially among low SES populations and those with poor mental health							

Payment Snapshot						
Payment Available (DY1)	\$	1,238,669.34				
DY1 Initial Payment	\$	743,201.60				
DY1 Q2 Payment Earned	\$	247,733.87				
DY1 Payment Not Earned to Date	\$	0.00				
DY1 Funding Remaining	\$	247,733.87				
Funding Available for Distribution DY1Q3	\$	-				

	4.b.i Scoresheet										
Domain	Component	Review Status	AVs Available	Net AVs Awarded	Percentage AV	Domain Funding % (DY1)	Domain Funding % (DY1, Q3)	Payment Available (\$)	Net Payment Earned (\$)		
	Domain 1 Organizational	Complete	5.00	5.00	100%	80%					
Domain 1	Project Implementation Speed	N/A	0.00	0.00	0%		0%	-	-		
	Patient Engagement Speed	N/A	0.00	0.00	0%						
	Domain 1 Subtotal		5.00	5.00	100%	80%	0%	-	-		
Domain 4	Domain 4 Pay for Reporting (P4R)	Complete	9.00	9.00	100%	20%	0%	-	-		
Domain 4	Domain 4 Pay for Performance (P4P	N/A	N/A	N/A	N/A	0%	0%	-	-		
	Domain 4 Subtotal			9.00	100%	20%	0%	-	-		
	Total	Complete	14.00	14.00	100%	100%	0%	-	-		

Total Project 4.b.i AVs Awarded: 14 out of 14

	Domain 4 Pay for Performance and Pay for Reporting - Project 4.b.i (all Milestones are P4R in DY1)								
AV Driving	Measure	Reviewer Status	AVs Awarded						
	Age-adjusted preventable hospitalizations rate per 10,000 - Aged 18+ years – Ratio of Hispanics to White non-Hispanics	Pass & Ongoing	1						
	Percentage of adults with health insurance - Aged 18- 64 years	Pass & Ongoing	1						
	Page 58								



Print

Achievement Value (AV) Scorecard DY1, Q3 October 1, 2015 - December 31, 2015 Montefiore Medical Center - Project 4.b.i

Percentage of cigarette smoking among adults	Pass & Ongoing	1
Percentage of premature death (before age 65 years)	Pass & Ongoing	1
Percentage of premature death (before age 65 years) – Ratio of Black non-Hispanics to White non-Hispanics	Pass & Ongoing	1
Percentage of premature death (before age 65 years) – Ratio of Hispanics to White non-Hispanics	Pass & Ongoing	1
Age-adjusted percentage of adults who have a regular health care provider - Aged 18+ years	Pass & Ongoing	1
Age-adjusted preventable hospitalizations rate per 10,000 - Aged 18+ years	Pass & Ongoing	1
Age-adjusted preventable hospitalizations rate per 10,000 - Aged 18+ years – Ratio of Black non-Hispanics to White non-Hispanics	Pass & Ongoing	1
Total		9.00



Print

Achievement Value (AV) Scorecard DY1, Q3 October 1, 2015 - December 31, 2015 Montefiore Medical Center - Project 4.b.ii

	Project Snapshot						
Project Domain Domain 4: Population-wide Projects: New \							
Project ID	4.b.ii						
Project Title	Increase Access to High Quality Chronic Disease Preventive Care and Management in Both Clinical and Community Settings						

Payment Snapshot						
Payment Available (DY1)	\$	922,733.48				
DY1 Initial Payment	\$	553,640.09				
DY1 Q2 Payment Earned	\$	184,546.70				
DY1 Payment Not Earned to Date	\$	0.00				
DY1 Funding Remaining	\$	184,546.70				
Funding Available for Distribution DY1Q3	\$	-				

	4.b.ii Scoresheet										
Domain	Component	Review Status	AVs Available	Net AVs Awarded	Percentage AV	Domain Funding % (DY1)	Domain Funding % (DY1, Q3)	Payment Available (\$)	Net Payment Earned (\$)		
	Domain 1 Organizational	Complete	5.00	5.00	100%	80%					
Domain 1	Project Implementation Speed	N/A	0.00	0.00	0%		0%	-	-		
	Patient Engagement Speed	N/A	0.00	0.00	0%						
	Domain 1 Subtotal		5.00	5.00	100%	80%	0%	-	-		
Domain 4	Domain 4 Pay for Reporting (P4R)	Complete	16.00	16.00	100%	20%	0%	-	-		
Domain 4	Domain 4 Pay for Performance (P4P	N/A	N/A	N/A	N/A	0%	0%	-	-		
	Domain 4 Subtotal			16.00	100%	20%	0%	-	-		
	Total	Complete	21.00	21.00	100%	100%	0%	-	-		

Total Project 4.b.ii AVs Awarded: 21 out of 21

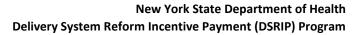
	Domain 4 Pay for Performance and Pay for Reporting - Project 4.b.ii (all Milestones are P4R in DY1)								
AV Driving	Measure	Reviewer Status	AVs Awarded						
	Age-adjusted preventable hospitalizations rate per 10,000 - Aged 18+ years – Ratio of Hispanics to White non-Hispanics	Pass & Ongoing	1						
	Asthma emergency department visit rate per 10,000	Pass & Ongoing	1						
	Page 60								



Print

Achievement Value (AV) Scorecard DY1, Q3 October 1, 2015 - December 31, 2015 Montefiore Medical Center - Project 4.b.ii

	Time		
	Asthma emergency department visit rate per 10,000 - Aged 0-4 years	Pass & Ongoing	1
	Percentage of adults who are obese	Pass & Ongoing	1
	Percentage of adults who receive a colorectal cancer screening based on the most recent guidelines - Aged 50-75 years	Pass & Ongoing	1
	no years		
	Percentage of adults with health insurance - Aged 18- 64 years	Pass & Ongoing	1
	Percentage of children and adolescents who are obese	Pass & Ongoing	1
	Percentage of premature death (before age 65 years)	Pass & Ongoing	1
	Percentage of premature death (before age 65 years) – Ratio of Black non-Hispanics to White non-Hispanics	Pass & Ongoing	1
	Percentage of premature death (before age 65 years) – Ratio of Hispanics to White non-Hispanics	Pass & Ongoing	1
	Age-adjusted heart attack hospitalization rate per 10,000	Pass & Ongoing	1
	2 64		





Save & Return Print

Achievement Value (AV) Scorecard DY1, Q3 October 1, 2015 - December 31, 2015 Montefiore Medical Center - Project 4.b.ii

	Rate of hospitalizations for short-term complications of diabetes per 10,000 – Aged 18+ years	Pass & Ongoing	1
	Rate of hospitalizations for short-term complications of diabetes per 10,000 - Aged 6- 17 years	Pass & Ongoing	1
	Age-adjusted percentage of adults who have a regular health care provider - Aged 18+ years	Pass & Ongoing	1
	Age-adjusted preventable hospitalizations rate per 10,000 - Aged 18+ years	Pass & Ongoing	1
	Age-adjusted preventable hospitalizations rate per 10,000 - Aged 18+ years – Ratio of Black non-Hispanics to White non-Hispanics	Pass & Ongoing	1
Total			