

New York State Department of Health Delivery System Reform Incentive Payment (DSRIP) Program

Print Summary

Print All

Achievement Value (AV) Scorecard Advocate Community Providers, Inc.


	PPS Information						
Quarter	DY2, Q4 January 1, 2017 - March 31, 2017 (Payment Quarter)						
PPS	Advocate Community Providers, Inc.						
PPS Number	25						

Achiev	ement Value	Achievement Value (AV) Scorecard Summary										
		AV [Data		Payment Data							
Project Link (click on the purple link below to access each individual project report)	AVs Available	AVs Awarded	AV Adjustment	Net AVs Awarded	DY2 Q4 Payment Available	DY2 Q4 Payment Earned						
Domain I Organizational (All Projects)	5.00	5.00	0.00	5.00	Organization embedded v project's p	vithin each						
2.a.i	21.00	21.00	0.00	21.00	\$5,045,019	\$5,045,019						
2.a.iii	22.00	22.00	0.00	22.00	\$4,094,313	\$4,094,313						
2.b.iii	22.00	22.00	0.00	22.00	\$3,570,707	\$3,570,707						
2.b.iv	22.00	22.00	0.00	22.00	\$3,838,012	\$3,838,012						
3.a.i	17.00	13.00	0.00	13.00	\$4,478,841	\$3,445,262						
3.b.i	14.00	14.00	0.00	14.00	\$3,501,563	\$3,501,563						
3.c.i	13.00	12.00	0.00	12.00	\$3,615,109	\$1,946,597						
3.d.iii	15.00	13.00	0.00	13.00	\$3,694,541	\$3,024,651						



New York State Department of Health Delivery System Reform Incentive Payment (DSRIP) Program

Print Summary Print All					ment Value (A Community Pı	•
4.b.i	14.00	14.00	0.00	14.00	\$2,210,472	\$2,210,472
4.b.ii	21.00	21.00	0.00	21.00	\$1,633,827	\$1,633,827
AV Adjustments (Column F)						
Total	181.00	174.00	0.00	174.00	\$35.682.405	\$32.310.425





Print

Achievement Value (AV) Scorecard DY2, Q4 January 1, 2017 - March 31, 2017 (Payment Advocate Community Providers, Inc. - Domain 1 Organizational AVs

Do	omain I Organizati	onal Scoresheet				
Domain I Organizational	Review Status	AVs Available	AVs Awarded	Adjustments	Net AVs	AV
Workforce Strategy	Complete	1.00	1.00	0.00	1.00	100%
Section 01 - Budget	Complete	1.00	1.00	0.00	1.00	100%
Section 02 - Governance	Complete	1.00	1.00	0.00	1.00	100%
Section 03 - Financial Sustainability	Complete	1.00	1.00	0.00	1.00	100%
Section 04 - Cultural Competency & Health Literacy	Complete	1.00	1.00	0.00	1.00	100%
Section 05 - IT Systems and Processes	Complete	N/A	N/A	N/A	N/A	N/A
Section 06 - Performance Reporting	Complete	N/A	N/A	N/A	N/A	N/A
Section 07 - Practitioner Engagement	Complete	N/A	N/A	N/A	N/A	N/A
Section 08 - Population Health Management	Complete	N/A	N/A	N/A	N/A	N/A
Section 09 - Clinical Integration	Complete	N/A	N/A	N/A	N/A	N/A
Section 10 - General Project Reporting	Complete	N/A	N/A	N/A	N/A	N/A
Total	Complete	5.00	5.00	0.00	5.00	100%

Net Organizational AVs Awarded: 5 out of 5

Hide Reviewer Comments

	Workforce Strategy									
Process Measure	AV Driving	Milestone	Required Due Date	Committed Due Date	Milestone Status	Reviewer Status	AV Awarde			
	•	Workforce Strategy Spend (Baseline)	N/A	N/A	Completed	Pass & Complete				
Workforce Strategy Budget Updates										



Print

	Define target workforce state (in line with DSRIP program's goals)	9/30/2016	N/A	Completed	Pass & Complete			
Additional Workforce Strategy	Create a workforce transition roadmap for achieving defined target workforce	9/30/2016	N/A	Completed	Pass & Complete			
	3. Perform detailed gap analysis between current state assessment of workforce	9/30/2016	N/A	Completed	Pass & Complete			
	and projected future state		·	·	· ·			
Budget Updates								
(non AV-	4. Produce a compensation and benefit analysis, covering impacts on both							
driving)	retrained and redeployed staff, as well as new hires, particularly focusing on full and	9/30/2016	N/A	Completed	Pass & Complete			
	partial placements							
	5. Develop training strategy	9/30/2016	N/A	Completed	Pass & Complete			
	Major Risks to Implementation & Risk Mitigation Strategies	N/A	N/A	In Process	Pass & Ongoing			
	<u> </u>							



Print

	-	Major Dependencies on Organizational	N/A	N/A	la Danna	Dass & Ongoing	
		Workstreams	N/A	N/A	In Process	Pass & Ongoing	
Additional Workforce	•	Roles and Responsibilities	N/A	N/A	In Process	Pass & Ongoing	
Strategy Topic Areas	•	Key Stakeholders	N/A	N/A	In Process	Pass & Ongoing	N/A
	•	IT Expectations	N/A	N/A	In Process	Pass & Ongoing	
	•	Progress Reporting	N/A	N/A	In Process	Pass & Ongoing	
			Total				1

			Section 01	Budget			
Process Measure	AV Driving	Milestone	Required Due Date	Committed Due Date	Milestone Status	Reviewer Status	AV Awarded
		Module 1.1 - PPS Budget Report (Baseline)	Ongoing	N/A	Completed	Pass & Complete	



	PIIII					
		Module 1.2 - PPS Budget Report (Quarterly	Ongoing	N/A	In Process	Pass & Ongoing
Quarterly Project						
Reports, Project Budget and Flow of Funds		Module 1.3 - PPS Flow of Funds (Baseline)	Ongoing	N/A	Completed	Pass & Ongoing
				•		
		Module 1.4 - PPS Flow of Funds (Quarterly)	Ongoing	N/A	In Process	Pass & Ongoing
		Quarterly Progress Reports	N/A	N/A	In Process	Pass & Ongoing
			Total			

	Section 02 Governance								
Process Measure	AV Driving	Milestone	Required Due Date	Committed Due Date	Milestone Status	Reviewer Status	AV Awarded		
		1. Finalize governance structure and subcommittee structure	9/30/2015	9/30/2015	Completed	Pass & Complete			
		2. Establish a clinical governance							
Governance		structure, including clinical quality	9/30/2015	9/30/2015	Completed	Pass & Complete			
Structure		committees for each DSRIP project							



Print

Updates						
		Finalize bylaws and policies or Committee Guidelines where applicable	9/30/2015	9/30/2015	Completed	Pass & Complete
Governance Process	ice	4. Establish governance structure reporting and monitoring processes	12/31/2015	12/31/2015	Completed	Pass & Complete
Ipdate						
	•	5. Finalize community engagement plan, including communications with the public and non-provider organizations (e.g. schools, churches, homeless services,	9/30/2015	9/30/2015	Completed	Pass & Complete
		6. Finalize partnership agreements or contracts with CBOs	N/A	N/A	In Process	Pass & Ongoing
Additional -						
Governance Milestones (non AV- driving)	•	7. Finalize agency coordination plan aimed at engaging appropriate public sector agencies at state and local levels (e.g. local departments of health and	N/A	N/A	In Process	Pass & Ongoing
uriving)						
		8. Finalize workforce communication and engagement plan	12/31/2016	N/A	Completed	Pass & Complete



Print

	9. Inclusion of CBOs in PPS Implementation	N/A	N/A	In Process	Pass & Ongoing		
	Major Risks to Implementation & Risk Mitigation Strategies	N/A	N/A	In Process	Pass & Ongoing		
	Major Dependencies on Organizational Workstreams	N/A	N/A	In Process	Pass & Ongoing		
	Roles and Responsibilities	N/A	N/A	In Process	Pass & Ongoing		
Additional Governance							
Topic Areas	Key Stakeholders	N/A	N/A	In Process	Pass & Ongoing	N/A	
	IT Expectations	N/A	N/A	In Process	Pass & Ongoing		
	Progress Reporting	N/A	N/A	In Process	Pass & Ongoing		
		Total				1	



Print

Process Measure	AV Driving	Milestone	Required Due Date	Committed Due Date	Milestone Status	Reviewer Status	AV Awarded
		1. Finalize PPS finance structure, including reporting structure	12/31/2015	12/31/2015	Completed	Pass & Complete	
	•	2. Perform network financial health current state assessment and develop financial sustainability strategy to address key issues.	3/31/2016	3/31/2016	Completed	Pass & Complete	
Financial Stability							1
Update		3. Finalize Compliance Plan consistent with New York State Social Services Law 363-d	12/31/2015	12/31/2015	Completed	Pass & Complete	1
		4. Develop a Value Based Needs Assessment ("VNA")	3/31/2017	3/31/2017	Completed	Pass & Complete	
		Major Risks to Implementation & Risk Mitigation Strategies	N/A	N/A	In Process	Pass & Ongoing	
		Major Dependencies on Organizational Workstreams	N/A	N/A	In Process	Pass & Ongoing	



	Print						
		Roles and Responsibilities	N/A	N/A	In Process	Pass & Ongoing	
Additional Financial							
Stability Topic Areas		Key Stakeholders	N/A	N/A	In Process	Pass & Ongoing	
		IT Expectations	N/A	N/A	In Process	Pass & Ongoing	
		Progress Reporting	N/A	N/A	In Process	Pass & Ongoing	
			Total				

		Section 04	Cultural Compe	tency & Health	Literacy		
Process Measure	AV Driving	Milestone	Required Due Date	Committed Due Date	Milestone Status	Reviewer Status	AV Awarded
		1. Finalize cultural competency / health literacy strategy.	12/31/2015	12/31/2015	Completed	Pass & Complete	
Cultural Competency /Health Literacy		2. Develop a training strategy focused on addressing the drivers of health disparities (beyond the availability of language-appropriate material).	6/30/2016	6/30/2016	Completed	Pass & Complete	1



Save & Return Print

Additional		Roles and Responsibilities	N/A	N/A	In Process	Pass & Ongoing	
Cultural Competency /Health Literacy		Key Stakeholders	N/A	N/A	In Process	Pass & Ongoing	N/A
Topic Areas							
		IT Expectations	N/A	N/A	In Process	Pass & Ongoing	
		Progress Reporting	N/A	N/A	In Process	Pass & Ongoing	
	•		Total	ı			1

Section 05 IT Systems and Processes								
Process	AV	Milestone	Required Due	Committed Due	Milestone	Reviewer Status	AV Awarded	
Measure	Driving	Willestoffe	Date	Date	Status	Reviewer Status	AV Awarueu	



Print

	•	1. Perform current state assessment of IT capabilities across network, identifying any critical gaps, including readiness for data sharing and the implementation of interoperable IT platform(s).	3/31/2016	N/A	Completed	Pass & Complete	
	•	Develop an IT Change Management Strategy.	3/31/2016	N/A	Completed	Pass & Complete	
IT Systems and Processes	•	3. Develop roadmap to achieving clinical data sharing and interoperable systems across PPS network	3/31/2016	N/A	Completed	Pass & Complete	N/A
	•	4. Develop a specific plan for engaging attributed members in Qualifying Entities	6/30/2016	N/A	Completed	Pass & Complete	
	•	5. Develop a data security and confidentiality plan.	N/A	N/A	In Process	Pass & Ongoing	
	•	Major Risks to Implementation & Risk Mitigation Strategies	N/A	N/A	In Process	Pass & Ongoing	
		Major Dependencies on Organizational Workstreams	N/A	N/A	In Process	Pass & Ongoing	



	Print			AUVOC	ate community i	Providers, Inc Domain 1 Orga	iilizationai At
Additional							
IT Systems		Roles and Responsibilities	N/A	N/A	In Process	Pass & Ongoing	N/A
Processes Topic Areas							NA
Topic Areas		Key Stakeholders	N/A	N/A	In Process	Pass & Ongoing	
		Progress Reporting	N/A	N/A	In Process	Pass & Ongoing	
			Total				0

		Sec	ction 06 Perform	ance Reporting			
Process Measure	AV Driving	Milestone	Required Due Date	Committed Due Date	Milestone Status	Reviewer Status	AV Awarded
		Establish reporting structure for PPS-wide performance reporting and communication.	3/31/2016	N/A	Completed	Pass & Complete	N/A
Performanc e Reporting		2. Develop training program for organizations and individuals throughout the network, focused on clinical quality and performance reporting.	3/31/2016	N/A	Completed	Pass & Complete	N/A



Save & Return Print

		Major Risks to Implementation & Risk Mitigation Strategies	N/A	N/A	In Process	Pass & Ongoing	
		Mitigation Strategies					
	•	Major Dependencies on Organizational Workstreams	N/A	N/A	In Process	Pass & Ongoing	
		Roles and Responsibilities	N/A	N/A	In Process	Pass & Ongoing	
dditional erformanc							N/A
Reporting opic Areas		Key Stakeholders	N/A	N/A	In Process	Pass & Ongoing	
		IT Expectations	N/A	N/A	In Process	Pass & Ongoing	
-			I				
		Progress Reporting	N/A	N/A	In Process	Pass & Ongoing	
			Total				0

	Section 07 Practitioner Engagement									
Process Measure	AV Driving	Milestone	Required Due Date	Committed Due Date	Milestone Status	Reviewer Status	AV Awarded			
		1. Develop Practitioners communication and engagement plan.	9/30/2015	9/30/2015	Completed	Pass & Complete				



Print

Practitioner Engagement	•	2. Develop training / education plan targeting practioners and other professional groups, designed to educate them about the DSRIP program and your PPS-specific quality improvement agenda.	12/31/2015	12/31/2015	Completed	Pass & Complete	N/A
		Major Risks to Implementation & Risk Mitigation Strategies	N/A	N/A	In Process	Pass & Ongoing	
		<u> </u>					
•		Major Dependencies on Organizational Workstreams	N/A	N/A	In Process	Pass & Ongoing	
		Roles and Responsibilities	N/A	N/A	In Process	Pass & Ongoing	
dditional ractitioner							N1/ 0
ngagement opic Areas		Key Stakeholders	N/A	N/A	In Process	Pass & Ongoing	N/A
		IT Expectations	N/A	N/A	In Process	Pass & Ongoing	
		Progress Reporting	N/A	N/A	In Process	Pass & Ongoing	



Save & Return

Print

Achievement Value (AV) Scorecard DY2, Q4 January 1, 2017 - March 31, 2017 (Payment Advocate Community Providers, Inc. - Domain 1 Organizational AVs

Total 0

		Section	08 Population I	Health Managem	nent		
Process Measure	AV Driving	Milestone	Required Due Date	Committed Due Date	Milestone Status	Reviewer Status	AV Awarded
		Develop population health management roadmap.	6/30/2016	N/A	Complete	Pass & Complete	N/A
Population							14/71
Health		2. Finalize PPS-wide bed reduction plan.	3/31/2017	N/A	Complete	Pass & Complete	N/A
		Major Risks to Implementation & Risk Mitigation Strategies	N/A	N/A	In Process	Pass & Ongoing	
		Major Dependencies on Organizational Workstreams	N/A	N/A	In Process	Pass & Ongoing	
		Roles and Responsibilities	N/A	N/A	In Process	Pass & Ongoing	
Additional Population Health Topic Areas							N/A
		Key Stakeholders	N/A	N/A	In Process	Pass & Ongoing	14/7



Print			Aavoco	ate Community	Providers, Inc Domain 1 Orga	nızat
	IT Expectations	N/A	N/A	In Process	Pass & Ongoing	
		<u>'</u>				
	Progress Reporting	N/A	N/A	In Process	Pass & Ongoing	
		Total				

		:	Section 09 Clinic	al Integration			
Process Measure	AV Driving	Milestone	Required Due Date	Committed Due Date	Milestone Status	Reviewer Status	AV Awarded
		1. Perform a clinical integration 'needs assessment'.	6/30/216	6/30/216	Completed	Pass & Complete	N/A
Clinical			•				IN/A
Integration		2. Develop a Clinical Integration strategy.	N/A	N/A	In Process	Pass & Ongoing	N/A
							19/7
		Major Risks to Implementation & Risk Mitigation Strategies	N/A	N/A	In Process	Pass & Ongoing	
		Major Dependencies on Organizational Workstreams	N/A	N/A	In Process	Pass & Ongoing	
		Roles and Responsibilities	N/A	N/A	In Process	Pass & Ongoing	



New York State Department of Health Delivery System Reform Incentive Payment (DSRIP) Program

Save & Return

	Print Advocate Community Providers, Inc Domain 1 Organi.								
Additional Clinical							N/A		
Integration Topic Areas		Key Stakeholders	N/A	N/A	In Process	Pass & Ongoing	NA		
		IT Expectations	N/A	N/A	In Process	Pass & Ongoing			
		Progress Reporting	N/A	N/A	In Process	Pass & Ongoing			
			Total				0		



New York State Department of Health Delivery System Reform Incentive Payment (DSRIP) Program

Save & Return

Print

AV Adjustment Scoresheet									
	AVs Per	Total	Total AVs	Total AV	Awarded	Adjusted	Net A	NVs Awarded	
Adjustment	Projects		Available	Net	Percentage	Aujusteu	Net	Percentage AV	
	Project	Selected	Available	Awarded	AV	Avs	Awarded	reiteiltage Av	
Organizational Adjustments (applied to all projects)	5.00	10.00	50.00	50.00	100%	0.00	50.00	100%	
Project Adjustments (applied to one project only)	Various	10.00	131.00	124.00	95%	0.00	124.00	95%	
Total				174.00	96%	0.00	174.00	96%	

Hic	de Reviewer Comments	Organizational	Project Adjustments				
	No AV Adjustments						
	Please note that there are no AV adjustments for Advocate Community Providers, Inc. in DY2, Q1						



Print

Achievement Value (AV) Scorecard DY2, Q4 January 1, 2017 - March 31, 2017 (Payment Quarter)

Advocate Community Providers, Inc. - Project 2.a.i

	Project Snapshot					
Project Domain	Project Domain System Transformation Projects (Domain 2)					
Project ID	Project ID 2.a.i					
	Create an Integrated Delivery System focused on					
Project Title	Evidence Based Medicine and Population Health					
	Management					

Payment Snapshot	
DY2 Q4 Payment Available	\$ 5,045,019
DY2 Q4 Payment Earned	\$ 5,045,019

			2.a.i Scores	heet									
Domain	Component	Review Status	AVs Available	Net AVs Awarded	Percentage AV	Domain Funding % (DY2)	Domain Funding % (DY2, Q1)	Payment Available (\$)	Net Payment Earned (\$)				
	Domain 1 Organizational	Complete	5.00	5.00	100%	60%							
Domain 1	Project Implementation Speed	Complete	1.00	1.00	100%		0%	3,027,012	3,027,012				
	Patient Engagement Speed	N/A	0.00	0.00	0%								
	Domain 1 Subtotal		6.00	6.00	100%	60%	0%	3,027,012	3,027,012				
Domain 2	Domain 2 Pay for Reporting (P4R)	Complete	15.00	15.00	100%	40%	0%	2,018,008	2,018,008				
Domain 2	Domain 2 Pay for Performance (P4P)	N/A	N/A	N/A	N/A	0%	0%						
	Domain 2 Subtotal			15.00	100%	40%	0%	2,018,008	2,018,008				
Total Complete			21.00	21.00	100%	100%	0%	5,045,019	5,045,019				

Total Project 2.a.i AVs Awarded: 21 out of 21

Hide Reviewer Comments

	Domain 1 Project Milestones Project 2.a.i						
AV Driving	Project Requirement and Metric/Deliverable		Committed Due Date	Milestone Status	Reviewer Status	AVs Awarded	
	Module 1 - Major risks to implementation and mitigation strategies	Ongoing	N/A	In Process	Pass & Ongoing	N/A	
	Enter Reviewer Comment						

1.00



end of Demonstration Year (DY) 3.

Save & Return

Print

Achievement Value (AV) Scorecard DY2, Q4 January 1, 2017 - March 31, 2017 (Payment Quarter)

Advocate Community Providers, Inc. - Project 2.a.i


Module 2 - Project Implementation Speed

Ongoing N/A In Process Pass & Ongoing 1.00

Enter Reviewer Comment

Total

Domain 1 Project Prescribed Milestones Project 2.a.i Required Committed Milestone AVs **AV Driving** Project Requirement and Metric/Deliverable **Reviewer Status Due Date Due Date** Status Awarded 1. All PPS providers must be included in the Integrated Delivery System. The IDS should include all medical, behavioral, post-acute, long-term care, and community-based service providers within the PPS network; Pass & Ongoing In Process N/A additionally, the IDS structure must include payers and social service organizations, as necessary to support its strategy. Enter Reviewer Comment 2. Utilize partnering HH and ACO population health management systems and capabilities to implement the PPS' strategy towards evolving 3/31/2017 3/31/2017 Completed Pass & Complete 0.33 into an IDS. Enter Reviewer Comment 3. Ensure patients receive appropriate health care and community support, including medical and behavioral health, post-acute care, long Completed Pass & Complete 3/31/2017 | 3/31/2017 0.33 term care and public health services. Enter Reviewer Comment 4. Ensure that all PPS safety net providers are actively sharing EHR systems with local health information exchange/RHIO/SHIN-NY and sharing health information among clinical partners, including directed Pass & Ongoing N/A In Process exchange (secure messaging), alerts and patient record look up, by the






Save & Return

Print

	Enter Revie	wer Commen	t				
	5. Ensure that EHR systems used by participating safety net providers meet Meaningful Use and PCMH Level 3 standards and/or APCM by the end of Demonstration Year 3.			In Process	Pass & Ongoing	N/A	
	Enter Revie	wer Commen	t				
	6. Perform population health management by actively using EHRs and other IT platforms, including use of targeted patient registries, for all participating safety net providers.			In Process	Pass & Ongoing	N/A	
	Enter Revie	wer Commen	t				
•	7. Achieve 2014 Level 3 PCMH primary care certification and/or meet state-determined criteria for Advanced Primary Care Models for all participating PCPs, expand access to primary care providers, and meet EHR Meaningful Use standards by the end of DY 3.			In Process	Pass & Ongoing	N/A	
	Enter Revie	wer Commen	t				
	8. Contract with Medicaid Managed Care Organizations and other payers, as appropriate, as an integrated system and establish value-based payment arrangements.			In Process	Pass & Ongoing	N/A	
	Enter Revie	wer Commen	t				
	9. Establish monthly meetings with Medicaid MCOs to discuss utilization trends, performance issues, and payment reform.	3/31/2017	3/31/2017	Completed	Pass & Complete	0.33	
	Enter Revie	wer Commen	t				
	10. Re-enforce the transition towards value-based payment reform by aligning provider compensation to patient outcomes.			In Process	Pass & Ongoing	N/A	
	Enter Reviewer Comment						






Save & Return Print

11. Engage patients in the integrated delivery system through outreach and navigation activities, leveraging community health workers, peers, and culturally competent community-based organizations, as		Completed	Pass & Complete	N/A
Enter Review	er Comment			
Total				1.00

	Domain 2 Pay for Performance and Pay for Reporting Project (all Milestones are P4R in	DY2)	
AV Driving	Measure	Reviewer Status	AVs Awarded
	Adult Access to Preventive or Ambulatory Care - 20 to 44 years	Pass & Ongoing	0.3333333
	Enter Reviewer Comment		
	Adult Access to Preventive or Ambulatory Care - 45 to 64 years	Pass & Ongoing	0.3333333
	Enter Reviewer Comment		
	Adult Access to Preventive or Ambulatory Care - 65 and older	Pass & Ongoing	0.3333333
	Enter Reviewer Comment		
	CAHPS Measures - Care Coordination with provider up-to-date about care received from other providers	Pass & Ongoing	1
	Enter Reviewer Comment		
	Children's Access to Primary Care- 12 to 19 years	Pass & Ongoing	0.25
	Enter Reviewer Comment		






Achievement Value (AV) Scorecard DY2, Q4 January 1, 2017 - March 31, 2017 (Payment Quarter)

Advocate Community Providers, Inc. - Project 2.a.i

Print Pass & Ongoing Children's Access to Primary Care- 12 to 24 months 0.25 Enter Reviewer Comment Children's Access to Primary Care- 25 months to 6 years Pass & Ongoing 0.25 Enter Reviewer Comment Children's Access to Primary Care- 7 to 11 years Pass & Ongoing 0.25 Enter Reviewer Comment Getting Timely Appointments, Care and information (Q6, 8, 10, and 12) Pass & Ongoing 0.5 Enter Reviewer Comment Helpful, Courteous, and Respectful Office Staff (Q24 and 25) Pass & Ongoing 0.5 Enter Reviewer Comment H-CAHPS – Care Transition Metrics Pass & Ongoing 1 Enter Reviewer Comment Medicaid Spending on ER and Inpatient Services ± Pass & Ongoing 1 Enter Reviewer Comment Medicaid spending on Primary Care and community based behavioral health care Pass & Ongoing 1





Save & Return

Print

Enter Reviewer Comment		
PDI 90– Composite of all measures +/-	Pass & Ongoing	1
Enter Reviewer Comment		
Percent of eligible providers with participating agreements with RHIOs, meeting Meaningful Use criteria and able to participate in bidirectional exchange	Pass & Ongoing	1
Enter Reviewer Comment		
Percent of PCP meeting PCMH (NCQA) or Advance Primary Care (SHIP) standards	Pass & Ongoing	1
Enter Reviewer Comment		
Percent of total Medicaid provider reimbursement received through sub-capitation or other forms of non-FFS reimbursement	Pass & Ongoing	1
Enter Reviewer Comment		
Potentially Avoidable Emergency Room Visits	Pass & Ongoing	1
Enter Reviewer Comment		
Potentially Avoidable Readmissions	Pass & Ongoing	1
Enter Reviewer Comment		
PQI 90 – Composite of all measures +/-	Pass & Ongoing	1
Enter Reviewer Comment		



New York State Department of Health Delivery System Reform Incentive Payment (DSRIP) Program

Save & Return Print

Primary Care - Length of Relationship - Q3	Pass & Ongoing	0.5
Enter Reviewer Comment		
Primary Care - Usual Source of Care - Q2	Pass & Ongoing	0.5
Enter Reviewer Comment		
Total		15.00



Print

Achievement Value (AV) Scorecard DY2, Q4 January 1, 2017 - March 31, 2017 (Payment Quarter)

Advocate Community Providers, Inc. - Project 2.a.iii

Project Snapshot					
Project Domain System Transformation Projects (Domain 2)					
Project ID	2.a.iii				
	Health Home At-Risk Intervention Program:				
Project Title	Proactive management of higher risk patients not				
	currently eligible for Health Homes through access				

Payment Snapshot	
DY2 Q4 Payment Available	\$ 4,094,313
DY2 Q4 Payment Earned	\$ 4,094,313

	2.a.iii Scoresheet															
Domain	Component	Review Status	AVs Available	Net AVs Awarded	Percentage AV	Domain Funding % (DY2)	Domain Funding % (DY2, Q4)	Payment Available (\$)	Net Payment Earned (\$)							
	Domain 1 Organizational	Complete	5.00	5.00	100%	60%										
Domain 1	Project Implementation Speed	Complete	1.00	1.00	100%		30%	2,456,588	2,456,588							
	Patient Engagement Speed	Complete	1.00	1.00	100%											
	Domain 1 Subtotal		7.00	7.00	100%	60%	30%	2,456,588	2,456,588							
Domain 2	Domain 2 Pay for Reporting (P4R)	Complete	15.00	15.00	100%	40%	20%	1,637,725	1,637,725							
Domain 2	Domain 2 Pay for Performance (P4P)	N/A	N/A	N/A	N/A	0%	0%	-	-							
Domain 2 Subtotal			15.00	15.00	100%	40%	20%	1,637,725	1,637,725							
	Total	Complete	22.00	22.00	100%	100%	50%	4,094,313	4,094,313							

Total Project 2.a.iii AVs Awarded: 22 out of 22

Hide Reviewer Comments

	Domain 1 Project Milestones Project 2.a.iii						
AV Driving Project Requirement and Metric/Deliverable				Milestone Status	Reviewer Status	AVs Awarded	
	Module 1 - Major risks to implementation and mitigation strategies	Ongoing	N/A	In Process	Pass & Ongoing	N/A	



Print				•	-	
Enter Reviewer Comment						
Module 2 - Project Implementation Speed	Ongoing	N/A	In Process	Pass & Ongoing	1.00	
Enter Reviewer Comment						
Module 3 - Patient Engagement Speed	Ongoing	N/A	In Process	Pass & Ongoing	1.00	
Enter Reviewer Comment						
Total					2.00	

	Domain 1 Project Prescribed Milestones Project 2.a.iii							
AV Driving	Project Requirement and Metric/Deliverable	Required Due Date	Committed Due Date	Milestone Status	Reviewer Status	AVs Awarded		
	1. Develop a Health Home At-Risk Intervention Program, utilizing participating HHs as well as PCMH/APC PCPs in care coordination within the program.	3/31/2017	3/31/2017	Completed	Pass & Complete	0.25		
	Enter Reviewer Comment							
•	2. Ensure all primary care providers participating in the project meet NCQA (2011) accredited Patient Centered Medical Home, Level 3 standards and will achieve NCQA 2014 Level 3 PCMH and/or Advanced Primary Care accreditation by Demonstration Year (DY) 3.			In Process	Pass & Ongoing	N/A		
	Enter Reviewer Comment							
•	3. Ensure that all participating safety net providers are actively sharing EHR systems with local health information exchange/RHIO/SHIN-NY and sharing health information among clinical partners, including direct exchange (secure messaging), alerts and patient record look up.			In Process	Pass & Ongoing	N/A		



Print

	riiit						
	Enter Revie	ewer Commer	nt				
	4. Ensure that EHR systems used by participating safety net providers meet Meaningful Use and PCMH Level 3 standards and/or APCM.			In Process	Pass & Ongoing	N/A	
	Enter Revie	ewer Commen	rt				
	5. Perform population health management by actively using EHRs and other IT platforms, including use of targeted patient registries, for all participating safety net providers.			In Process	Pass & Ongoing	N/A	
	Enter Revie	ewer Commer	t				
	6. Develop a comprehensive care management plan for each patient to engage him/her in care and to reduce patient risk factors.			In Process	Pass & Ongoing	N/A	
	Enter Revie	ewer Commer	t				
	7. Establish partnerships between primary care providers and the local Health Home for care management services. This plan should clearly delineate roles and responsibilities for both parties.	3/31/2017	3/31/2017	Completed	Pass & Complete	0.25	
	Enter Reviewer Comment						
•	8. Establish partnerships between the primary care providers, in concert with the Health Home, with network resources for needed services. Where necessary, the provider will work with local government units (such as SPOAs and public health departments).	3/31/2017	3/31/2017	Completed	Pass & Ongoing	0.25	
Enter Reviewer Comment							
•	9. Implement evidence-based practice guidelines to address risk factor reduction as well as to ensure appropriate management of chronic diseases. Develop educational materials consistent with cultural and linguistic needs of the population.	3/31/2017	3/31/2017	Completed	Pass & Ongoing	0.25	



Achievement Value (AV) Scorecard DY2, Q4 January 1, 2017 - March 31, 2017 (Payment Quarter)

Advocate Community Providers, Inc. - Project 2.a.iii

Print

Enter Reviewer Comment	
Total	1.00

	Domain 2 Pay for Performance and Pay for Reporting Project 2.a.iii (all Milestones are P4R in DY2)					
AV Driving	Measure	Reviewer Status	AVs Awarded			
	Adult Access to Preventive or Ambulatory Care - 20 to 44 years	Pass & Ongoing	0.3333333			
	Enter Reviewer Comment					
	Adult Access to Preventive or Ambulatory Care - 45 to 64 years	Pass & Ongoing	0.3333333			
	Enter Reviewer Comment					
	Adult Access to Preventive or Ambulatory Care - 65 and older	Pass & Ongoing	0.3333333			
	Enter Reviewer Comment					
	CAHPS Measures - Care Coordination with provider up-to-date about care received from other providers	Pass & Ongoing	1			
	Enter Reviewer Comment					
	Children's Access to Primary Care- 12 to 19 years	Pass & Ongoing	0.25			
	Enter Reviewer Comment					
	Children's Access to Primary Care- 12 to 24 months	Pass & Ongoing	0.25			



Print

Enter Reviewer Comment		
Children's Access to Primary Care- 25 months to 6 years	Pass & Ongoing	0.25
Enter Reviewer Comment		
Children's Access to Primary Care- 7 to 11 years	Pass & Ongoing	0.25
Enter Reviewer Comment		
Getting Timely Appointments, Care and information (Q6, 8, 10, and 12)	Pass & Ongoing	0.5
Enter Reviewer Comment		
Helpful, Courteous, and Respectful Office Staff (Q24 and 25)	Pass & Ongoing	0.5
Enter Reviewer Comment		
H-CAHPS – Care Transition Metrics	Pass & Ongoing	1
Enter Reviewer Comment		
Medicaid Spending on ER and Inpatient Services ±	Pass & Ongoing	1
Enter Reviewer Comment		
Medicaid spending on Primary Care and community based behavioral health care	Pass & Ongoing	1
Enter Reviewer Comment		
PDI 90– Composite of all measures +/-	Pass & Ongoing	1



Print

Enter Reviewer Comment		
Percent of eligible providers with participating agreements with RHIOs, meeting Meaningful Use criteria and able to participate in bidirectional exchange	Pass & Ongoing	1
Enter Reviewer Comment		
Percent of PCP meeting PCMH (NCQA) or Advance Primary Care (SHIP) standards	Pass & Ongoing	1
Enter Reviewer Comment		
Percent of total Medicaid provider reimbursement received through sub-capitation or other forms of non-FFS reimbursement	Pass & Ongoing	1
Enter Reviewer Comment		
Potentially Avoidable Emergency Room Visits	Pass & Ongoing	1
Enter Reviewer Comment		
Potentially Avoidable Readmissions	Pass & Ongoing	1
Enter Reviewer Comment		
PQI 90 – Composite of all measures +/-	Pass & Ongoing	1
Enter Reviewer Comment		
Primary Care - Length of Relationship - Q3	Pass & Ongoing	0.5
Enter Reviewer Comment		



New York State Department of Health Delivery System Reform Incentive Payment (DSRIP) Program

Save	& Return

Primary Care - Usual Source of Care - Q2	Pass & Ongoing	0.5
Enter Reviewer Comment		
Total		15.00



Print

Achievement Value (AV) Scorecard DY2, Q4 January 1, 2017 - March 31, 2017 (Payment Quarter)

Advocate Community Providers, Inc. - Project 2.b.iii

Project Snapshot				
Project Domain	System Transformation Projects			
Project ID	2.b.iii			
Project Title	ED care triage for at-risk populations			

Payment Snapshot	
DY2 Q4 Payment Available	\$ 3,570,707
DY2 Q4 Payment Earned	\$ 3,570,707

	2.b								
Domain	Component	Review Status	AVs Available	Net AVs Awarded	Percentage AV	Domain Funding % (DY2)	Domain Funding % (DY2, Q4)	Payment Available (\$)	Net Payment Earned (\$)
	Domain 1 Organizational	Complete	5.00	5.00	100%	60%	30%	2,142,424	
Domain 1	Project Implementation Speed	Complete	1.00	1.00	100%				2,142,424
	Patient Engagement Speed	Complete	1.00	1.00	100%				
	Domain 1 Subtotal		7.00	7.00	100%	60%	30%	2,142,424	2,142,424
Domain 2	Domain 2 Pay for Reporting (P4R)	Complete	15.00	15.00	100%	40%	20%	1,428,283	1,428,283
Domain 2	Domain 2 Pay for Performance (P4P)	N/A	N/A	N/A	N/A	0%	0%	-	-
Domain 2 Subtotal		15.00	15.00	100%	40%	20%	1,428,283	1,428,283	
	Total	Complete	22.00	22.00	100%	100%	50%	3,570,707	3,570,707

Total Project 2.b.iii AVs Awarded: 22 out of 22

Hide Reviewer Comments

	Domain 1 Project Milestones Project 2.b.iii					
AV Driving	Project Requirement and Metric/Deliverable	Required Due Date	Committed Due Date	Milestone Status	Reviewer Status	AVs Awarded
	Module 1 - Major risks to implementation and mitigation strategies	Ongoing	N/A	In Process	Pass & Ongoing	N/A



Print				,		
Enter Reviewer Comment						
Module 2 - Project Implementation Speed	Ongoing	N/A	In Process	Pass & Ongoing	1.00	
Enter Revie	ewer Commen	t				
Module 3 - Patient Engagement Speed	Ongoing	N/A	In Process	Pass & Ongoing	1	
Enter Reviewer Comment						
Total					2.00	

	Domain 1 Project Prescribed M	ilestones Pr	oject 2.b.iii			
AV Driving	Project Requirement and Metric/Deliverable	Required Due Date	Committed Due Date	Milestone Status	Reviewer Status	AVs Awarded
	Establish ED care triage program for at-risk populations			In Process	Pass & Ongoing	N/A
	Enter Revie	wer Commen	nt			
•	2. Participating EDs will establish partnerships to community primary care providers with an emphasis on those that are PCMHs and have open access scheduling. a. Achieve NCQA 2014 Level 3 Medical Home standards or NYS Advanced Primary Care Model standards by the end of DSRIP Year 3. b. Develop process and procedures to establish connectivity between the emergency department and community primary care providers.			In Process	Pass & Ongoing	N/A
	Enter Revie	wer Commen	nt			



Print		Α	dvocate Com	munity Providers, Inc F	Project 2.b.iii
3. For patients presenting with minor illnesses who do not have a					
primary care provider:					
a. Patient navigators will assist the presenting patient to receive an					
immediate appointment with a primary care provider, after required					
medical screening examination, to validate a non-emergency need.			In Process	Pass & Ongoing	N/A
b. Patient navigator will assist the patient with identifying and accessing					
needed community support resources.					
c. Patient navigator will assist the member in receiving a timely					
appointment with that provider's office (for patients with a primary care					
Enter Revie	wer Commen	t			
4. Established protocols allowing ED and first responders - under					
supervision of the ED practitioners - to transport patients with non-acute	2/24/2047	2/24/2047		Dans Q Ou sains	0.50
disorders to alternate care sites including the PCMH to receive more	3/31/2017	3/31/2017	Completed	Pass & Ongoing	0.50
appropriate level of care. (This requirement is optional.)					
Enter Revie	wer Commen	t			
5. Use EHRs and other technical platforms to track all patients engaged	3/31/2017	3/31/2017	Completed	Pass & Ongoing	0.50
in the project.	3,31,2017	3,31,2017	Completed	T doo a ongoing	0.50
Enter Reviewer Comment					
Total					1.00

	Domain 2 Pay for Performance and Pay for Reporting Project 2.b.iii (all Milestones are P4R in DY1)						
AV Driving	Measure	Reviewer Status	AVs Awarded				
	Adult Access to Preventive or Ambulatory Care - 20 to 44 years	Pass & Ongoing	0.3333333				
	Enter Reviewer Comment						



Print

Adult Access to Preventive or Ambulatory Care - 45 to 64 years	Pass & Ongoing	0.3333333
Enter Reviewer Comment		
Adult Access to Preventive or Ambulatory Care - 65 and older	Pass & Ongoing	0.3333333
Enter Reviewer Comment		
CAHPS Measures - Care Coordination with provider up-to-date about care received from other providers	Pass & Ongoing	1
Enter Reviewer Comment		
Children's Access to Primary Care- 12 to 19 years	Pass & Ongoing	0.25
Enter Reviewer Comment		
Children's Access to Primary Care- 12 to 24 months	Pass & Ongoing	0.25
Enter Reviewer Comment		
Children's Access to Primary Care- 25 months to 6 years	Pass & Ongoing	0.25
Enter Reviewer Comment		
Children's Access to Primary Care- 7 to 11 years	Pass & Ongoing	0.25
Enter Reviewer Comment		
Getting Timely Appointments, Care and information (Q6, 8, 10, and 12)	Pass & Ongoing	0.5



Drint

Print		
Enter Reviewer Comment		
Helpful, Courteous, and Respectful Office Staff (Q24 and 25)	Pass & Ongoing	0.5
Enter Reviewer Comment		
H-CAHPS – Care Transition Metrics	Pass & Ongoing	1
Enter Reviewer Comment		
Medicaid Spending on ER and Inpatient Services ±	Pass & Ongoing	1
Enter Reviewer Comment		
Medicaid spending on Primary Care and community based behavioral health care	Pass & Ongoing	1
Enter Reviewer Comment		
PDI 90– Composite of all measures +/-	Pass & Ongoing	1
Enter Reviewer Comment		
Percent of eligible providers with participating agreements with RHIOs, meeting Meaningful Use criteria and able to participate in bidirectional exchange	Pass & Ongoing	1
Enter Reviewer Comment		
Percent of PCP meeting PCMH (NCQA) or Advance Primary Care (SHIP) standards	Pass & Ongoing	1
Enter Reviewer Comment		



Print

Percent of total Medicaid provider reimbursement received through sub-capitation or other forms of non-FFS reimbursement	Pass & Ongoing	1
Enter Reviewer Comment		
Potentially Avoidable Emergency Room Visits	Pass & Ongoing	1
Enter Reviewer Comment		
Potentially Avoidable Readmissions	Pass & Ongoing	1
Enter Reviewer Comment		
PQI 90 – Composite of all measures +/-	Pass & Ongoing	1
Enter Reviewer Comment		
Primary Care - Length of Relationship - Q3	Pass & Ongoing	0.5
Enter Reviewer Comment		
Primary Care - Usual Source of Care - Q2	Pass & Ongoing	0.5
Enter Reviewer Comment		
Total		15.00



Print

Achievement Value (AV) Scorecard DY2, Q4 January 1, 2017 - March 31, 2017 (Payment Quarter)

Advocate Community Providers, Inc. - Project 2.b.iv

	Project Snapshot					
Project Domain System Transformation Projects (Domain 2)						
Project ID	2.b.iv					
Project Title	Care transitions intervention patients with a care transition plan developed prior to discharge.					

Payment Snapshot	
DY2 Q4 Payment Available	\$ 3,838,012
DY2 Q4 Payment Earned	\$ 3,838,012

	2								
Domain	Component	Review Status	AVs Available	Net AVs Awarded	Percentage AV	Domain Funding % (DY2)	Domain Funding % (DY2, Q4)	Payment Available (\$)	Net Payment Earned (\$)
	Domain 1 Organizational	Complete	5.00	5.00	100%			2,302,807	2,302,807
Domain 1	Project Implementation Speed	Complete	1.00	1.00	100%	60%	30%		
	Patient Engagement Speed	Complete	1.00	1.00	100%				
	Domain 1 Subtotal		7.00	7.00	100%	60%	30%	2,302,807	2,302,807
Domain 2	Domain 2 Pay for Reporting (P4R)	Complete	15.00	15.00	100%	40%	20%	1,535,205	1,535,205
Domain 2	Domain 2 Pay for Performance (P4P)	N/A	N/A	N/A	N/A	0%	0%	-	-
Domain 2 Subtotal			15.00	15.00	100%	40%	20%	1,535,205	1,535,205
	Total	Complete	22.00	22.00	100%	100%	50%	3,838,012	3,838,012

Total Project 2.b.iv AVs Awarded: 22 out of 22

Hide Reviewer Comments

I	Domain 1 Project Milestones Project 2.b.iv						
	AV Driving	Project Requirement and Metric/Deliverable	Required Due Date	Committed Due Date	Milestone Status	Reviewer Status	AVs Awarded
		Module 1 - Major risks to implementation and mitigation strategies	Ongoing	N/A	In Process	Pass & Ongoing	N/A



Print Print								
	Enter Reviewer Comment							
	Module 2 - Project Implementation Speed	Ongoing	N/A	In Process	Pass & Ongoing	1.00		
	Enter Reviewer Comment							
	Module 3 - Patient Engagement Speed	Ongoing	N/A	In Process	Pass & Ongoing	1		
Enter Reviewer Comment								
	Total							

	Domain 1 Project Prescribed M	ilestones Pr	oject 2.b.iv			
AV Driving	Project Requirement and Metric/Deliverable	Required Due Date	Committed Due Date	Milestone Status	Reviewer Status	AVs Awarded
	 Develop standardized protocols for a Care Transitions Intervention Model with all participating hospitals, partnering with a home care service or other appropriate community agency. 	3/31/2017	3/31/2017	Completed	Pass & Complete	0.14
	Enter Reviewer Comment					
	2. Engage with the Medicaid Managed Care Organizations and Health Homes to develop transition of care protocols that will ensure appropriate post-discharge protocols are followed.	3/31/2017	3/31/2017	Completed	Pass & Complete	0.14
	Enter Reviewer Comment					
•	3. Ensure required social services participate in the project.	3/31/2017	3/31/2017	Completed	Pass & Complete	0.14
	Enter Reviewer Comment					



Print

	A Taractain of any partners in the industrial and any interest of all and a	I				
	4. Transition of care protocols will include early notification of planned discharges and the ability of the transition care manager to visit the patient in the hospital to develop the transition of care services.	3/31/2017	3/31/2017	Completed	Pass & Complete	0.14
	Enter Revie	wer Commen	t			
	5. Protocols will include care record transitions with timely updates provided to the members' providers, particularly primary care provider.	3/31/2017	3/31/2017	Completed	Pass & Complete	0.14
	Enter Reviewer Comment					
	6. Ensure that a 30-day transition of care period is established.	3/31/2017	3/31/2017	Completed	Pass & Complete	0.14
	Enter Reviewer Comment					
	7. Use EHRs and other technical platforms to track all patients engaged in the project.	3/31/2017	3/31/2017	Completed	Pass & Complete	0.14
	Enter Reviewer Comment					
Total						1.00

	Domain 2 Pay for Performance and Pay for Reporting Project 2.b.iv (all Milestones are P4R in DY1)						
AV Driving	Measure	Reviewer Status	AVs Awarded				
•	Adult Access to Preventive or Ambulatory Care - 20 to 44 years	Pass & Ongoing	0.3333333				
	Enter Reviewer Comment						
	Adult Access to Preventive or Ambulatory Care - 45 to 64 years	Pass & Ongoing	0.3333333				
	Enter Reviewer Comment						



Print

Adult Access to Preventive or Ambulatory Care - 65 and older	Pass & Ongoing	0.3333333
Enter Reviewer Comment		
CAHPS Measures - Care Coordination with provider up-to-date about care received from other providers	Pass & Ongoing	1
Enter Reviewer Comment		
Children's Access to Primary Care- 12 to 19 years	Pass & Ongoing	0.25
Enter Reviewer Comment		
Children's Access to Primary Care- 12 to 24 months	Pass & Ongoing	0.25
Enter Reviewer Comment		
Children's Access to Primary Care- 25 months to 6 years	Pass & Ongoing	0.25
Enter Reviewer Comment		
Children's Access to Primary Care- 7 to 11 years	Pass & Ongoing	0.25
Enter Reviewer Comment		
Getting Timely Appointments, Care and information (Q6, 8, 10, and 12)	Pass & Ongoing	0.5
Enter Reviewer Comment		
Helpful, Courteous, and Respectful Office Staff (Q24 and 25)	Pass & Ongoing	0.5



Drint

Print		
Enter Reviewer Comment		
H-CAHPS – Care Transition Metrics	Pass & Ongoing	1
Enter Reviewer Comment		
Medicaid Spending on ER and Inpatient Services ±	Pass & Ongoing	1
Enter Reviewer Comment		
Medicaid spending on Primary Care and community based behavioral health care	Pass & Ongoing	1
Enter Reviewer Comment		
PDI 90– Composite of all measures +/-	Pass & Ongoing	1
Enter Reviewer Comment		
Percent of eligible providers with participating agreements with RHIOs, meeting Meaningful Use criteria and able to participate in bidirectional exchange	Pass & Ongoing	1
Enter Reviewer Comment		
Percent of PCP meeting PCMH (NCQA) or Advance Primary Care (SHIP) standards	Pass & Ongoing	1
Enter Reviewer Comment		
Percent of total Medicaid provider reimbursement received through sub-capitation or other forms of non-FFS reimbursement	Pass & Ongoing	1
Enter Reviewer Comment		



Print

Potentially Avoidable Emergency Room Visits	Pass & Ongoing	1
Enter Reviewer Comment		
Potentially Avoidable Readmissions	Pass & Ongoing	1
Enter Reviewer Comment		
PQI 90 – Composite of all measures +/-	Pass & Ongoing	1
Enter Reviewer Comment		
Primary Care - Length of Relationship - Q3	Pass & Ongoing	0.5
Enter Reviewer Comment		
Primary Care - Usual Source of Care - Q2	Pass & Ongoing	0.5
Enter Reviewer Comment		
Total		15.00



Print

Achievement Value (AV) Scorecard DY2, Q4 January 1, 2017 - March 31, 2017 (Payment Quarter)

Advocate Community Providers, Inc. - Project 3.a.i

	Project Snapshot								
Project Domain	Clinical Improvement Projects (Domain 3)								
Project ID	3.a.i								
Project Title	Integration of primary care and behavioral health services								

Payment Snapshot	
DY2 Q4 Payment Available	\$ 4,478,841
DY2 Q4 Payment Earned	\$ 3,445,262

	3.a.i Scoresheet								
Domain	Component	Review Status	AVs Available	Net AVs Awarded	Percentage AV	Domain Funding % (DY2)	Domain Funding % (DY2, Q4)	Payment Available (\$)	Net Payment Earned (\$)
	Domain 1 Organizational	Complete	5.00	5.00	100%			2,067,157	
Domain 1	Project Implementation Speed	Complete	1.00	1.00	100%	60%	30%		2,067,157
	Patient Engagement Speed	Complete	1.00	1.00	100%				
	Domain 1 Subtotal		7.00	7.00	100%	60%	30%	2,067,157	2,067,157
Domain 3	Domain 3 Pay for Reporting (P4R)	Complete	2.00	2.00	100%	9.9%	4.9%	344,526	344,526
Domain 5	Domain 3 Pay for Performance	y for Performance Complete		4.00	50%	30.1%	30.1%	2,067,157	1,033,578.58
	Domain 3 Subtotal			6.00	60%	40%	35%	\$ 2,411,683	\$ 1,378,105
	Total	Complete	17.00	13.00	76%	100%	65%	4,478,841	3,445,262

Total Project 3.a.i AVs Awarded: 12.93 out of 17

Hide Reviewer Comments

	Domain 1 Project Milestones Project 3.a.i								
AV Driving	Project Requirement and Metric/Deliverable	Required Due Date	Committed Due Date	Milestone Status	Reviewer Status	AVs Awarded			
	Module 1 - Major risks to implementation and mitigation strategies	Ongoing	N/A	In Process	Pass & Ongoing	N/A			



Print				,	.,		
Enter Reviewer Comment							
Module 2 - Project Implementation Speed	Ongoing	N/A	In Process	Pass & Ongoing	1.00		
Enter Reviewer Comment							
Module 3 - Patient Engagement Speed	Ongoing	N/A	In Process	Pass & Ongoing	1		
Enter Reviewer Comment							
Total	Total						

		Domain 1 Project Prescribed Milestones	Project 3.a	.i Models 1,	2 and 3			
		✓ 3.a.i Model 1 ✓ 3.a.i	Model 2	✓ 3.a.i Model	3			
Model	AV Driving	Project Requirement and Metric/Deliverable	Required Due Date	Committed Due Date	Milestone Status	Reviewer Status	AVs Awarded	
	•	1. Co-locate behavioral health services at primary care practice sites. All participating primary care practices must meet 2014 NCQA level 3 PCMH or Advance Primary Care Model standards by DY 3.	3/31/2017	3/31/2017	Completed	Pass & Complete	0.066	
		Ent	ter Reviewer	Comment				
		Develop collaborative evidence-based standards of care including medication management and care engagement process.	3/31/2017	3/31/2017	Completed	Pass & Complete	0.066	
3.a.i Model 1		Ent	Enter Reviewer Comment					



	Print				Advocate Coi	mmunity Providers, Inc	Project 3.a.i	
		3. Conduct preventive care screenings, including behavioral health screenings (PHQ-2 or 9 for those screening positive, SBIRT) implemented for all patients to identify unmet needs.	3/31/2017	3/31/2017	Completed	Pass & Complete	0.066	
		En	ter Reviewer	Comment				
		4. Use EHRs or other technical platforms to track all patients engaged in this project.	3/31/2017	3/31/2017	Completed	Pass & Complete	0.066	
		En	ter Reviewer	Comment				
		5. Co-locate primary care services at behavioral health sites.	3/31/2017	3/31/2017	Completed	Pass & Complete	0.066	
		Enter Reviewer Comment						
	•	6. Develop collaborative evidence-based standards of care including medication management and care engagement process.	3/31/2017	3/31/2017	Completed	Pass & Complete	0.066	
		Enter Reviewer Comment						
3.a.i Model 2		7. Conduct preventive care screenings, including behavioral health screenings (PHQ-2 or 9 for those screening positive, SBIRT) implemented for all patients to identify unmet needs.	3/31/2017	3/31/2017	Completed	Pass & Complete	0.066	
		En	ter Reviewer	Comment				
		8. Use EHRs or other technical platforms to track all patients engaged in this project.	3/31/2017	3/31/2017	Completed	Pass & Complete	0.066	
		En	ter Reviewer	Comment				
		9. Implement IMPACT Model at Primary Care Sites.	3/31/2017	3/31/2017	Completed	Pass & Complete	0.066	



	Print					, , , , , , ,	•		
		Enter Reviewer Comment							
	•	10. Utilize IMPACT Model collaborative care standards, including developing coordinated evidence-based care standards and policies and procedures for care engagement.	3/31/2017	3/31/2017	Completed	Pass & Complete	0.066		
		En	ter Reviewer	Comment					
		11. Employ a trained Depression Care Manager meeting requirements of the IMPACT model.	3/31/2017	3/31/2017	Completed	Pass & Complete	0.066		
		En	ter Reviewer	Comment					
3.a.i Model 3		12. Designate a Psychiatrist meeting requirements of the IMPACT Model.	3/31/2017	3/31/2017	Completed	Pass & Complete	0.066		
		Enter Reviewer Comment							
		13. Measure outcomes as required in the IMPACT Model.	3/31/2017	3/31/2017	Completed	Pass & Complete	0.066		
		Enter Reviewer Comment							
		14. Provide "stepped care" as required by the IMPACT Model.	3/31/2017	3/31/2017	Completed	Pass & Complete	0.066		
		Enter Reviewer Comment							
		15. Use EHRs or other technical platforms to track all patients engaged in this project.	3/31/2017	3/31/2017	Completed	Pass & Complete	0.066		
			0.93						
		Total					1		



Achievement Value (AV) Scorecard DY2, Q4 January 1, 2017 - March 31, 2017 (Payment Quarter)

Advocate Community Providers, Inc. - Project 3.a.i

Print

AV Driving	Measure	Reviewer Status	AVs Awarded
	Adherence to Antipsychotic Medications for People with Schizophrenia	Pass & Ongoing	1
	P4P Measure DY2Q4		
	Antidepressant Medication Management - Effective Acute Phase Treatment	Fail	0
	P4P Measure DY2Q4		
	Antidepressant Medication Management - Effective Continuation Phase Treatment	Fail	0
	P4P Measure DY2Q4		
	Cardiovascular Monitoring for People with Cardiovascular Disease and Schizophrenia	Pass & Ongoing	1
	P4P Measure DY2Q4		
	Diabetes Monitoring for People with Diabetes and Schizophrenia	Fail	0
	P4P Measure DY2Q4		
	Diabetes Screening for People with Schizophrenia or Bipolar Disease who are Using Antipsychotic Medication	Pass & Ongoing	1
	P4P Measure DY2Q4		
	Follow-up after hospitalization for Mental Illness - within 30 days	Fail	0
	P4P Measure DY2Q4		



Achievement Value (AV) Scorecard DY2, Q4 January 1, 2017 - March 31, 2017 (Payment Quarter)

Advocate Community Providers, Inc. - Project 3.a.i

Print

	Follow-up after hospitalization for Mental Illness - within 7 days	Fail	0		
	P4P Measure DY2Q4				
	Follow-up care for Children Prescribed ADHD Medications - Continuation Phase	Pass & Ongoing	0.5		
	P4R Measure DY2Q4				
	Follow-up care for Children Prescribed ADHD Medications - Initiation Phase	Pass & Ongoing	0.5		
	P4R Measure DY2Q4				
	Engagement of Alcohol and Other Drug Dependence Treatment (initiation and 2 visits within 44 days)	Fail	0		
	P4P Measure DY2Q4				
	Initiation of Alcohol and Other Drug Dependence Treatment (1 visit within 14 days)	Fail	0		
	P4P Measure DY2Q4				
	Potentially Preventable Emergency Department Visits (for persons with BH diagnosis) ±	Pass & Ongoing	1		
	P4P Measure DY2Q4				
	Screening for Clinical Depression and follow-up	Pass & Ongoing	1		
	P4R Measure DY2Q4				
Total					



Print

Achievement Value (AV) Scorecard DY2, Q4 January 1, 2017 - March 31, 2017 (Payment Quarter)

Advocate Community Providers, Inc. - Project 3.b.i

Project Snapshot							
Project Domain Clinical Improvement Projects (Domain 3)							
Project ID 3.b.i							
Project Title	Evidence-based strategies for disease management in high risk/affected populations. (adult only)						

Payment Snapshot	
DY2 Q4 Payment Available	\$ 3,501,563
DY2 Q4 Payment Earned	\$ 3,501,563

	3.b.i Scoresheet								
Domain	Component	Review Status	AVs Available	Net AVs Awarded	Percentage AV	Domain Funding % (DY2)	Domain Funding % (DY2, Q4)	Payment Available (\$)	Net Payment Earned (\$)
	Domain 1 Organizational	Complete	5.00	5.00	100%			1,616,106	1,616,106
Domain 1	Project Implementation Speed	Complete	1.00	1.00	100%	60%	30%		
	Patient Engagement Speed	Complete	1.00	1.00	100%				
	Domain 1 Subtotal		7.00	7.00	100%	60%	30%	1,616,106	1,616,106
Domain 3	Domain 3 Pay for Reporting (P4R)	Complete	6.00	6.00	100%	9.9%	4.9%	269,351	269,351
Domain 5	Domain 3 Pay for Performance (P4P)	Complete	1.00	1.00	100%	30.1%	30.1%	1,616,106	1,616,106
	Domain 3 Subtotal			7.00	100%	40%	35%	1,885,457	1,885,457
	Total	Complete	14.00	14.00	100%	100%	65%	3,501,563	3,501,563

Total Project 3.b.i AVs Awarded: 14 out of 14

Hide Reviewer Comments

Domain 1 Project Milestones Project 3.b.i						
AV Driving	Project Requirement and Metric/Deliverable	Required Due Date	Committed Due Date	Milestone Status	Reviewer Status	AVs Awarded
	Module 1 - Major risks to implementation and mitigation strategies	Ongoing	N/A	In Process	Pass & Ongoing	N/A



Print						
Enter Reviewer Comment						
Module 2 - Project Implementation Speed	Ongoing	N/A	In Process	Pass & Ongoing	1.00	
Enter Revie	ewer Commen	t				
Module 3 - Patient Engagement Speed	Ongoing	N/A	In Process	Pass & Ongoing	1	
Enter Reviewer Comment						
Total					2.00	

	Domain 1 Project Prescribed Milestones Project 3.b.i						
AV Driving	Project Requirement and Metric/Deliverable	Required Due Date	Committed Due Date	Milestone Status	Reviewer Status	AVs Awarded	
	Implement program to improve management of cardiovascular disease using evidence-based strategies in the ambulatory and community care setting.			In Process	Pass & Ongoing	N/A	
	Enter Reviewer Comment						
•	2. Ensure that all PPS safety net providers are actively connected to EHR systems with local health information exchange/RHIO/SHIN-NY and share health information among clinical partners, including direct exchange (secure messaging), alerts and patient record look up, by the end of DY 3.			In Process	Pass & Ongoing	N/A	
	Enter Reviewer Comment						
	3. Ensure that EHR systems used by participating safety net providers meet Meaningful Use and PCMH Level 3 standards and/or APCM by the end of Demonstration Year 3.			In Process	Pass & Ongoing	N/A	
	Enter Revie	wer Commer	nt				



	Print		•	Advocate Coi	mmunity Providers, Inc	· Project 3.b.i
	4. Use EHRs or other technical platforms to track all patients engaged in this project.	3/31/2017	3/31/2017	Completed	Pass & Complete	0.10
	Enter Revie	ewer Commen	rt			
	5. Use the EHR to prompt providers to complete the 5 A's of tobacco control (Ask, Assess, Advise, Assist, and Arrange).			In Process	Pass & Ongoing	N/A
	Enter Revie	ewer Commen	rt			
	6. Adopt and follow standardized treatment protocols for hypertension and elevated cholesterol.	3/31/2017	3/31/2017	Completed	Pass & Complete	0.10
	Enter Revie	wer Commen	rt			
•	7. Develop care coordination teams including use of nursing staff, pharmacists, dieticians and community health workers to address lifestyle changes, medication adherence, health literacy issues, and patient self-efficacy and confidence in self-management.	3/31/2017	3/31/2017	Completed	Pass & Complete	0.10
	Enter Revie	wer Commen	nt			
	8. Provide opportunities for follow-up blood pressure checks without a copayment or advanced appointment.			In Process	Pass & Ongoing	N/A
	Enter Revie	ewer Commen	nt			
	9. Ensure that all staff involved in measuring and recording blood pressure are using correct measurement techniques and equipment.	3/31/2017	3/31/2017	Completed	Pass & Complete	0.10
	Enter Reviewer Comment					
	10. Identify patients who have repeated elevated blood pressure readings in the medical record but do not have a diagnosis of hypertension and schedule them for a hypertension visit.			In Process	Pass & Ongoing	N/A
	Enter Revie	ewer Commen	t			



Print		•	Advocate Cor	nmunity Providers, Inc	Project 3.b.i	
11. 'Prescribe once-daily regimens or fixed-dose combination pills when appropriate.	3/31/2017	3/31/2017	Completed	Pass & Complete	0.10	
Enter Revie	wer Commen	nt				
12. Document patient driven self-management goals in the medical record and review with patients at each visit.			In Process	Pass & Ongoing	N/A	
Enter Revie	wer Commen	t				
13. Follow up with referrals to community based programs to document participation and behavioral and health status changes.			In Process	Pass & Ongoing	N/A	
Enter Revie	wer Commen	t				
14. Develop and implement protocols for home blood pressure monitoring with follow up support.	3/31/2017	3/31/2017	Completed	Pass & Complete	0.10	
Enter Revie	wer Commen	t				
15. Generate lists of patients with hypertension who have not had a recent visit and schedule a follow up visit.	3/31/2017	3/31/2017	Completed	Pass & Complete	0.10	
Enter Reviewer Comment						
16. Facilitate referrals to NYS Smoker's Quitline.	3/31/2017	3/31/2017	Completed	Pass & Complete	0.10	
Enter Revie	ewer Commen	t				
17. Perform additional actions including "hot spotting" strategies in high risk neighborhoods, linkages to Health Homes for the highest risk			In Process	Pass & Ongoing	N/A	
Enter Revie	wer Commen	nt				
18. Adopt strategies from the Million Hearts Campaign.	3/31/2017	3/31/2017	Completed	Pass & Complete	0.10	



Print		4	Aavocate Cor	mmunity Providers, Inc	Project 3.b.i
Enter Reviewer Comment					
19. Form agreements with the Medicaid Managed Care organizations serving the affected population to coordinate services under this project.			In Process	Pass & Ongoing	N/A
Enter Revie	wer Commen	t			
20. Engage a majority (at least 80%) of primary care providers in this project.	3/31/2017	3/31/2017	Completed	Pass & Complete	0.10
Enter Reviewer Comment					
Total					1.00

	Domain 3 Pay for Performance and Pay for Reporting						
AV Driving	Measure	Reviewer Status	AVs Awarded				
	Aspirin Use	Pass & Ongoing	0.5				
	P4R Measure DY2Q4						
	Discussion of Risks and Benefits of Aspirin Use	Pass & Ongoing	0.5				
	P4R Measure DY2Q4						
	Controlling High Blood Pressure	Pass & Ongoing	1				
	P4R Measure DY2Q4						
	Flu Shots for Adults Ages 18 – 64	Pass & Ongoing	1				
	P4R Measure DY2Q4						



Achievement Value (AV) Scorecard DY2, Q4 January 1, 2017 - March 31, 2017 (Payment Quarter) Advocate Community Providers, Inc. - Project 3.b.i

Print Pass & Ongoing Health Literacy 1 P4R Measure DY2Q4 Medical Assistance with Smoking and Tobacco Use Cessation - Advised to Quit Pass & Ongoing 0.3333333 P4R Measure DY2Q4 Medical Assistance with Smoking and Tobacco Use Cessation - Discussed Cessation Medication Pass & Ongoing 0.3333333 P4R Measure DY2Q4 Medical Assistance with Smoking and Tobacco Use Cessation - Discussed Cessation Strategies Pass & Ongoing 0.3333333 P4R Measure DY2Q4 Prevention Quality Indicator # 8 (Heart Failure) ± Pass & Ongoing 1 P4R Measure DY2Q4 Prevention Quality Indicator # 7 (HTN) ± Pass & Ongoing 1 P4P Measure DY2Q4 Total 7.00



Print

Achievement Value (AV) Scorecard DY2, Q4 January 1, 2017 - March 31, 2017 (Payment Quarter)

Advocate Community Providers, Inc. - Project 3.c.i

Project Snapshot							
Project Domain Clinical Improvement Projects (Domain 3)							
Project ID 3.c.i							
Project Title	Evidence-based strategies for disease management in high risk/affected populations. (adult only)						

Payment Snapshot					
DY2 Q4 Payment Available	\$	3,615,109			
DY2 Q4 Payment Earned	\$	1,946,597			

3.c.i Scoresheet									
Domain	Component	Review Status	AVs Available	Net AVs Awarded	Percentage AV	Domain Funding % (DY2)	Domain Funding % (DY2, Q4)	Payment Available (\$)	Net Payment Earned (\$)
	Domain 1 Organizational	Complete	5.00	5.00	100%	60%	30%	1,668,512	
Domain 1	Project Implementation Speed	Complete	1.00	1.00	100%				1,668,512
	Patient Engagement Speed	Complete	1.00	1.00	100%				
	Domain 1 Subtotal		7.00	7.00	100%	60%	30%	1,668,512	1,668,512
Domain 3	Domain 3 Pay for Reporting (P4R)	Complete	5.00	5.00	100%	9.9%	4.9%	278,085	278,085
Domain 5	Domain 3 Pay for Performance (P4P)	Complete	1.00	0.00	0%	30.1%	30.1%	1,668,512	-
Domain 3 Subtotal			6.00	5.00	83%	40%	35%	1,946,597	278,085
Total Con		Complete	13.00	12.00	92%	100%	65%	3,615,109	1,946,597

Total Project 3.c.i AVs Awarded: 12 out of 13

Hide Reviewer Comments

Domain 1 Project Milestones Project 3.c.i						
AV Driving	Project Requirement and Metric/Deliverable	Required Due Date	Committed Due Date	Milestone Status	Reviewer Status	AVs Awarded
	Module 1 - Major risks to implementation and mitigation strategies	Ongoing	N/A	In Process	Pass & Ongoing	N/A



 Print							
Enter Reviewer Comment							
Module 2 - Project Implementation Speed	Ongoing	N/A	In Process	Pass & Ongoing	1.00		
Enter Reviewer Comment							
Module 3 - Patient Engagement Speed	Ongoing	N/A	In Process	Pass & Ongoing	1		
Enter Reviewer Comment							
Total							

	Domain 1 Project Prescribed Milestones Project 3.c.i									
AV Driving	Project Requirement and Metric/Deliverable	Committed Due Date	Milestone Status	Reviewer Status	AVs Awarded					
	1. Implement evidence-based best practices for disease management, specific to diabetes, in community and ambulatory care settings.		In Process	Pass & Ongoing	N/A					
	Enter Reviewer Commen	Enter Reviewer Comment								
	2. Engage at least 80% of primary care providers within the PPS in the implementation of disease management evidence-based best practices.	3/31/2017	Completed	Pass & Complete	0.25					
	Enter Reviewer Comment									
•	3. Develop care coordination teams (including diabetes educators, nursing staff, behavioral health providers, pharmacy, community health workers, and Health Home care managers) to improve health literacy, patient self-efficacy, and patient self-management.	3/31/2017	Completed	Pass & Complete	0.25					
	Enter Reviewer Comment									
4. Develop "hot spotting" strategies, in concert with Health Homes, to implement programs such as the Stanford Model for chronic diseases in high risk neighborhoods. 3/31/2017 Completed Pass				Pass & Complete	0.25					



Print

Enter Reviewer Comment								
5. Ensure coordination with the Medicaid Managed Care organizations serving the target population.		In Process	Pass & Ongoing	N/A				
Enter Reviewer Commen	nt							
6. Use EHRs or other technical platforms to track all patients engaged in this project.	3/31/2017	Completed	Pass & Complete	0.25				
Enter Reviewer Comment								
7. Meet Meaningful Use and PCMH Level 3 standards and/or APCM by the end of Demonstration Year 3 for EHR systems used by participating safety net providers.		In Process	Pass & Ongoing	N/A				
Enter Reviewer Comment								
Total				1.00				

	Domain 3 Pay for Performance and Pay for Reporting						
AV Driving	Measure	Reviewer Status	AVs Awarded				
	Comprehensive Diabetes Care: Hemoglobin A1c (HbA1c) Poor Control (>9.0%) ±	Pass & Ongoing	1				
	P4R Measure DY2Q4						
	Comprehensive Diabetes screening – All Four Tests (HbA1c, lipid profile, dilated eye exam, nephropathy monitor)	Pass & Ongoing	1				
	P4R Measure DY2Q4						
	Flu Shots for Adults Ages 18 – 64	Pass & Ongoing	1				
	P4R Measure DY2Q4						



Print

Health Literacy (QHL13, 14, and 16)	Pass & Ongoing	1
P4R Measure DY2Q4		
Medical Assistance with Smoking and Tobacco Use Cessation - Advised to Quit	Pass & Ongoing	0.3333333
P4R Measure DY2Q4		
Medical Assistance with Smoking and Tobacco Use Cessation - Discussed Cessation Medication	Pass & Ongoing	0.3333333
P4R Measure DY2Q4		
Medical Assistance with Smoking and Tobacco Use Cessation - Discussed Cessation Strategies	Pass & Ongoing	0.3333333
P4R Measure DY2Q4		
Prevention Quality Indicator # 1 (DM Short term complication) ±	Fail	0
P4P Measure DY2Q4		
Total		5.00



Print

Achievement Value (AV) Scorecard DY2, Q4 January 1, 2017 - March 31, 2017 (Payment Quarter)

Advocate Community Providers, Inc. - Project 3.d.iii

	Project Snapshot				
Project Domain	Clinical Improvement Projects (Domain 3)				
Project ID 3.d.iii					
Project Title	Implementation of evidence-based medicine guidelines for asthma management				

Payment Snapshot	
DY2 Q4 Payment Available	\$ 3,694,541
DY2 Q4 Payment Earned	\$ 3,024,651

	3.d.iii Scoresheet								
Domain	Component	Review Status	AVs Available	Net AVs Awarded	Percentage AV	Domain Funding % (DY2)	Domain Funding % (DY2, Q4)	Payment Available (\$)	Net Payment Earned (\$)
	Domain 1 Organizational	Complete	5.00	5.00	100%			1,705,173	
Domain 1	Project Implementation Speed	Complete	1.00	1.00	100%	60%	30%		1,461,577
	Patient Engagement Speed	Complete	1.00	0.00	0%				
	Domain 1 Subtotal		7.00	6.00	86%	60%	30%	1,705,173	1,461,577
Domain 3	Domain 3 Pay for Reporting (P4R)	Complete	4.00	4.00	100%	9.9%	4.9%	284,195	284,195
Domain 5	Domain 3 Pay for Performance (P4P)	Complete	4.00	3.00	75%	30.1%	30.1%	1,705,173	1,278,879.48
Domain 3 Subtotal			8.00	7.00	88%	40%	35%	1,989,368	1,563,075
Total		Complete	15.00	13.00	87%	100%	65%	3,694,541	3,024,651

Total Project 3.d.iii AVs Awarded: 13 out of 15

Hide Reviewer Comments

I	Domain 1 Project Milestones Project 3.d.iii						
	AV Driving	Project Requirement and Metric/Deliverable	Required Due Date	Committed Due Date	Milestone Status	Reviewer Status	AVs Awarded
		Module 1 - Major risks to implementation and mitigation strategies	Ongoing	N/A	In Process	Pass & Ongoing	N/A



Print								
Enter Reviewer Comment								
Module 2 - Project Implementation Speed	Ongoing	N/A	In Process	Pass & Ongoing	1.00			
Enter Revie	wer Commen	t						
Module 3 - Patient Engagement Speed	Ongoing	N/A	In Process	Fail	0			
Enter Reviewer Comment								
Total 1.								

	Domain 1 Project Prescribed Milestones Project 3.d.iii						
AV Driving	Project Requirement and Metric/Deliverable	Required Due Date	Committed Due Date	Milestone Status	Reviewer Status	AVs Awarded	
•	1. Implement evidence-based asthma management guidelines between primary care practitioners, specialists, and community-based asthma programs (e.g., NYS Regional Asthma Coalitions) to ensure a regional population based approach to asthma management.		3/31/2017	Completed	Pass & Complete	0.20	
	Enter Reviewer Comment						
	2. Establish agreements to adhere to national guidelines for asthma management and protocols for access to asthma specialists, including EHR-HIE connectivity and telemedicine.	3/31/2017	3/31/2017	Completed	Pass & Complete	0.20	
	Enter Reviewer Comment						
	3. Deliver educational activities addressing asthma management to participating primary care providers.	3/31/2017	3/31/2017	Completed	Pass & Complete	0.20	
	Enter Reviewer Comment						



Print

	4. Ensure coordination with the Medicaid Managed Care organizations and Health Homes serving the affected population.	3/31/2017	3/31/2017	Completed	Pass & Complete	0.20
	Enter Reviewer Comment					
	5. Use EHRs or other technical platforms to track all patients engaged in this project.	3/31/2017	3/31/2017	Completed	Pass & Complete	0.20
	Enter Reviewer Comment					
Total					1.00	

	Domain 3 Pay for Performance and Pay for Reporting					
AV Driving	Measure	Reviewer Status	AVs Awarded			
	Asthma Medication Ratio (5 – 64 Years)	Pass & Ongoing	1			
	P4P Measure DY2Q4					
	Medication Management for People with Asthma (5 - 64 years) - 50% of Treatment days covered	Fail	0			
	P4P Measure DY2Q4					
	Medication Management for People with Asthma (5 - 64 years) - 75% of Treatment days covered	Fail	0			
	P4P Measure DY2Q4					
	Pediatric Quality Indicator #14 Pediatric Asthma ±	Pass & Ongoing	1			
	P4P Measure DY2Q4					
	Prevention Quality Indicator # 15 Younger Adult Asthma ±	Pass & Ongoing	1			



Save & Return
Print

P4P Measure DY2Q4				
Asthma Medication Ratio (5 – 64 Years)	Pass & Ongoing	1		
P4R Measure DY2Q4				
Medication Management for People with Asthma (5 - 64 years) - 50% of Treatment days covered	Pass & Ongoing	0.5		
P4R Measure DY2Q4				
Medication Management for People with Asthma (5 - 64 years) - 75% of Treatment days covered	Pass & Ongoing	0.5		
P4R Measure DY2Q4				
Pediatric Quality Indicator # 14 Pediatric Asthma ±	Pass & Ongoing	1		
P4R Measure DY2Q4				
Prevention Quality Indicator # 15 Younger Adult Asthma ±	Pass & Ongoing	1		
P4R Measure DY2Q4				
Total		7.00		



Print

Achievement Value (AV) Scorecard DY2, Q4 January 1, 2017 - March 31, 2017 (Payment Quarter)

Advocate Community Providers, Inc. - Project 4.b.i

Project Snapshot				
Project Domain	Project Domain Domain 4: Population-wide Projects: New York's			
Project ID	4.b.i			
	Promote Tobacco Use Cessation, especially among			
Project Title	low SES populations and those with poor mental			
	health			

Payment Snapshot	
DY2 Q4 Payment Available	\$ 2,210,472
DY2 Q4 Payment Earned	\$ 2,210,472

	4.b.i Scoresheet								
Domain	Component	Review Status	AVs Available	Net AVs Awarded	Percentage AV	Domain Funding % (DY2)	Domain Funding % (DY2, Q4)	Payment Available (\$)	Net Payment Earned (\$)
	Domain 1 Organizational	Complete	5.00	5.00	100%				
Domain 1	Project Implementation Speed	N/A	0.00	0.00	0%	60% 30%	30%	1,326,283	1,326,283
	Patient Engagement Speed	N/A	0.00	0.00	0%				
	Domain 1 Subtotal		5.00	5.00	100%	60%	30%	1,326,283	1,326,283
Domain 4	Domain 4 Pay for Reporting (P4R)	Complete	9.00	9.00	100%	40%	20%	884,189	884,189
Domain 4	Domain 4 Pay for Performance (P4P)	N/A	N/A	N/A	N/A	0%	0%	-	-
	Domain 4 Subtotal		9.00	9.00	100%	40%	20%	884,189	884,189
	Total Complete		14.00	14.00	100%	100%	50%	2,210,472	2,210,472

Total Project 4.b.i AVs Awarded: 14 out of 14

Hide Reviewer Comments

	Domain 4 Pay for Performance and Pay for Reporting				
AV Driving	AV Driving Measure Reviewer Status AVs Awarded				
	Age-adjusted preventable hospitalizations rate per 10,000 - Aged 18+ years – Ratio of Hispanics to White non-Hispanics	Pass & Ongoing	1		



Print

Print		
Enter Reviewer Comment		
Percentage of adults with health insurance - Aged 18- 64 years	Pass & Ongoing	1
Enter Reviewer Comment		
Percentage of cigarette smoking among adults	Pass & Ongoing	1
Enter Reviewer Comment		
Percentage of premature death (before age 65 years)	Pass & Ongoing	1
Enter Reviewer Comment		
Percentage of premature death (before age 65 years) – Ratio of Black non-Hispanics to White non-Hispanics	Pass & Ongoing	1
Enter Reviewer Comment		
Percentage of premature death (before age 65 years) – Ratio of Hispanics to White non-Hispanics	Pass & Ongoing	1
Enter Reviewer Comment		
Age-adjusted percentage of adults who have a regular health care provider - Aged 18+ years	Pass & Ongoing	1
Enter Reviewer Comment		
Age-adjusted preventable hospitalizations rate per 10,000 - Aged 18+ years	Pass & Ongoing	1
Enter Reviewer Comment		



New York State Department of Health Delivery System Reform Incentive Payment (DSRIP) Program

Save & Return

	Р	П	ш	ı	ι
_	-	-	_		

Age-adjusted preventable hospitalizations rate per 10,000 - Aged 18+ years – Ratio of Black non-Hispanics to White non-Hispanics	Pass & Ongoing	1
Enter Reviewer Comment		
Total		9.00



Print

Achievement Value (AV) Scorecard DY2, Q4 January 1, 2017 - March 31, 2017 (Payment Quarter)

Advocate Community Providers, Inc. - Project 4.b.ii

Project Snapshot				
Project Domain	Project Domain Domain 4: Population-wide Projects: New York's			
Project ID	4.b.ii			
	Increase Access to High Quality Chronic Disease			
Project Title	Preventive Care and Management in Both Clinical			
	and Community Settings			


Payment Snapshot	
DY2 Q4 Payment Available	\$ 1,633,827
DY2 Q4 Payment Earned	\$ 1,633,827

4.b.ii Scoresheet									
Domain	Component	Review Status	AVs Available	Net AVs Awarded	Percentage AV	Domain Funding % (DY2)	Domain Funding % (DY2, Q4)	Payment Available (\$)	Net Payment Earned (\$)
	Domain 1 Organizational	Complete	5.00	5.00	100%	60%	% 30%	980,296	980,296
Domain 1	Project Implementation Speed	N/A	0.00	0.00	0%				
	Patient Engagement Speed	N/A	0.00	0.00	0%				
Domain 1 Subtotal			5.00	5.00	100%	60%	30%	980,296	980,296
Domain 4	Domain 4 Pay for Reporting (P4R)	Complete	16.00	16.00	100%	40%	20%	653,531	653,531
Domain 4	Domain 4 Pay for Performance (P4P)	N/A	N/A	N/A	N/A	0%	0%	-	-
Domain 4 Subtotal			16.00	16.00	100%	40%	20%	653,531	653,531
Total Complete		21.00	21.00	100%	100%	50%	1,633,827	1,633,827	

Total Project 4.b.ii AVs Awarded: 21 out of 21

Hide Reviewer Comments

	Domain 4 Pay for Performance and Pay for Reporting				
AV Driving	Measure	Reviewer Status	AVs Awarded		
	Age-adjusted preventable hospitalizations rate per 10,000 - Aged 18+ years – Ratio of Hispanics to White non-Hispanics	Pass & Ongoing	1		





Print

	Print		
	Enter Reviewer Comment		
	Asthma emergency department visit rate per 10,000	Pass & Ongoing	1
	Enter Reviewer Comment		
	Asthma emergency department visit rate per 10,000 - Aged 0-4 years	Pass & Ongoing	1
	Enter Reviewer Comment		
	Percentage of adults who are obese	Pass & Ongoing	1
	Enter Reviewer Comment		
_	Percentage of adults who receive a colorectal cancer screening based on the most recent guidelines - Aged 50-75 years	Pass & Ongoing	1
	Enter Reviewer Comment		
	Percentage of adults with health insurance - Aged 18- 64 years	Pass & Ongoing	1
	Enter Reviewer Comment		
	Percentage of children and adolescents who are obese	Pass & Ongoing	1
	Enter Reviewer Comment		
	Percentage of premature death (before age 65 years)	Pass & Ongoing	1
	Enter Reviewer Comment		



Achievement Value (AV) Scorecard DY2, Q4 January 1, 2017 - March 31, 2017 (Payment Quarter)

Advocate Community Providers, Inc. - Project 4.b.ii

Print

	Percentage of premature death (before age 65 years) – Ratio of Black non-Hispanics to White non-Hispanics	Pass & Ongoing	1
	Enter Reviewer Comment		
	Percentage of premature death (before age 65 years) – Ratio of Hispanics to White non-Hispanics	Pass & Ongoing	1
	Enter Reviewer Comment		
	Age-adjusted heart attack hospitalization rate per 10,000	Pass & Ongoing	1
	Enter Reviewer Comment		
	Rate of hospitalizations for short-term complications of diabetes per 10,000 – Aged 18+ years	Pass & Ongoing	1
	Enter Reviewer Comment		
	Rate of hospitalizations for short-term complications of diabetes per 10,000 - Aged 6- 17 years	Pass & Ongoing	1
	Enter Reviewer Comment		
	Age-adjusted percentage of adults who have a regular health care provider - Aged 18+ years	Pass & Ongoing	1
	Enter Reviewer Comment		
	Age-adjusted preventable hospitalizations rate per 10,000 - Aged 18+ years	Pass & Ongoing	1
	Enter Reviewer Comment		
	Age-adjusted preventable hospitalizations rate per 10,000 - Aged 18+ years – Ratio of Black non-Hispanics to White non-Hispanics	Pass & Ongoing	1



New York State Department of Health Delivery System Reform Incentive Payment (DSRIP) Program

Save & Return

Achievement Value (AV) Scorecard DY2, Q4 January 1, 2017 - March 31, 2017 (Payment Quarter)

Advocate Community Providers, Inc. - Project 4.b.ii

Print

Enter Reviewer Comment

Total 16.00