

New York State Department of Health Delivery System Reform Incentive Payment (DSRIP) Program

Print Summary

Print All

Achievement Value (AV) Scorecard Alliance for Better Health Care, LLC

PPS Information							
Quarter	DY2, Q4 January 1, 2017 - March 31, 2017 (Payment Quarter)						
PPS	Alliance for Better Health Care, LLC						
PPS Number	3						

Achiev	rement Value	(AV) Scorecar	d Summary			
		AV D	ata		Payme	nt Data
Project Link (click on the purple link below to access each individual project report)	AVs Available	AVs Awarded	AV Adjustment	Net AVs Awarded	DY2 Q4 Payment Available	DY2 Q4 Payment Earned
Domain I Organizational (All Projects)	5.00	5.00	0.00	5.00	Organization embedded project's	within each
2.a.i	21.00	21.00	0.00	21.00	\$ 3,230,987	\$ 3,230,987
2.b.iii	22.00	21.00	0.00	21.00	\$ 2,462,613	\$ 2,251,532
2.b.iv	22.00	21.00	0.00	21.00	\$ 2,455,874	\$ 2,245,371
2.b.viii	21.00	19.86	0.00	19.86	\$ 2,508,035	\$ 2,262,350
2.d.i	11.00	10.00	0.00	10.00	\$ 2,042,214	\$ 1,867,167
3.a.i	17.00	12.00	0.00	12.00	\$ 2,717,633	\$ 2,000,895
3.a.iv	17.00	12.00	0.00	12.00	\$ 2,741,313	\$ 2,018,329
3.d.ii	15.00	13.00	0.00	13.00	\$ 2,199,800	\$ 1,692,154



Total

New York State Department of Health Delivery System Reform Incentive Payment (DSRIP) Program

171.86 \$24,193,148 \$21,403,463

0.00

Print Summary Print All					vement Value (e for Better He	•
TTHICT						
3.g.i	12.00	12.00	0.00	12.00	\$ 1,281,397	\$ 1,281,397
4.a.iii	16.00	16.00	0.00	16.00	\$ 1,187,573	\$ 1,187,573
4.b.i	14.00	14.00	0.00	14.00	\$ 1,365,709	\$ 1,365,709
AV Adjustments (Column F)						

171.86

188.00



New York State Department of Health Delivery System Reform Incentive Payment (DSRIP) Program

Save & Return

Print

Achievement Value (AV) Scorecard DY2, Q4 January 1, 2017 - March 31, 2017 (Payment Alliance for Better Health Care, LLC - Domain 1 Organizational AVs

Do	main I Organizati	onal Scoresheet				
Domain I Organizational	Review Status	AVs Available	AVs Awarded	Adjustments	Net AVs	AV
Workforce Strategy	Complete	1.00	1.00	0.00	1.00	100%
Section 01 - Budget	Complete	1.00	1.00	0.00	1.00	100%
Section 02 - Governance	Complete	1.00	1.00	0.00	1.00	100%
Section 03 - Financial Sustainability	Complete	1.00	1.00	0.00	1.00	100%
Section 04 - Cultural Competency & Health Literacy	Complete	1.00	1.00	0.00	1.00	100%
Section 05 - IT Systems and Processes	Complete	N/A	N/A	N/A	N/A	N/A
Section 06 - Performance Reporting	Complete	N/A	N/A	N/A	N/A	N/A
Section 07 - Practitioner Engagement	Complete	N/A	N/A	N/A	N/A	N/A
Section 08 - Population Health Management	Complete	N/A	N/A	N/A	N/A	N/A
Section 09 - Clinical Integration	Complete	N/A	N/A	N/A	N/A	N/A
Section 10 - General Project Reporting	Complete	N/A	N/A	N/A	N/A	N/A
Total	Complete	5.00	5.00	0.00	5.00	100%

Net Organizational AVs Awarded: 5 out of 5

Hide Reviewer Comments

			Workforce S	Strategy			
Process Measure	AV Driving	Milestone	Required Due Date	Committed Due Date	Milestone Status	Reviewer Status	AV Awarded
Workforce Strategy Budget Updates							



Save & Return Print

	•	Define target workforce state (in line with DSRIP program's goals)	N/A	N/A	In Process	Pass & Ongoing			
		Create a workforce transition roadmap for achieving defined target workforce	N/A	N/A	In Process	Pass & Ongoing			
Additional Workforce Strategy	•	3. Perform detailed gap analysis between current state assessment of workforce	N/A	N/A	In Process	Pass & Ongoing			
		and projected future state							
Budget Jpdates —		A Durahaman and have fit			1				
non AV- Iriving)		4. Produce a compensation and benefit analysis, covering impacts on both							
irivilig)		retrained and redeployed staff, as well as new hires, particularly focusing on full and	6/30/2016	N/A	Completed	Pass & Complete			
		partial placements							
-									
		5. Develop training strategy	3/31/2016	N/A	Completed	Pass & Complete			
		Major Risks to Implementation & Risk Mitigation Strategies	N/A	N/A	In Process	Pass & Ongoing			



	PIIII						
		Major Dependencies on Organizational Workstreams	N/A	N/A	In Process	Pass & Ongoing	
Additional Workforce		Roles and Responsibilities	N/A	N/A	In Process	Pass & Ongoing	
							N/A
Strategy Topic Areas		Key Stakeholders	N/A	N/A	In Process	Pass & Ongoing	14//
		IT Expectations	N/A	N/A	In Process	Pass & Ongoing	
		Progress Reporting	N/A	N/A	In Process	Pass & Ongoing	
			Total				1

			Section 01	Budget			
Process Measure	AV Driving	Milestone	Required Due Date	Committed Due Date	Milestone Status	Reviewer Status	AV Awarded
		Module 1.1 - PPS Budget Report (Baseline)	Ongoing	N/A	Completed	Pass & Complete	



	Print			Allia	nce for Better H	ealth Care, LLC - Domain 1 Orga	inizational AVs
		Module 1.2 - PPS Budget Report (Quarterl	y Ongoing	N/A	In Process	Pass & Ongoing	
Quarterly Project							
Reports, Project	•	Module 1.3 - PPS Flow of Funds (Baseline)	Ongoing	N/A	Completed	Pass & Complete	1
Budget and Flow of							
Funds		Module 1.4 - PPS Flow of Funds (Quarterly) Ongoing	N/A	In Process	Pass & Ongoing	
		Quarterly Progress Reports	N/A	N/A	In Process	Pass & Ongoing	
			·				
			Total				1

	Section 02 Governance									
Process Measure	AV Driving	Milestone	Required Due Date	Committed Due Date	Milestone Status	Reviewer Status	AV Awarded			
		1. Finalize governance structure and sub-	9/30/2015	N/A	Completed	Pass (with Exception) &				
	committee structure		3/30/2013		Completed	Complete				
		2. Establish a clinical governance								
Governance		structure, including clinical quality	12/31/2015	N/A	Completed	Pass & Complete				
Structure		committees for each DSRIP project								



Print

Updates						
		3. Finalize bylaws and policies or Committee Guidelines where applicable	9/30/2015	N/A	Completed	Pass & Complete
Governance Process		4. Establish governance structure reporting and monitoring processes	12/31/2015	N/A	Completed	Pass & Complete
Update						
	•	5. Finalize community engagement plan, including communications with the public and non-provider organizations (e.g. schools, churches, homeless services,	N/A	N/A	Completed	Pass & Complete
		6. Finalize partnership agreements or contracts with CBOs	N/A	N/A	Completed	Pass & Complete
Additional -						
Governance Milestones (non AV- driving)	•	7. Finalize agency coordination plan aimed at engaging appropriate public sector agencies at state and local levels (e.g. local departments of health and	N/A	N/A	Completed	Pass & Complete
uriving)						
		8. Finalize workforce communication and engagement plan	N/A	N/A	Completed	Pass & Complete



Save & Return Print

	9. Inclusion of CBOs in PPS Implementation	N/A	N/A	Completed	Pass & Complete			
	·							
	Major Risks to Implementation & Risk Mitigation Strategies	N/A	N/A	In Process	Pass & Ongoing			
	Major Dependencies on Organizational Workstreams	N/A	N/A	In Process	Pass & Ongoing			
	Roles and Responsibilities	N/A	N/A	In Process	Pass & Ongoing			
Additional Governance						N/A		
Topic Areas	Key Stakeholders	N/A	N/A	In Process	Pass & Ongoing	IN/A		
	IT Expectations	N/A	N/A	In Process	Pass & Ongoing			
	Progress Reporting	N/A	N/A	In Process	Pass & Ongoing			
		Total				1		



Print

Process Measure	AV Driving	Milestone	Required Due Date	Committed Due Date	Milestone Status	Reviewer Status	AV Awarded
		1. Finalize PPS finance structure, including reporting structure	12/31/2015	N/A	Completed	Pass & Complete	
	•	2. Perform network financial health current state assessment and develop financial sustainability strategy to address key issues.	3/31/2016	N/A	Completed	Pass & Complete	
Financial							
Stability Update		3. Finalize Compliance Plan consistent with New York State Social Services Law 363-d	12/31/2015	N/A	Completed	Pass & Complete	1
		4. Develop a Value Based Needs Assessment "VNA"	3/31/2017	N/A	Completed	Pass & Complete	
		Major Risks to Implementation & Risk Mitigation Strategies	N/A	N/A	In Process	Pass & Ongoing	
		Major Dependencies on Organizational Workstreams	N/A	N/A	In Process	Pass & Ongoing	



Print

	PIIII						
		Roles and Responsibilities	N/A	N/A	In Process	Pass & Ongoing	
Additional Financial							ı
Stability Topic Areas		Key Stakeholders	N/A	N/A	In Process	Pass & Ongoing	
		IT Expectations	N/A	N/A	In Process	Pass & Ongoing	
		Progress Reporting	N/A	N/A	In Process	Pass & Ongoing	
			Total				

		Section 04	Cultural Compe	tency & Health I	Literacy		
Process Measure	AV Driving	Milestone	Required Due Date	Committed Due Date	Milestone Status	Reviewer Status	AV Awarded
		Finalize cultural competency / health literacy strategy.	12/31/2015	N/A	Completed	Pass & Complete	
Cultural Competency /Health Literacy	•	2. Develop a training strategy focused on addressing the drivers of health disparities (beyond the availability of language-appropriate material).	6/30/2016	N/A	Completed	Pass & Complete	1



Print

	Major Risks to Implementation & Risk Mitigation Strategies	N/A	N/A	In Process	Pass & Ongoing	
	Major Dependencies on Organizational Workstreams	N/A	N/A	In Process	Pass & Ongoing	
dditional	Roles and Responsibilities	N/A	N/A	In Process	Pass & Ongoing	
ultural ompetency						21/0
Health iteracy	Key Stakeholders	N/A	N/A	In Process	Pass & Ongoing	N/A
opic Areas						
	IT Expectations	N/A	N/A	In Process	Pass & Ongoing	
	Progress Reporting	N/A	N/A	In Process	Pass & Ongoing	
		Total				1

	Section 05 IT Systems and Processes									
Process	AV	Milestone	Required Due	Committed Due	Milestone	Reviewer Status	AV Awarded			
Measure	Driving	ivillestone	Date	Date	Status	neviewer status	Av Awarded			



Print

	•	1. Perform current state assessment of IT capabilities across network, identifying any critical gaps, including readiness for data sharing and the implementation of interoperable IT platform(s).	9/30/2015	N/A	Complete	Pass & Complete	
		Develop an IT Change Management Strategy.	N/A	N/A	In Process	Pass & Ongoing	
Γ Systems nd rocesses		3. Develop roadmap to achieving clinical data sharing and interoperable systems across PPS network	3/31/2016	N/A	Complete	Pass & Complete	N/
		Develop a specific plan for engaging attributed members in Qualifying Entities	3/31/2017	N/A	Complete	Pass & Complete	
		5. Develop a data security and confidentiality plan.	12/31/2016	N/A	Complete	Pass & Complete	
		Major Risks to Implementation & Risk Mitigation Strategies	N/A	N/A	In Process	Pass & Ongoing	
		Major Dependencies on Organizational Workstreams	N/A	N/A	In Process	Pass & Ongoing	



	Print			Alliul	nce joi better in	euitii cure, LLC - Domaiii 1 Orga
Additional						
IT Systems and		Roles and Responsibilities	N/A	N/A	In Process	Pass & Ongoing
Processes Topic Areas						
Topic Areas		Key Stakeholders	N/A	N/A	In Process	Pass & Ongoing
		Progress Reporting	N/A	N/A	In Process	Pass & Ongoing
			Total			

		Sec	ction 06 Perform	nance Reporting			
Process Measure	AV Driving	Milestone	Required Due Date	Committed Due Date	Milestone Status	Reviewer Status	AV Awarded
		Establish reporting structure for PPS-wide performance reporting and communication.	3/31/2017	N/A	Completed	Pass (with Exception) & Complete	N/A
Performanc e Reporting		2. Develop training program for organizations and individuals throughout the network, focused on clinical quality and performance reporting.	N/A	N/A	In Process	Pass & Ongoing	N/A



Save & Return Print

		·	·			
	Progress Reporting	N/A	N/A	In Process	Pass & Ongoing	
	IT Expectations	N/A	N/A	In Process	Pass & Ongoing	
e Reporting Topic Areas	Key Stakeholders	N/A	N/A	In Process	Pass & Ongoing	14//
Additional Performanc						N/A
	Roles and Responsibilities	N/A	N/A	In Process	Pass & Ongoing	
	Major Dependencies on Organizational Workstreams	N/A	N/A	In Process	Pass & Ongoing	
	Major Risks to Implementation & Risk Mitigation Strategies	N/A	N/A	In Process	Pass & Ongoing	

	Section 07 Practitioner Engagement										
Process	AV	Milestone	Required Due	Committed Due	Milestone	Reviewer Status	AV/ Assessed and				
Measure	Driving	willestone	Date	Date	Status		AV Awarded				
		1. Develop Practitioners communication and engagement plan.	12/31/2015	N/A	Completed	Pass & Complete					



Print

Practitioner Engagement	•	2. Develop training / education plan targeting practioners and other professional groups, designed to educate them about the DSRIP program and your PPS-specific quality improvement agenda.	N/A	N/A	In Process	Pass & Ongoing	N/A
		Major Risks to Implementation & Risk	N/A	N/A	In Process	Pass & Ongoing	
		Mitigation Strategies	IV/A	IN/A	III FIOCESS	r ass & Oligoling	
		Major Dependencies on Organizational Workstreams	N/A	N/A	In Process	Pass & Ongoing	
Additional		Roles and Responsibilities	N/A	N/A	In Process	Pass & Ongoing	
ractitioner							N/A
Ingagement opic Areas		Key Stakeholders	N/A	N/A	In Process	Pass & Ongoing	,
		IT Expectations	N/A	N/A	In Process	Pass & Ongoing	
		Progress Reporting	N/A	N/A	In Process	Pass & Ongoing	



Save & Return

Print

Achievement Value (AV) Scorecard DY2, Q4 January 1, 2017 - March 31, 2017 (Payment Alliance for Better Health Care, LLC - Domain 1 Organizational AVs

Total 0

Process	AV		08 Population Required Due	Committed Due	Milestone		
Measure	Driving	Milestone	Date	Date	Status	Reviewer Status	AV Awarded
		Develop population health management roadmap.	12/31/2016	N/A	Complete	Pass & Complete	N/A
Population							IV/A
Health		2. Finalize PPS-wide bed reduction plan.	N/A	N/A	In Process	Pass & Ongoing	N/A
							1,47.
		Major Risks to Implementation & Risk Mitigation Strategies	N/A	N/A	In Process	Pass & Ongoing	
		Major Dependencies on Organizational Workstreams	N/A	N/A	In Process	Pass & Ongoing	
		Roles and Responsibilities	N/A	N/A	In Process	Pass & Ongoing	
Additional Population							N/A
Health Topic Areas		Key Stakeholders	N/A	N/A	In Process	Pass & Ongoing	14,70



	Print			Allia	nce for Better H	ealth Care, LLC - Domain 1 Orgo
		IT Expectations	N/A	N/A	In Process	Pass & Ongoing
_						
		Progress Reporting	N/A	N/A	In Process	Pass & Ongoing
			Total			

			Section 09 Clinic	al Integration			
Process Measure	AV Driving	Milestone	Required Due Date	Committed Due Date	Milestone Status	Reviewer Status	AV Awarded
		Perform a clinical integration 'needs assessment'.	6/30/2016	N/A	Complete	Pass & Complete	N/A
Clinical							N/A
Integration		2. Develop a Clinical Integration strategy.	6/30/2016	N/A	Complete	Pass & Complete	N/A
							IN/A
		Major Risks to Implementation & Risk Mitigation Strategies	N/A	N/A	In Process	Pass & Ongoing	
		Major Dependencies on Organizational Workstreams	N/A	N/A	In Process	Pass & Ongoing	
		Roles and Responsibilities	N/A	N/A	In Process	Pass & Ongoing	



New York State Department of Health Delivery System Reform Incentive Payment (DSRIP) Program

Save & Return

	Print			Alliui	ice joi bellei ni	eaith Care, LLC - Domain 1 Orga	inizational AVS
Additional Clinical							N/A
Integration Topic Areas		Key Stakeholders	N/A	N/A	In Process	Pass & Ongoing	NA
		IT Expectations	N/A	N/A	In Process	Pass & Ongoing	
		Progress Reporting	N/A	N/A	In Process	Pass & Ongoing	
			Total				0



New York State Department of Health Delivery System Reform Incentive Payment (DSRIP) Program

Save & Return

Print

AV Adjustment Scoresheet								
	AVs Per Total T		Total AVs	Total AVs	Awarded	Adjusted	Net A	NS Awarded
Adjustment	Project	Projects	Available	Net	Percentage	Aujusteu AVs	Net	Percentage AV
	Froject	Selected	Available	Awarded	AV	Awarded	reiteiltage Av	
Organizational Adjustments (applied to all projects)	5.00	11.00	55.00	55.00	100%	0.00	55.00	100%
Project Adjustments (applied to one project only)	Various	11.00	133.00	116.86	88%	0.00	116.86	88%
Total			188.00	171.86	91%	0.00	171.86	91%

Hid	e Reviewer Comments	Organizational	Project Adjustments				
	No AV Adjustments						
	Please note that there are no AV adjustments for Alliance for Better Health Care, LLC in DY2, Q1						



Print

Achievement Value (AV) Scorecard DY2, Q4 January 1, 2017 - March 31, 2017 (Payment Quarter)

Alliance for Better Health Care, LLC - Project 2.a.i

	Project Snapshot					
Project Domain System Transformation Projects (Domain 2)						
Project ID 2.a.i						
	Create an Integrated Delivery System focused on					
Project Title	Evidence Based Medicine and Population Health					
	Management					

Payment Snapshot	
DY2 Q4 Payment Available	\$ 3,230,987
DY2 Q4 Payment Earned	\$ 3,230,987

	2.a.i Scoresheet									
	Domain	Component	Review Status	AVs Available	Net AVs Awarded	Percentage AV	Domain Funding % (DY2)	Domain Funding % (DY2, Q4)	Payment Available (\$)	Net Payment Earned (\$)
		Domain 1 Organizational	Complete	5.00	5.00	100%		30%		
	Domain 1	Project Implementation Speed	Complete	1.00	1.00	100%	60%		1,938,592	1,938,592
		Patient Engagement Speed	N/A	0.00	0.00	0%				
		Domain 1 Subtotal		6.00	6.00	100%	60%	30%	1,938,592	1,938,592
	Domain 2	Domain 2 Pay for Reporting (P4R)	Complete	15.00	15.00	100%	40%	20%	1,292,395	1,292,395
	Domain 2	Domain 2 Pay for Performance (P4P)	N/A	N/A	N/A	N/A	0%	0%	-	-
Don	ain 2 Subtotal			15.00	15.00	100%	40%	20%	1,292,395	1,292,395
		Total	Complete	21.00	21.00	100%	100%	50%	3,230,987	3,230,987

Total Project 2.a.i AVs Awarded: 21 out of 21

Hide Reviewer Comments

	Domain 1 Project Milestones Project 2.a.i								
AV Driving	Project Requirement and Metric/Deliverable	Required Due Date	Committed Due Date	Milestone Status	Reviewer Status	AVs Awarded			
	Module 1 - Major risks to implementation and mitigation strategies	Ongoing	N/A		Pass & Ongoing	N/A			
	Enter Reviewer Comment								

1.00



Save & Return Print


Achievement Value (AV) Scorecard DY2, Q4 January 1, 2017 - March 31, 2017 (Payment Quarter)

Alliance for Better Health Care, LLC - Project 2.a.i

Module 2 - Project Implementation Speed	Ongoing	N/A	Pass & Ongoing	1.00
Enter Revie	wer Commen	t		

Total


	Domain 1 Project Prescribed N	lilestones P	roject 2.a.i						
AV Driving	Project Requirement and Metric/Deliverable	Required Due Date	Committed Due Date	Milestone Status	Reviewer Status	AVs Awarded			
•	1. All PPS providers must be included in the Integrated Delivery System. The IDS should include all medical, behavioral, post-acute, long-term care, and community-based service providers within the PPS network; additionally, the IDS structure must include payers and social service organizations, as necessary to support its strategy.			In Process	Pass & Ongoing	N/A			
	Enter Reviewer Comment								
	2. Utilize partnering HH and ACO population health management systems and capabilities to implement the PPS' strategy towards evolving into an IDS.	3/31/2017	3/31/2017	In Process	Pass & Complete	0.33			
	Enter Reviewer Comment								
	3. Ensure patients receive appropriate health care and community support, including medical and behavioral health, post-acute care, long term care and public health services.	3/31/2017	3/31/2017	In Process	Pass & Complete	0.33			
	Enter Reviewer Comment								
•	4. Ensure that all PPS safety net providers are actively sharing EHR systems with local health information exchange/RHIO/SHIN-NY and sharing health information among clinical partners, including directed exchange (secure messaging), alerts and patient record look up, by the end of Demonstration Year (DY) 3.			In Process	Pass & Ongoing	N/A			





Print

Enter Revie	wer Commen	t					
5. Ensure that EHR systems used by participating safety net providers meet Meaningful Use and PCMH Level 3 standards and/or APCM by the end of Demonstration Year 3.			In Process	Pass & Ongoing	N/A		
Enter Revie	wer Commen	t					
6. Perform population health management by actively using EHRs and other IT platforms, including use of targeted patient registries, for all participating safety net providers.			In Process	Pass & Ongoing	N/A		
Enter Revie	wer Commen	t					
7. Achieve 2014 Level 3 PCMH primary care certification and/or meet state-determined criteria for Advanced Primary Care Models for all participating PCPs, expand access to primary care providers, and meet EHR Meaningful Use standards by the end of DY 3.			In Process	Pass & Ongoing	N/A		
Enter Reviewer Comment							
8. Contract with Medicaid Managed Care Organizations and other payers, as appropriate, as an integrated system and establish value-based payment arrangements.			In Process	Pass & Ongoing	N/A		
Enter Reviewer Comment							
9. Establish monthly meetings with Medicaid MCOs to discuss utilization trends, performance issues, and payment reform.	3/31/2017	3/31/2017	In Process	Pass & Complete	0.33		
Enter Reviewer Comment							
10. Re-enforce the transition towards value-based payment reform by aligning provider compensation to patient outcomes.			Not Started	Pass & Ongoing	N/A		
Enter Reviewer Comment							






Save & Return Print

•	11. Engage patients in the integrated delivery system through outreach and navigation activities, leveraging community health workers, peers, and culturally competent community-based organizations, as		In Process	Pass & Ongoing	N/A	
	Enter Reviewer Comment					
Total						

	Domain 2 Pay for Performance and Pay for Reporting Project 2.a.i (all Milestones are P4R in DY2)							
AV Driving	Measure	Reviewer Status	AVs Awarded					
	Adult Access to Preventive or Ambulatory Care - 20 to 44 years	Pass & Ongoing	0.3333333					
	Enter Reviewer Comment							
	Adult Access to Preventive or Ambulatory Care - 45 to 64 years	Pass & Ongoing	0.3333333					
	Enter Reviewer Comment							
	Adult Access to Preventive or Ambulatory Care - 65 and older	Pass & Ongoing	0.3333333					
	Enter Reviewer Comment							
	CAHPS Measures - Care Coordination with provider up-to-date about care received from other providers	Pass & Ongoing	1					
	Enter Reviewer Comment							
	Children's Access to Primary Care- 12 to 24 months	Pass & Ongoing	0.25					
	Enter Reviewer Comment							





Print

Children's Access to Primary Care- 25 months to 6 years	Pass & Ongoing	0.25
Enter Reviewer Comment		
Children's Access to Primary Care- 7 to 11 years	Pass & Ongoing	0.25
Enter Reviewer Comment		
Children's Access to Primary Care- 12 to 19 years	Pass & Ongoing	0.25
Enter Reviewer Comment		
Getting Timely Appointments, Care and information (Q6, 8, 10, and 12)	Pass & Ongoing	0.5
Enter Reviewer Comment		
Helpful, Courteous, and Respectful Office Staff (Q24 and 25)	Pass & Ongoing	0.5
Enter Reviewer Comment		
H-CAHPS – Care Transition Metrics	Pass & Ongoing	1
Enter Reviewer Comment		
Medicaid Spending on ER and Inpatient Services ±	Pass & Ongoing	1
Enter Reviewer Comment		
Medicaid spending on Primary Care and community based behavioral health care	Pass & Ongoing	1



Save & Return Print

Enter Reviewer Comment				
PDI 90– Composite of all measures +/-	Pass & Ongoing	1		
Enter Reviewer Comment				
Percent of eligible providers with participating agreements with RHIOs, meeting Meaningful Use criteria and able to participate in bidirectional exchange	Pass & Ongoing	1		
Enter Reviewer Comment				
Percent of PCP meeting PCMH (NCQA) or Advance Primary Care (SHIP) standards	Pass & Ongoing	1		
Enter Reviewer Comment				
Percent of total Medicaid provider reimbursement received through sub-capitation or other forms of non-FFS reimbursement	Pass & Ongoing	1		
Enter Reviewer Comment				
Potentially Avoidable Emergency Room Visits	Pass & Ongoing	1		
Enter Reviewer Comment				
Potentially Avoidable Readmissions	Pass & Ongoing	1		
Enter Reviewer Comment				
PQI 90 – Composite of all measures +/-	Pass & Ongoing	1		
Enter Reviewer Comment				



New York State Department of Health Delivery System Reform Incentive Payment (DSRIP) Program

Save & Return Print

	Primary Care - Length of Relationship - Q3	Pass & Ongoing	0.5
	Enter Reviewer Comment		
	Primary Care - Usual Source of Care - Q2	Pass & Ongoing	0.5
	Enter Reviewer Comment		
	Total		15.00



Print

Achievement Value (AV) Scorecard DY2, Q4 January 1, 2017 - March 31, 2017 (Payment Quarter)

Alliance for Better Health Care, LLC - Project 2.b.iii

Project Snapshot				
Project Domain	System Transformation Projects			
Project ID	2.b.iii			
Project Title	ED care triage for at-risk populations			

Payment Snapshot	
DY2 Q4 Payment Available	\$ 2,462,613
DY2 Q4 Payment Earned	\$ 2,251,532

	2.b.iii Scoresheet											
Domain	Component	Review Status	AVs Available	Net AVs Awarded	Percentage AV	Domain Funding % (DY2)	Domain Funding % (DY2, Q4)	Payment Available (\$)	Net Payment Earned (\$)			
	Domain 1 Organizational	Complete	5.00	5.00	100%	60%						
Domain 1	Project Implementation Speed	Complete	1.00	1.00	100%		30%	1,477,568	1,266,487			
	Patient Engagement Speed	Complete	1.00	0.00	0%							
	Domain 1 Subtotal		7.00	6.00	86%	60%	30%	1,477,568	1,266,487			
Domain 2	Domain 2 Pay for Reporting (P4R)	Complete	15.00	15.00	100%	40%	20%	985,045	985,045			
Domain 2	Domain 2 Pay for Performance (P4P)	N/A	N/A	N/A	N/A	0%	0%	-	-			
	Domain 2 Subtotal		15.00	15.00	100%	40%	20%	985,045	985,045			
	Total	Complete	22.00	21.00	95%	100%	50%	2,462,613	2,251,532			

Total Project 2.b.iii AVs Awarded: 21 out of 22

Hide Reviewer Comments

	Domain 1 Project Milestones Project 2.b.iii							
AV Drivin	Project Requirement and Metric/Deliverable	Required Due Date	Committed Due Date	Milestone Status	Reviewer Status	AVs Awarded		
	Module 1 - Major risks to implementation and mitigation strategies	Ongoing	N/A	In Process	Pass & Ongoing	N/A		



	Print			-	•	-		
	Enter Reviewer Comment							
	Module 2 - Project Implementation Speed	Ongoing	N/A	In Process	Pass & Ongoing	1.00		
	Enter Reviewer Comment							
•	Module 3 - Patient Engagement Speed	Ongoing	N/A	In Process	Fail	0		
	Enter Reviewer Comment							
	Total							

	Domain 1 Project Prescribed Milestones Project 2.b.iii								
AV Driving	Project Requirement and Metric/Deliverable	Required Due Date	Committed Due Date	Milestone Status	Reviewer Status	AVs Awarded			
	Establish ED care triage program for at-risk populations			In Process	Pass & Ongoing	N/A			
	Enter Reviewer Comment								
•	 Participating EDs will establish partnerships to community primary care providers with an emphasis on those that are PCMHs and have open access scheduling. Achieve NCQA 2014 Level 3 Medical Home standards or NYS Advanced Primary Care Model standards by the end of DSRIP Year 3. Develop process and procedures to establish connectivity between the emergency department and community primary care providers. 			In Process	Pass & Ongoing	N/A			
	Enter Reviewer Comment								



	Print			Alliance for I	Better Health Care, LLC - P	roject 2.b.iii	
	3. For patients presenting with minor illnesses who do not have a						
	primary care provider:						
	a. Patient navigators will assist the presenting patient to receive an						
	immediate appointment with a primary care provider, after required						
	medical screening examination, to validate a non-emergency need.			In Process	Pass & Ongoing	N/A	
	b. Patient navigator will assist the patient with identifying and accessing						
	needed community support resources.						
	c. Patient navigator will assist the member in receiving a timely						
	appointment with that provider's office (for patients with a primary care						
	Enter Reviewer Comment						
	4. Established protocols allowing ED and first responders - under						
	supervision of the ED practitioners - to transport patients with non-acute	3/31/2017	3/31/2017 Completed	Completed	Pass (with Exception) &	0.50	
	disorders to alternate care sites including the PCMH to receive more	3/31/2017 3/31/2017	31/2017 Completed	Complete	0.50		
	appropriate level of care. (This requirement is optional.)						
	Enter Reviewer Comment						
	5. Use EHRs and other technical platforms to track all patients engaged	3/31/2017	3/31/2017	Completed	Pass & Complete	0.50	
	in the project.	3,31,2017	5,51,2017	Completed	. 335 & Complete	0.50	
	Enter Reviewer Comment						
	Total					1.00	

	Domain 2 Pay for Performance and Pay for Reporting Project 2.b.iii (all Milestones are P4R in DY2)						
AV Driving	Measure	Reviewer Status	AVs Awarded				
	Adult Access to Preventive or Ambulatory Care - 20 to 44 years	Pass & Ongoing	0.3333333				
	Enter Reviewer Comment						



Print

Adult Access to Preventive or Ambulatory Care - 45 to 64 years	Pass & Ongoing	0.3333333
Enter Reviewer Comment		
Adult Access to Preventive or Ambulatory Care - 65 and older	Pass & Ongoing	0.3333333
Enter Reviewer Comment		
CAHPS Measures - Care Coordination with provider up-to-date about care received from other providers	Pass & Ongoing	1
Enter Reviewer Comment		
Children's Access to Primary Care- 12 to 19 years	Pass & Ongoing	0.25
Enter Reviewer Comment		
Children's Access to Primary Care- 12 to 24 months	Pass & Ongoing	0.25
Enter Reviewer Comment		
Children's Access to Primary Care- 25 months to 6 years	Pass & Ongoing	0.25
Enter Reviewer Comment		
Children's Access to Primary Care- 7 to 11 years	Pass & Ongoing	0.25
Enter Reviewer Comment		
Getting Timely Appointments, Care and information (Q6, 8, 10, and 12)	Pass & Ongoing	0.5



Print Alliance for Better Health Care, LLC - Project 2.b.i.				
Enter Reviewer Comment				
Helpful, Courteous, and Respectful Office Staff (Q24 and 25)	Pass & Ongoing	0.5		
Enter Reviewer Comment				
H-CAHPS – Care Transition Metrics	Pass & Ongoing	1		
Enter Reviewer Comment				
Medicaid Spending on ER and Inpatient Services ±	Pass & Ongoing	1		
Enter Reviewer Comment				
Medicaid spending on Primary Care and community based behavioral health care	Pass & Ongoing	1		
Enter Reviewer Comment				
PDI 90– Composite of all measures +/-	Pass & Ongoing	1		
Enter Reviewer Comment				
Percent of eligible providers with participating agreements with RHIOs, meeting Meaningful Use criteria and able to participate in bidirectional exchange	Pass & Ongoing	1		
Enter Reviewer Comment				
Percent of PCP meeting PCMH (NCQA) or Advance Primary Care (SHIP) standards	Pass & Ongoing	1		
Enter Reviewer Comment				



Print

Percent of total Medicaid provider reimbursement received through sub-capitation or other forms of non-FFS reimbursement	Pass & Ongoing	1
Enter Reviewer Comment		
Potentially Avoidable Emergency Room Visits	Pass & Ongoing	1
Enter Reviewer Comment		
Potentially Avoidable Readmissions	Pass & Ongoing	1
Enter Reviewer Comment		
PQI 90 – Composite of all measures +/-	Pass & Ongoing	1
Enter Reviewer Comment		
Primary Care - Length of Relationship - Q3	Pass & Ongoing	0.5
Enter Reviewer Comment		
Primary Care - Usual Source of Care - Q2	Pass & Ongoing	0.5
Enter Reviewer Comment		
Total		15.00



Print

Achievement Value (AV) Scorecard DY2, Q4 January 1, 2017 - March 31, 2017 (Payment Quarter)

Alliance for Better Health Care, LLC - Project 2.b.iv

	Project Snapshot					
Project Domain	System Transformation Projects (Domain 2)					
Project ID	2.b.iv					
Project Title	Care transitions intervention patients with a care transition plan developed prior to discharge.					

Payment Snapshot	
DY2 Q4 Payment Available	\$ 2,455,874
DY2 Q4 Payment Earned	\$ 2,245,371

	2.b.iv Scoresheet																
Domain	Component	Review Status	AVs Available	Net AVs Awarded	Percentage AV	Domain Funding % (DY2)	Domain Funding % (DY2, Q4)	Payment Available (\$)	Net Payment Earned (\$)								
	Domain 1 Organizational	Complete	5.00	5.00	100%	60%											
Domain 1	Project Implementation Speed	Complete	1.00	1.00	100%		30%	1,473,525	1,263,021								
	Patient Engagement Speed	Complete	1.00	0.00	0%												
	Domain 1 Subtotal		7.00	6.00	86%	60%	30%	1,473,525	1,263,021								
Domain 2	Domain 2 Pay for Reporting (P4R)	Complete	15.00	15.00	100%	40%	20%	982,350	982,350								
Domain 2	Domain 2 Pay for Performance (P4P)	N/A	N/A	N/A	N/A	0%	0%	-	-								
Domain 2 Subtotal			15.00	15.00	100%	40%	20%	982,350	982,350								
	Total	Complete	22.00	21.00	95%	100%	50%	2,455,874	2,245,371								

Total Project 2.b.iv AVs Awarded: 21 out of 22

Hide Reviewer Comments

I	Domain 1 Project Milestones Project 2.b.iv						
	AV Driving	Project Requirement and Metric/Deliverable	Required Due Date	Committed Due Date	Milestone Status	Reviewer Status	AVs Awarded
		Module 1 - Major risks to implementation and mitigation strategies	Ongoing	N/A	In Process	Pass & Ongoing	N/A



Print Print							
	Enter Reviewer Comment						
	Module 2 - Project Implementation Speed	Ongoing	N/A	In Process	Pass & Ongoing	1.00	
	Enter Revie	ewer Commen	t				
	Module 3 - Patient Engagement Speed	Ongoing	N/A	In Process	Fail	0	
Enter Reviewer Comment							
	Total	Total					

	Domain 1 Project Prescribed M	ilestones Pr	oject 2.b.iv				
AV Driving	Project Requirement and Metric/Deliverable	Required Due Date	Committed Due Date	Milestone Status	Reviewer Status	AVs Awarded	
	 Develop standardized protocols for a Care Transitions Intervention Model with all participating hospitals, partnering with a home care service or other appropriate community agency. 	3/31/2017	3/31/2017	Completed	Pass & Complete	0.20	
	Enter Reviewer Comment						
	2. Engage with the Medicaid Managed Care Organizations and Health Homes to develop transition of care protocols that will ensure appropriate post-discharge protocols are followed.			In Process	Pass & Ongoing	N/A	
	Enter Reviewer Comment						
	3. Ensure required social services participate in the project.			In Process	Pass & Ongoing	N/A	
	Enter Reviewer Comment						



	Print			Alliance for I	Better Health Care, LLC - P	roject 2.b.iv
	4. Transition of care protocols will include early notification of planned discharges and the ability of the transition care manager to visit the patient in the hospital to develop the transition of care services.	3/31/2017	3/31/2017	Completed	Pass & Complete	0.20
	Enter Revie	wer Commen	t			
	5. Protocols will include care record transitions with timely updates provided to the members' providers, particularly primary care provider.	3/31/2017	3/31/2017	Completed	Pass & Complete	0.20
	Enter Revie	ewer Commen	rt			
	6. Ensure that a 30-day transition of care period is established.	3/31/2017	3/31/2017	Completed	Pass & Complete	0.20
	Enter Reviewer Comment					
	7. Use EHRs and other technical platforms to track all patients engaged in the project.	3/31/2017	3/31/2017	Completed	Pass & Complete	0.20
Enter Reviewer Comment						
	Total					1.00

	Domain 2 Pay for Performance and Pay for Reporting Project 2.b.iv (all Milestones are P4R in DY2)					
AV Driving	Measure	Reviewer Status	AVs Awarded			
	Adult Access to Preventive or Ambulatory Care - 20 to 44 years	Pass & Ongoing	0.3333333			
	Enter Reviewer Comment					
	Adult Access to Preventive or Ambulatory Care - 45 to 64 years	Pass & Ongoing	0.3333333			
	Enter Reviewer Comment					



Print

	Adult Access to Preventive or Ambulatory Care - 65 and older	Pass & Ongoing	0.3333333
	Enter Reviewer Comment		
	CAHPS Measures - Care Coordination with provider up-to-date about care received from other providers	Pass & Ongoing	1
	Enter Reviewer Comment		
	Children's Access to Primary Care- 12 to 19 years	Pass & Ongoing	0.25
	Enter Reviewer Comment		
•	Children's Access to Primary Care- 12 to 24 months	Pass & Ongoing	0.25
	Enter Reviewer Comment		
	Children's Access to Primary Care- 25 months to 6 years	Pass & Ongoing	0.25
	Enter Reviewer Comment		
	Children's Access to Primary Care- 7 to 11 years	Pass & Ongoing	0.25
	Enter Reviewer Comment		
•	Getting Timely Appointments, Care and information (Q6, 8, 10, and 12)	Pass & Ongoing	0.5
	Enter Reviewer Comment		
	Helpful, Courteous, and Respectful Office Staff (Q24 and 25)	Pass & Ongoing	0.5



Print		
Enter Reviewer Comment		
H-CAHPS – Care Transition Metrics	Pass & Ongoing	1
Enter Reviewer Comment	·	
Medicaid Spending on ER and Inpatient Services ±	Pass & Ongoing	1
Enter Reviewer Comment		
Medicaid spending on Primary Care and community based behavioral health care	Pass & Ongoing	1
Enter Reviewer Comment	·	
PDI 90– Composite of all measures +/-	Pass & Ongoing	1
Enter Reviewer Comment	·	
Percent of eligible providers with participating agreements with RHIOs, meeting Meaningful Use criteria and able to participate in bidirectional exchange	Pass & Ongoing	1
Enter Reviewer Comment		
Percent of PCP meeting PCMH (NCQA) or Advance Primary Care (SHIP) standards	Pass & Ongoing	1
Enter Reviewer Comment		
Percent of total Medicaid provider reimbursement received through sub-capitation or other forms of non-FFS reimbursement	Pass & Ongoing	1
Enter Reviewer Comment		



Print

Potentially Avoidable Emergency Room Visits	Pass & Ongoing	1
Enter Reviewer Comment		
Potentially Avoidable Readmissions	Pass & Ongoing	1
Enter Reviewer Comment		
PQI 90 – Composite of all measures +/-	Pass & Ongoing	1
Enter Reviewer Comment		
Primary Care - Length of Relationship - Q3	Pass & Ongoing	0.5
Enter Reviewer Comment		
Primary Care - Usual Source of Care - Q2	Pass & Ongoing	0.5
Enter Reviewer Comment		
Total		15.00



Print

Achievement Value (AV) Scorecard DY2, Q4 January 1, 2017 - March 31, 2017 (Payment Quarter)

Alliance for Better Health Care, LLC - Project 2.b.viii

Project Snapshot					
Project Domain	System Transformation Projects (Domain 2)				
Project ID	2.b.viii				
Project Title	Hospital-Home Care Collaboration Solutions				

Payment Snapshot	
DY2 Q4 Payment Available	\$ 2,508,035
DY2 Q4 Payment Earned	\$ 2,262,350

	2.b.viii Scoresheet																											
Domain	Component	Review Status	AVs Available	Net AVs Awarded	Percentage AV	Domain Funding % (DY2)	Domain Funding % (DY2, Q1)	Payment Available (\$)	Net Payment Earned (\$)																			
	Domain 1 Organizational	Complete	5.00	5.00	100%	60%	60%																					
Domain 1	Project Implementation Speed	Complete	1.00	0.86	86%			30%	1,504,821	1,259,136																		
	Patient Engagement Speed	Complete	1.00	0.00	0%																							
	Domain 1 Subtotal		7.00	5.86	84%	60%	30%	1,504,821	1,259,136																			
Domain 2	Domain 2 Pay for Reporting (P4R)	Complete	14.00	14.00	100%	40%	20%	1,003,214	1,003,214																			
Domain 2	Domain 2 Pay for Performance (P4P)	N/A	N/A	N/A	N/A	0%	0%	-	-																			
	Domain 2 Subtotal			14.00	100%	40%	20%	1,003,214	1,003,214																			
	Total	Complete	21.00	19.86	95%	100%	50%	2,508,035	2,262,350																			

Total Project 2.b.viii AVs Awarded: 19.86 out of 21

	Domain 1 Project Milestones Project 2.b.viii						
AV Drivi	Project Requirement and Metric/Deliverable	Required Due Date	Committed Due Date	Milestone Status	Reviewer Status	AVs Awarded	
	Module 1 - Major risks to implementation and mitigation strategies	Ongoing	N/A	In Process	Pass & Ongoing	N/A	



<u> </u>	Print						
	Enter Reviewer Comment						
	Module 2 - Project Implementation Speed	Ongoing	N/A	In Process	Pass & Ongoing	0.86	
	Enter Reviewer Comment						
•	Module 3 - Patient Engagement Speed	Ongoing	N/A	In Process	Fail	0	
	Enter Reviewer Comment						
	Total						

	Domain 1 Project Prescribed Milestones Project 2.b.viii						
AV Driving	Project Requirement and Metric/Deliverable	Required Due Date	Committed Due Date	Milestone Status	Reviewer Status	AVs Awarded	
	1. Assemble Rapid Response Teams (hospital/home care) to facilitate patient discharge to home and assure needed home care services are in place, including, if appropriate, hospice.			In Process	Pass & Ongoing	N/A	
	Enter Reviewer Comment						
	2. Ensure home care staff have knowledge and skills to identify and respond to patient risks for readmission, as well as to support evidence-based medicine and chronic care management.	3/31/2017	3/31/2017	Completed	Pass & Complete	0.14	
	Enter Reviewer Comment						
	3. Develop care pathways and other clinical tools for monitoring chronically ill patients, with the goal of early identification of potential instability and intervention to avoid hospital transfer.	3/31/2017	3/31/2017	Completed	Fail	0.00	



Print		4	Alliance for Bo	etter Health Care, LLC - Pr	oject 2.b.viii			
Enter Reviewer Comment								
4. Educate all staff on care pathways and INTERACT-like principles.	3/31/2017	3/31/2017	Completed	Pass & Complete	0.14			
Enter Revie	wer Commen	t						
5. Develop Advance Care Planning tools to assist residents and families in expressing and documenting their wishes for near end of life and end of life care.	3/31/2017	3/31/2017	Completed	Pass & Complete	0.14			
Enter Revie	wer Commen	t						
6. Create coaching program to facilitate and support implementation.	3/31/2017	3/31/2017	Completed	Pass & Complete	0.14			
Enter Reviewer Comment								
7. Educate patient and family/caretakers, to facilitate participation in planning of care.	3/31/2017	3/31/2017	Completed	Pass & Complete	0.14			
Enter Reviewer Comment								
8. Integrate primary care, behavioral health, pharmacy, and other services into the model in order to enhance coordination of care and medication management.			In Process	Pass & Ongoing	N/A			
Enter Reviewer Comment								
9. Utilize telehealth/telemedicine to enhance hospital-home care collaborations.			In Process	Pass & Ongoing	N/A			
Enter Reviewer Comment								



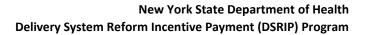
Print Print Alliance for Better Health Care, LLC - Project 2.b.viii						
10. Utilize interoperable EHR to enhance communication and avoid medication errors and/or duplicative services.			In Process	Pass & Ongoing	N/A	
Enter Reviewer Comment						
11. Measure outcomes (including quality assessment/root cause analysis of transfer) in order to identify additional interventions.			In Process	Pass & Ongoing	N/A	
Enter Reviewer Comment						
12. Use EHRs and other technical platforms to track all patients engaged in the project.	3/31/2017	3/31/2017	Completed	Pass & Complete	0.14	
Enter Reviewer Comment						
Total						

	Domain 2 Pay for Performance and Pay for Reporting Project 2.b.viii (all Milestones are P4R in DY2)							
AV Driving	Measure	Reviewer Status	AVs Awarded					
	Adult Access to Preventive or Ambulatory Care - 20 to 44 years	Pass & Ongoing	0.3333333					
	Enter Reviewer Comment							
	Adult Access to Preventive or Ambulatory Care - 45 to 64 years	Pass & Ongoing	0.3333333					
	Enter Reviewer Comment							
	Adult Access to Preventive or Ambulatory Care - 65 and older	Pass & Ongoing	0.3333333					
	Enter Reviewer Comment		_					



Print

		ı
CAHPS Measures - Care Coordination with provider up-to-date about care received from other providers	Pass & Ongoing	1
Enter Reviewer Comment		
Children's Access to Primary Care- 12 to 19 years	Pass & Ongoing	0.25
Enter Reviewer Comment		
Children's Access to Primary Care- 12 to 24 months	Pass & Ongoing	0.25
Enter Reviewer Comment		
Children's Access to Primary Care- 25 months to 6 years	Pass & Ongoing	0.25
Enter Reviewer Comment		
Children's Access to Primary Care- 7 to 11 years	Pass & Ongoing	0.25
Enter Reviewer Comment		
Getting Timely Appointments, Care and information (Q6, 8, 10, and 12)	Pass & Ongoing	0.5
Enter Reviewer Comment		
Helpful, Courteous, and Respectful Office Staff (Q24 and 25)	Pass & Ongoing	0.5
Enter Reviewer Comment		
H-CAHPS – Care Transition Metrics	Pass & Ongoing	1





Print Alliance for Bo	etter Health Care, LLC - Pr	oject 2.b.viii
Enter Reviewer Comment		
Medicaid Spending on ER and Inpatient Services ±	Pass & Ongoing	1
Enter Reviewer Comment		
Medicaid spending on Primary Care and community based behavioral health care	Pass & Ongoing	1
Enter Reviewer Comment		
PDI 90– Composite of all measures +/-	Pass & Ongoing	1
Enter Reviewer Comment		
Percent of eligible providers with participating agreements with RHIOs, meeting Meaningful Use criteria and able to participate in bidirectional exchange	Pass & Ongoing	1
Enter Reviewer Comment		
Percent of PCP meeting PCMH (NCQA) or Advance Primary Care (SHIP) standards	Pass & Ongoing	1
Enter Reviewer Comment		•
Percent of total Medicaid provider reimbursement received through sub-capitation or other forms of non-FFS reimbursement	Pass & Ongoing	N/A
Enter Reviewer Comment		
Potentially Avoidable Emergency Room Visits	Pass & Ongoing	1
Enter Reviewer Comment		



New York State Department of Health Delivery System Reform Incentive Payment (DSRIP) Program

Save & Return

Print

	- Time					
	Potentially Avoidable Readmissions		1			
	Enter Reviewer Comment					
	PQI 90 – Composite of all measures +/-	Pass & Ongoing	1			
	Enter Reviewer Comment					
	Primary Care - Length of Relationship - Q3	Pass & Ongoing	0.5			
	Enter Reviewer Comment					
	Primary Care - Usual Source of Care - Q2	Pass & Ongoing	0.5			
	Enter Reviewer Comment					
Total 1						



Print

Achievement Value (AV) Scorecard DY2, Q4 January 1, 2017 - March 31, 2017 (Payment Quarter)

Alliance for Better Health Care, LLC - Project 2.d.i

	Project Snapshot					
Project Domain System Transformation Projects (Domain 2)						
Project ID	2.d.i					
	Implementation of Patient Activation Activities to					
Project Title	Engage, Educate and Integrate the uninsured and					
	low/non-utilizing Medicaid populations into					

Payment Snapshot	
DY2 Q4 Payment Available	\$ 2,042,214
DY2 Q4 Payment Earned	\$ 1,867,167

	2.d.i Scoresheet								
Domain	Component	Review Status	AVs Available	Net AVs Awarded	Percentage AV	Domain Funding % (DY2)	Domain Funding % (DY2, Q4)	Payment Available (\$)	Net Payment Earned (\$)
	Domain 1 Organizational	Complete	5.00	5.00	100%	60%			1,050,281
Domain 1	Project Implementation Speed	Complete	1.00	1.00	100%		30%	1,225,328	
	Patient Engagement Speed	Complete	1.00	0.00	0%				
	Domain 1 Subtotal		7.00	6.00	86%	60%	30%	1,225,328	1,050,281
Domain 2	Domain 2 Pay for Reporting (P4R)	Complete	4.00	4.00	100%	40%	20%	816,886	816,886
Domain 2	Domain 2 Pay for Performance (P4P)	N/A	N/A	N/A	N/A	0%	0%	-	-
	Domain 2 Subtotal			4.00	100%	40%	20%	816,886	816,886
	Total	Complete	11.00	10.00	91%	100%	50%	2,042,214	1,867,167

Total Project 2.d.i AVs Awarded: 10 out of 11

	Domain 1 Project Milestones Project 2.d.i						
AV Driv	Project Requirement and Metric/Deliverable	Required Due Date	Committed Due Date	Milestone Status	Reviewer Status	AVs Awarded	
	Module 1 - Major risks to implementation and mitigation strategies	Ongoing	N/A	In Process	Pass & Ongoing	N/A	



 Print						
Enter Revi	Enter Reviewer Comment					
Module 2 - Project Implementation Speed	Ongoing	N/A	Completed	Pass & Complete	1.00	
Module 3 - Patient Engagement Speed	Ongoing	N/A	In Process	Fail	0	
Enter Reviewer Comment						
Total					1.00	

	Domain 1 Project Prescribed Milestones Project 2.d.i						
AV Driving	Project Requirement and Metric/Deliverable	Required Due Date	Committed Due Date	Milestone Status	Reviewer Status	AVs Awarded	
	1. Contract or partner with community-based organizations (CBOs) to engage target populations using PAM® and other patient activation techniques. The PPS must provide oversight and ensure that engagement is sufficient and appropriate.	3/31/2017	3/31/2017	Completed	Pass & Complete	0.058	
	Enter Reviewer Comment						
	2. Establish a PPS-wide training team, comprised of members with training in PAM® and expertise in patient activation and engagement.	3/31/2017	3/31/2017	Completed	Pass & Complete	0.058	
	Enter Revie	wer Commen	nt				
	3. Identify UI, NU, and LU "hot spot" areas (e.g., emergency rooms). Contract or partner with CBOs to perform outreach within the identified "hot spot" areas.	3/31/2017	3/31/2017	Completed	Pass & Complete	0.058	
	Enter Reviewer Comment						



Print

Achievement Value (AV) Scorecard DY2, Q4 January 1, 2017 - March 31, 2017 (Payment Quarter) Alliance for Better Health Care, LLC - Project 2.d.i

4. Survey the targeted population about healthcare needs in the PPS' 3/31/2017 3/31/2017 Pass & Complete 0.058 Completed region. Enter Reviewer Comment 5. Train providers located within "hot spots" on patient activation techniques, such as shared decision-making, measurements of health Pass & Complete 3/31/2017 | 3/31/2017 Completed 0.058 literacy, and cultural competency. Enter Reviewer Comment 6. Obtain list of PCPs assigned to NU and LU enrollees from MCOs. Along with the member's MCO and assigned PCP, reconnect beneficiaries to 3/31/2017 | 3/31/2017 Pass & Complete Completed 0.058 his/her designated PCP (see outcome measurements in #10). Enter Reviewer Comment 7. Baseline each beneficiary cohort (per method developed by state) to appropriately identify cohorts using PAM® during the first year of the project and again, at set intervals. Baselines, as well as intervals towards 3/31/2017 3/31/2017 Completed Pass & Complete 0.058 improvement, must be set for each cohort at the beginning of each performance period. Enter Reviewer Comment 8. Include beneficiaries in development team to promote preventive Pass & Complete 3/31/2017 3/31/2017 Completed 0.058 care. Enter Reviewer Comment 9. Measure PAM® components 3/31/2017 | 3/31/2017 Completed Pass & Complete 0.058 Enter Reviewer Comment 10. Increase the volume of non-emergent (primary, behavioral, dental) 3/31/2017 3/31/2017 Completed Pass & Complete 0.058 care provided to UI, NU, and LU persons.



Achievement Value (AV) Scorecard DY2, Q4 January 1, 2017 - March 31, 2017 (Payment Quarter)

Alliance for Better Health Care, LLC - Project 2.d.i

Print Enter Reviewer Comment 11. Contract or partner with CBOs to develop a group of community navigators who are trained in connectivity to healthcare coverage, 3/31/2017 | 3/31/2017 Pass & Complete Completed 0.058 community healthcare resources (including for primary and preventive services) and patient education. Enter Reviewer Comment 12. Develop a process for Medicaid recipients and project participants to 3/31/2017 3/31/2017 Pass & Complete Completed 0.058 report complaints and receive customer service. Enter Reviewer Comment 13. Train community navigators in patient activation and education, including how to appropriately assist project beneficiaries using the 3/31/2017 3/31/2017 Completed Pass & Complete 0.058 PAM®. Enter Reviewer Comment 14. Ensure direct hand-offs to navigators who are prominently placed at "hot spots," partnered CBOs, emergency departments, or community 3/31/2017 3/31/2017 Completed Pass & Complete 0.058 events, so as to facilitate education regarding health insurance coverage, age-appropriate primary and preventive healthcare services and Enter Reviewer Comment 15. Inform and educate navigators about insurance options and 3/31/2017 | 3/31/2017 Pass & Complete Completed 0.058 healthcare resources available to UI, NU, and LU populations. Enter Reviewer Comment 16. Ensure appropriate and timely access for navigators when attempting 3/31/2017 3/31/2017 Completed Pass & Complete 0.058 to establish primary and preventive services for a community member. Enter Reviewer Comment



Print

	17. Perform population health management by actively using EHRs and other IT platforms, including use of targeted patient registries, to track all patients engaged in the project.	3/31/2017	3/31/2017	Completed	Pass & Complete	0.058
	Enter Revie	wer Commen	rt			
Total					1.00	

	Domain 2 Pay for Performance and Pay for Reporting Project 2.d.i (all Milestones are P4R in DY2)					
AV Driving	Measure	Reviewer Status	AVs Awarded			
	C&G CAHPS by PPS for uninsured- Getting timely appointments, care, and information	Pass & Ongoing	0.25			
	Enter Reviewer Comment					
	C&G CAHPS by PPS for uninsured- Patients' rating of the provider (or doctor)	Pass & Ongoing	0.25			
	Enter Reviewer Comment					
	C&G CAHPS by PPS for uninsured- How well providers (or doctors) communicate with patients	Pass & Ongoing	0.25			
	Enter Reviewer Comment					
	C&G CAHPS by PPS for uninsured- Helpful, courteous, and respectful office staff	Pass & Ongoing	0.25			
	Enter Reviewer Comment					
	ED use by uninsured	Pass & Ongoing	1			
	Enter Reviewer Comment					



New York State Department of Health Delivery System Reform Incentive Payment (DSRIP) Program

Save & Return

Achievement Value (AV) Scorecard DY2, Q4 January 1, 2017 - March 31, 2017 (Payment Quarter)

Alliance for Better Health Care, LLC - Project 2.d.i



Print

Achievement Value (AV) Scorecard DY2, Q4 January 1, 2017 - March 31, 2017 (Payment Quarter)

Alliance for Better Health Care, LLC - Project 3.a.i

	Project Snapshot					
Project Domain Clinical Improvement Projects (Domain 3)						
Project ID 3.a.i						
Project Title	Integration of primary care and behavioral health services					

Payment Snapshot	
DY2 Q4 Payment Available	\$ 2,717,633
DY2 Q4 Payment Earned	\$ 2,000,895

	3.a.i Scoresheet								
Domain	Component	Review Status	AVs Available	Net AVs Awarded	Percentage AV	Domain Funding % (DY2)	Domain Funding % (DY2, Q4)	Payment Available (\$)	Net Payment Earned (\$)
	Domain 1 Organizational	Complete	5.00	5.00	100%				
Domain 1	Project Implementation Speed	Complete	1.00	1.00	100%	60%	30%	1,254,292	1,254,292
	Patient Engagement Speed	Complete	1.00	1.00	100%				
	Domain 1 Subtotal		7.00	7.00	100%	60%	30%	1,254,292	1,254,292
Domain 3	Domain 3 Pay for Reporting (P4R)	Complete	2.00	2.00	100%	9.9%	4.9%	209,049	209,049
Domain 5	Domain 3 Pay for Performance	Complete	7.00	3.00	43%	30.1%	30.1%	1,254,292	537,554
	Domain 3 Subtotal			5.00	56%	40%	35%	1,463,341	746,602
Total Complete			16.00	12.00	75%	100%	65%	2,717,633	2,000,895

Total Project 3.a.i AVs Awarded: 12 out of 16

Domain 1 Project Milestones Project 3.a.i							
AV Driving	Project Requirement and Metric/Deliverable	Required Due Date	Committed Due Date	Milestone Status	Reviewer Status	AVs Awarded	
	Module 1 - Major risks to implementation and mitigation strategies	Ongoing	N/A	In Process	Pass & Ongoing	N/A	



Print Print									
Enter Reviewer Comment									
Module 2 - Project Implementation Speed	Ongoing	N/A	In Process	Pass & Ongoing	1.00				
Enter Reviewer Comment									
Module 3 - Patient Engagement Speed	Ongoing	N/A	In Process	Pass & Ongoing	1				
Enter Reviewer Comment									
Total									

		Domain 1 Project Prescribed Milestones	Project 3.a	.i Models 1,	2 and 3					
	✓ 3.a.i Model 1 ✓ 3.a.i Model 2 ✓ 3.a.i Model 3									
Model	AV Driving	Project Requirement and Metric/Deliverable	Required Due Date	Committed Due Date	Milestone Status	Reviewer Status	AVs Awarded			
	•	1. Co-locate behavioral health services at primary care practice sites. All participating primary care practices must meet 2014 NCQA level 3 PCMH or Advance Primary Care Model standards by DY 3.			In Process	Pass & Ongoing	N/A			
		Enter Reviewer Comment								
		2. Develop collaborative evidence-based standards of care including medication management and care engagement process.	3/31/2017	3/31/2017	Completed	Pass & Complete	0.125			
3.a.i Model 1		Ent	ter Reviewer	rer Comment						



	Print				Alliance for	Better Health Care, LLC -	Project 3.a.i			
	•	3. Conduct preventive care screenings, including behavioral health screenings (PHQ-2 or 9 for those screening positive, SBIRT) implemented for all patients to identify unmet needs.			In Process	Pass & Ongoing	N/A			
		En	Enter Reviewer Comment							
		4. Use EHRs or other technical platforms to track all patients engaged in this project.	3/31/2017	3/31/2017	Completed	Pass & Complete	0.125			
		En	ter Reviewer	Comment						
		5. Co-locate primary care services at behavioral health sites.			In Process	Pass & Ongoing	N/A			
		En	ter Reviewer	Comment			N/A 0.125			
		6. Develop collaborative evidence-based standards of care including medication management and care engagement process.	3/31/2017	3/31/2017	Completed	Pass & Complete	0.125			
		En	ter Reviewer	Comment						
3.a.i Model 2	7. Conduct preventive care screenings, including behavioral health screenings (PHQ-2 or 9 for those screening positive, SBIRT) implemented for all patients to identify unmet needs.				In Process	Pass & Ongoing	N/A			
		En	ter Reviewer	Comment						
		8. Use EHRs or other technical platforms to track all patients engaged in this project.	3/31/2017	3/31/2017	Completed	Pass & Complete	0.125			
		En	ter Reviewer	Comment						
		9. Implement IMPACT Model at Primary Care Sites.			In Process	Pass & Ongoing	N/A			



	Print				,	,	•			
		En	ter Reviewer	Comment						
	•	10. Utilize IMPACT Model collaborative care standards, including developing coordinated evidence-based care standards and policies and procedures for care engagement.	3/31/2017	3/31/2017	Completed	Pass & Complete	0.125			
		En	ter Reviewer	Comment						
		11. Employ a trained Depression Care Manager meeting requirements of the IMPACT model.	3/31/2017	3/31/2017	Completed	Pass & Complete	0.125			
3.a.i Model 3		En	ter Reviewer	Comment						
		12. Designate a Psychiatrist meeting requirements of the IMPACT Model.	3/31/2017	3/31/2017	Completed	Pass & Complete	0.125			
		En	ter Reviewer	Comment						
		13. Measure outcomes as required in the IMPACT Model.			In Process	Pass & Ongoing	N/A			
		En	ter Reviewer	Comment						
		14. Provide "stepped care" as required by the IMPACT Model.			In Process	Pass & Ongoing	N/A			
		En	ter Reviewer	Comment						
		15. Use EHRs or other technical platforms to track all patients engaged in this project.	3/31/2017	3/31/2017	Completed	Pass & Complete	0.125			
		En	ter Reviewer	Comment						
		Total					1			



Achievement Value (AV) Scorecard DY2, Q4 January 1, 2017 - March 31, 2017 (Payment Quarter)

Alliance for Better Health Care, LLC - Project 3.a.i

Print AVs **AV Driving Reviewer Status** Awarded Adherence to Antipsychotic Medications for People with Schizophrenia Pass & Ongoing 1 P4P Measure DY2Q4 Antidepressant Medication Management - Effective Acute Phase Treatment Fail 0 P4P Measure DY2Q4 Antidepressant Medication Management - Effective Continuation Phase Treatment Fail 0 P4P Measure DY2Q4 Cardiovascular Monitoring for People with Cardiovascular Disease and Schizophrenia N/A N/A P4P Measure DY2Q4 Diabetes Monitoring for People with Diabetes and Schizophrenia Pass & Ongoing 1 P4P Measure DY2Q4 Diabetes Screening for People with Schizophrenia or Bipolar Disease who are Using Antipsychotic Medication Pass & Ongoing 1 P4P Measure DY2Q4 Follow-up after hospitalization for Mental Illness - within 30 days Fail 0

P4P Measure DY2Q4



Achievement Value (AV) Scorecard DY2, Q4 January 1, 2017 - March 31, 2017 (Payment Quarter)

Alliance for Better Health Care, LLC - Project 3.a.i Print

Follow-up after hospitalization for Mental Illness - within 7 days	Fail	0					
P4P Measure DY2Q4							
Follow-up care for Children Prescribed ADHD Medications - Continuation Phase	Pass & Ongoing	0.5					
P4R Measure DY2Q4							
Follow-up care for Children Prescribed ADHD Medications - Initiation Phase	Pass & Ongoing	0.5					
P4R Measure DY2Q4							
Engagement of Alcohol and Other Drug Dependence Treatment (initiation and 2 visits within 44 days)	Fail	0					
P4P Measure DY2Q4							
Initiation of Alcohol and Other Drug Dependence Treatment (1 visit within 14 days)	Fail	0					
P4P Measure DY2Q4							
Potentially Preventable Emergency Department Visits (for persons with BH diagnosis) ±	Fail	0					
P4P Measure DY2Q4							
Screening for Clinical Depression and follow-up	Pass & Ongoing	1					
P4R Measure DY2Q4							
Total		5					



Print

Achievement Value (AV) Scorecard DY2, Q4 January 1, 2017 - March 31, 2017 (Payment Quarter)

Alliance for Better Health Care, LLC - Project 3.a.iv

	Project Snapshot								
Project Domain	Clinical Improvement Projects (Domain 3)								
Project ID	3.a.iv								
	Development of Withdrawal Management (e.g.,								
Project Title	ambulatory detoxification, ancillary withdrawal								
	services) capabilities and appropriate enhanced								

Payment Snapshot	
DY2 Q4 Payment Available	\$ 2,741,313
DY2 Q4 Payment Earned	\$ 2,018,329

	3.a.iv Scoresheet								
Domain	Component	Review Status	AVs Available	Net AVs Awarded	Percentage AV	Domain Funding % (DY2)	Domain Funding % (DY2, Q4)	Payment Available (\$)	Net Payment Earned (\$)
	Domain 1 Organizational	Complete	5.00	5.00	100%				
Domain 1	Project Implementation Speed	Complete	1.00	1.00	100%	60%	30%	1,265,221	1,265,221
	Patient Engagement Speed	Complete	1.00	1.00	100%				
	Domain 1 Subtotal		7.00	7.00	100%	60%	30%	1,265,221	1,265,221
Domain 3	Domain 3 Pay for Reporting (P4R)	Complete	2.00	2.00	100%	9.9%	4.9%	210,870	210,870
Domain 5	Domain 3 Pay for Performance (P4P)	Complete	7.00	3.00	43%	30.1%	30.1%	1,265,221	542,238
	Domain 2 Subtotal			5.00	56%	40%	35%	1,476,091	753,108
Total Complete			16.00	12.00	75%	100%	65%	2,741,313	2,018,329

Total Project 3.a.iv AVs Awarded: 12 out of 16

	Domain 1 Project Milestones Project 3.a.iv								
AV [Driving	Project Requirement and Metric/Deliverable	Required Due Date	Committed Due Date	Milestone Status	Reviewer Status	AVs Awarded		
		Module 1 - Major risks to implementation and mitigation strategies	Ongoing	N/A	In Process	Pass & Ongoing	N/A		



<u> </u>	Print							
	Enter Reviewer Comment							
	Module 2 - Project Implementation Speed	Ongoing	N/A	In Process	Pass & Ongoing	1.00		
	Enter Reviewer Comment							
	Module 3 - Patient Engagement Speed	Ongoing	N/A	In Process	Pass & Ongoing	1		
	Enter Reviewer Comment							
	Total							

	Domain 1 Project Prescribed Milestones Project 3.a.iv						
AV Driving	Project Requirement and Metric/Deliverable	Required Due Date	Committed Due Date	Milestone Status	Reviewer Status	AVs Awarded	
	1. Develop community-based addiction treatment programs that include outpatient SUD sites with PCP integrated teams, and stabilization services including social services.			In Process	Pass & Ongoing	N/A	
	Enter Reviewer Comment						
	2. Establish referral relationships between community treatment programs and inpatient detoxification services with development of referral protocols.			In Process	Pass & Ongoing	N/A	
	Enter Reviewer Comment						
	3. Include a project medical director, board certified in addiction medicine, with training and privileges for use of buprenorphine and buprenorphine/naltrexone as well as familiarity with other withdrawal management agents.	3/31/2017	3/31/2017	Completed	Pass & Complete	0.33	



	Print			•	·	-			
	Enter Reviewer Comment								
•	4. Identify and link to providers approved for outpatient medication management of opioid addiction who agree to provide continued maintenance therapy and collaborate with the treatment program and care manager. These may include practices with collocated behavioral health services, opioid treatment programs or outpatient SUD clinics.			In Process	Pass & Ongoing	N/A			
	Enter Revie	wer Commen	nt						
	5. Develop community-based withdrawal management (ambulatory detoxification) protocols based upon evidence based best practices and	3/31/2017	3/31/2017	Completed	Pass & Complete	0.33			
	Enter Reviewer Comment								
	6. Develop care management services within the SUD treatment program.			In Process	Pass & Ongoing	N/A			
	Enter Reviewer Comment								
	7. Form agreements with the Medicaid Managed Care organizations serving the affected population to provide coverage for the service array under this project.			In Process	Pass & Ongoing	N/A			
	Enter Reviewer Comment								
	8. Use EHRs or other technical platforms to track all patients engaged in this project.	3/31/2017	3/31/2017	Completed	Pass & Complete	0.33			
	Enter Reviewer Comment								
	Total								

	Domain 3 Pay for Performance and Pay for Reporting	
AV Driving Meas	Reviewer Status	AVs
AV Driving ure	Neviewei Status	Awarded



Achievement Value (AV) Scorecard DY2, Q4 January 1, 2017 - March 31, 2017 (Payment Quarter)

Alliance for Better Health Care, LLC - Project 3.a.iv

Print

Adherence to Antipsychotic Medications for People with Schizophrenia	Pass & Ongoing	1
P4P Measure DY2Q4		
Antidepressant Medication Management - Effective Acute Phase Treatment	Fail	0
P4P Measure DY2Q4		
Antidepressant Medication Management - Effective Continuation Phase Treatment	Fail	0
P4P Measure DY2Q4		
Cardiovascular Monitoring for People with Cardiovascular Disease and Schizophrenia	N/A	N/A
P4P Measure DY2Q4		
Diabetes Monitoring for People with Diabetes and Schizophrenia	Pass & Ongoing	1
P4P Measure DY2Q4		
Diabetes Screening for People with Schizophrenia or Bipolar Disease who are Using Antipsychotic Medication	Pass & Ongoing	1
P4P Measure DY2Q4		
Follow-up after hospitalization for Mental Illness - within 30 days	Fail	0
P4P Measure DY2Q4		
Follow-up after hospitalization for Mental Illness - within 7 days	Fail	0



Print Alliance for Better Health Care, LLC - Project 3.a.i								
	P4P Measure DY2Q4							
	Follow-up care for Children Prescribed ADHD Medications - Continuation Phase	Pass & Ongoing	0.5					
	P4R Measure DY2Q4							
	Follow-up care for Children Prescribed ADHD Medications - Initiation Phase	Pass & Ongoing	0.5					
	P4R Measure DY2Q4							
	Engagement of Alcohol and Other Drug Dependence Treatment (initiation and 2 visits within 44 days)	Fail	0					
	P4P Measure DY2Q4							
	Initiation of Alcohol and Other Drug Dependence Treatment (1 visit within 14 days)	Fail	0					
	P4P Measure DY2Q4							
	Potentially Preventable Emergency Department Visits (for persons with BH diagnosis) ±	Fail	0					
	P4P Measure DY2Q4							
	Screening for Clinical Depression and follow-up	Pass & Ongoing	1					
	P4R Measure DY2Q4							
	Total 5							



Print

Achievement Value (AV) Scorecard DY2, Q4 January 1, 2017 - March 31, 2017 (Payment Quarter)

Alliance for Better Health Care, LLC - Project 3.d.ii

Project Snapshot							
Project Domain Clinical Improvement Projects (Domain 3)							
Project ID	3.d.ii						
Project Title	Expansion of asthma home-based self- management program						

Payment Snapshot	
DY2 Q4 Payment Available	\$ 2,199,800
DY2 Q4 Payment Earned	\$ 1,692,154

	3.d.ii Scoresheet																
Domain	Component	Review Status	AVs Available	Net AVs Awarded	Percentage AV	Domain Funding % (DY2)	Domain Funding % (DY2, Q4)	Payment Available (\$)	Net Payment Earned (\$)								
	Domain 1 Organizational	Complete	5.00	5.00	100%	60%											
Domain 1	Project Implementation Speed	Complete	1.00	1.00	100%		30%	1,015,292	1,015,292								
	Patient Engagement Speed	Complete	1.00	1.00	100%												
	Domain 1 Subtotal		7.00	7.00	100%	60%	30%	1,015,292	1,015,292								
Domain 3	Domain 3 Pay for Reporting (P4R)	Complete	4.00	4.00	100%	9.9%	4.9%	169,215	169,215								
Domain 5	Domain 3 Pay for Performance (P4P)	Complete	4.00	2.00	50%	30.1%	30.1%	1,015,292	507,646								
	Domain 2 Subtotal		8.00	6.00	75%	40%	35%	1,184,508	676,862								
Total Complete		15.00	13.00	87%	100%	65%	2,199,800	1,692,154									

Total Project 3.d.ii AVs Awarded: 13 out of 15

I	Domain 1 Project Milestones Project 3.d.ii							
	AV Driving	Project Requirement and Metric/Deliverable	Required Due Date	Committed Due Date	Milestone Status	Reviewer Status	AVs Awarded	
		Module 1 - Major risks to implementation and mitigation strategies	Ongoing	N/A	In Process	Pass & Ongoing	N/A	



Print					,,,,,,,,,,		
Enter Reviewer Comment							
Module 2 - Project Implementation Speed	Ongoing	N/A	In Process	Pass & Ongoing	1.00		
Module 3 - Patient Engagement Speed	Ongoing	N/A	In Process	Pass & Ongoing	1		
Enter Reviewer Comment							
Total							

	Domain 1 Project Prescribed M	lilestones Pr	oject 3.d.ii				
AV Driving	Project Requirement and Metric/Deliverable	Required Due Date	Committed Due Date	Milestone Status	Reviewer Status	AVs Awarded	
	1. Expand asthma home-based self-management program to include home environmental trigger reduction, self-monitoring, medication use, and medical follow-up.			In Process	Pass & Ongoing	N/A	
	Enter Reviewer Comment						
	2. Establish procedures to provide, coordinate, or link the client to resources for evidence-based trigger reduction interventions. Specifically, change the patient's indoor environment to reduce exposure	3/31/2017	3/31/2017	Completed	Pass & Complete	0.20	
	Enter Reviewer Comment						
	3. Develop and implement evidence-based asthma management guidelines.	3/31/2017	3/31/2017	Completed	Pass & Complete	0.20	
	Enter Reviewer Comment						



Print

*								
	4. Implement training and asthma self-management education services, including basic facts about asthma, proper medication use, identification and avoidance of environmental exposures that worsen asthma, self-monitoring of asthma symptoms and asthma control, and using written asthma action plans.	3/31/2017	3/31/2017	Completed	Pass & Complete	0.20		
	Enter Revie	wer Commen	t					
	5. Ensure coordinated care for asthma patients includes social services and support.			In Process	Pass & Ongoing	N/A		
	Enter Revie	wer Commen	rt					
	6. Implement periodic follow-up services, particularly after ED or hospital visit occurs, to provide patients with root cause analysis of what happened and how to avoid future events.	3/31/2017	3/31/2017	Completed	Pass & Complete	0.20		
	Enter Reviewer Comment							
	7. Ensure communication, coordination, and continuity of care with Medicaid Managed Care plans, Health Home care managers, primary care providers, and specialty providers.			In Process	Pass & Ongoing	N/A		
	Enter Revie	wer Commen	t					
	8. Use EHRs or other technical platforms to track all patients engaged in this project.	3/31/2017	3/31/2017	Completed	Pass & Complete	0.20		
	Enter Reviewer Comment							
	Total					1.00		

	Domain 3 Pay for Performance and Pay for Reporting					
AV Dri vir	Measure	Reviewer Status	AVs Awarded			



Print

Asthma Medication Ratio (5 – 64 Years)	Fail	0
P4P Measure DY2Q4		
Medication Management for People with Asthma (5 - 64 years) - 50% of Treatment days covered	Fail	0
P4P Measure DY2Q4		
Medication Management for People with Asthma (5 - 64 years) - 75% of Treatment days covered	Fail	0
P4P Measure DY2Q4		
Pediatric Quality Indicator # 14 Pediatric Asthma ±	Pass & Ongoing	1
P4P Measure DY2Q4		
Prevention Quality Indicator # 15 Younger Adult Asthma ±	Pass & Ongoing	1
P4P Measure DY2Q4		
Asthma Medication Ratio (5 – 64 Years)	Pass & Ongoing	1
P4R Measure DY2Q4		



Print

Achievement Value (AV) Scorecard DY2, Q4 January 1, 2017 - March 31, 2017 (Payment Quarter)

Alliance for Better Health Care, LLC - Project 3.g.i

Project Snapshot				
Project Domain	Clinical Improvement Projects (Domain 3)			
Project ID	3.g.i			
Project Title	Integration of palliative care into the PCMH model			

Payment Snapshot	
DY2 Q4 Payment Available	\$ 1,281,397
DY2 Q4 Payment Earned	\$ 1,281,397

	3.g.i Scoresheet									
Domain	Component	Review Status	AVs Available	Net AVs Awarded	Percentage AV	Domain Funding % (DY2)	Domain Funding % (DY2, Q4)	Payment Available (\$)	Net Payment Earned (\$)	
	Domain 1 Organizational	Complete	5.00	5.00	100%	60%	30%	768,838	768,838	
Domain 1	Project Implementation Speed	Complete	1.00	1.00	100%					
	Patient Engagement Speed	Complete	1.00	1.00	100%					
	Domain 1 Subtotal		7.00	7.00	100%	60%	30%	768,838	768,838	
Domain 3	Domain 3 Pay for Reporting (P4R)	Complete	5.00	5.00	100%	40.0%	35%	512,559	512,559	
Domain	Domain 3 Pay for Performance (P4P)	N/A	N/A	N/A	N/A		40.0%	40.076	33/6	312,339
	Domain 2 Subtotal			5.00	100%	40%	35%	512,559	512,559	
	Total	Complete	12.00	12.00	100%	100%	65%	1,281,397	1,281,397	

Total Project 3.g.i AVs Awarded: 12 out of 12

	Domain 1 Project Milestones Project 3.g.i						
AV Driving	Project Requirement and Metric/Deliverable	Required Due Date	Committed Due Date	Milestone Status	Reviewer Status	AVs Awarded	
	Module 1 - Major risks to implementation and mitigation strategies	Ongoing	N/A	In Process	Pass & Ongoing	N/A	



	Print					
	Enter Reviewer Comment					
	Module 2 - Project Implementation Speed	Ongoing	N/A	In Process	Pass & Ongoing	1.00
	Enter Reviewer Comment					
	Module 3 - Patient Engagement Speed	Ongoing	N/A	In Process	Pass & Ongoing	1
Enter Reviewer Comment						
	Total					2.00

	Domain 1 Project Prescribed Milestones Project 3.g.i							
AV Driving	Project Requirement and Metric/Deliverable	Required Due Date	Committed Due Date	Milestone Status	Reviewer Status	AVs Awarded		
	1. Integrate Palliative Care into appropriate participating PCPs that have, or will have, achieved NCQA PCMH and/or APCM certification.			In Process	Pass & Ongoing	N/A		
	Develop partnerships with community and provider resources including Hospice to bring the palliative care supports and services into	3/31/2017	3/31/2017	Completed	Pass & Complete	0.25		
	3. Develop and adopt clinical guidelines agreed to by all partners including services and eligibility.	3/31/2017	3/31/2017	Completed	Pass & Complete	0.25		
	4. Engage staff in trainings to increase role-appropriate competence in palliative care skills and protocols developed by the PPS.	3/31/2017	3/31/2017	Completed	Pass & Complete	0.25		

1.00



Save & Return

Print

Achievement Value (AV) Scorecard DY2, Q4 January 1, 2017 - March 31, 2017 (Payment Quarter)

Alliance for Better Health Care, LLC - Project 3.g.i

5. Engage with Medicaid Managed Care to address coverage of services.			In Process	Pass & Ongoing	N/A
6. Use EHRs or other IT platforms to track all patients engaged in this project.	3/31/2017	3/31/2017	Completed	Pass & Complete	0.25

Domain 3 Pay for Performance and Pay for Reporting Project 3.g.i (all Milestones are P4R in DY2)

Total

AN/ D : :	Domain 3 Pay for Performance and Pay for Reporting Project 3.g.i (all Milestones are P4R in DY2)					
AV Driving	Measure	Reviewer Status	Awarded			
	Percentage of members who remained stable or demonstrated improvement in pain	Pass & Ongoing	1			
	Advanced Directives – Talked about Appointing for Health Decisions	Pass & Ongoing	1			
	Percentage of members whose pain was not controlled ±	Pass & Ongoing	1			
	Depressive feelings - percentage of members who experienced some depression feeling ±	Pass & Ongoing	1			
	Percentage of members who had severe or more intense daily pain ±	Pass & Ongoing	1			



New York State Department of Health Delivery System Reform Incentive Payment (DSRIP) Program

Save & Return

Achievement Value (AV) Scorecard DY2, Q4 January 1, 2017 - March 31, 2017 (Payment Quarter)

Alliance for Better Health Care, LLC - Project 3.g.i

Print

Total 5.00



Print

Achievement Value (AV) Scorecard DY2, Q4 January 1, 2017 - March 31, 2017 (Payment Quarter)

Alliance for Better Health Care, LLC - Project 4.b.i

Project Snapshot					
Project Domain	Domain 4: Population-wide Projects: New York's				
Project ID	4.b.i				
	Promote Tobacco Use Cessation, especially among				
Project Title	low SES populations and those with poor mental				
	health				

Payment Snapshot				
DY2 Q4 Payment Available	\$	1,365,709		
DY2 Q4 Payment Earned	\$	1,365,709		

Domain	Component	Review Status	AVs Available	Net AVs Awarded	Percentage AV	Domain Funding % (DY2)	Domain Funding % (DY2, Q4)	Payment Available (\$)	Net Payment Earned (\$)
	Domain 1 Organizational	Complete	5.00	5.00	100%				
Domain 1	Project Implementation Speed	N/A	0.00	0.00	0%	60%	30% 819	819,425	819,425
	Patient Engagement Speed	N/A	0.00	0.00	0%				
	Domain 1 Subtotal			5.00	100%	60%	30%	819,425	819,425
Domain 4	Domain 4 Pay for Reporting (P4R)	Complete	9.00	9.00	100%	40%	20%	546,283	546,283
Domain 4	Domain 4 Pay for Performance (P4P)	N/A	N/A	N/A	N/A	0%	0%	-	-
	Domain 4 Subtotal		9.00	9.00	100%	40%	20%	546,283	546,283
	Total	Complete	14.00	14.00	100%	100%	50%	1,365,709	1,365,709

Total Project 4.b.i AVs Awarded: 14 out of 14

	Domain 4 Pay for Performance and Pay for Reporting Project 4.b.i (all Milestones are P4R in DY2)					
AV Driving	Measure	Reviewer Status	AVs Awarded			
	Age-adjusted preventable hospitalizations rate per 10,000 - Aged 18+ years – Ratio of Hispanics to White non-Hispanics	Pass & Ongoing	1			



Print Alliance for	Better Health Care, LLC -	Project 4.b.i
Enter Reviewer Comment		
Percentage of adults with health insurance - Aged 18- 64 years	Pass & Ongoing	1
Enter Reviewer Comment		
Percentage of cigarette smoking among adults	Pass & Ongoing	1
Enter Reviewer Comment		
Percentage of premature death (before age 65 years)	Pass & Ongoing	1
Enter Reviewer Comment		
Percentage of premature death (before age 65 years) – Ratio of Black non-Hispanics to White non-Hispanics	Pass & Ongoing	1
Enter Reviewer Comment		
Percentage of premature death (before age 65 years) – Ratio of Hispanics to White non-Hispanics	Pass & Ongoing	1
Enter Reviewer Comment		
Age-adjusted percentage of adults who have a regular health care provider - Aged 18+ years	Pass & Ongoing	1
Enter Reviewer Comment		
Age-adjusted preventable hospitalizations rate per 10,000 - Aged 18+ years	Pass & Ongoing	1
Enter Reviewer Comment		



New York State Department of Health Delivery System Reform Incentive Payment (DSRIP) Program

Save & Return

ч	r	Ш	r	ı	E
					۲

Age-adjusted preventable hospitalizations rate per 10,000 - Aged 18+ years – Ratio of Black non-Hispanics to White non-Hispanics	Pass & Ongoing	1
Enter Reviewer Comment		
Total		9.00



Print

Achievement Value (AV) Scorecard DY2, Q4 January 1, 2017 - March 31, 2017 (Payment Quarter)

Alliance for Better Health Care, LLC - Project 4.a.iii


	Project Snapshot					
Project Domain	Domain 4: Population-wide Projects: New York's					
Project ID	4.a.iii					
Project Title	Strengthen Mental Health and Substance Abuse Infrastructure Across Systems					

Payment Snapshot	
DY2 Q4 Payment Available	\$ 1,187,573
DY2 Q4 Payment Earned	\$ 1,187,573

Domain	Component	Review Status	AVs Available	Net AVs Awarded	Percentage AV	Domain Funding % (DY2)	Domain Funding % (DY2, Q4)	Payment Available (\$)	Net Payment Earned (\$)
	Domain 1 Organizational	Complete	5.00	5.00	100%				
Domain 1	Project Implementation Speed	N/A	0.00	0.00	0%	60%	30%	712,544	712,544
	Patient Engagement Speed	N/A	0.00	0.00	0%				
	Domain 1 Subtotal		5.00	5.00	100%	60%	30%	712,544	712,544
Domain 4	Domain 4 Pay for Reporting (P4R)	Complete	11.00	11.00	100%	40%	20%	475,029	475,029
Domain 4	Domain 4 Pay for Performance (P4P)	N/A	N/A	N/A	N/A	0%	0%	-	-
	Domain 4 Subtotal		11.00	11.00	100%	40%	20%	475,029	475,029
	Total	Complete	16.00	16.00	100%	100%	50%	1,187,573	1,187,573

Total Project 4.a.iii AVs Awarded: 16 out of 16

	Domain 4 Pay for Performance and Pay for Reporting Project 4.a.iii (all Milestones are P4R in DY2)					
,	AV Driving	Measure	Reviewer Status	AVs Awarded		
		Age-adjusted preventable hospitalizations rate per 10,000 - Aged 18+ years – Ratio of Hispanics to White non-Hispanics	Pass & Ongoing	1		





Print

 Print		
Enter Reviewer Comment		
Age-adjusted suicide death rate per 100,000	Pass & Ongoing	1
Enter Reviewer Comment		
Percentage of adults with health insurance - Aged 18- 64 years	Pass & Ongoing	1
Enter Reviewer Comment		
Percentage of premature death (before age 65 years)	Pass & Ongoing	1
Enter Reviewer Comment		
Percentage of premature death (before age 65 years) – Ratio of Black non-Hispanics to White non-Hispanics	Pass & Ongoing	1
Enter Reviewer Comment		
Percentage of premature death (before age 65 years) – Ratio of Hispanics to White non-Hispanics	Pass & Ongoing	1
Enter Reviewer Comment		
Age-adjusted percentage of adult binge drinking during the past month	Pass & Ongoing	1
Enter Reviewer Comment		
Age-adjusted percentage of adults who have a regular health care provider - Aged 18+ years	Pass & Ongoing	1
Enter Reviewer Comment		



New York State Department of Health Delivery System Reform Incentive Payment (DSRIP) Program

Save & Return

Achievement Value (AV) Scorecard DY2, Q4 January 1, 2017 - March 31, 2017 (Payment Quarter)

Alliance for Better Health Care, LLC - Project 4.a.iii

Print

Age-adjusted percentage of adults with poor mental health for 14 or more days in the last month	Pass & Ongoing	1
Age adjusted percentage of addres with poor mental neutrinor 14 of more days in the last month	1 433 & 011801118	
Enter Reviewer Comment		
Age-adjusted preventable hospitalizations rate per 10,000 - Aged 18+ years	Pass & Ongoing	1
Enter Reviewer Comment		
Age-adjusted preventable hospitalizations rate per 10,000 - Aged 18+ years – Ratio of Black non-Hispanics to White non-Hispanics	Pass & Ongoing	1
Enter Reviewer Comment		
Total		11.00