

Print All

New York State Department of Health Delivery System Reform Incentive Payment (DSRIP) Program

> Achievement Value (AV) Scorecard Care Compass Network

	PPS Information				
Quarter	DY2, Q4 January 1, 2017 - March 31, 2017 (Payment Quarter)				
PPS	Care Compass Network				
PPS Number	44				

Achiev	ement Value	AV) Scorecard	l Summary			
		AV [Data		Payme	nt Data
Project Link (click on the purple link below to access each individual project report)	AVs Available	AVs Awarded	AV Adjustment	Net AVs Awarded	DY2 Q4 Payment Available	DY2 Q4 Payment Earned
Domain I Organizational (All Projects)	5.00	5.00	0.00	5.00	Organization embedded project's	within each
2.a.i	21.00	21.00	0.00	21.00	\$3,107,200	\$3,107,200
2.b.iv	22.00	22.00	0.00	22.00	\$2,300,407	\$2,300,407
2.b.vii	22.00	22.00	0.00	22.00	\$2,070,237	\$2,070,237
2.c.i	22.00	22.00	0.00	22.00	\$2,050,207	\$2,050,207
2.d.i	11.00	10.00	0.00	10.00	\$2,040,534	\$1,865,631
3.a.i	16.00	13.00	0.00	13.00	\$2,623,543	\$2,104,600
3.a.ii	16.00	14.00	0.00	14.00	\$2,484,852	\$2,157,179
3.b.i	14.00	11.80	0.00	11.80	\$1,919,583	\$ 881,743

NEW YORK STATE of	epartment Health	Medicaid Redesign Team	
-------------------------	---------------------	---------------------------	--

Print Summary Print All	Achievement Value (AV) Scorecard Care Compass Network					
3.g.i	8.00	8.00	0.00	8.00	\$1,136,026	\$1,136,026
4.a.iii	16.00	16.00	0.00	16.00	\$1,144,233	\$1,144,233
4.b.ii	21.00	21.00	0.00	21.00	\$ 953,334	\$ 953,334
AV Adjustments (Column F)						
Total	189.00	180.80	0.00	180.80	\$21,830,155	\$19,770,797



Print

New York State Department of Health Delivery System Reform Incentive Payment (DSRIP) Program

Achievement Value (AV) Scorecard DY2, Q4 January 1, 2017 - March 31, 2017 (Payment Care Compass Network - Domain 1 Organizational AVs

Do	Domain I Organizational Scoresheet									
Domain I Organizational	Review Status	AVs Available	AVs Awarded	Adjustments	Net AVs	AV				
Workforce Strategy	Complete	1.00	1.00	0.00	1.00	100%				
Section 01 - Budget	Complete	1.00	1.00	0.00	1.00	100%				
Section 02 - Governance	Complete	1.00	1.00	0.00	1.00	100%				
Section 03 - Financial Sustainability	Complete	1.00	1.00	0.00	1.00	100%				
Section 04 - Cultural Competency & Health Literacy	Complete	1.00	1.00	0.00	1.00	100%				
Section 05 - IT Systems and Processes	Complete	N/A	N/A	N/A	N/A	N/A				
Section 06 - Performance Reporting	Complete	N/A	N/A	N/A	N/A	N/A				
Section 07 - Practitioner Engagement	Complete	N/A	N/A	N/A	N/A	N/A				
Section 08 - Population Health Management	Complete	N/A	N/A	N/A	N/A	N/A				
Section 09 - Clinical Integration	Complete	N/A	N/A	N/A	N/A	N/A				
Section 10 - General Project Reporting	Complete	N/A	N/A	N/A	N/A	N/A				
Total	Complete	5.00	5.00	0.00	5.00	100%				

Net Organizational AVs Awarded: 5 out of 5

Hide Reviewer Comments





S	ave & R		Achievem	ent Value (AV) :	-	Q4 January 1, 2017 - March 31, npass Network - Domain 1 Orgo			
3	Prin								
		1. Define target workforce state (in line with DSRIP program's goals)	N/A	N/A	Completed	Pass & Complete			
	•	2. Create a workforce transition roadmap for achieving defined target workforce	N/A	N/A	Completed	Pass & Complete			
Additional Workforce	•	 3. Perform detailed gap analysis between current state assessment of workforce and projected future state 	N/A	N/A	Completed	Pass & Complete			
Strategy Budget									
Updates (non AV- driving)	•	4. Produce a compensation and benefit analysis, covering impacts on both retrained and redeployed staff, as well as new hires, particularly focusing on full and partial placements	6/30/2016	N/A	Completed	Pass & Complete			
		5. Develop training strategy	9/30/2016	N/A	Completed	Pass & Complete			
		Major Risks to Implementation & Risk Mitigation Strategies	N/A	N/A	In Process	Pass & Ongoing			



Sa	ve & Re	eturn	Achievem	ent Value (AV) S		94 January 1, 2017 - March 31, 2	-
	Print				Care Com	ppass Network - Domain 1 Orga	inization
dditional	•	Major Dependencies on Organizational Workstreams Roles and Responsibilities	N/A N/A	N/A N/A	In Process In Process	Pass & Ongoing Pass & Ongoing	
orkforce ategy pic Areas	•	Key Stakeholders	N/A	N/A	In Process	Pass & Ongoing	N/
-	•	IT Expectations	N/A	N/A	In Process	Pass & Ongoing	
-	•	Progress Reporting	N/A	N/A	In Process	Pass & Ongoing	
			Total				1

Section 01 Budget **Required Due Committed Due** Process AV Milestone **Reviewer Status** AV Awarded Milestone Measure Driving Date Date Status Pass & Complete Module 1.1 - PPS Budget Report (Baseline) Ongoing N/A Completed



Care Compass Network - Domain 1 Organizational AVs

Achievement Value (AV) Scorecard DY2, Q4 January 1, 2017 - March 31, 2017 (Payment

		Module 1.2 - PPS Budget Report (Quarterly	Ongoing	N/A	In Process	Pass & Ongoing
Quarterly Project						
Reports, Project	•	Module 1.3 - PPS Flow of Funds (Baseline)	Ongoing	N/A	Completed	Pass & Complete
udget and Flow of					•	
Funds		Module 1.4 - PPS Flow of Funds (Quarterly)	Ongoing	N/A	In Process	Pass & Ongoing
		Quarterly Progress Reports	N/A	N/A	In Process	Pass & Ongoing
				-	*	
			Total			

			Section 02 G	overnance			
Process Measure	AV Driving	Milestone	Required Due Date	Committed Due Date	Milestone Status	Reviewer Status	AV Awarded
		1. Finalize governance structure and sub- committee structure	9/30/2015	N/A	Completed	Pass & Complete	
Governance		2. Establish a clinical governance structure, including clinical quality	12/31/2015	N/A	Completed	Pass & Complete	
Structure		committees for each DSRIP project					

Save & Return

Print



Achievement Value (AV) Scorecard DY2, Q4 January 1, 2017 - March 31, 2017 (Payment

	Print				Care Con	npass Network - Domain 1 Orgo
Updates						
		3. Finalize bylaws and policies or Committee Guidelines where applicable	9/30/2015	N/A	Completed	Pass & Complete
Governance Process		4. Establish governance structure reporting and monitoring processes	12/31/2015	N/A	Completed	Pass & Complete
Update						
	•	5. Finalize community engagement plan, including communications with the publi and non-provider organizations (e.g. schools, churches, homeless services,		N/A	Completed	Pass & Complete
		6. Finalize partnership agreements or contracts with CBOs	N/A	N/A	Completed	Pass & Complete
Additional Governance Milestones (non AV- driving)	•	7. Finalize agency coordination plan aimed at engaging appropriate public sector agencies at state and local levels (e.g. local departments of health and	N/A	N/A	Completed	Pass & Complete
driving)						
		8. Finalize workforce communication and engagement plan	d N/A	N/A	Completed	Pass & Complete
	•		d N/A	N/A	Completed	Pass & Complete

Save & Return



Save & Return

New York State Department of Health Delivery System Reform Incentive Payment (DSRIP) Program

Achievement Value (AV) Scorecard DY2, Q4 January 1, 2017 - March 31, 2017 (Payment

	Print				Care Con	npass Network - Domain 1 Orga	nizational AV
		9. Inclusion of CBOs in PPS Implementation	N/A	N/A	Completed	Pass & Complete	
		Major Risks to Implementation & Risk Mitigation Strategies	N/A	N/A	In Process	Pass & Ongoing	
	•	Major Dependencies on Organizational Workstreams	N/A	N/A	In Process	Pass & Ongoing	
	•	Roles and Responsibilities	N/A	N/A	In Process	Pass & Ongoing	
Additional Governance							N/A
Topic Areas		Key Stakeholders	N/A	N/A	In Process	Pass & Ongoing	N/A
		IT Expectations	N/A	N/A	In Process	Pass & Ongoing	
_							
		Progress Reporting	N/A	N/A	In Process	Pass & Ongoing	
			Total				1

Section 03 Financial Sustainability



Save & Return

Print

Achievement Value (AV) Scorecard DY2, Q4 January 1, 2017 - March 31, 2017 (Payment Care Compass Network - Domain 1 Organizational AVs

Process Measure	AV Driving	Milestone	Required Due Date	Committed Due Date	Milestone Status	Reviewer Status	AV Awarded
		1. Finalize PPS finance structure, including reporting structure	9/30/2015	N/A	Completed	Pass & Complete	
Financial Stability Update	•	2. Perform network financial health current state assessment and develop financial sustainability strategy to address key issues.	3/31/2016	N/A	Completed	Pass & Complete	
		 Finalize Compliance Plan consistent with New York State Social Services Law 363-d 	12/31/2015	N/A	Completed	Pass & Complete	1
		4. Develop a Value Based Needs Assessment "VNA"	3/31/2017	N/A	Completed	Pass & Complete	
		Major Risks to Implementation & Risk Mitigation Strategies	N/A	N/A	In Process	Pass & Ongoing	
		Major Dependencies on Organizational Workstreams	N/A	N/A	In Process	Pass & Ongoing	



Save & Return

Print

New York State Department of Health Delivery System Reform Incentive Payment (DSRIP) Program

Achievement Value (AV) Scorecard DY2, Q4 January 1, 2017 - March 31, 2017 (Payment Care Compass Network - Domain 1 Organizational AVs

		Roles and Responsibilities	N/A	N/A	In Process	Pass & Ongoing				
Additional Financial							N/A			
Stability Topic Areas		Key Stakeholders	N/A	N/A	In Process	Pass & Ongoing	N/A			
	•	IT Expectations	N/A	N/A	In Process	Pass & Ongoing				
		Progress Reporting	N/A	N/A	In Process	Pass & Ongoing				
		Total								

		Section 04	Cultural Compe	tency & Health I	Literacy		
Process Measure	AV Driving	Milestone	Required Due Date	Committed Due Date	Milestone Status	Reviewer Status	AV Awarded
		 Finalize cultural competency / health literacy strategy. 	12/31/2015	N/A	Completed	Pass & Complete	
Cultural Competency /Health Literacy	•	 Develop a training strategy focused on addressing the drivers of health disparities (beyond the availability of language- appropriate material). 	6/30/2016	N/A	Completed	Pass & Complete	1



Save & Return

New York State Department of Health Delivery System Reform Incentive Payment (DSRIP) Program

	Prin	t			Care Con	npass Network - Domain 1 Orgo	inizational AVS
		Major Risks to Implementation & Risk Mitigation Strategies	N/A	N/A	In Process	Pass & Ongoing	
		Major Dependencies on Organizational Workstreams	N/A	N/A	In Process	Pass & Ongoing	
Additional		Roles and Responsibilities	N/A	N/A	In Process	Pass & Ongoing	N/A
Cultural Competency							
/Health Literacy		Key Stakeholders	N/A	N/A	In Process	Pass & Ongoing	
Topic Areas							
		IT Expectations	N/A	N/A	In Process	Pass & Ongoing	
-							
		Progress Reporting	N/A	N/A	In Process	Pass & Ongoing	
			Total				1

Achievement Value (AV) Scorecard DY2, Q4 January 1, 2017 - March 31, 2017 (Payment Care Compass Network - Domain 1 Organizational AVs

	Section 05 IT Systems and Processes									
Process Measure	Driving	Milestone	Required Due Date	Committed Due Date	Milestone Status	Reviewer Status	AV Awarded			



S	ave & R	eturn	Achievem	ent Value (AV) S		24 January 1, 2017 - March 31, 2	
	Prin				Care Con	npass Network - Domain 1 Orgo	inizational AVs
	•	1. Perform current state assessment of IT capabilities across network, identifying any critical gaps, including readiness for data sharing and the implementation of interoperable IT platform(s).	3/31/2016	N/A	Complete	Pass & Complete	
		2. Develop an IT Change Management Strategy.	12/31/2016	N/A	Complete	Pass & Complete	
IT Systems and Processes		3. Develop roadmap to achieving clinical data sharing and interoperable systems across PPS network	12/31/2015	N/A	Complete	Pass & Complete	N/A
		4. Develop a specific plan for engaging attributed members in Qualifying Entities	3/31/2017	N/A	Complete	Pass & Complete	
			-	-			
		5. Develop a data security and confidentiality plan.	6/30/2016	N/A	Complete	Pass & Complete	
		Major Risks to Implementation & Risk Mitigation Strategies	N/A	N/A	In Process	Pass & Ongoing	
		Major Dependencies on Organizational Workstreams	N/A	N/A	In Process	Pass & Ongoing	



N/A

0

Sa	Save & Return		Achievement Value (AV) Scorecard DY2, Q4 January 1, 2017 -				
	Print				Care Con	npass Network - Domain	
Additional	-						
IT Systems and		Roles and Responsibilities	N/A	N/A	In Process	Pass & Ongoing	
Processes Topic Areas							
Topic Areas		Key Stakeholders	N/A	N/A	In Process	Pass & Ongoing	
		Progress Reporting	N/A	N/A	In Process	Pass & Ongoing	
						- -	

1, 2017 - March 31, 2017 (Payment work - Domain 1 Organizational AVs

Process Measure	AV Driving	Milestone	Required Due Date	Committed Due Date	Milestone Status	Reviewer Status	AV Awarded
Performanc e Reporting		 Establish reporting structure for PPS- wide performance reporting and communication. 	12/31/2015	N/A	Completed	Pass & Complete	N/A
	•	2. Develop training program for organizations and individuals throughout the network, focused on clinical quality and performance reporting.	6/30/2016	N/A	Completed	Pass & Complete	N/A

Total



Achievement Value (AV) Scorecard DY2, Q4 January 1, 2017 - March 31, 2017 (Payment

Care Compass Network - Domain 1 Organizational AVs Print Major Risks to Implementation & Risk Pass & Ongoing N/A N/A In Process Mitigation Strategies Major Dependencies on Organizational N/A N/A Pass & Ongoing In Process Workstreams Roles and Responsibilities N/A N/A Pass & Ongoing In Process Additional Performanc N/A e Reporting N/A Key Stakeholders N/A Pass & Ongoing In Process Topic Areas IT Expectations N/A N/A Pass & Ongoing In Process Progress Reporting N/A N/A Pass & Ongoing In Process Total 0

	Section 07 Practitioner Engagement									
Process Measure	AV Driving	Milestone	Required Due Date	Committed Due Date	Milestone Status	Reviewer Status	AV Awarded			
		1. Develop Practitioners communication and engagement plan.	12/31/2015	N/A	Completed	Pass & Complete				

Save & Return



Save & Return


New York State Department of Health Delivery System Reform Incentive Payment (DSRIP) Program

Achievement Value (AV) Scorecard DY2, Q4 January 1, 2017 - March 31, 2017 (Payment

Print				Care Con	npass Network - Domain 1 Orga	inizationa
-						
	 Develop training / education plan targeting practioners and other professional groups, designed to educate them about the DSRIP program and your PPS-specific quality improvement agenda. 	3/31/2016	N/A	Completed	Pass & Complete	N/4
	Major Risks to Implementation & Risk Mitigation Strategies	N/A	N/A	In Process	Pass & Ongoing	
	Major Dependencies on Organizational Workstreams	N/A	N/A	In Process	Pass & Ongoing	N/A
	Roles and Responsibilities	N/A	N/A	In Process	Pass & Ongoing	
	Key Stakeholders	N/A	N/A	In Process	Pass & Ongoing	
	IT Expectations	N/A	N/A	In Process	Pass & Ongoing	
	Progress Reporting	N/A	N/A	In Process	Pass & Ongoing	
	•	 2. Develop training / education plan targeting practioners and other professional groups, designed to educate them about the DSRIP program and your PPS-specific quality improvement agenda. Major Risks to Implementation & Risk Mitigation Strategies Major Dependencies on Organizational Workstreams Roles and Responsibilities Key Stakeholders IT Expectations 	Image: Constraint of the second state of the second sta	2. Develop training / education plan targeting practioners and other professional groups, designed to educate them about the DSRIP program and your PPS-specific quality improvement agenda. 3/31/2016 N/A Major Risks to Implementation & Risk Mitigation Strategies N/A N/A Major Dependencies on Organizational N/A N/A N/A Major Dependencies on Organizational Workstreams N/A N/A Major Strategies N/A N/A Image: Note that the second	Print 2. Develop training / education plan targeting practioners and other professional groups, designed to educate them about the DSRIP program and your PS-specific quality improvement agenda. 3/31/2016 N/A Completed Major Risks to Implementation & Risk Mitigation Strategies N/A N/A In Process Major Dependencies on Organizational Workstreams N/A N/A In Process Major Dependencies on Organizational Workstreams N/A N/A In Process Roles and Responsibilities N/A N/A In Process Image: The program of the program of the program and your process N/A N/A In Process Image: The program of the program and your program and your process N/A N/A In Process Image: The program of the program and your program and your process N/A N/A In Process Image: The program of the program and your process N/A N/A In Process Image: The program of the program o	Image: State in the state

NEW YORK STATE of Health	Medicaid New York State Depart Redesign Team Delivery System Reform Incentive Payment (Delivery System Reform Incentive Payment)	
Save & Return	Achievement Value (AV) Scorecard DY2, Q4 January 1, 2017 - March 31, 2	
Print	Care Compass Network - Domain 1 Orga	nizational AVs
	Total	0

Section 08 Population Health Management								
Process Measure	AV Driving	Milestone	Required Due Date	Committed Due Date	Milestone Status	Reviewer Status	AV Awarded	
		 Develop population health management roadmap. 	N/A	N/A	In Process	Pass & Ongoing	N/A	
Population Health								
		2. Finalize PPS-wide bed reduction plan.	9/30/2016	N/A	Completed	Pass & Complete	N/A	
		Major Risks to Implementation & Risk Mitigation Strategies	N/A	N/A	In Process	Pass & Ongoing		
		Major Dependencies on Organizational Workstreams	N/A	N/A	In Process	Pass & Ongoing		
		Roles and Responsibilities	N/A	N/A	In Process	Pass & Ongoing		
Additional Population							N/A	
Health Topic Areas		Key Stakeholders	N/A	N/A	In Process	Pass & Ongoing		



IT Expectations N/A N/A In Process Pass & Ongoing Pass & Ongoing Progress Reporting N/A N/A In Process Total 0

Save & Return Achievement Value (AV) Scorecard DY2, Q4 January 1, 2017 - March 31, 2017 (Payment Care Compass Network - Domain 1 Organizational AVs Print

Section 09 Clinical Integration AV **Required Due** Committed Due Process Milestone Milestone **Reviewer Status** AV Awarded Driving Date Date Status Measure 1. Perform a clinical integration 'needs 12/31/2015 N/A Complete Pass & Complete assessment'. N/A Clinical Integration 2. Develop a Clinical Integration strategy. N/A N/A Pass & Ongoing In Process N/A Major Risks to Implementation & Risk N/A Pass & Ongoing N/A In Process Mitigation Strategies Major Dependencies on Organizational Pass & Ongoing N/A N/A In Process Workstreams Roles and Responsibilities N/A N/A In Process Pass & Ongoing





Sa	ave & Re	eturn	Achievement Value (AV) Scorecard DY2, Q4 January 1, 2017 - March 31, 201					
	Print				Care Con	npass Network - Domain 1 Orga	nizational AVs	
Additional Clinical Integration Topic Areas				N/A				
		Key Stakeholders	N/A	N/A	In Process	Pass & Ongoing	N/A	
		IT Expectations	N/A	N/A	In Process	Pass & Ongoing		
		Progress Reporting	N/A	N/A	In Process	Pass & Ongoing		
			Total				0	



Save & Return Print

Achievement Value (AV) Scorecard DY2, Q4 January 1, 2017 - March 31, 2017 (Payment Quarter) Care Compass Network AV Adjustments

AV Adjustment Scoresheet								
		AVs Per Total		Total AVs Awarded		Adjusted	Net AVs Awarded	
Adjustment	Project	Projects	ts Available	Net	Percentage	AUJUSTEU	Net	Percentage AV
	Project	Selected	Available	Awarded	AV	Avs	Awarded	rencentage AV
Organizational Adjustments (applied to all projects)	5.00	11.00	55.00	55.00	100%	0.00	55.00	100%
Project Adjustments (applied to one project only)	Various	11.00	134.00	125.80	94%	0.00	125.80	94%
Total			189.00	180.80	96%	0.00	180.80	96%

Hide Reviewer Comments

 No AV Adjustments

 Please note that there are no AV adjustments for Care Compass Network in DY2, Q1

Project Adjustments

Organizational



Save & Return

Print

New York State Department of Health Delivery System Reform Incentive Payment (DSRIP) Program

Care Compass Network - Project 2.a.i

 Project Snapshot

 Project Domain
 System Transformation Projects (Domain 2)

 Project ID
 2.a.i

 Project Title
 Create an Integrated Delivery System focused on Evidence Based Medicine and Population Health Management

Payment Snaps	shot	
DY2 Q4 Payment Available	\$	3,107,200
DY2 O4 Payment Earned	Ś	3.107.200

Achievement Value (AV) Scorecard DY2, Q4 January 1, 2017 - March 31, 2017 (Payment Quarter)

	2.a.i Scoresheet														
	Domain	Component	Review Status	AVs Available	Net AVs Awarded	Percentage AV	Domain Funding % (DY2)	Domain Funding % (DY2, Q4)	Payment Available (\$)	Net Payment Earned (\$)					
		Domain 1 Organizational	Complete	5.00	5.00	100%	60% 30%								
	Domain 1	Project Implementation Speed	Complete	1.00	1.00	100%		30%	1,864,320	1,864,320					
		Patient Engagement Speed	N/A	0.00	0.00	0%									
		Domain 1 Subtotal		6.00	6.00	100%	60%	30%	1,864,320	1,864,320					
	Domain 2	Domain 2 Pay for Reporting (P4R)	Complete	15.00	15.00	100%	40%	20%	1,242,880	1,242,880					
	Domain 2	Domain 2 Pay for Performance (P4P)	N/A	N/A	N/A	N/A	0%	0%	-	-					
Don	nain 2 Subtotal			15.00	15.00	100%	40%	20%	1,242,880	1,242,880					
		Total	Complete	21.00	21.00	100%	100%	50%	3,107,200	3,107,200					

Total Project 2.a.i AVs Awarded: 21 out of 21

Hide Reviewer Comments

	Domain 1 Project Milestones Project 2.a.i								
AV Driving	Project Requirement and Metric/Deliverable	Required Due Date	Committed Due Date	Milestone Status	Reviewer Status	AVs Awarded			
	Module 1 - Major risks to implementation and mitigation strategies	Ongoing	N/A		Pass & Ongoing	N/A			
	Enter Reviewer Comment								



Save & Return
Print

Module 2 - Project Implementation Speed	Ongoing	N/A		Pass & Ongoing	1.00
Enter Reviewer Comment					
Total					

	Domain 1 Project Prescribed N	lilestones P	roject 2.a.i					
AV Driving	Project Requirement and Metric/Deliverable	Required Due Date	Committed Due Date	Milestone Status	Reviewer Status	AVs Awarded		
•	1. All PPS providers must be included in the Integrated Delivery System. The IDS should include all medical, behavioral, post-acute, long-term care, and community-based service providers within the PPS network; additionally, the IDS structure must include payers and social service organizations, as necessary to support its strategy.			In Process	Pass & Ongoing	N/A		
	Enter Revie	wer Commer	nt					
	2. Utilize partnering HH and ACO population health management systems and capabilities to implement the PPS' strategy towards evolving into an IDS.	3/31/2017	3/31/2017	In Process	Pass & Complete	0.33		
	Enter Reviewer Comment							
	3. Ensure patients receive appropriate health care and community support, including medical and behavioral health, post-acute care, long term care and public health services.	3/31/2017	3/31/2017	In Process	Pass & Complete	0.33		
	Enter Reviewer Comment							
•	4. Ensure that all PPS safety net providers are actively sharing EHR systems with local health information exchange/RHIO/SHIN-NY and sharing health information among clinical partners, including directed exchange (secure messaging), alerts and patient record look up, by the end of Demonstration Year (DY) 3.			In Process	Pass & Ongoing	N/A		



Save & Return Print

Enter Revie	wer Commen	nt					
5. Ensure that EHR systems used by participating safety net providers meet Meaningful Use and PCMH Level 3 standards and/or APCM by the end of Demonstration Year 3.			In Process	Pass & Ongoing	N/A		
Enter Revie	wer Commer	nt					
6. Perform population health management by actively using EHRs and other IT platforms, including use of targeted patient registries, for all participating safety net providers.			In Process	Pass & Ongoing	N/A		
Enter Revie	wer Commer	nt					
7. Achieve 2014 Level 3 PCMH primary care certification and/or meet state-determined criteria for Advanced Primary Care Models for all participating PCPs, expand access to primary care providers, and meet EHR Meaningful Use standards by the end of DY 3.			In Process	Pass & Ongoing	N/A		
Enter Reviewer Comment							
8. Contract with Medicaid Managed Care Organizations and other payers, as appropriate, as an integrated system and establish value-based payment arrangements.			In Process	Pass & Ongoing	N/A		
Enter Reviewer Comment							
9. Establish monthly meetings with Medicaid MCOs to discuss utilization trends, performance issues, and payment reform.	3/31/2017	3/31/2017	In Process	Pass & Complete	0.33		
Enter Reviewer Comment							
10. Re-enforce the transition towards value-based payment reform by aligning provider compensation to patient outcomes.			Not Started	Pass & Ongoing	N/A		
Enter Reviewer Comment							



Save 8	k Return
Pi	rint

	11. Engage patients in the integrated delivery system through outreach and navigation activities, leveraging community health workers, peers, and culturally competent community-based organizations, as		In Process	Pass & Ongoing	N/A			
	Enter Reviewer Comment							
Total								

	Domain 2 Pay for Performance and Pay for Reporting Project 2.a.i (all Milestones are P4R	in DY2)	
AV Driving	Measure	Reviewer Status	AVs Awarded
	Adult Access to Preventive or Ambulatory Care - 20 to 44 years	Pass & Ongoing	0.3333333
	Enter Reviewer Comment		
	Adult Access to Preventive or Ambulatory Care - 45 to 64 years	Pass & Ongoing	0.3333333
	Enter Reviewer Comment		
	Adult Access to Preventive or Ambulatory Care - 65 and older	Pass & Ongoing	0.3333333
	Enter Reviewer Comment		
	CAHPS Measures - Care Coordination with provider up-to-date about care received from other providers	Pass & Ongoing	1
	Enter Reviewer Comment		
	Children's Access to Primary Care- 12 to 24 months	Pass & Ongoing	0.25
	Enter Reviewer Comment		



Save & Return Print

Children's Access to Primary Care- 25 months to 6 years	Pass & Ongoing	0.25
Enter Reviewer Comment		
Children's Access to Primary Care- 7 to 11 years	Pass & Ongoing	0.25
Enter Reviewer Comment		
Children's Access to Primary Care- 12 to 19 years	Pass & Ongoing	0.25
Enter Reviewer Comment		
Getting Timely Appointments, Care and information (Q6, 8, 10, and 12)		0.5
Enter Reviewer Comment		
Helpful, Courteous, and Respectful Office Staff (Q24 and 25)	Pass & Ongoing	0.5
Enter Reviewer Comment		
H-CAHPS – Care Transition Metrics	Pass & Ongoing	1
Enter Reviewer Comment		
Medicaid Spending on ER and Inpatient Services ±	Pass & Ongoing	1
Enter Reviewer Comment		
Medicaid spending on Primary Care and community based behavioral health care	Pass & Ongoing	1



Save & Return Achievement Value (AV) Scorecard DY2, Q4 January 1, 2017 - March 31, 2017 (Payment Quarter) Care Compass Network - Project 2.a.i Print Enter Reviewer Comment PDI 90- Composite of all measures +/-Pass & Ongoing 1 Enter Reviewer Comment Percent of eligible providers with participating agreements with RHIOs, meeting Meaningful Use criteria and able Pass & Ongoing 1 to participate in bidirectional exchange Enter Reviewer Comment Percent of PCP meeting PCMH (NCQA) or Advance Primary Care (SHIP) standards Pass & Ongoing 1 Enter Reviewer Comment Percent of total Medicaid provider reimbursement received through sub-capitation or other forms of non-FFS Pass & Ongoing 1 reimbursement Enter Reviewer Comment Potentially Avoidable Emergency Room Visits Pass & Ongoing 1 Enter Reviewer Comment Potentially Avoidable Readmissions Pass & Ongoing 1 Enter Reviewer Comment PQI 90 – Composite of all measures +/-Pass & Ongoing 1 Enter Reviewer Comment

N N N N N N N N N N N N N N N N N N N	NEW YORK STATE Department of Health Medicaid Redesign Team Save & Return Achievement Value (AV) Scorecard DY2,	ivery System Reforn Q4 January 1, 2017	New York State Departme m Incentive Payment (DSF ' - March 31, 2017 (Payme Care Compass Network -	RIP) Program nt Quarter)
	Print			
	Primary Care - Length of Relationship - Q3		Pass & Ongoing	0.5
	Enter Reviewer Comment			
	Primary Care - Usual Source of Care - Q2		Pass & Ongoing	0.5
	Enter Reviewer Comment			
	Total			15.00



Save & Return Print Achievement Value (AV) Scorecard DY2, Q4 January 1, 2017 - March 31, 2017 (Payment Quarter) Care Compass Network - Project 2.b.iv

	Project Snapshot	Payment Snapshot	
Project Domain	System Transformation Projects (Domain 2)	DY2 Q4 Payment Available	\$ 2,300,407
Project ID	2.b.iv	DY2 Q4 Payment Earned	\$ 2,300,407
Project Title	Care transitions intervention patients with a care transition plan developed prior to discharge.		

			2.b.iv Scores	heet					
Domain	Component	Review Status	AVs Available	Net AVs Awarded	Percentage AV	Domain Funding % (DY2)	Domain Funding % (DY2, Q4)	Payment Available (\$)	Net Payment Earned (\$)
	Domain 1 Organizational	Complete	5.00	5.00	100%				
Domain 1	Project Implementation Speed	Complete	1.00	1.00	100%	60%	30%	1,380,244	1,380,244
	Patient Engagement Speed	Complete	1.00	1.00	100%				
	Domain 1 Subtotal		7.00	7.00	100%	60%	30%	1,380,244	1,380,244
Domain 2	Domain 2 Pay for Reporting (P4R)	Complete	15.00	15.00	100%	40%	20%	920,163	920,163
Domain 2	Domain 2 Pay for Performance (P4P)	N/A	N/A	N/A	N/A	0%	0%	-	-
	Domain 2 Subtotal		15.00	15.00	100%	40%	20%	920,163	920,163
Total Complete		22.00	22.00	100%	100%	50%	2,300,407	2,300,407	

Total Project 2.b.iv AVs Awarded: 22 out of 22

Hide Reviewer Comments

Domain 1 Project Milestones Project 2.b.iv								
AV Driving	Project Requirement and Metric/Deliverable	Required Due Date	Committed Due Date	Milestone Status	Reviewer Status	AVs Awarded		
	Module 1 - Major risks to implementation and mitigation strategies	Ongoing	N/A	In Process	Pass & Ongoing	N/A		

Achievement Value (AV) Scorecard DY2, Q4 January 1, 2017 - March 31, 2017 (Payment Quarter) Care Compass Network - Project 2.b.iv

Enter Reviewer Comment									
Module 2 - Project Implementation Speed	Ongoing	N/A	Completed	Pass & Complete	1.00				
Enter Reviewer Comment									
Module 3 - Patient Engagement Speed	Ongoing	N/A	In Process	Pass & Ongoing	1				
Enter Reviewer Comment									
Total					2.00				

	Domain 1 Project Prescribed M	ilestones Pr	oject 2.b.iv						
AV Driving	Project Requirement and Metric/Deliverable	Required Due Date	Committed Due Date	Milestone Status	Reviewer Status	AVs Awarded			
	 Develop standardized protocols for a Care Transitions Intervention Model with all participating hospitals, partnering with a home care service or other appropriate community agency. 	3/31/2017	3/31/2017	Completed	Pass & Complete	0.14			
	Enter Reviewer Comment								
	 Engage with the Medicaid Managed Care Organizations and Health Homes to develop transition of care protocols that will ensure appropriate post-discharge protocols are followed. 	3/31/2017	3/31/2017	Completed	Pass & Complete	0.14			
	Enter Reviewer Comment								
	3. Ensure required social services participate in the project.	3/31/2017	3/31/2017	Completed	Pass & Complete	0.14			
	Enter Reviewer Comment								

NEW
YORK
STATEDepartment
Of HealthMedicaid
Redesign Team

Save & Return

Print



Save & Return Achievement Value (A	AV) Scorecard	d DY2, Q4 Jan		- March 31, 2017 (Payme are Compass Network - P					
4. Transition of care protocols will include early notification of planned discharges and the ability of the transition care manager to visit the patient in the hospital to develop the transition of care services.	3/31/2017	3/31/2017	Completed	Pass & Complete	0.14				
Enter Reviewer Comment									
5. Protocols will include care record transitions with timely updates provided to the members' providers, particularly primary care provider.	3/31/2017	3/31/2017	Completed	Pass & Complete	0.14				
Enter Reviewer Comment									
6. Ensure that a 30-day transition of care period is established.	3/31/2017	3/31/2017	Completed	Pass & Complete	0.14				
Enter Revie	wer Commen	t							
7. Use EHRs and other technical platforms to track all patients engaged in the project.	3/31/2017	3/31/2017	Completed	Pass & Complete	0.14				
Enter Reviewer Comment									
Total					1.00				

	Domain 2 Pay for Performance and Pay for Reporting Project 2.b.iv (all Milestones are P4R in DY2)								
AV Driving	Measure	Reviewer Status	AVs Awarded						
	Adult Access to Preventive or Ambulatory Care - 20 to 44 years	Pass & Ongoing	0.3333333						
	Enter Reviewer Comment								
	Adult Access to Preventive or Ambulatory Care - 45 to 64 years	Pass & Ongoing	0.3333333						
	Enter Reviewer Comment								

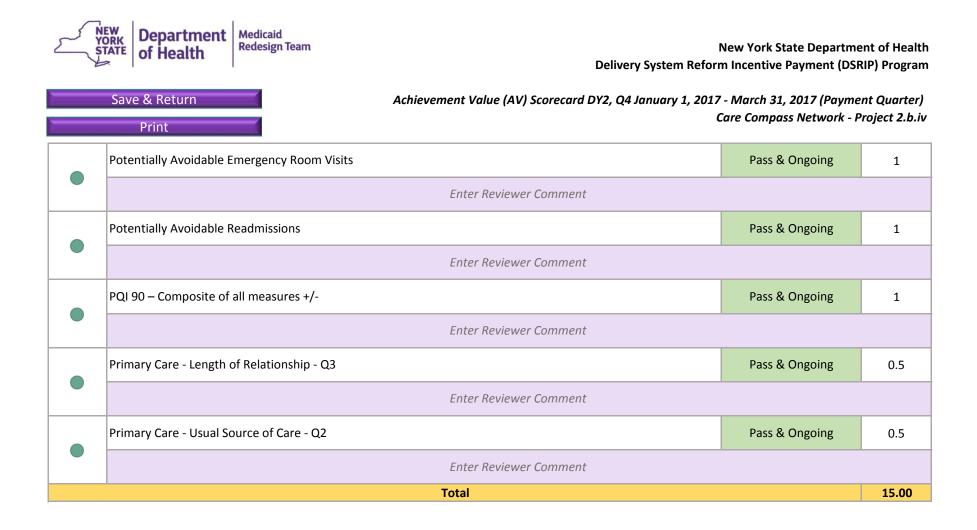


Save & Return	
Print	

Adult Access to Preventive or Ambulatory Care - 65 and older	Pass & Ongoing	0.3333333
Enter Reviewer Comment		
CAHPS Measures - Care Coordination with provider up-to-date about care received from other providers	Pass & Ongoing	1
Enter Reviewer Comment		
Children's Access to Primary Care- 12 to 19 years	Pass & Ongoing	0.25
Enter Reviewer Comment		
Children's Access to Primary Care- 12 to 24 months	Pass & Ongoing	0.25
Enter Reviewer Comment		
Children's Access to Primary Care- 25 months to 6 years	Pass & Ongoing	0.25
Enter Reviewer Comment		
Children's Access to Primary Care- 7 to 11 years	Pass & Ongoing	0.25
Enter Reviewer Comment		
Getting Timely Appointments, Care and information (Q6, 8, 10, and 12)	Pass & Ongoing	0.5
Enter Reviewer Comment		
Helpful, Courteous, and Respectful Office Staff (Q24 and 25)	Pass & Ongoing	0.5



Save & Return Achievement Value (AV) Scorecard DY2, Q4 January 1, 2017 - March 31, 2017 (Payment Quarter) Care Compass Network - Project 2.b.iv Print Enter Reviewer Comment H-CAHPS – Care Transition Metrics Pass & Ongoing 1 Enter Reviewer Comment Medicaid Spending on ER and Inpatient Services ± Pass & Ongoing 1 Enter Reviewer Comment Medicaid spending on Primary Care and community based behavioral health care Pass & Ongoing 1 Enter Reviewer Comment PDI 90- Composite of all measures +/-Pass & Ongoing 1 Enter Reviewer Comment Percent of eligible providers with participating agreements with RHIOs, meeting Meaningful Use criteria and Pass & Ongoing 1 able to participate in bidirectional exchange Enter Reviewer Comment Percent of PCP meeting PCMH (NCQA) or Advance Primary Care (SHIP) standards Pass & Ongoing 1 Enter Reviewer Comment Percent of total Medicaid provider reimbursement received through sub-capitation or other forms of non-FFS Pass & Ongoing 1 reimbursement Enter Reviewer Comment





Save & Return Print Achievement Value (AV) Scorecard DY2, Q4 January 1, 2017 - March 31, 2017 (Payment Quarter) Care Compass Network - Project 2.b.vii

	Project Snapshot		Payment Snapshot	
Project Domain	System Transformation Projects (Domain 2)	1	DY2 Q4 Payment Available	\$ 2,070,237
Project ID	2.b.vii	1	DY2 Q4 Payment Earned	\$ 2,070,237
Project Title	Implementing the INTERACT project (inpatient transfer avoidance program for SNF)			

			2.b.vii Score	sheet					
Domain	Component	Review Status	AVs Available	Net AVs Awarded	Percentage AV	Domain Funding % (DY2)	Domain Funding % (DY2, Q4)	Payment Available (\$)	Net Payment Earned (\$)
	Domain 1 Organizational	Complete	5.00	5.00	100%				
Domain 1	Project Implementation Speed	Complete	1.00	1.00	100%	60%	30%	1,242,142	1,242,142
	Patient Engagement Speed	Complete	1.00	1.00	100%				
	Domain 1 Subtotal		7.00	7.00	100%	60%	30%	1,242,142	1,242,142
Domain 2	Domain 2 Pay for Reporting (P4R)	Complete	15.00	15.00	100%	40%	20%	828,095	828,095
Domain 2	Domain 2 Pay for Performance (P4P)	N/A	N/A	N/A	N/A	0%	0%	-	-
	Domain 2 Subtotal		15.00	15.00	100%	40%	20%	828,095	828,095
Total Complete		22.00	22.00	100%	100%	50%	2,070,237	2,070,237	

Total Project 2.b.vii AVs Awarded: 22 out of 22

Hide Reviewer Comments

	Domain 1 Project Milestones Project 2.b.vii					
AV Driving	Project Requirement and Metric/Deliverable	Required Due Date	Committed Due Date	Milestone Status	Reviewer Status	AVs Awarded
	Module 1 - Major risks to implementation and mitigation strategies	Ongoing	N/A	In Process	Pass & Ongoing	N/A

Achievement Value (AV) Scorecard DY2, Q4 January 1, 2017 - March 31, 2017 (Payment Quarter) Care Compass Network - Project 2.b.vii

-	Enter Reviewer Comment						
	Module 2 - Project Implementation Speed	Ongoing	N/A	In Process	Pass & Ongoing	1.00	
	Enter Reviewer Comment						
	Module 3 - Patient Engagement Speed	Ongoing	N/A	In Process	Pass & Ongoing	1	
	Enter Reviewer Comment						
Total							

	Domain 1 Project Prescribed M	ilestones Pr	oject 2.b.vii				
AV Driving	Project Requirement and Metric/Deliverable	Required Due Date	Committed Due Date	Milestone Status	Reviewer Status	AVs Awarded	
	 Implement INTERACT at each participating SNF, demonstrated by active use of the INTERACT 3.0 toolkit and other resources available at http://interact2.net. 			In Process	Pass & Ongoing	N/A	
	Enter Reviewer Comment						
	2. Identify a facility champion who will engage other staff and serve as a coach and leader of INTERACT program.	3/31/2017	3/31/2017	Completed	Pass & Complete	0.17	
	Enter Reviewer Comment						
	3. Implement care pathways and other clinical tools for monitoring chronically ill patients, with the goal of early identification of potential instability and intervention to avoid hospital transfer.	3/31/2017	3/31/2017	Completed	Pass & Complete	0.17	
	Enter Reviewer Comment						
	4. Educate all staff on care pathways and INTERACT principles.			In Process	Pass & Ongoing	N/A	

Achievement Value (AV) Secrecard D



Save & Return

Print



Save & Return

Print

Achievement Value (AV) Scorecard DY2, Q4 January 1, 2017 - March 31, 2017 (Payment Quarter) Care Compass Network - Project 2.b.vii

Enter Reviewer Comment							
5. Implement Advance Care Planning tools to assist residents and families in expressing and documenting their wishes for near end of life and end of life care.	3/31/2017	3/31/2017	Completed	Pass & Complete	0.17		
Enter Reviewer Comment							
6. Create coaching program to facilitate and support implementation.	3/31/2017	3/31/2017	Completed	Pass & Complete	0.17		
Enter Reviewer Comment							
7. Educate patient and family/caretakers, to facilitate participation in planning of care.	3/31/2017	3/31/2017	Completed	Pass & Complete	0.17		
Enter Reviewer Comment							
8. Establish enhanced communication with acute care hospitals, preferably with EHR and HIE connectivity.			In Process	Pass & Ongoing	N/A		
Enter Reviewer Comment							
9. Measure outcomes (including quality assessment/root cause analysis of transfer) in order to identify additional interventions.			In Process	Pass & Ongoing	N/A		
Enter Reviewer Comment							
10. Use EHRs and other technical platforms to track all patients engaged in the project.	3/31/2017	3/31/2017	Completed	Pass & Complete	0.17		
Enter Reviewer Comment							
Total					1.00		

Domain 2 Pay for Performance and Pay for Reporting

Reviewer Status

AVs

Awarded

0.25

0.25

0.25

Adult Access to Preventive or Ambulatory Care - 20 to 44 years	Pass & Ongoing	0.3333333
Enter Reviewer Comment		
Adult Access to Preventive or Ambulatory Care - 45 to 64 years	Pass & Ongoing	0.3333333
Enter Reviewer Comment		
Adult Access to Preventive or Ambulatory Care - 65 and older	Pass & Ongoing	0.3333333
Enter Reviewer Comment		
CAHPS Measures - Care Coordination with provider up-to-date about care received from other providers	Pass & Ongoing	1
Enter Reviewer Comment		

Achievement Value (AV) Scorecard DY2, Q4 January 1, 2017 - March 31, 2017 (Payment Quarter) Care Compass Network - Project 2.b.vii

Adult Acc Adult Acc CAHPS M Children's Access to Primary Care- 12 to 19 years Pass & Ongoing Enter Reviewer Comment Children's Access to Primary Care- 12 to 24 months Pass & Ongoing Enter Reviewer Comment Children's Access to Primary Care- 25 months to 6 years Pass & Ongoing Enter Reviewer Comment

Measure



Save & Return

AV Driving

Print



Save & Return	
Print	

Achievement Value (AV) Scorecard DY2, Q4 January 1, 2017 - March 31, 2017 (Payment Quarter) Care Compass Network - Project 2.b.vii

Children's Access to Primary Care- 7 to 11 years	Pass & Ongoing	0.25
Enter Reviewer Comment		
Getting Timely Appointments, Care and information (Q6, 8, 10, and 12)	Pass & Ongoing	0.5
Enter Reviewer Comment		
Helpful, Courteous, and Respectful Office Staff (Q24 and 25)	Pass & Ongoing	0.5
Enter Reviewer Comment		
H-CAHPS – Care Transition Metrics	Pass & Ongoing	1
Enter Reviewer Comment		
Medicaid Spending on ER and Inpatient Services ±	Pass & Ongoing	1
Enter Reviewer Comment		
Medicaid spending on Primary Care and community based behavioral health care	Pass & Ongoing	1
Enter Reviewer Comment		
PDI 90– Composite of all measures +/-	Pass & Ongoing	1
Enter Reviewer Comment		
 Percent of eligible providers with participating agreements with RHIOs, meeting Meaningful Use criteria and able to participate in bidirectional exchange	Pass & Ongoing	1



Save & Return	
Print	

Achievement Value (AV) Scorecard DY2, Q4 January 1, 2017 - March 31, 2017 (Payment Quarter) Care Compass Network - Project 2.b.vii

Enter Reviewer Comment		
Percent of PCP meeting PCMH (NCQA) or Advance Primary Care (SHIP) standards	Pass & Ongoing	1
Enter Reviewer Comment		
Percent of total Medicaid provider reimbursement received through sub-capitation or other forms of non-FFS reimbursement	Pass & Ongoing	1
Enter Reviewer Comment		
Potentially Avoidable Emergency Room Visits	Pass & Ongoing	1
Enter Reviewer Comment		
Potentially Avoidable Readmissions	Pass & Ongoing	1
Enter Reviewer Comment		
PQI 90 – Composite of all measures +/-	Pass & Ongoing	1
Enter Reviewer Comment		
Primary Care - Length of Relationship - Q3	Pass & Ongoing	0.5
Enter Reviewer Comment		
Primary Care - Usual Source of Care - Q2	Pass & Ongoing	0.5
Enter Reviewer Comment		
Total		15.00



Save & Return Print Achievement Value (AV) Scorecard DY2, Q4 January 1, 2017 - March 31, 2017 (Payment Quarter) Care Compass Network - Project 2.c.i

	Project Snapshot						
Project Domain	System Transformation Projects (Domain 2)						
Project ID	2.c.i						
	To develop a community based health navigation						
Project Title	service to assist patients to access healthcare						
	services efficiently						

Payment Snapshot	
DY2 Q4 Payment Available	\$ 2,050,207
DY2 Q4 Payment Earned	\$ 2,050,207

	2.c.i Scoresheet									
Domain	Component	Review Status	AVs Available	Net AVs Awarded	Percentage AV	Domain Funding % (DY2)	Domain Funding % (DY2, Q4)	Payment Available (\$)	Net Payment Earned (\$)	
	Domain 1 Organizational	Complete	5.00	5.00	100%					
Domain 1	Project Implementation Speed	Complete	1.00	1.00	100%	60%	30%	1,230,124	1,230,124	
	Patient Engagement Speed	Complete	1.00	1.00	100%					
	Domain 1 Subtotal		7.00	7.00	100%	60%	30%	1,230,124	1,230,124	
Domain 2	Domain 2 Pay for Reporting (P4R)	Complete	15.00	15.00	100%	40%	20%	820,083	820,083	
Domain 2	Domain 2 Pay for Performance (P4P)	N/A	N/A	N/A	N/A	0%	0%	-	-	
	Domain 2 Subtotal			15.00	100%	40%	20%	820,083	820,083	
	Total	Complete	22.00	22.00	100%	100%	50%	2,050,207	2,050,207	

Total Project 2.c.i AVs Awarded: 22 out of 22

Domain 1 Project Milestones Project 2.c.i						
AV Driving	Project Requirement and Metric/Deliverable	Required Due Date	Committed Due Date	Milestone Status	Reviewer Status	AVs Awarded
	Module 1 - Major risks to implementation and mitigation strategies	Ongoing	N/A	In Process	Pass & Ongoing	N/A

Achievement Value (AV) Scorecard DY2, Q4 January 1, 2017 - March 31, 2017 (Payment Quarter) Care Compass Network - Project 2.c.i

	Enter Reviewer Comment						
	Module 2 - Project Implementation Speed	Ongoing	N/A	Completed	Pass & Complete	1.00	
Enter Reviewer Comment							
	Module 3 - Patient Engagement Speed	Ongoing	N/A	In Process	Pass & Ongoing	1	
Enter Reviewer Comment							
	Total						

	Domain 1 Project Prescribed N	lilestones P	roject 2.c.i			
AV Driving	Project Requirement and Metric/Deliverable	Required Due Date	Committed Due Date	Milestone Status	Reviewer Status	AVs Awarded
	1. Create community-based health navigation services, with the goal of assisting patients in accessing healthcare services efficiently.	3/31/2017	3/31/2017	Completed	Pass & Complete	0.125
	Enter Reviewer Comment					
	2. Develop a community care resource guide to assist the community resources and ensure compliance with protocols, under direction from a collaborating program oversight group of medical/behavioral health, community nursing, and social support services providers.	3/31/2017	3/31/2017	Completed	Pass & Complete	0.125
	Enter Revie	ewer Commer	nt			
	3. Recruit for community navigators, ideally spearheaded by residents in the targeted area to ensure community familiarity.	3/31/2017	3/31/2017	Completed	Pass & Complete	0.125
	Enter Reviewer Comment					
	4. Resource appropriately for the community navigators, evaluating placement and service type.	3/31/2017	3/31/2017	Completed	Pass & Complete	0.125



Save & Return Print



Save & Return Print Achievement Value (AV) Scorecard DY2, Q4 January 1, 2017 - March 31, 2017 (Payment Quarter) Care Compass Network - Project 2.c.i

	Enter Reviewer Comment					
	5. Provide community navigators with access to non-clinical resources, such as transportation and housing services.	3/31/2017	3/31/2017	Completed	Pass & Complete	0.125
	Enter Reviewer Comment					
	 Establish case loads and discharge processes to ensure efficiency in the system for community navigators who are following patients longitudinally. 	3/31/2017	3/31/2017	Completed	Pass & Complete	0.125
	Enter Revie	wer Commen	t			
	7. Market the availability of community-based navigation services.	3/31/2017	3/31/2017	Completed	Pass & Complete	0.125
	Enter Revie	wer Commen	t			
	8. Use EHRs and other technical platforms to track all patients engaged in the project.	3/31/2017	3/31/2017	Completed	Pass & Complete	0.125
Enter Reviewer Comment						
Total						1.00

	Domain 2 Pay for Performance and Pay for Reporting						
AV Driving	Measure	Reviewer Status	AVs Awarded				
	Adult Access to Preventive or Ambulatory Care - 20 to 44 years	Pass & Ongoing	0.3333333				
	Enter Reviewer Comment						
	Adult Access to Preventive or Ambulatory Care - 45 to 64 years	Pass & Ongoing	0.3333333				



Save & Return Print Enter Reviewer Comment Adult Access to Preventive or Ambulatory Care - 65 and older Pass & Ongoing 0.3333333 Enter Reviewer Comment CAHPS Measures - Care Coordination with provider up-to-date about care received from other providers Pass & Ongoing 1 Enter Reviewer Comment Children's Access to Primary Care- 12 to 19 years Pass & Ongoing 0.25 Enter Reviewer Comment Children's Access to Primary Care- 12 to 24 months Pass & Ongoing 0.25 Enter Reviewer Comment Children's Access to Primary Care- 25 months to 6 years Pass & Ongoing 0.25 Enter Reviewer Comment Children's Access to Primary Care-7 to 11 years Pass & Ongoing 0.25 Enter Reviewer Comment Pass & Ongoing Getting Timely Appointments, Care and information (Q6, 8, 10, and 12) 0.5

Achievement Value (AV) Scorecard DY2, Q4 January 1, 2017 - March 31, 2017 (Payment Quarter) Care Compass Network - Project 2.c.i

Enter Reviewer Comment



Save	&	Return	
	Pr	int	

Achievement Value (AV) Scorecard DY2, Q4 January 1, 2017 - March 31, 2017 (Payment Quarter) Care Compass Network - Project 2.c.i

	Helpful, Courteous, and Respectful Office Staff (Q24 and 25)	Pass & Ongoing	0.5
	Enter Reviewer Comment		
	H-CAHPS – Care Transition Metrics	Pass & Ongoing	1
	Enter Reviewer Comment		
	Medicaid Spending on ER and Inpatient Services ±	Pass & Ongoing	1
	Enter Reviewer Comment		
	Medicaid spending on Primary Care and community based behavioral health care	Pass & Ongoing	1
	Enter Reviewer Comment		
	PDI 90– Composite of all measures +/-	Pass & Ongoing	1
	Enter Reviewer Comment		
	Percent of eligible providers with participating agreements with RHIOs, meeting Meaningful Use criteria and able to participate in bidirectional exchange	Pass & Ongoing	1
	Enter Reviewer Comment		
	Percent of PCP meeting PCMH (NCQA) or Advance Primary Care (SHIP) standards	Pass & Ongoing	1
	Enter Reviewer Comment		
-	Percent of total Medicaid provider reimbursement received through sub-capitation or other forms of non-FFS reimbursement	Pass & Ongoing	1



-

New York State Department of Health Delivery System Reform Incentive Payment (DSRIP) Program

Save & Return	Achievement Value (AV) Scorecard DY2, Q4 January 1, 201
Print	
	Enter Reviewer Comment
Potentially Avoidable Emerge	ency Room Visits
	Enter Reviewer Comment
Potentially Avoidable Readm	issions
	Enter Reviewer Comment

DV2 OA lanua 2017 - March 31, 2017 (Payment Quarter) 1 Care Compass Network - Project 2.c.i

	Enter Reviewer Comment						
	Potentially Avoidable Emergency Room Visits	Pass & Ongoing	1				
	Enter Reviewer Comment						
	Potentially Avoidable Readmissions	Pass & Ongoing	1				
	Enter Reviewer Comment						
	PQI 90 – Composite of all measures +/-	Pass & Ongoing	1				
	Enter Reviewer Comment						
	Primary Care - Length of Relationship - Q3	Pass & Ongoing	0.5				
	Enter Reviewer Comment						
	Primary Care - Usual Source of Care - Q2	Pass & Ongoing	0.5				
	Enter Reviewer Comment						
Total 15.0							



Save & Return
Print

Achievement Value (AV) Scorecard DY2, Q4 January 1, 2017 - March 31, 2017 (Payment Quarter) Care Compass Network - Project 2.d.i

Project Snapshot				
Project Domain System Transformation Projects (Domain 2)				
Project ID 2.d.i				
	Implementation of Patient Activation Activities to			
Project Title	Engage, Educate and Integrate the uninsured and			
	low/non-utilizing Medicaid populations into			

Payment Snapshot	
DY2 Q4 Payment Available	\$ 2,040,534
DY2 Q4 Payment Earned	\$ 1,865,631

2.d.i Scoresheet																
Domain	Component	Review Status	AVs Available	Net AVs Awarded	Percentage AV	Domain Funding % (DY2)	Domain Funding % (DY2, Q4)	Payment Available (\$)	Net Payment Earned (\$)							
	Domain 1 Organizational	Complete	5.00	5.00	100%	60%										
Domain 1	Project Implementation Speed	Complete	1.00	1.00	100%		30%	1,224,320	1,049,417							
	Patient Engagement Speed	Complete	1.00	0.00	0%											
	Domain 1 Subtotal		7.00	6.00	86%	60%	30%	1,224,320	1,049,417							
Domain 2	Domain 2 Pay for Reporting (P4R)	Complete	4.00	4.00	100%	40%	20%	816,214	816,214							
Domain 2	Domain 2 Pay for Performance (P4P)	N/A	N/A	N/A	N/A	0%	0%	-	-							
	Domain 2 Subtotal			4.00	100%	40%	20%	816,214	816,214							
	Total	Complete	11.00	10.00	91%	100%	50%	2,040,534	1,865,631							

Total Project 2.d.i AVs Awarded: 10 out of 11

Domain 1 Project Milestones Project 2.d.i						
AV Driving	Project Requirement and Metric/Deliverable	Required Due Date	Committed Due Date	Milestone Status	Reviewer Status	AVs Awarded
	Module 1 - Major risks to implementation and mitigation strategies	Ongoing	N/A	In Process	Pass & Ongoing	N/A



Save & Return

New York State Department of Health Delivery System Reform Incentive Payment (DSRIP) Program

Achievement Value (AV) Scorecard DY2, Q4 January 1, 2017 - March 31, 2017 (Payment Quarter)

2	Print				Care Compass Network -	Project 2.d.i
	Enter Revie	ewer Commen	t			
•	Module 2 - Project Implementation Speed	Ongoing	N/A	Completed	Pass & Complete	1.00
	Module 3 - Patient Engagement Speed	Ongoing	N/A	In Process	Fail	0
	Enter Reviewer Comment					
	Total					1.00

	Domain 1 Project Prescribed M	lilestones P	roject 2.d.i				
AV Driving	Project Requirement and Metric/Deliverable	Required Due Date	Committed Due Date	Milestone Status	Reviewer Status	AVs Awarded	
•	1. Contract or partner with community-based organizations (CBOs) to engage target populations using PAM [®] and other patient activation techniques. The PPS must provide oversight and ensure that engagement is sufficient and appropriate.			In Process	Pass & Ongoing	N/A	
Enter Reviewer Comment							
	2. Establish a PPS-wide training team, comprised of members with training in PAM [®] and expertise in patient activation and engagement.	3/31/2017	3/31/2017	Completed	Pass & Complete	0.125	
	Enter Reviewer Comment						
	3. Identify UI, NU, and LU "hot spot" areas (e.g., emergency rooms). Contract or partner with CBOs to perform outreach within the identified "hot spot" areas.	3/31/2017	3/31/2017	Completed	Pass & Complete	0.125	
	Enter Reviewer Comment						



Save & Return

Achievement Value (AV) Scorecard DY2, Q4 January 1, 2017 - March 31, 2017 (Payment Quarter) Care Compass Network - Project 2.d.i

Drint	

 Survey the targeted population about healthcare needs in the PPS' region. 	3/31/2017	3/31/2017	Completed	Pass & Complete	0.125		
	wer Commen	ot					
5. Train providers located within "hot spots" on patient activation techniques, such as shared decision-making, measurements of health literacy, and cultural competency.			In Process	Pass & Ongoing	N/A		
Enter Revie	wer Commen	it					
6. Obtain list of PCPs assigned to NU and LU enrollees from MCOs. Along with the member's MCO and assigned PCP, reconnect beneficiaries to his/her designated PCP (see outcome measurements in #10).	3/31/2017	3/31/2017	Completed	Pass & Complete	0.125		
Enter Reviewer Comment							
7. Baseline each beneficiary cohort (per method developed by state) to appropriately identify cohorts using PAM [®] during the first year of the project and again, at set intervals. Baselines, as well as intervals towards improvement, must be set for each cohort at the beginning of each performance period.			In Process	Pass & Ongoing	N/A		
Enter Reviewer Comment							
 Include beneficiaries in development team to promote preventive care. 	3/31/2017	3/31/2017	Completed	Pass & Complete	0.125		
Enter Revie	wer Commen	nt -					
9. Measure PAM [®] components			In Process	Pass & Ongoing	N/A		
Enter Revie	wer Commen	t					
10. Increase the volume of non-emergent (primary, behavioral, dental) care provided to UI, NU, and LU persons.			In Process	Pass & Ongoing	N/A		
	region. Enter Revie Train providers located within "hot spots" on patient activation techniques, such as shared decision-making, measurements of health literacy, and cultural competency. Enter Revie	region. 3/31/2017 Enter Reviewer Commer 5. Train providers located within "hot spots" on patient activation techniques, such as shared decision-making, measurements of health literacy, and cultural competency. Enter Reviewer Commer 6. Obtain list of PCPs assigned to NU and LU enrollees from MCOs. Along with the member's MCO and assigned PCP, reconnect beneficiaries to his/her designated PCP (see outcome measurements in #10). 3/31/2017 7. Baseline each beneficiary cohort (per method developed by state) to appropriately identify cohorts using PAM® during the first year of the project and again, at set intervals. Baselines, as well as intervals towards improvement, must be set for each cohort at the beginning of each performance period. 3/31/2017 Enter Reviewer Commer 3/31/2017 8. Include beneficiaries in development team to promote preventive care. 3/31/2017 9. Measure PAM® components Enter Reviewer Commer 9. Measure PAM® components Enter Reviewer Commer 10. Increase the volume of non-emergent (primary, behavioral, dental) Enter Reviewer Commer	region.3/31/20173/31/2017Enter Reviewer Comment5. Train providers located within "hot spots" on patient activation techniques, such as shared decision-making, measurements of health literacy, and cultural competency.Enter Reviewer Comment6. Obtain list of PCPs assigned to NU and LU enrollees from MCOs. Along with the member's MCO and assigned PCP, reconnect beneficiaries to 	region3/31/20173/31/2017CompletedEnter Reviewer Comment5. Train providers located within "hot spots" on patient activation techniques, such as shared decision-making, measurements of health literacy, and cultural competency.In ProcessEnter Reviewer Comment6. Obtain list of PCPs assigned to NU and LU enrollees from MCOs. Along with the member's MCO and assigned PCP, reconnect beneficiaries to his/her designated PCP (see outcome measurements in #10).3/31/20173/31/2017CompletedEnter Reviewer Comment7. Baseline each beneficiary cohort (per method developed by state) to appropriately identify cohorts using PAM® during the first year of the project and again, at set intervals. Baselines, as well as intervals towards improvement, must be set for each cohort at the beginning of each performance period.In ProcessEnter Reviewer Comment8. Include beneficiaries in development team to promote preventive care.3/31/20173/31/2017CompletedEnter Reviewer Comment9. Measure PAM* componentsIn ProcessEnter Reviewer Comment10. Increase the volume of non-emergent (primary, behavioral, dental)In Process	region 3/31/2017 3/31/2017 Completed Pass & Complete Enter Reviewer Comment 5. Train providers located within "hot spots" on patient activation techniques, such as shared decision-making, measurements of health literacy, and cultural competency. In Process Pass & Ongoing 6. Obtain list of PCPs assigned to NU and LU enrollees from MCOs. Along with the member's MCO and assigned PCP, reconnect beneficiaries to his/her designated PCP (see outcome measurements in #10). 3/31/2017 3/31/2017 Completed Pass & Complete Fitter Reviewer Comment 7. Baseline each beneficiary cohort (per method developed by state) to appropriately identify cohorts using PAM® during the first year of the project and again, at set intervals. Baselines, as well as intervals towards improvement, must be set for each cohort at the beginning of each performance period. In Process Pass & Completed 8. Include beneficiaries in development team to promote preventive care. 3/31/2017 3/31/2017 Completed Pass & Complete 9. Measure PAM® components Enter Reviewer Comment In Process Pass & Ongoing In Process Pass & Complete development		



	Save & Return Achievement Value (AV) Scorecard DY2, Q4 January 1, 2017 - March 31, 2017 (Payment Quarter)						
	Print				Care Compass Network -	Project 2.d.i	
	Enter Rev	iewer Commer	nt				
	11. Contract or partner with CBOs to develop a group of community navigators who are trained in connectivity to healthcare coverage, community healthcare resources (including for primary and preventive services) and patient education.			In Process	Pass & Ongoing	N/A	
	Enter Rev	iewer Commer	nt				
	12. Develop a process for Medicaid recipients and project participants to report complaints and receive customer service.	3/31/2017	3/31/2017	Completed	Pass & Complete	0.125	
	Enter Rev	iewer Commer	nt				
	13. Train community navigators in patient activation and education, including how to appropriately assist project beneficiaries using the PAM [®] .	3/31/2017	3/31/2017	Completed	Pass & Complete	0.125	
	Enter Rev	iewer Commer	nt				
•	14. Ensure direct hand-offs to navigators who are prominently placed at "hot spots," partnered CBOs, emergency departments, or community events, so as to facilitate education regarding health insurance coverage age-appropriate primary and preventive healthcare services and			In Process	Pass & Ongoing	N/A	
	Enter Rev	iewer Commer	nt				
	15. Inform and educate navigators about insurance options and healthcare resources available to UI, NU, and LU populations.			In Process	Pass & Ongoing	N/A	
	Enter Rev	iewer Commer	nt				
	16. Ensure appropriate and timely access for navigators when attemptir to establish primary and preventive services for a community member.	Ig		In Process	Pass & Ongoing	N/A	
	Enter Reviewer Comment						



Save & Return
Print

Achievement Value (AV) Scorecard DY2, Q4 January 1, 2017 - March 31, 2017 (Payment Quarter) Care Compass Network - Project 2.d.i

	17. Perform population health management by actively using EHRs and other IT platforms, including use of targeted patient registries, to track all patients engaged in the project.	3/31/2017	3/31/2017	Completed	Pass & Complete	0.125	
	Enter Reviewer Comment						
Total							

	Domain 2 Pay for Performance and Pay for Reporting Project 2.d.i (all Milestones are P4R in DY2)							
AV Driving	Measure	Reviewer Status	AVs Awarded					
	C&G CAHPS by PPS for uninsured- Getting timely appointments, care, and information	Pass & Ongoing	0.25					
	Enter Reviewer Comment							
	C&G CAHPS by PPS for uninsured- Patients' rating of the provider (or doctor)	Pass & Ongoing	0.25					
	Enter Reviewer Comment							
	C&G CAHPS by PPS for uninsured- How well providers (or doctors) communicate with patients	Pass & Ongoing	0.25					
	Enter Reviewer Comment							
	C&G CAHPS by PPS for uninsured- Helpful, courteous, and respectful office staff	Pass & Ongoing	0.25					
	Enter Reviewer Comment							
	ED use by uninsured	Pass & Ongoing	1					
	Enter Reviewer Comment							

Y S		New York State Departme m Incentive Payment (DSI	
	Save & Return Achievement Value (AV) Scorecard DY2, Q4 January 1, 2017 Print	- March 31, 2017 (Payme Care Compass Network -	
	PAM Level	Pass & Ongoing	1
	Enter Reviewer Comment		-
	Use of primary and preventive care services Percent of attributed Medicaid members with no claims history for primary care and preventive services in measurement year compared to same in baseline year	Pass & Ongoing	1
	Enter Reviewer Comment		
	Total		4.00




Save & Return Print Achievement Value (AV) Scorecard DY2, Q4 January 1, 2017 - March 31, 2017 (Payment Quarter) Care Compass Network - Project 3.a.i

Project Snapshot			Payment Snapshot	
Project Domain	Clinical Improvement Projects (Domain 3)		DY2 Q4 Payment Available	\$ 2,623,543
Project ID	3.a.i		DY2 Q4 Payment Earned	\$ 2,104,600
Project Title	Integration of primary care and behavioral health services			

	3.a.i Scoresheet									
Domain	Domain Component		AVs Available	Net AVs Awarded	Percentage AV	Domain Funding % (DY2)	Domain Funding % (DY2, Q4)	Payment Available (\$)	Net Payment Earned (\$)	
	Domain 1 Organizational	Complete	5.00	5.00	100%		60% 30%	1,210,866	1,037,885	
Domain 1	Project Implementation Speed	Complete	1.00	1.00	100%	60%				
	Patient Engagement Speed	Complete	1.00	0.00	0%					
	Domain 1 Subtotal		7.00	6.00	86%	60%	30%	1,210,866	1,037,885	
Domain 3	Domain 3 Pay for Reporting (P4R)	Complete	2.00	2.00	100%	9.9%	4.9%	201,811	201,811	
Domain 5	Domain 3 Pay for Performance Complete		7.00	5.00	71%	30.1%	30.1%	1,210,866	864,904	
	Domain 3 Subtotal			7.00	78%	40%	35%	1,412,677	1,066,715	
Total Complete			16.00	13.00	81%	100%	65%	2,623,543	2,104,600	

Total Project 3.a.i AVs Awarded: 13 out of 16

	Domain 1 Project Milestones Project 3.a.i							
ł	AV Driving	iving Project Requirement and Metric/Deliverable		Committed Due Date	Milestone Status	Reviewer Status	AVs Awarded	
		Module 1 - Major risks to implementation and mitigation strategies	Ongoing	N/A	In Process	Pass & Ongoing	N/A	



NEW YORK STATE Of Health Medicaid Redesign Team

> Achievement Value (AV) Scorecard DY2, Q4 January 1, 2017 - March 31, 2017 (Payment Quarter) Care Compass Network - Project 3.a.i

Enter Reviewer Comment						
Module 2 - Project Implementation Speed	Ongoing	N/A	In Process	Pass & Ongoing	1.00	
Enter Revie	ewer Commen	nt				
Module 3 - Patient Engagement Speed	Ongoing	N/A	In Process	Fail	0	
Enter Reviewer Comment						
Total						

	Domain 1 Project Prescribed Milestones Project 3.a.i Models 1, 2 and 3									
	✓ 3.a.i Model 1 ✓ 3.a.i Model 2 ✓ 3.a.i Model 3									
Model	AV Driving	Project Requirement and Metric/Deliverable	Required Due Date	Committed Due Date	Milestone Status	Reviewer Status	AVs Awarded			
		1. Co-locate behavioral health services at primary care practice sites. All participating primary care practices must meet 2014 NCQA level 3 PCMH or Advance Primary Care Model standards by DY 3.			In Process	Pass & Ongoing	N/A			
		Ent	ter Reviewer	Comment						
		2. Develop collaborative evidence-based standards of care including medication management and care engagement process.	3/31/2017	3/31/2017	Completed	Pass & Complete	0.125			
3.a.i Model 1	Enter Reviewer Comment									

Save & Return

Print



Save & Return

New York State Department of Health Delivery System Reform Incentive Payment (DSRIP) Program

Achievement Value (AV) Scorecard DY2, Q4 January 1, 2017 - March 31, 2017 (Payment Quarter)

	Print					Care Compass Network -	Project 3.a.i	
		3. Conduct preventive care screenings, including behavioral health screenings (PHQ-2 or 9 for those screening positive, SBIRT) implemented for all patients to identify unmet needs.			In Process	Pass & Ongoing	N/A	
		En	ter Reviewer	Comment				
		4. Use EHRs or other technical platforms to track all patients engaged in this project.	3/31/2017	3/31/2017	Completed	Pass & Complete	0.125	
		En	ter Reviewer	Comment				
	•	5. Co-locate primary care services at behavioral health sites.			In Process	Pass & Ongoing	N/A	
		En	ter Reviewer	Comment				
		6. Develop collaborative evidence-based standards of care including medication management and care engagement process.	3/31/2017	3/31/2017	Completed	Pass & Complete	0.125	
		Enter Reviewer Comment						
3.a.i Model 2		7. Conduct preventive care screenings, including behavioral health screenings (PHQ-2 or 9 for those screening positive, SBIRT) implemented for all patients to identify unmet needs.			In Process	Pass & Ongoing	N/A	
		Enter Reviewer Comment						
		8. Use EHRs or other technical platforms to track all patients engaged in this project.	3/31/2017	3/31/2017	Completed	Pass & Complete	0.125	
		En	ter Reviewer	Comment				
		9. Implement IMPACT Model at Primary Care Sites.			In Process	Pass & Ongoing	N/A	



Save & Return

New York State Department of Health Delivery System Reform Incentive Payment (DSRIP) Program

Achievement Value (AV) Scorecard DY2, Q4 January 1, 2017 - March 31, 2017 (Payment Quarter)

Care Compass Network - Project 3.a.i Print Enter Reviewer Comment 10. Utilize IMPACT Model collaborative care standards, including developing coordinated evidence-based care Pass & Complete 3/31/2017 3/31/2017 Completed 0.125 standards and policies and procedures for care engagement. Enter Reviewer Comment 11. Employ a trained Depression Care Manager meeting 3/31/2017 3/31/2017 Pass & Complete Completed 0.125 requirements of the IMPACT model. Enter Reviewer Comment 12. Designate a Psychiatrist meeting requirements of the 3.a.i Model 3 3/31/2017 3/31/2017 Completed Pass & Complete 0.125 IMPACT Model. Enter Reviewer Comment 13. Measure outcomes as required in the IMPACT Model. Pass & Ongoing In Process N/A Enter Reviewer Comment Pass & Ongoing 14. Provide "stepped care" as required by the IMPACT Model. In Process N/A Enter Reviewer Comment 15. Use EHRs or other technical platforms to track all patients 3/31/2017 3/31/2017 Completed Pass & Complete 0.125 engaged in this project. Enter Reviewer Comment 1 Total

Domain 3 Pay for Performance and Pay for Reporting



Achievement Value (AV) Scorecard DY2, Q4 January 1, 2017 - March 31, 2017 (Payment Quarter) Care Compass Network - Project 3.a.i

AV Driving	Meas ure	Reviewer Status	AVs Awarded
	Adherence to Antipsychotic Medications for People with Schizophrenia	Pass & Ongoing	1
	P4P Measure DY2Q4		
	Antidepressant Medication Management - Effective Acute Phase Treatment	Fail	0
	P4P Measure DY2Q4		
	Antidepressant Medication Management - Effective Continuation Phase Treatment	Pass & Ongoing	0.5
	P4P Measure DY2Q4		
	Cardiovascular Monitoring for People with Cardiovascular Disease and Schizophrenia	N/A	N/A
	P4P Measure DY2Q4		
	Diabetes Monitoring for People with Diabetes and Schizophrenia	Pass & Ongoing	1
	P4P Measure DY2Q4		
	Diabetes Screening for People with Schizophrenia or Bipolar Disease who are Using Antipsychotic Medication	Pass & Ongoing	1
	P4P Measure DY2Q4		
	Follow-up after hospitalization for Mental Illness - within 30 days	Pass & Ongoing	0.5
	P4P Measure DY2Q4		

Save & Return

Print



Save & Return Print Achievement Value (AV) Scorecard DY2, Q4 January 1, 2017 - March 31, 2017 (Payment Quarter) Care Compass Network - Project 3.a.i

Follow-up after hospitalization for Mental Illness - within 7 days	Fail	0
P4P Measure DY2Q4		
Follow-up care for Children Prescribed ADHD Medications - Continuation Phase	Pass & Ongoing	0.5
P4R Measure DY2Q4		
Follow-up care for Children Prescribed ADHD Medications - Initiation Phase	Pass & Ongoing	0.5
P4R Measure DY2Q4		
Engagement of Alcohol and Other Drug Dependence Treatment (initiation and 2 visits within 44 days)	Fail	0
P4P Measure DY2Q4		
Initiation of Alcohol and Other Drug Dependence Treatment (1 visit within 14 days)	Fail	0
P4P Measure DY2Q4		
Potentially Preventable Emergency Department Visits (for persons with BH diagnosis) \pm	Pass & Ongoing	1
P4P Measure DY2Q4		
Screening for Clinical Depression and follow-up	Pass & Ongoing	1
P4R Measure DY2Q4		
Total		7




Save & Return Print Achievement Value (AV) Scorecard DY2, Q4 January 1, 2017 - March 31, 2017 (Payment Quarter) Care Compass Network - Project 3.a.ii

	Project Snapshot		Payment Snapshot	
Project Domain	Clinical Improvement Projects (Domain 3)	1	DY2 Q4 Payment Available	\$ 2,484,852
Project ID	3.a.ii	1	DY2 Q4 Payment Earned	\$ 2,157,179
Project Title	Behavioral health community crisis stabilization services			

			3.a.ii Scores	heet									
Domain	Component	Review Status	AVs Available	Net AVs Awarded	Percentage AV	Domain Funding % (DY2)	Domain Funding % (DY2, Q4)	Payment Available (\$)	Net Payment Earned (\$)				
	Domain 1 Organizational	Complete	5.00	5.00	100%								
Domain 1	Project Implementation Speed	Complete	1.00	1.00	100%	60%	30%	1,146,855	1,146,855				
	Patient Engagement Speed	Complete	1.00	1.00	100%								
	Domain 1 Subtotal		7.00	7.00	100%	60%	30%	1,146,855	1,146,855				
Domain 3	Domain 3 Pay for Reporting (P4R)	Complete	2.00	2.00	100%	9.9%	4.9%	191,142	191,142				
Domain 5	Domain 3 Pay for Performance (P4P)	complete	7.00	5.00	71%	30.1%	30.1%	1,146,855	819,181.83				
Domain 2 Subtotal		9.00	7.00	78%	40%	35%	1,337,997	1,010,324					
	Total	Complete	16.00	14.00	88%	100%	65%	2,484,852	2,157,179				

Total Project 3.a.ii AVs Awarded: 14 out of 16

		Domain 1 Project Milesto	nes Project	3.a.ii			
ł	AV Driving	Project Requirement and Metric/Deliverable	Required Due Date	Committed Due Date	Milestone Status	Reviewer Status	AVs Awarded
		Module 1 - Major risks to implementation and mitigation strategies	Ongoing	N/A	In Process	Pass & Ongoing	N/A



Care Compass Network - Project 3.a.ii

Print Enter Reviewer Comment Module 2 - Project Implementation Speed N/A Pass & Ongoing Ongoing In Process 1.00 Enter Reviewer Comment Module 3 - Patient Engagement Speed Pass & Ongoing Ongoing N/A Completed 1 Enter Reviewer Comment Total 2.00

	Domain 1 Project Prescribed M	lilestones Pi	roject 3.a.ii						
AV Driving	Project Requirement and Metric/Deliverable	Required Due Date	Committed Due Date	Milestone Status	Reviewer Status	AVs Awarded			
	1. Implement a crisis intervention program that, at a minimum, includes outreach, mobile crisis, and intensive crisis services.			In Process	Pass & Ongoing	NA			
	Enter Reviewer Comment								
	2. Establish clear linkages with Health Homes, ER and hospital services to develop and implement protocols for diversion of patients from emergency room and inpatient services.			In Process	Pass & Ongoing	NA			
	Enter Reviewer Comment								
	3. Establish agreements with the Medicaid Managed Care organizations serving the affected population to provide coverage for the service array under this project.			In Process	Pass & Ongoing	NA			
	Enter Revie	wer Commen	it						
	4. Develop written treatment protocols with consensus from participating providers and facilities.	3/31/2017	3/31/2017	Completed	Pass & Complete	0.25			

YORK STATE Of Health Medicaid Redesign Team

Save & Return

Achievement Value (AV) Scorecard DY2, Q4 January 1, 2017 - March 31, 2017 (Payment Quarter)



Save & Return Print Achievement Value (AV) Scorecard DY2, Q4 January 1, 2017 - March 31, 2017 (Payment Quarter) Care Compass Network - Project 3.a.ii

Enter Revie	wer Commen	rt			
5. Include at least one hospital with specialty psychiatric services and crisis-oriented psychiatric services; expansion of access to specialty psychiatric and crisis-oriented services.	3/31/2017	3/31/2017	Completed	Pass & Ongoing	0.25
Enter Revie	wer Commen	ot			
6. Expand access to observation unit within hospital outpatient or at an off campus crisis residence for stabilization monitoring services (up to 48 hours).			In Process	Pass & Ongoing	NA
Enter Revie	wer Commen	ot			
7. Deploy mobile crisis team(s) to provide crisis stabilization services using evidence-based protocols developed by medical staff.			In Process	Pass & Ongoing	NA
Enter Revie	wer Commen	ot			
8. Ensure that all PPS safety net providers have actively connected EHR systems with local health information exchange/RHIO/SHIN-NY and share health information among clinical partners, including direct exchange (secure messaging), alerts and patient record look up by the end of Demonstration Year (DY) 3.			In Process	Pass & Ongoing	NA
Enter Revie	wer Commen	nt			
9. Establish central triage service with agreements among participating psychiatrists, mental health, behavioral health, and substance abuse providers.			In Process	Pass & Ongoing	NA
Enter Revie	wer Commen	t			
10. Ensure quality committee is established for oversight and surveillance of compliance with protocols and quality of care.	3/31/2017	3/31/2017	Completed	Pass & Complete	0.25



Save & Return	
Print	

Achievement Value (AV) Scorecard DY2, Q4 January 1, 2017 - March 31, 2017 (Payment Quarter) Care Compass Network - Project 3.a.ii

Enter Revie	wer Commen	nt			
11. Use EHRs or other technical platforms to track all patients engaged in this project.	3/31/2017	3/31/2017	Completed	Pass & Complete	0.25
Enter Revie	wer Commen	nt			
Total					1.00

	Domain 3 Pay for Performance and Pay for Reporting		
AV Driving	Meas ure	Reviewer Status	AVs Awarded
	Adherence to Antipsychotic Medications for People with Schizophrenia	Pass & Ongoing	1
	P4P Measure DY2Q4		
	Antidepressant Medication Management - Effective Acute Phase Treatment	Fail	0
	P4P Measure DY2Q4		
	Antidepressant Medication Management - Effective Continuation Phase Treatment	Pass & Ongoing	0.5
	P4P Measure DY2Q4		
	Cardiovascular Monitoring for People with Cardiovascular Disease and Schizophrenia	N/A	N/A
	P4P Measure DY2Q4		-
	Diabetes Monitoring for People with Diabetes and Schizophrenia	Pass & Ongoing	1
	P4P Measure DY2Q4		



Save	&	Return	
	Pri	int	

Achievement Value (AV) Scorecard DY2, Q4 January 1, 2017 - March 31, 2017 (Payment Quarter) Care Compass Network - Project 3.a.ii

Diabetes Screening for People with Schizophrenia or Bipolar Disease who are Using Antipsychotic Medication	Pass & Ongoing	1
P4P Measure DY2Q4		
Follow-up after hospitalization for Mental Illness - within 30 days	Pass & Ongoing	0.5
P4P Measure DY2Q4		
Follow-up after hospitalization for Mental Illness - within 7 days	Fail	0
P4P Measure DY2Q4		
Follow-up care for Children Prescribed ADHD Medications - Continuation Phase	Pass & Ongoing	0.5
P4R Measure DY2Q4		
Follow-up care for Children Prescribed ADHD Medications - Initiation Phase	Pass & Ongoing	0.5
P4R Measure DY2Q4		
Engagement of Alcohol and Other Drug Dependence Treatment (initiation and 2 visits within 44 days)	Fail	0
P4P Measure DY2Q4	·	
Initiation of Alcohol and Other Drug Dependence Treatment (1 visit within 14 days)	Fail	0
P4P Measure DY2Q4	·	
Potentially Preventable Emergency Department Visits (for persons with BH diagnosis) ±	Pass & Ongoing	1

ST ST	ATE of Health		
)	Save & Return Print	Achievement Value (AV) Scorecard DY2, Q4 January 1, 2017 - March 31, 2017 (Paymer Care Compass Network - P	
		P4P Measure DY2Q4	
	Screening for Clinical Depression	on and follow-up Pass & Ongoing	1
		P4R Measure DY2Q4	
		Total	7



Save & Return Print Achievement Value (AV) Scorecard DY2, Q4 January 1, 2017 - March 31, 2017 (Payment Quarter) Care Compass Network - Project 3.b.i

	Project Snapshot	Payment Snap	shot
Project Domain	Clinical Improvement Projects (Domain 3)	DY2 Q4 Payment Available	\$ 1,919,583
Project ID	3.b.i	DY2 Q4 Payment Earned	\$ 881,743
Project Title	Evidence-based strategies for disease management in high risk/affected populations. (adult only)		

	3.b.i Scoresheet									
Domain	Component	Review Status	AVs Available	Net AVs Awarded	Percentage AV	Domain Funding % (DY2)	Domain Funding % (DY2, Q4)	Payment Available (\$)	Net Payment Earned (\$)	
	Domain 1 Organizational	Complete	5.00	5.00	100%					
Domain 1	Project Implementation Speed	Complete	1.00	0.80	80%	60%	30%	885,961	734,082	
	Patient Engagement Speed	Complete	1.00	0.00	0%					
	Domain 1 Subtotal		7.00	5.80	83%	60%	30%	885,961	734,082	
Domain 3	Domain 3 Pay for Reporting (P4R)	Complete	6.00	6.00	100%	9.9%	4.9%	147,660	147,660	
Domain 5	Domain 3 Pay for Performance (P4P)	complete	1.00	0.00	0%	30.1%	30.1%	885,961	-	
	Domain 2 Subtotal		7.00	6.00	86%	40%	35%	1,033,622	147,660	
	Total	Complete	14.00	11.80	84%	100%	65%	1,919,583	881,743	

Total Project 3.b.i AVs Awarded: 11.8 out of 14

Domain 1 Project Milestones Project 3.b.i							
AV Driving	Project Requirement and Metric/Deliverable	Required Due Date	Committed Due Date	Milestone Status	Reviewer Status	AVs Awarded	
	Module 1 - Major risks to implementation and mitigation strategies	Ongoing	N/A	In Process	Pass & Ongoing	N/A	

Achievement Value (AV) Scorecard DY2, Q4 January 1, 2017 - March 31, 2017 (Payment Quarter) Care Compass Network - Project 3.b.i

-	Enter Reviewer Comment								
	Module 2 - Project Implementation Speed	Ongoing	N/A	In Process	Pass & Ongoing	0.82			
	Enter Reviewer Comment								
	Module 3 - Patient Engagement Speed	Ongoing	N/A	In Process	Fail	0			
	Enter Reviewer Comment								
	Total					0.82			

	Domain 1 Project Prescribed N	lilestones P	roject 3.b.i						
AV Driving	Project Requirement and Metric/Deliverable	Required Due Date	Committed Due Date	Milestone Status	Reviewer Status	AVs Awarded			
	 Implement program to improve management of cardiovascular disease using evidence-based strategies in the ambulatory and community care setting. 			In Process	Pass & Ongoing	N/A			
	Enter Reviewer Comment								
	2. Ensure that all PPS safety net providers are actively connected to EHR systems with local health information exchange/RHIO/SHIN-NY and share health information among clinical partners, including direct exchange (secure messaging), alerts and patient record look up, by the end of DY 3.			In Process	Pass & Ongoing	N/A			
	Enter Reviewer Comment								
	3. Ensure that EHR systems used by participating safety net providers meet Meaningful Use and PCMH Level 3 standards and/or APCM by the end of Demonstration Year 3.			In Process	Pass & Ongoing	N/A			
	Enter Reviewer Comment								

NEW YORK STATE Department Medicaid of Health Redesign Team

> Save & Return Print



Save & Return

Achievement Value (AV) Scorecard DY2, Q4 January 1, 2017 - March 31, 2017 (Payment Quarter) Care Compass Network - Project 3.b.i

Print

4. Use EHRs or other technical platforms to track all patients engaged in this project.	3/31/2017	3/31/2017	Completed	Pass & Complete	0.10				
Enter Revie	wer Commen	t							
5. Use the EHR to prompt providers to complete the 5 A's of tobacco control (Ask, Assess, Advise, Assist, and Arrange).			In Process	Pass & Ongoing	0.10				
Enter Reviewer Comment									
6. Adopt and follow standardized treatment protocols for hypertension and elevated cholesterol.	3/31/2017	3/31/2017	Completed	Pass & Complete	0.10				
Enter Reviewer Comment									
7. Develop care coordination teams including use of nursing staff, pharmacists, dieticians and community health workers to address lifestyle changes, medication adherence, health literacy issues, and patient self-efficacy and confidence in self-management.	3/31/2017	3/31/2017	Completed	Pass & Complete	0.10				
Enter Reviewer Comment									
8. Provide opportunities for follow-up blood pressure checks without a copayment or advanced appointment.			In Process	Pass & Ongoing	N/A				
Enter Revie	wer Commen	it							
9. Ensure that all staff involved in measuring and recording blood pressure are using correct measurement techniques and equipment.	3/31/2017	3/31/2017	Completed	Pass & Complete	0.10				
Enter Revie	wer Commen	it							
10. Identify patients who have repeated elevated blood pressure readings in the medical record but do not have a diagnosis of hypertension and schedule them for a hypertension visit.			In Process	Pass & Ongoing	N/A				
Enter Revie	wer Commen	ot							



Save & Return

Achievement Value (AV) Scorecard DY2, Q4 January 1, 2017 - March 31, 2017 (Payment Quarter) Care Compass Network - Project 3.b.i

Print

11. 'Prescribe once-daily regimens or fixed-dose combination pills when appropriate.	3/31/2017	3/31/2017	Completed	Pass & Complete	0.10				
Enter Revie	wer Commen	t							
12. Document patient driven self-management goals in the medical record and review with patients at each visit.			In Process	Pass & Ongoing	N/A				
Enter Reviewer Comment									
13. Follow up with referrals to community based programs to document participation and behavioral and health status changes.			In Process	Pass & Ongoing	N/A				
Enter Reviewer Comment									
14. Develop and implement protocols for home blood pressure monitoring with follow up support.	3/31/2017	3/31/2017	Completed	Pass & Complete	0.10				
Enter Reviewer Comment									
15. Generate lists of patients with hypertension who have not had a recent visit and schedule a follow up visit.	3/31/2017	3/31/2017	Completed	Pass & Complete	0.10				
Enter Reviewer Comment									
16. Facilitate referrals to NYS Smoker's Quitline.	3/31/2017	3/31/2017	Completed	Pass & Complete	0.10				
Enter Reviewer Comment									
17. Perform additional actions including "hot spotting" strategies in high risk neighborhoods, linkages to Health Homes for the highest risk			In Process	Pass & Ongoing	N/A				
Enter Revie	wer Commen	t							
18. Adopt strategies from the Million Hearts Campaign.	3/31/2017	3/31/2017	Completed	Fail	0.00				



Care Compass Network - Project 3.b.i

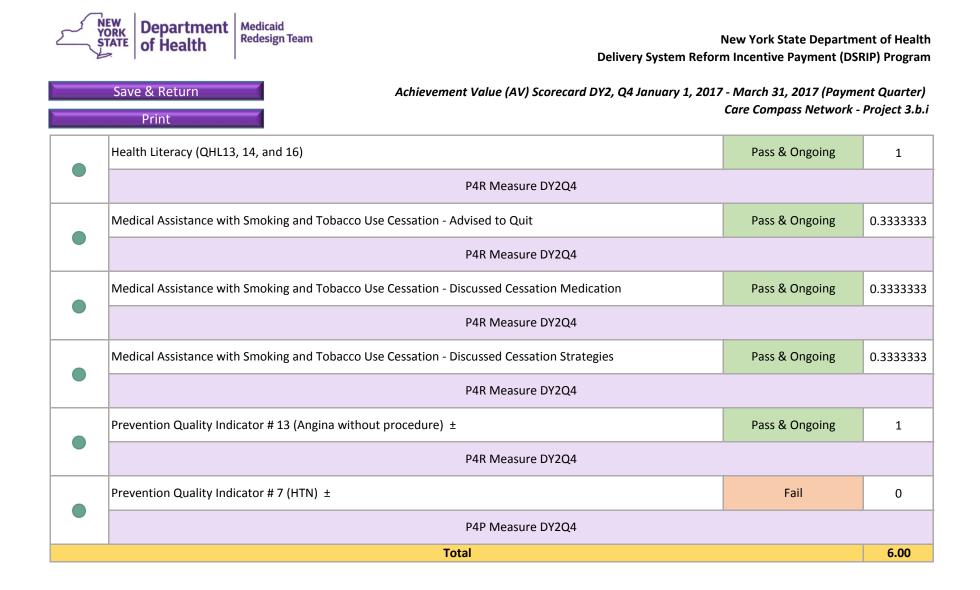
Enter Revie	ewer Commen	t					
19. Form agreements with the Medicaid Managed Care organizations serving the affected population to coordinate services under this project.			In Process	Pass & Ongoing	N/A		
Enter Reviewer Comment							
20. Engage a majority (at least 80%) of primary care providers in this project.	3/31/2017	3/31/2017	Completed	Fail	0.00		
Enter Reviewer Comment							
Total					0.80		

	Domain 3 Pay for Performance and Pay for Reporting		
AV Driving	Measure	Reviewer Status	AVs Awarded
	Aspirin Use	Pass & Ongoing	0.5
	P4R Measure DY2Q4		
	Discussion of Risks and Benefits of Aspirin Use	Pass & Ongoing	0.5
	P4R Measure DY2Q4		
	Controlling High Blood Pressure	Pass & Ongoing	1
	P4R Measure DY2Q4		
	Flu Shots for Adults Ages 18 – 64	Pass & Ongoing	1
	P4R Measure DY2Q4		

Save & Return

Print

Achievement Value (AV) Scorecard DY2, Q4 January 1, 2017 - March 31, 2017 (Payment Quarter)





Save & Return Print Achievement Value (AV) Scorecard DY2, Q4 January 1, 2017 - March 31, 2017 (Payment Quarter) Care Compass Network - Project 3.g.i

	Project Snapshot		Payment Snapshot						
Project Domain	Clinical Improvement Projects (Domain 3)	1	DY2 Q4 Payment Available	\$	1,136,026				
Project ID	3.g.i	1	DY2 Q4 Payment Earned	\$	1,136,026				
Project Title	Integration of palliative care into the PCMH model								

	3.g.i Scoresheet								
Domain	Component	Review Status	AVs Available	Net AVs Awarded	Percentage AV	Domain Funding % (DY2)	Domain Funding % (DY2, Q4)	Payment Available (\$)	Net Payment Earned (\$)
	Domain 1 Organizational	Complete	5.00	5.00	100%			681,615	681,615
Domain 1	Project Implementation Speed	Complete	1.00	1.00	100%	60%	30%		
	Patient Engagement Speed	Complete	1.00	1.00	100%				
	Domain 1 Subtotal		7.00	7.00	100%	60%	30%	681,615	681,615
Domain 3	Domain 3 Pay for Reporting (P4R)	Complete	1.00	1.00	100%	40.0%	35%	454.410	454,410
Domain 5	Domain 3 Pay for Performance (P4P)	N/A	N/A	N/A	N/A	40.0%	5570	454,410	454,410
	Domain 2 Subtotal			1.00	100%	40%	35%	454,410	454,410
	Total	Complete	8.00	8.00	100%	100%	65%	1,136,026	1,136,026

Total Project 3.g.i AVs Awarded: 8 out of 8

Domain 1 Project Milestones Project 3.g.i							
AV Driving	Project Requirement and Metric/Deliverable	Required Due Date	Committed Due Date	Milestone Status	Reviewer Status	AVs Awarded	
	Module 1 - Major risks to implementation and mitigation strategies	Ongoing	N/A	In Process	Pass & Ongoing	N/A	



NEW YORK STATE Department of Health Medicaid Redesign Team

> Achievement Value (AV) Scorecard DY2, Q4 January 1, 2017 - March 31, 2017 (Payment Quarter) Care Compass Network - Project 3.g.i

Enter Reviewer Comment							
Module 2 - Project Implementation Speed	3/17/2017	N/A	Completed	Pass & Ongoing	1.00		
Enter Reviewer Comment							
Module 3 - Patient Engagement Speed	Ongoing	N/A	In Process	Pass & Ongoing	1		
Enter Reviewer Comment							
Total							

	Domain 1 Project Prescribed Milestones Project 3.g.i						
AV Driving	Project Requirement and Metric/Deliverable	Required Due Date	Committed Due Date	Milestone Status	Reviewer Status	AVs Awarded	
	1. Integrate Palliative Care into appropriate participating PCPs that have, or will have, achieved NCQA PCMH and/or APCM certification.	3/31/2017	3/31/2017	Completed	Pass & Complete	0.17	
	2. Develop partnerships with community and provider resources including Hospice to bring the palliative care supports and services into	3/31/2017	3/31/2017	Completed	Pass & Complete	0.17	
	Develop and adopt clinical guidelines agreed to by all partners including services and eligibility.	3/31/2017	3/31/2017	Completed	Pass & Complete	0.17	
	4. Engage staff in trainings to increase role-appropriate competence in palliative care skills and protocols developed by the PPS.	3/31/2017	3/31/2017	Completed	Pass & Complete	0.17	

Save & Return Print



5.

New York State Department of Health Delivery System Reform Incentive Payment (DSRIP) Program

Save & Return	Achievement Value (AV) Scorecard DY2, Q4 January 1, 2017 - March 31, 2017 (Payment Quarter)							
Print					Care Compass Network -	Project 3.g.i		
5. Engage with Medicaid Ma	naged Care to address coverage of services.	3/31/2017	3/31/2017	Completed	Pass & Complete	0.17		
6. Use EHRs or other IT platf	orms to track all patients engaged in this							

	 Use EHRs or other IT platforms to track all patients engaged in this project. 		3/31/2017	Completed	Pass & Complete	0.17	
Total							

	Domain 3 Pay for Performance and Pay for Reporting Project 3.g.i (all Milestones are P4R in DY2)						
AV Driving	Measure	Reviewer Status	AVs Awarded				
	Proxy Palliative Care Measure	Pass & Ongoing	1				
	Total						



Save & Return Print Achievement Value (AV) Scorecard DY2, Q4 January 1, 2017 - March 31, 2017 (Payment Quarter) Care Compass Network - Project 4.a.iii

Project Snapshot				
Project Domain Domain 4: Population-wide Projects: New York's				
Project ID 4.a.iii				
Project Title	Strengthen Mental Health and Substance Abuse Infrastructure Across Systems			

Payment Snapsho	t	
DY2 Q4 Payment Available	\$	1,144,233
DY2 Q4 Payment Earned	\$	1,144,233

	4.a.iii Scoresheet								
Domain	Component	Review Status	AVs Available	Net AVs Awarded	Percentage AV	Domain Funding % (DY2)	Domain Funding % (DY2, Q4)	Payment Available (\$)	Net Payment Earned (\$)
	Domain 1 Organizational	Complete	5.00	5.00	100%				686,540
Domain 1	Project Implementation Speed	N/A	0.00	0.00	0%	60%	30%	686,540	
	Patient Engagement Speed	N/A	0.00	0.00	0%				
	Domain 1 Subtotal			5.00	100%	60%	30%	686,540	686,540
Domain 4	Domain 4 Pay for Reporting (P4R)	Complete	11.00	11.00	100%	40%	20%	457,693	457,693
Domain 4	Domain 4 Pay for Performance (P4P) N/A		N/A	N/A	N/A	0%	0%	-	-
	Domain 4 Subtotal			11.00	100%	40%	20%	457,693	457,693
	Total	Complete	16.00	16.00	100%	100%	50%	1,144,233	1,144,233

Total Project 4.a.iii AVs Awarded: 16 out of 16

	Domain 4 Pay for Performance and Pay for Reporting Project 4.a.iii (all Milestones are P4R in DY2)					
AV Driving	Measure	Reviewer Status	AVs Awarded			
	Age-adjusted preventable hospitalizations rate per 10,000 - Aged 18+ years – Ratio of Hispanics to White non- Hispanics	Pass & Ongoing	1			



Care Compass Network - Project 4.a.iii Print Enter Reviewer Comment Pass & Ongoing Age-adjusted suicide death rate per 100,000 1 Enter Reviewer Comment Percentage of adults with health insurance - Aged 18- 64 years Pass & Ongoing 1 Enter Reviewer Comment Percentage of premature death (before age 65 years) Pass & Ongoing 1 Enter Reviewer Comment Percentage of premature death (before age 65 years) – Ratio of Black non-Hispanics to White non-Hispanics Pass & Ongoing 1 Enter Reviewer Comment Percentage of premature death (before age 65 years) – Ratio of Hispanics to White non-Hispanics Pass & Ongoing 1 Enter Reviewer Comment Age-adjusted percentage of adult binge drinking during the past month Pass & Ongoing 1 Enter Reviewer Comment Age-adjusted percentage of adults who have a regular health care provider - Aged 18+ years Pass & Ongoing 1 Enter Reviewer Comment

Save & Return

Achievement Value (AV) Scorecard DY2, Q4 January 1, 2017 - March 31, 2017 (Payment Quarter)



	Save & Return Achievement Value (AV) Scorecard DY2, Q4 January 1, 2017 - March 31, 2017 (Payment Quarte Care Compass Network - Project 4.a.					
	Print		Care Compass Network - P	roject 4.a.ii		
	Age-adjusted percentage of a	adults with poor mental health for 14 or more days in the last month	Pass & Ongoing	1		
	Enter Reviewer Comment					
	Age-adjusted preventable ho	ospitalizations rate per 10,000 - Aged 18+ years	Pass & Ongoing	1		
		Enter Reviewer Comment				
•	Age-adjusted preventable ho White non-Hispanics	ospitalizations rate per 10,000 - Aged 18+ years – Ratio of Black non-Hispanics to	Pass & Ongoing	1		
	Enter Reviewer Comment					
	Total 11.00					



Save & Return Print Achievement Value (AV) Scorecard DY2, Q4 January 1, 2017 - March 31, 2017 (Payment Quarter) Care Compass Network - Project 4.b.ii

	Project Snapshot					
Project Domain	Domain 4: Population-wide Projects: New York's					
Project ID	4.b.ii					
	Increase Access to High Quality Chronic Disease					
Project Title	Preventive Care and Management in Both Clinical					
	and Community Settings					

Payment	Snapshot	
DY2 Q4 Payment Available	\$	953,334
DY2 Q4 Payment Earned	\$	953,334

	4.b.ii Scoresheet									
Domain	Component	Review Status	AVs Available	Net AVs Awarded	Percentage AV	Domain Funding % (DY2)	Domain Funding % (DY2, Q4)	Payment Available (\$)	Net Payment Earned (\$)	
	Domain 1 Organizational	Complete	5.00	5.00	100%					
Domain 1	Project Implementation Speed	N/A	0.00	0.00	0%	60% 30%		572,000	572,000	
	Patient Engagement Speed	N/A	0.00	0.00	0%					
	Domain 1 Subtotal			5.00	100%	60%	30%	572,000	572,000	
Domain 4	Domain 4 Pay for Reporting (P4R)	Complete	16.00	16.00	100%	40%	20%	381,334	381,334	
Domain 4	Domain 4 Pay for Performance (P4P) N/A		N/A	N/A	N/A	0%	0%	-	-	
	Domain 4 Subtotal			16.00	100%	40%	20%	381,334	381,334	
Total Complete			21.00	21.00	100%	100%	50%	953,334	953,334	

Total Project 4.b.ii AVs Awarded: 21 out of 21

Domain 4 Pay for Performance and Pay for Reporting				
AV Driving	Measure	Reviewer Status	AVs Awarded	
	Age-adjusted preventable hospitalizations rate per 10,000 - Aged 18+ years – Ratio of Hispanics to White non- Hispanics	Pass & Ongoing	1	



Save & Return
Print

Achievement Value (AV) Scorecard DY2, Q4 January 1, 2017 - March 31, 2017 (Payment Quarter) Care Compass Network - Project 4.b.ii

	Enter Reviewer Comment		
•	Asthma emergency department visit rate per 10,000	Pass & Ongoing	1
	Enter Reviewer Comment		
	Asthma emergency department visit rate per 10,000 - Aged 0-4 years	Pass & Ongoing	1
	Enter Reviewer Comment		
	Percentage of adults who are obese	Pass & Ongoing	1
	Enter Reviewer Comment		
	Percentage of adults who receive a colorectal cancer screening based on the most recent guidelines - Aged 50- 75 years	Pass & Ongoing	1
	Enter Reviewer Comment		
	Percentage of adults with health insurance - Aged 18- 64 years	Pass & Ongoing	1
	Enter Reviewer Comment		
	Percentage of children and adolescents who are obese	Pass & Ongoing	1
	Enter Reviewer Comment		
	Percentage of premature death (before age 65 years)	Pass & Ongoing	1
	Enter Reviewer Comment		



Save	&	Return	
	Pri	int	

Achievement Value (AV) Scorecard DY2, Q4 January 1, 2017 - March 31, 2017 (Payment Quarter) Care Compass Network - Project 4.b.ii

	Percentage of premature death (before age 65 years) – Ratio of Black non-Hispanics to White non-Hispanics	Pass & Ongoing	1
	Enter Reviewer Comment		
	Percentage of premature death (before age 65 years) – Ratio of Hispanics to White non-Hispanics	Pass & Ongoing	1
	Enter Reviewer Comment		
	Age-adjusted heart attack hospitalization rate per 10,000	Pass & Ongoing	1
	Enter Reviewer Comment		
	Rate of hospitalizations for short-term complications of diabetes per 10,000 – Aged 18+ years	Pass & Ongoing	1
	Enter Reviewer Comment		
	Rate of hospitalizations for short-term complications of diabetes per 10,000 - Aged 6- 17 years	Pass & Ongoing	1
	Enter Reviewer Comment		
	Age-adjusted percentage of adults who have a regular health care provider - Aged 18+ years	Pass & Ongoing	1
	Enter Reviewer Comment		
	Age-adjusted preventable hospitalizations rate per 10,000 - Aged 18+ years	Pass & Ongoing	1
	Enter Reviewer Comment		
	Age-adjusted preventable hospitalizations rate per 10,000 - Aged 18+ years – Ratio of Black non-Hispanics to White non-Hispanics	Pass & Ongoing	1

NY S	Department CATE of Health	Medicaid Redesign Team	New York State Departme Delivery System Reform Incentive Payment (DSR	
	Save & Return		Achievement Value (AV) Scorecard DY2, Q4 January 1, 2017 - March 31, 2017 (Paymer	-
	Print		Care Compass Network - P	Project 4.b.ii
			Enter Reviewer Comment	
			Total	16.00