

## New York State Department of Health Delivery System Reform Incentive Payment (DSRIP) Program

**Print Summary** 

Print All

Achievement Value (AV) Scorecard
Millennium Collaborative Care


PPS Information							
Quarter	DY2, Q4 January 1, 2017 - March 31, 2017 (Payment Quarter)						
PPS	Millennium Collaborative Care						
PPS Number	48						

F	Achievement V	/alue (AV) Sco	recard Summa	ary			
Project Link (click on the purple link below to access		AV I	Data		Payme	ent Data	
each individual project report)	AVs Available	AVs Awarded	AV Adjustment	Net AVs Awarded	DY2 Q4 Payment Available	DY2 Q4 Payment Earned	
Domain I - Organizational (All Projects)	5.00	5.00	0.00	5.00	Organizational funds are embedde within each project's payment		
2.a.i	21.00	21.00	0.00	21.00	\$ 2,496,203	\$ 2,496,203	
2.b.iii	22.00	22.00	0.00	22.00	\$ 1,872,676	\$ 1,872,676	
2.b.vii	21.00	21.00	0.00	21.00	\$ 1,827,577	\$ 1,827,577	
2.b.viii	20.00	20.00	0.00	20.00	\$ 2,005,878	\$ 2,005,878	
2.d.i	11.00	11.00	0.00	11.00	\$ 1,834,318	\$ 1,834,318	
3.a.i	17.00	10.00	0.00	10.00	\$ 2,242,669	\$ 1,336,976	
3.a.ii	17.00	10.00	0.00	10.00	\$ 2,144,060	\$ 1,278,190	
3.b.i	14.00	14.00	0.00	14.00	\$ 1,707,594	\$ 1,707,594	
3.f.i	14.00	14.00	0.00	14.00	\$ 1,854,323	\$ 1,854,323	



## New York State Department of Health Delivery System Reform Incentive Payment (DSRIP) Program

Print Summary Print All					A		(AV) Scorecard aborative Care
4.a.i	16.00	16.00	0.00	16.00	\$	891,501	\$ 891,501
4.d.i	32.00	32.00	0.00	32.00	\$	1,069,801	\$ 1,069,801
AV Adjustments (Column F)							
Total	205.00	191.00	0.00	191.00	\$	19,946,602	\$ 18,175,038





Print

Achievement Value (AV) Scorecard DY2, Q4 January 1, 2017 - March 31, 2017 (Payment Millennium Collaborative Care - Domain 1 Organizational AVs

	Domain I Organizational Scoresheet										
Domain I Organizational	Review Status	AVs Available	AVs Awarded	Adjustments	Net AVs	AV					
Workforce Strategy	Complete	1.00	1.00	0.00	1.00	100%					
Section 01 - Budget	Complete	1.00	1.00	0.00	1.00	100%					
Section 02 - Governance	Complete	1.00	1.00	0.00	1.00	100%					
Section 03 - Financial Sustainability	Complete	1.00	1.00	0.00	1.00	100%					
Section 04 - Cultural Competency & Health Literacy	Complete	1.00	1.00	0.00	1.00	100%					
Section 05 - IT Systems and Processes	Complete	N/A	N/A	N/A	N/A	N/A					
Section 06 - Performance Reporting	Complete	N/A	N/A	N/A	N/A	N/A					
Section 07 - Practitioner Engagement	Complete	N/A	N/A	N/A	N/A	N/A					
Section 08 - Population Health Management	Complete	N/A	N/A	N/A	N/A	N/A					
Section 09 - Clinical Integration	Complete	N/A	N/A	N/A	N/A	N/A					
Section 10 - General Project Reporting	Complete	N/A	N/A	N/A	N/A	N/A					
Total	Complete	5.00	5.00	0.00	5.00	100%					

Net Organizational AVs Awarded: 5 out of 5

#### Hide Reviewer Comments

	Workforce Strategy										
Process Measure	AV Driving	Milestone	Required Due Date	Committed Due Date	Milestone Status	Reviewer Status	AV Awarde				
	•										
Workforce Strategy Budget Updates	•	Workforce Strategy Spending (Baseline)	Ongoing	N/A	Completed	Pass & Complete					



Print

	Define target workforce state (in line with DSRIP program's goals)	6/30/2016	N/A	Completed	Pass & Complete			
Additional Workforce Strategy	Create a workforce transition roadmap for achieving defined target workforce	9/30/2016	N/A	Completed	Pass & Complete			
	Perform detailed gap analysis between current state assessment of workforce	9/30/2016	N/A	Completed	Pass & Complete			
	and projected future state		.,,		, , , , , , , , , , , , , , , , , , , ,			
Budget Updates								
(non AV-	4. Produce a compensation and benefit analysis, covering impacts on both							
driving)	retrained and redeployed staff, as well as new hires, particularly focusing on full and	6/30/2016	N/A	Completed	Pass & Complete			
	partial placements							
	5. Develop training strategy	9/30/2016	N/A	Completed	Pass & Complete			
	Major Risks to Implementation & Risk Mitigation Strategies	N/A	N/A	In Process	Pass & Ongoing			
	<u> </u>							

## New York State Department of Health Delivery System Reform Incentive Payment (DSRIP) Program

#### Save & Return

_						
•	Major Dependencies on Organizational Workstreams	N/A	N/A	In Process	Pass & Ongoing	
•	Roles and Responsibilities	N/A	N/A	In Process	Pass & Ongoing	
•	Key Stakeholders	N/A	N/A	In Process	Pass & Ongoing	N/A
•	IT Expectations	N/A	N/A	In Process	Pass & Ongoing	
	Progress Reporting	N/A	N/A	In Process	Pass & Ongoing	
			-			1
	•	Workstreams  Roles and Responsibilities  Key Stakeholders  IT Expectations	Major Dependencies on Organizational N/A  Workstreams  Roles and Responsibilities  N/A  Key Stakeholders  N/A  IT Expectations  N/A  Progress Reporting  N/A	Major Dependencies on Organizational N/A N/A  Roles and Responsibilities N/A N/A  Key Stakeholders N/A N/A  IT Expectations N/A N/A	Major Dependencies on Organizational Workstreams  Roles and Responsibilities  N/A  N/A  In Process  Key Stakeholders  N/A  N/A  N/A  In Process  IT Expectations  N/A  N/A  N/A  In Process	Major Dependencies on Organizational N/A N/A In Process Pass & Ongoing  Roles and Responsibilities N/A N/A In Process Pass & Ongoing  Key Stakeholders N/A N/A In Process Pass & Ongoing  IT Expectations N/A N/A In Process Pass & Ongoing  Progress Reporting N/A N/A In Process Pass & Ongoing

	Section 01 - Budget										
Process Measure	AV Driving	Milestone	Required Due Date	Committed Due Date	Milestone Status	Reviewer Status	AV Awarded				
		Module 1.1 - PPS Budget Report (Baseline)	Ongoing	N/A	Completed	Pass & Complete					



	Print				Millennium Coll	aborative Care - Domain 1 Orgo	inizational AVs
		Module 1.2 - PPS Budget Report (Quarterly	Ongoing	N/A	In Process	Pass & Ongoing	
Quarterly Project							
Reports, Project		Module 1.3 - PPS Flow of Funds (Baseline)	Ongoing	N/A	Completed	Pass & Complete	1
Budget and Flow of							
Funds		Module 1.4 - PPS Flow of Funds (Quarterly)	Ongoing	N/A	In Process	Pass & Ongoing	
		Quarterly Progress Reports	N/A	N/A	In Process	Pass & Ongoing	
			Total				1

			Section 02 - Go	overnance			
Process Measure	AV Driving	Milestone	Required Due Date	Committed Due Date	Milestone Status	Reviewer Status	AV Awarded
		1. Finalize governance structure and subcommittee structure	9/30/2015	N/A	Completed	Pass & Complete	
		2. Establish a clinical governance					
Governance		structure, including clinical quality	12/31/2015	N/A	Completed	Pass & Complete	
Structure		committees for each DSRIP project					



Print

Updates						
		Finalize bylaws and policies or     Committee Guidelines where applicable	9/30/2015	N/A	Completed	Pass & Complete
Governance Process		Establish governance structure reporting and monitoring processes	12/31/2015	N/A	Completed	Pass & Complete
Update						
	•	5. Finalize community engagement plan, including communications with the public and non-provider organizations (e.g. schools, churches, homeless services,	N/A	N/A	Completed	Pass & Complete
		6. Finalize partnership agreements or contracts with CBOs	N/A	N/A	Completed	Pass & Complete
Additional -						
Governance Milestones (non AV- driving)	•	7. Finalize agency coordination plan aimed at engaging appropriate public sector agencies at state and local levels (e.g. local departments of health and	N/A	N/A	Completed	Pass & Complete
uriving)						
		8. Finalize workforce communication and engagement plan	N/A	N/A	Completed	Pass & Complete



Print

	9. Inclusion of CBOs in PPS Implementation	N/A	N/A	Completed	Pass & Complete	
	Major Risks to Implementation & Risk Mitigation Strategies	N/A	N/A	In Process	Pass & Ongoing	
	Major Dependencies on Organizational Workstreams	N/A	N/A	In Process	Pass & Ongoing	
						N/A
	Roles and Responsibilities	N/A	N/A	In Process	Pass & Ongoing	
Additional Governance -						
opic Areas	Key Stakeholders	N/A	N/A	In Process	Pass & Ongoing	IN/A
	IT Expectations	N/A	N/A	In Process	Pass & Ongoing	
	Progress Reporting	N/A	N/A	In Process	Pass & Ongoing	
		Total				1



Print

Process Measure	AV Driving	Milestone	Required Due Date	Committed Due Date	Milestone Status	Reviewer Status	AV Awarded
		1. Finalize PPS finance structure, including reporting structure	12/31/2015	N/A	Completed	Pass & Complete	
	•	2. Perform network financial health current state assessment and develop financial sustainability strategy to address key issues.	3/31/2016	N/A	Completed	Pass & Complete	
Financial							
Stability Update		3. Finalize Compliance Plan consistent with New York State Social Services Law 363-d	12/31/2015	N/A	Completed	Pass & Complete	1
		4. Develop a Value Based Needs Assessment "VNA"	3/31/2017	N/A	Completed	Pass & Complete	
		Major Risks to Implementation & Risk Mitigation Strategies	N/A	N/A	In Process	Pass & Ongoing	
		Major Dependencies on Organizational Workstreams	N/A	N/A	In Process	Pass & Ongoing	



	Print						
		Roles and Responsibilities	N/A	N/A	In Process	Pass & Ongoing	
Additional Financial							N
Stability Topic Areas		Key Stakeholders	N/A	N/A	In Process	Pass & Ongoing	IN
		IT Expectations	N/A	N/A	In Process	Pass & Ongoing	
		Progress Reporting	N/A	N/A	In Process	Pass & Ongoing	
			Total				1

		Section 04	- Cultural Compe	tency & Health	Literacy		
Process Measure	AV Driving	Milestone	Required Due Date	Committed Due Date	Milestone Status	Reviewer Status	AV Awarded
		1. Finalize cultural competency / health literacy strategy.	12/31/2015	N/A	Completed	Pass & Complete	
Cultural Competency /Health Literacy		2. Develop a training strategy focused on addressing the drivers of health disparities (beyond the availability of language-appropriate material).	6/30/2016	N/A	Completed	Pass & Complete	1



	Prin	t		ı	Millennium Collo	aborative Care - Domain 1 Orga	inizational AV
		Major Risks to Implementation & Risk Mitigation Strategies	N/A	N/A	In Process	Pass & Ongoing	
		Major Dependencies on Organizational Workstreams	N/A	N/A	In Process	Pass & Ongoing	
Additional		Roles and Responsibilities	N/A	N/A	In Process	Pass & Ongoing	
Cultural Competency							N/A
/Health Literacy		Key Stakeholders	N/A	N/A	In Process	Pass & Ongoing	
Topic Areas							
		IT Expectations	N/A	N/A	In Process	Pass & Ongoing	
			I				
		Progress Reporting	N/A	N/A	In Process	Pass & Ongoing	
			Total				1

	Section 05 - IT Systems and Processes									
Process	AV	Milestone	Required Due	<b>Committed Due</b>	Milestone	Reviewer Status	AV Awarded			
Measure	Driving	willestoffe	Date	Date	Status	Reviewei Status	AV Awarueu			



Print

	•	1. Perform current state assessment of IT capabilities across network, identifying any critical gaps, including readiness for data sharing and the implementation of interoperable IT platform(s).	9/30/2016	N/A	Complete	Pass & Complete
		Develop an IT Change Management     Strategy.	12/31/2016	N/A	Complete	Pass & Complete
Systems d ocesses		3. Develop roadmap to achieving clinical data sharing and interoperable systems across PPS network	12/31/2016	N/A	Complete	Pass (with Exception) & Complete
		4. Develop a specific plan for engaging attributed members in Qualifying Entities	N/A	N/A	In Process	Pass & Ongoing
		5. Develop a data security and confidentiality plan.	N/A	N/A	In Process	Pass & Ongoing
		Major Risks to Implementation & Risk Mitigation Strategies	N/A	N/A	In Process	Pass & Ongoing
		Major Dependencies on Organizational Workstreams	N/A	N/A	In Process	Pass & Ongoing



	Print			1	viillennium Colic	iborative Care - Domain 1 Orga	nizationai A
Additional							
IT Systems		Roles and Responsibilities	N/A	N/A	In Process	Pass & Ongoing	N/A
Processes Topic Areas							N/A
Topic Areas		Key Stakeholders	N/A	N/A	In Process	Pass & Ongoing	
		Progress Reporting	N/A	N/A	In Process	Pass & Ongoing	
			Total				0

		Sec	ction 06 - Perform	nance Reporting			
Process Measure	AV Driving	Milestone	Required Due Date	Committed Due Date	Milestone Status	Reviewer Status	AV Awarded
		Establish reporting structure for PPS-wide performance reporting and communication.	N/A	N/A	In Process	Pass & Ongoing	N/A
Performanc e Reporting		2. Develop training program for organizations and individuals throughout the network, focused on clinical quality and performance reporting.	N/A	N/A	In Process	Pass & Ongoing	N/A



	Major Risks to Implementation & Risk Mitigation Strategies	N/A	N/A	In Process	Pass & Ongoing	
	Witigation Strategies	<u> </u>				
	Major Dependencies on Organizational Workstreams	N/A	N/A	In Process	Pass & Ongoing	
	Roles and Responsibilities	N/A	N/A	In Process	Pass & Ongoing	
dditional erformanc						N/A
Reporting opic Areas	Key Stakeholders	N/A	N/A	In Process	Pass & Ongoing	,
	IT Expectations	N/A	N/A	In Process	Pass & Ongoing	
	Progress Reporting	N/A	N/A	In Process	Pass & Ongoing	
		Total				0

Section 07 - Practitioner Engagement										
Process Measure	AV Driving	Milestone	Required Due Date	Committed Due Date	Milestone Status	Reviewer Status	AV Awarded			
		1. Develop Practitioners communication and engagement plan.	12/31/2016	N/A	Completed	Pass & Complete				



Print

Practitioner Engagement	•	2. Develop training / education plan targeting practioners and other professional groups, designed to educate them about the DSRIP program and your PPS-specific quality improvement agenda.	12/31/2016	N/A	Completed	Pass & Complete	N/A
		Major Risks to Implementation & Risk Mitigation Strategies	N/A	N/A	In Process	Pass & Ongoing	
-		<u> </u>					
		Major Dependencies on Organizational Workstreams	N/A	N/A	In Process	Pass & Ongoing	
		Roles and Responsibilities	N/A	N/A	In Process	Pass & Ongoing	
dditional ractitioner							,.
ngagement opic Areas		Key Stakeholders	N/A	N/A	In Process	Pass & Ongoing	N/A
		IT Expectations	N/A	N/A	In Process	Pass & Ongoing	
		Progress Reporting	N/A	N/A	In Process	Pass & Ongoing	

## New York State Department of Health Delivery System Reform Incentive Payment (DSRIP) Program

Save & Return

Print

Achievement Value (AV) Scorecard DY2, Q4 January 1, 2017 - March 31, 2017 (Payment Millennium Collaborative Care - Domain 1 Organizational AVs

Total 0

		Section	n 08 - Population I	Health Managen	nent				
Process Measure	AV Driving	Milestone	Required Due Date	Committed Due Date	Milestone Status	Reviewer Status	AV Awarded		
		Develop population health management roadmap.	N/A	N/A	In Process	Pass & Ongoing	N/A		
Population									
Health	:h	2. Finalize PPS-wide bed reduction plan.	N/A	N/A	In Process	Pass & Ongoing	N/A		
							14,71		
		Major Risks to Implementation & Risk Mitigation Strategies	N/A	N/A	In Process	Pass & Ongoing			
		Major Dependencies on Organizational Workstreams	N/A	N/A	In Process	Pass & Ongoing			
		Roles and Responsibilities	N/A	N/A	In Process	Pass & Ongoing			
Additional Population							N/A		
Health Topic Areas		Key Stakeholders	N/A	N/A	In Process	Pass & Ongoing	,//		



Print			1	Willennium Collo	iborative Care - Domain 1 Orgo
	IT Expectations	N/A	N/A	In Process	Pass & Ongoing
	Progress Reporting	N/A	N/A	In Process	Pass & Ongoing
•					
		Total			

		?	Section 09 - Clinic	al Integration			
Process Measure	AV Driving	Milestone	Required Due Date	Committed Due Date	Milestone Status	Reviewer Status	AV Awarded
		Perform a clinical integration 'needs assessment'.	N/A	N/A	In Process	Pass & Ongoing	N/A
Clinical Integration							N/A
		2. Develop a Clinical Integration strategy.	N/A	N/A	In Process	Pass & Ongoing	N/A
		Major Risks to Implementation & Risk Mitigation Strategies	N/A	N/A	In Process	Pass & Ongoing	
		Major Dependencies on Organizational Workstreams	N/A	N/A	In Process	Pass & Ongoing	
		Roles and Responsibilities	N/A	N/A	In Process	Pass & Ongoing	



## New York State Department of Health Delivery System Reform Incentive Payment (DSRIP) Program

### Save & Return

	Print				viinennium Cond	aborative care - Domain 1 Orga	inizationai AVS
Additional Clinical							N/A
Integration Topic Areas		Key Stakeholders	N/A	N/A	In Process	Pass & Ongoing	N/A
		IT Expectations	N/A	N/A	In Process	Pass & Ongoing	
		Progress Reporting	N/A	N/A	In Process	Pass & Ongoing	
			Total				0



New York State Department of Health Delivery System Reform Incentive Payment (DSRIP) Program

Save & Return

Achievement Value (AV) Scorecard DY2, Q4 January 1, 2017 - March 31, 2017 (Payment Quarter)

Millennium Collaborative Care AV Adjustments

Print

AV Adjustment Scoresheet								
	AVs Per	Total	Total AVs	Total AVs	Awarded	Adjusted	Net A	NVs Awarded
Adjustment	Projects Selected	Projects Available	Net	Percentage	Aujusteu AVs	Net	Dorsontoso AV	
		Selected	Available	Awarded	AV	AVS	Awarded	Percentage AV
Organizational Adjustments (applied to all projects)	5.00	11.00	55.00	55.00	100%	0.00	55.00	100%
Project Adjustments (applied to one project only)	Various	11.00	150.00	136.00	91%	0.00	136.00	91%
Total			205.00	191.00	93%	0.00	191.00	93%

Hic	de Reviewer Comments	Organizational	Project Adjustments				
	No AV Adjustments						
	Please note that there are no AV adjustments for Millennium Collaborative Care in DY2, Q1						



Print

Achievement Value (AV) Scorecard DY2, Q4 January 1, 2017 - March 31, 2017 (Payment Quarter)

Millennium Collaborative Care - Project 2.a.i

	Project Snapshot						
<b>Project Domain</b>	System Transformation Projects (Domain 2)						
Project ID 2.a.i							
	Create an Integrated Delivery System focused on						
<b>Project Title</b>	Evidence Based Medicine and Population Health						
	Management						

Payment Snapshot	
DY2 Q4 Payment Available	\$ 2,496,203
DY2 Q4 Payment Earned	\$ 2,496,203

			2.a.i Scores	heet					
Domain	Component	Review Status	AVs Available	Net AVs Awarded	Percentage AV	Domain Funding % (DY2)	Domain Funding % (DY2, Q4)	Payment Available (\$)	Net Payment Earned (\$)
	Domain 1 Organizational	Complete	5.00	5.00	100%	60%	30%		1,497,722
Domain 1	Project Implementation Speed	Complete	1.00	1.00	100%			1,497,722	
	Patient Engagement Speed	N/A	0.00	0.00	0%				
	Domain 1 Subtotal		6.00	6.00	100%	60%	30%	1,497,722	1,497,722
Domain 2	Domain 2 Pay for Reporting (P4R)	Complete	15.00	15.00	100%	40%	20%	998,481	998,481.37
Domain 2	Domain 2 Pay for Performance (P4P)	N/A	N/A	N/A	N/A	0%	0%	-	-
Domain 2 Subtotal			15.00	15.00	100%	40%	20%	998,481	998,481
	Total	Complete	21.00	21.00	100%	100%	50%	2,496,203	2,496,203

Total Project 2.a.i AVs Awarded: 21 out of 21

#### **Hide Reviewer Comments**

	Domain 1 Project Milestones - Project 2.a.i								
AV Driving	Project Requirement and Metric/Deliverable		Committed Due Date	Milestone Status	Reviewer Status	AVs Awarded			
	Module 1 - Major risks to implementation and mitigation strategies	Ongoing	N/A		Pass & Ongoing	N/A			
	Enter Reviewer Comment								



Achievement Value (AV) Scorecard DY2, Q4 January 1, 2017 - March 31, 2017 (Payment Quarter)

Millennium Collaborative Care - Project 2.a.i


Print

Module 2 - Project Implementation Speed

Ongoing N/A


	Module 2 - Project Implementation Speed	Ongoing	N/A	In Process	Pass & Ongoing	1.00
	Enter Revie	ewer Commen	nt			
Total					1.00	

	Domain 1 Project Prescribed N	lilestones - P	roject 2.a.i					
AV Driving	Project Requirement and Metric/Deliverable	Required Due Date	Committed Due Date	Milestone Status	Reviewer Status	AVs Awarded		
•	1. All PPS providers must be included in the Integrated Delivery System. The IDS should include all medical, behavioral, post-acute, long-term care, and community-based service providers within the PPS network; additionally, the IDS structure must include payers and social service organizations, as necessary to support its strategy.			In Process	Pass & Ongoing	N/A		
	Enter Revie	wer Commer	nt					
	2. Utilize partnering HH and ACO population health management systems and capabilities to implement the PPS' strategy towards evolving into an IDS.	3/31/2017	3/31/2017	In Process	Pass & Complete	0.33		
	Enter Revie	wer Commen	nt					
	3. Ensure patients receive appropriate health care and community support, including medical and behavioral health, post-acute care, long term care and public health services.	3/31/2017	3/31/2017	In Process	Pass & Complete	0.33		
	Enter Revie	Enter Reviewer Comment						
•	4. Ensure that all PPS safety net providers are actively sharing EHR systems with local health information exchange/RHIO/SHIN-NY and sharing health information among clinical partners, including directed exchange (secure messaging), alerts and patient record look up, by the end of Demonstration Year (DY) 3.			In Process	Pass & Ongoing	N/A		






	Enter Revie	wer Commen	t						
	5. Ensure that EHR systems used by participating safety net providers meet Meaningful Use and PCMH Level 3 standards and/or APCM by the end of Demonstration Year 3.			In Process	Pass & Ongoing	N/A			
	Enter Revie	wer Commer	t						
	6. Perform population health management by actively using EHRs and other IT platforms, including use of targeted patient registries, for all participating safety net providers.			In Process	Pass & Ongoing	N/A			
	Enter Revie	wer Commen	t						
•	7. Achieve 2014 Level 3 PCMH primary care certification and/or meet state-determined criteria for Advanced Primary Care Models for all participating PCPs, expand access to primary care providers, and meet EHR Meaningful Use standards by the end of DY 3.			In Process	Pass & Ongoing	N/A			
	Enter Revie	wer Commer	t						
	8. Contract with Medicaid Managed Care Organizations and other payers, as appropriate, as an integrated system and establish value-based payment arrangements.			In Process	Pass & Ongoing	N/A			
	Enter Revie	wer Commer	t						
	9. Establish monthly meetings with Medicaid MCOs to discuss utilization trends, performance issues, and payment reform.	3/31/2017	3/31/2017	In Process	Pass & Complete	0.33			
	Enter Reviewer Comment								
	10. Re-enforce the transition towards value-based payment reform by aligning provider compensation to patient outcomes.			In Process	Pass & Ongoing	N/A			
	Enter Revie	Enter Reviewer Comment							





	11. Engage patients in the integrated delivery system through outreach and navigation activities, leveraging community health workers, peers, and culturally competent community-based organizations, as		In Process	Pass & Ongoing	N/A	
	Enter Reviewer Comment					
Total					1.00	

Domain 2 Pay for Performance and Pay for Reporting - Project 2.a.i (all Milestones are P4R in DY2)							
AV Driving	Measure	Reviewer Status	AVs Awarded				
	Adult Access to Preventive or Ambulatory Care - 20 to 44 years	Pass & Ongoing	0.3333333				
	Enter Reviewer Comment						
	Adult Access to Preventive or Ambulatory Care - 45 to 64 years	Pass & Ongoing	0.3333333				
	Enter Reviewer Comment						
	Adult Access to Preventive or Ambulatory Care - 65 and older	Pass & Ongoing	0.3333333				
	Enter Reviewer Comment						
	CAHPS Measures - Care Coordination with provider up-to-date about care received from other providers	Pass & Ongoing	1				
	Enter Reviewer Comment						
	Children's Access to Primary Care- 12 to 24 months	Pass & Ongoing	0.25				
	Enter Reviewer Comment						





Children's Access to Primary Care- 25 months to 6 years	Pass & Ongoing	0.25
Enter Reviewer Comment		
Children's Access to Primary Care- 7 to 11 years	Pass & Ongoing	0.25
Enter Reviewer Comment		
Children's Access to Primary Care- 12 to 19 years	Pass & Ongoing	0.25
Enter Reviewer Comment		
Getting Timely Appointments, Care and information (Q6, 8, 10, and 12)	Pass & Ongoing	0.5
Enter Reviewer Comment		
Helpful, Courteous, and Respectful Office Staff (Q24 and 25)	Pass & Ongoing	0.5
Enter Reviewer Comment		
H-CAHPS – Care Transition Metrics	Pass & Ongoing	1
Enter Reviewer Comment		
Medicaid Spending on ER and Inpatient Services ±	Pass & Ongoing	1
Enter Reviewer Comment		
Medicaid spending on Primary Care and community based behavioral health care	Pass & Ongoing	1



Enter Reviewer Comment				
PDI 90– Composite of all measures +/-	Pass & Ongoing	1		
Enter Reviewer Comment				
Percent of eligible providers with participating agreements with RHIOs, meeting Meaningful Use criteria and able to participate in bidirectional exchange	Pass & Ongoing	1		
Enter Reviewer Comment				
Percent of PCP meeting PCMH (NCQA) or Advance Primary Care (SHIP) standards	Pass & Ongoing	1		
Enter Reviewer Comment				
Percent of total Medicaid provider reimbursement received through sub-capitation or other forms of non-FFS reimbursement	Pass & Ongoing	1		
Enter Reviewer Comment				
Potentially Avoidable Emergency Room Visits	Pass & Ongoing	1		
Enter Reviewer Comment				
Potentially Avoidable Readmissions	Pass & Ongoing	1		
Enter Reviewer Comment				
PQI 90 – Composite of all measures +/-	Pass & Ongoing	1		
Enter Reviewer Comment				



## New York State Department of Health Delivery System Reform Incentive Payment (DSRIP) Program

#### Save & Return

Achievement Value (AV) Scorecard DY2, Q4 January 1, 2017 - March 31, 2017 (Payment Quarter)

Millennium Collaborative Care - Project 2.a.i

#### Print

	Primary Care - Length of Relationship - Q3	Pass & Ongoing	0.5	
	Enter Reviewer Comment			
•	Primary Care - Usual Source of Care - Q2	Pass & Ongoing	0.5	
	Enter Reviewer Comment			
	Total		15.00	



Print

Achievement Value (AV) Scorecard DY2, Q4 January 1, 2017 - March 31, 2017 (Payment Quarter)

Millennium Collaborative Care - Project 2.b.iii

	Project Snapshot					
<b>Project Domain</b>	System Transformation Projects					
Project ID	2.b.iii					
Project Title	ED care triage for at-risk populations					

Payment Snapshot	
DY2 Q4 Payment Available	\$ 1,872,676
DY2 Q4 Payment Earned	\$ 1,872,676

	2.b.iii Scoresheet																				
Domain	Component	Review Status	AVs Available	Net AVs Awarded	Percentage AV	Domain Funding % (DY2)	Domain Funding % (DY2, Q4)	Payment Available (\$)	Net Payment Earned (\$)												
	Domain 1 Organizational	Complete	5.00	5.00	100%	60%	60%														
Domain 1	Project Implementation Speed	Complete	1.00	1.00	100%			30%	1,123,606	1,123,606											
	Patient Engagement Speed	Complete	1.00	1.00	100%																
	Domain 1 Subtotal		7.00	7.00	100%	60%	30%	1,123,606	1,123,606												
Domain 2	Domain 2 Pay for Reporting (P4R)	Complete	15.00	15.00	100%	40%	20%	749,070	749,070.40												
Domain 2	Domain 2 Pay for Performance (P4P)	N/A	N/A	N/A	N/A	0%	0%	-	-												
Domain 2 Subtotal			15.00	15.00	100%	40%	20%	749,070	749,070												
	Total	Complete	22.00	22.00	100%	100%	50%	1,872,676	1,872,676												

Total Project 2.b.iii AVs Awarded: 22 out of 22

#### **Hide Reviewer Comments**

	Domain 1 Project Milestones - Project 2.b.iii							
AV Dr	riving	Project Requirement and Metric/Deliverable	Required Due Date	Committed Due Date	Milestone Status	Reviewer Status	AVs Awarded	
		Module 1 - Major risks to implementation and mitigation strategies	Ongoing	N/A	In Process	Pass & Ongoing	N/A	



Print							
	Enter Reviewer Comment						
	Module 2 - Project Implementation Speed	Ongoing	N/A	In Process	Pass & Ongoing	1.00	
	Enter Reviewer Comment						
	Module 3 - Patient Engagement Speed	Ongoing	N/A	In Process	Pass & Ongoing	1	
	Enter Reviewer Comment						
	Total						

	Domain 1 Project Prescribed Milestones - Project 2.b.iii								
AV Driving	Project Requirement and Metric/Deliverable	Required Due Date	Committed Due Date	Milestone Status	Reviewer Status	AVs Awarded			
	Establish ED care triage program for at-risk populations			In Process	Pass & Ongoing	N/A			
	Enter Reviewer Comment								
•	<ol> <li>Participating EDs will establish partnerships to community primary care providers with an emphasis on those that are PCMHs and have open access scheduling.</li> <li>Achieve NCQA 2014 Level 3 Medical Home standards or NYS Advanced Primary Care Model standards by the end of DSRIP Year 3.</li> <li>Develop process and procedures to establish connectivity between the emergency department and community primary care providers.</li> </ol>			In Process	Pass & Ongoing	N/A			
	Enter Reviewer Comment								



Print			Millenni	ium Collaborative Care - P	roject 2.b.iii	
3. For patients presenting with minor illnesses who do not have a						
primary care provider:						
a. Patient navigators will assist the presenting patient to receive an						
immediate appointment with a primary care provider, after required						
medical screening examination, to validate a non-emergency need.			In Process	Pass & Ongoing	N/A	
b. Patient navigator will assist the patient with identifying and accessing						
needed community support resources.						
c. Patient navigator will assist the member in receiving a timely						
appointment with that provider's office (for patients with a primary care						
Enter Reviewer Comment						
4. Established protocols allowing ED and first responders - under						
supervision of the ED practitioners - to transport patients with non-acute	2/24/2047	2/24/2047		Pass (with Exception) &	0.50	
disorders to alternate care sites including the PCMH to receive more	3/31/2017 3/31/3	3/31/2017	Completed	Complete	0.50	
appropriate level of care. (This requirement is optional.)						
Enter Reviewer Comment						
5. Use EHRs and other technical platforms to track all patients engaged	3/31/2017	3/31/2017	Completed	Pass & Complete	0.50	
in the project.	3/31/2017	3/31/2017	Completed	1 uss & complete	0.50	
Enter Reviewer Comment						
Total					1.00	

Domain 2 Pay for Performance and Pay for Reporting - Project 2.b.iii (all Milestones are P4R in DY2)						
AV Driving	Measure	Reviewer Status	AVs Awarded			
	Adult Access to Preventive or Ambulatory Care - 20 to 44 years	Pass & Ongoing	0.3333333			
	Enter Reviewer Comment					



Print

Adult Access to Preventive or Ambulatory Care - 45 to 64 years	Pass & Ongoing	0.3333333
Enter Reviewer Comment		
Adult Access to Preventive or Ambulatory Care - 65 and older	Pass & Ongoing	0.3333333
Enter Reviewer Comment		
CAHPS Measures - Care Coordination with provider up-to-date about care received from other providers	Pass & Ongoing	1
Enter Reviewer Comment		
Children's Access to Primary Care- 12 to 19 years	Pass & Ongoing	0.25
Enter Reviewer Comment		
Children's Access to Primary Care- 12 to 24 months	Pass & Ongoing	0.25
Enter Reviewer Comment		
Children's Access to Primary Care- 25 months to 6 years	Pass & Ongoing	0.25
Enter Reviewer Comment		
Children's Access to Primary Care- 7 to 11 years	Pass & Ongoing	0.25
Enter Reviewer Comment		
Getting Timely Appointments, Care and information (Q6, 8, 10, and 12)	Pass & Ongoing	0.5



Print	ium Collaborative Care - P	roject 2.b.iii
Enter Reviewer Comment		
Helpful, Courteous, and Respectful Office Staff (Q24 and 25)	Pass & Ongoing	0.5
Enter Reviewer Comment		
H-CAHPS – Care Transition Metrics	Pass & Ongoing	1
Enter Reviewer Comment		
Medicaid Spending on ER and Inpatient Services ±	Pass & Ongoing	1
Enter Reviewer Comment		
Medicaid spending on Primary Care and community based behavioral health care	Pass & Ongoing	1
Enter Reviewer Comment		
PDI 90– Composite of all measures +/-	Pass & Ongoing	1
Enter Reviewer Comment		
Percent of eligible providers with participating agreements with RHIOs, meeting Meaningful Use criteria and able to participate in bidirectional exchange	Pass & Ongoing	1
Enter Reviewer Comment		
Percent of PCP meeting PCMH (NCQA) or Advance Primary Care (SHIP) standards	Pass & Ongoing	1
Enter Reviewer Comment		



Print

Percent of total Medicaid provider reimbursement received through sub-capitation or other forms of non-FFS reimbursement	Pass & Ongoing	1
Enter Reviewer Comment		
Potentially Avoidable Emergency Room Visits	Pass & Ongoing	1
Enter Reviewer Comment		
Potentially Avoidable Readmissions	Pass & Ongoing	1
Enter Reviewer Comment		
PQI 90 – Composite of all measures +/-	Pass & Ongoing	1
Enter Reviewer Comment		
Primary Care - Length of Relationship - Q3	Pass & Ongoing	0.5
Enter Reviewer Comment		
Primary Care - Usual Source of Care - Q2	Pass & Ongoing	0.5
Enter Reviewer Comment		
Total		15.00



Print

Achievement Value (AV) Scorecard DY2, Q4 January 1, 2017 - March 31, 2017 (Payment Quarter)

Millennium Collaborative Care - Project 2.b.vii

Project Snapshot					
Project Domain   System Transformation Projects (Domain 2)					
Project ID 2.b.vii					
Project Title	Implementing the INTERACT project (inpatient transfer avoidance program for SNF)				

Payment Snapshot	
DY2 Q4 Payment Available	\$ 1,827,577
DY2 Q4 Payment Earned	\$ 1,827,577

	2.b.vii Scoresheet													
Domain	Component	Review Status	AVs Available	Net AVs Awarded	Percentage AV	Domain Funding % (DY2)	Domain Funding % (DY2, Q4)	Payment Available (\$)	Net Payment Earned (\$)					
	Domain 1 Organizational	Complete	5.00	5.00	100%	60%								
Domain 1	Project Implementation Speed	Complete	0.00	0.00	0%		30%	1,096,546	1,096,546					
	Patient Engagement Speed	Complete	1.00	1.00	100%									
	Domain 1 Subtotal		6.00	6.00	100%	60%	30%	1,096,546	1,096,546					
Domain 2	Domain 2 Pay for Reporting (P4R)	Complete	15.00	15.00	100%	40%	20%	731,031	731,031					
Domain 2	Domain 2 Pay for Performance (P4P)	N/A	N/A	N/A	N/A	0%	0%	-	-					
Domain 2 Subtotal			15.00	15.00	100%	40%	20%	731,031	731,031					
	Total	Complete	21.00	21.00	100%	100%	50%	1,827,577	1,827,577					

Total Project 2.b.vii AVs Awarded: 21 out of 21

#### **Hide Reviewer Comments**

	Domain 1 Project Milestones - Project 2.b.vii						
A	V Driving	Project Requirement and Metric/Deliverable	Required Due Date	Committed Due Date	Milestone Status	Reviewer Status	AVs Awarded
		Module 1 - Major risks to implementation and mitigation strategies	Ongoing	N/A	In Process	Pass & Ongoing	N/A



Print					
Enter Reviewer Comment					
Module 2 - Project Implementation Speed	9/30/2016	9/30/2016	Completed	Pass & Ongoing	N/A
Enter Revie	ewer Commen	t			
Module 3 - Patient Engagement Speed	Ongoing	N/A	In Process	Pass & Ongoing	1
Enter Reviewer Comment					
Total					1.00

	Domain 1 Project Prescribed M	ilestones - Pr	oject 2.b.vii				
AV Driving	Project Requirement and Metric/Deliverable	Required Due Date	Committed Due Date	Milestone Status	Reviewer Status	AVs Awarded	
	1. Implement INTERACT at each participating SNF, demonstrated by active use of the INTERACT 3.0 toolkit and other resources available at http://interact2.net.	9/30/2016	9/30/2016	Completed	N/A	N/A	
	Enter Reviewer Comment						
	2. Identify a facility champion who will engage other staff and serve as a coach and leader of INTERACT program.	9/30/2016	9/30/2016	Completed	N/A	N/A	
	Enter Reviewer Comment						
	3. Implement care pathways and other clinical tools for monitoring chronically ill patients, with the goal of early identification of potential instability and intervention to avoid hospital transfer.	9/30/2016	9/30/2016	Completed	N/A	N/A	
	Enter Reviewer Comment						
	4. Educate all staff on care pathways and INTERACT principles.	9/30/2016	9/30/2016	Completed	N/A	N/A	



Achievement Value (AV) Scorecard DY2, Q4 January 1, 2017 - March 31, 2017 (Payment Quarter)

Millennium Collaborative Care - Project 2.b.vii

Print						
Enter Revie	wer Commen	nt				
5. Implement Advance Care Planning tools to assist residents and families in expressing and documenting their wishes for near end of life and end of life care.	9/30/2016	9/30/2016	Completed	N/A	N/A	
Enter Revie	wer Commen	rt				
6. Create coaching program to facilitate and support implementation.	9/30/2016	9/30/2016	Completed	N/A	N/A	
Enter Revie	wer Commen	t				
7. Educate patient and family/caretakers, to facilitate participation in planning of care.	9/30/2016	9/30/2016	Completed	N/A	N/A	
Enter Reviewer Comment						
8. Establish enhanced communication with acute care hospitals, preferably with EHR and HIE connectivity.	9/30/2016	9/30/2016	Completed	N/A	N/A	
Enter Reviewer Comment						
9. Measure outcomes (including quality assessment/root cause analysis of transfer) in order to identify additional interventions.	9/30/2016	9/30/2016	Completed	N/A	N/A	
Enter Reviewer Comment						
10. Use EHRs and other technical platforms to track all patients engaged in the project.	9/30/2016	9/30/2016	Completed	N/A	N/A	
Enter Reviewer Comment						
Total					0.00	

#### **Domain 2 Pay for Performance and Pay for Reporting**



Print

AV Driving	Measure	Reviewer Status	AVs Awarded
	Adult Access to Preventive or Ambulatory Care - 20 to 44 years	Pass & Ongoing	0.3333333
	Enter Reviewer Comment		
	Adult Access to Preventive or Ambulatory Care - 45 to 64 years	Pass & Ongoing	0.3333333
	Enter Reviewer Comment		
	Adult Access to Preventive or Ambulatory Care - 65 and older	Pass & Ongoing	0.3333333
	Enter Reviewer Comment		
	CAHPS Measures - Care Coordination with provider up-to-date about care received from other providers	Pass & Ongoing	1
	Enter Reviewer Comment		
	Children's Access to Primary Care- 12 to 19 years	Pass & Ongoing	0.25
	Enter Reviewer Comment		
	Children's Access to Primary Care- 12 to 24 months	Pass & Ongoing	0.25
	Enter Reviewer Comment		
	Children's Access to Primary Care- 25 months to 6 years	Pass & Ongoing	0.25
	Enter Reviewer Comment		



Print

Children's Access to Primary Care- 7 to 11 years	Pass & Ongoing	0.25
Enter Reviewer Comment		
Getting Timely Appointments, Care and information (Q6, 8, 10, and 12)	Pass & Ongoing	0.5
Enter Reviewer Comment		
Helpful, Courteous, and Respectful Office Staff (Q24 and 25)	Pass & Ongoing	0.5
Enter Reviewer Comment		
H-CAHPS – Care Transition Metrics	Pass & Ongoing	1
Enter Reviewer Comment		
Medicaid Spending on ER and Inpatient Services ±	Pass & Ongoing	1
Enter Reviewer Comment		
Medicaid spending on Primary Care and community based behavioral health care	Pass & Ongoing	1
Enter Reviewer Comment		
PDI 90– Composite of all measures +/-	Pass & Ongoing	1
Enter Reviewer Comment		
Percent of eligible providers with participating agreements with RHIOs, meeting Meaningful Use criteria and able to participate in bidirectional exchange	Pass & Ongoing	1



Print		•
Enter Reviewer Comment		
Percent of PCP meeting PCMH (NCQA) or Advance Primary Care (SHIP) standards	Pass & Ongoing	1
Enter Reviewer Comment		
Percent of total Medicaid provider reimbursement received through sub-capitation or other forms of non-FFS reimbursement	Pass & Ongoing	1
Enter Reviewer Comment		
Potentially Avoidable Emergency Room Visits	Pass & Ongoing	1
Enter Reviewer Comment		
Potentially Avoidable Readmissions	Pass & Ongoing	1
Enter Reviewer Comment		
PQI 90 – Composite of all measures +/-	Pass & Ongoing	1
Enter Reviewer Comment		
Primary Care - Length of Relationship - Q3	Pass & Ongoing	0.5
Enter Reviewer Comment		
Primary Care - Usual Source of Care - Q2	Pass & Ongoing	0.5
Enter Reviewer Comment		
Total		15.00



Print

Achievement Value (AV) Scorecard DY2, Q4 January 1, 2017 - March 31, 2017 (Payment Quarter)

Millennium Collaborative Care - Project 2.b.viii

Project Snapshot					
<b>Project Domain</b>	System Transformation Projects (Domain 2)				
Project ID	2.b.viii				
Project Title	Hospital-Home Care Collaboration Solutions				

Payment Snapshot	
DY2 Q4 Payment Available	\$ 2,005,878
DY2 Q4 Payment Earned	\$ 2,005,878

		2.b.viii Score	sheet									
Domain	Component	Review Status	AVs Available	Net AVs Awarded	Percentage AV	Domain Funding % (DY2)	Domain Funding % (DY2, Q1)	Payment Available (\$)	Net Payment Earned (\$)			
	Domain 1 Organizational	Complete	5.00	5.00	100%	60%						
Domain 1	Project Implementation Speed	Complete	0.00	0.00	0%		30%	1,203,527	1,203,527			
	Patient Engagement Speed	Complete	1.00	1.00	100%							
	Domain 1 Subtotal		6.00	6.00	100%	60%	30%	1,203,527	1,203,527			
Domain 2	Domain 2 Pay for Reporting (P4R)	Complete	14.00	14.00	100%	40%	20%	802,351	802,351			
Domain 2	Domain 2 Pay for Performance (P4P)	N/A	N/A	N/A	N/A	0%	0%	-	-			
	Domain 2 Subtotal			14.00	100%	40%	20%	802,351	802,351			
	Total	Complete	20.00	20.00	100%	100%	50%	2,005,878	2,005,878			

Total Project 2.b.viii AVs Awarded: 20 out of 20

### **Hide Reviewer Comments**

Domain 1 Project Milestones - Project 2.b.viii						
AV Driving	Project Requirement and Metric/Deliverable	Required Due Date	Committed Due Date	Milestone Status	Reviewer Status	AVs Awarded
	Module 1 - Major risks to implementation and mitigation strategies	Ongoing	N/A	In Process	Pass & Ongoing	N/A



Print

_	Enter Reviewer Comment						
	Module 2 - Project Implementation Speed	9/30/2016	9/30/2016	Completed	Pass & Ongoing	N/A	
	Enter Reviewer Comment						
	Module 3 - Patient Engagement Speed	Ongoing	N/A	In Process	Pass & Ongoing	1	
	Enter Reviewer Comment						
	Total					1.00	

	Domain 1 Project Prescribed Milestones - Project 2.b.viii						
AV Driving	Project Requirement and Metric/Deliverable	Required Due Date	Committed Due Date	Milestone Status	Reviewer Status	AVs Awarded	
	1. Assemble Rapid Response Teams (hospital/home care) to facilitate patient discharge to home and assure needed home care services are in place, including, if appropriate, hospice.	9/30/2016	9/30/2016	Completed	N/A	N/A	
	Enter Reviewer Comment						
	2. Ensure home care staff have knowledge and skills to identify and respond to patient risks for readmission, as well as to support evidence-based medicine and chronic care management.	9/30/2016	9/30/2016	Completed	N/A	N/A	
	Enter Reviewer Comment						
•	3. Develop care pathways and other clinical tools for monitoring chronically ill patients, with the goal of early identification of potential instability and intervention to avoid hospital transfer.	9/30/2016	9/30/2016	Completed	N/A	N/A	



Achievement Value (AV) Scorecard DY2, Q4 January 1, 2017 - March 31, 2017 (Payment Quarter)

Millennium Collaborative Care - Project 2.b.viii

#### Print Enter Reviewer Comment 4. Educate all staff on care pathways and INTERACT-like principles. 9/30/2016 | 9/30/2016 | Completed N/A N/A Enter Reviewer Comment 5. Develop Advance Care Planning tools to assist residents and families in expressing and documenting their wishes for near end of life and end of 9/30/2016 9/30/2016 Completed N/A N/A life care. Enter Reviewer Comment 6. Create coaching program to facilitate and support implementation. 9/30/2016 9/30/2016 Completed N/A N/A Enter Reviewer Comment 7. Educate patient and family/caretakers, to facilitate participation in N/A 9/30/2016 | 9/30/2016 | Completed N/A planning of care. Enter Reviewer Comment 8. Integrate primary care, behavioral health, pharmacy, and other services into the model in order to enhance coordination of care and 9/30/2016 9/30/2016 N/A Completed N/A medication management. Enter Reviewer Comment 9. Utilize telehealth/telemedicine to enhance hospital-home care 9/30/2016 9/30/2016 Completed N/A N/A collaborations. Enter Reviewer Comment



Print

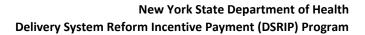
•	10. Utilize interoperable EHR to enhance communication and avoid medication errors and/or duplicative services.	9/30/2016	9/30/2016	Completed	N/A	N/A	
	Enter Revie	Enter Reviewer Comment					
	11. Measure outcomes (including quality assessment/root cause analysis of transfer) in order to identify additional interventions.	9/30/2016	9/30/2016	Completed	N/A	N/A	
	Enter Reviewer Comment						
	12. Use EHRs and other technical platforms to track all patients engaged in the project.	9/30/2016	9/30/2016	Completed	N/A	N/A	
	Enter Reviewer Comment						
Total						0.00	

	Domain 2 Pay for Performance and Pay for Reporting - Project 2.b.viii (all Milestones are P4R in DY2)					
AV Driving	Measure	Reviewer Status	AVs Awarded			
	Adult Access to Preventive or Ambulatory Care - 20 to 44 years	Pass & Ongoing	0.3333333			
	Enter Reviewer Comment					
	Adult Access to Preventive or Ambulatory Care - 45 to 64 years	Pass & Ongoing	0.3333333			
	Enter Reviewer Comment					
•	Adult Access to Preventive or Ambulatory Care - 65 and older	Pass & Ongoing	0.3333333			
	Enter Reviewer Comment					



Print

·		
CAHPS Measures - Care Coordination with provider up-to-date about care received from other providers	Pass & Ongoing	1
Enter Reviewer Comment		
Children's Access to Primary Care- 12 to 19 years	Pass & Ongoing	0.25
Enter Reviewer Comment		
Children's Access to Primary Care- 12 to 24 months	Pass & Ongoing	0.25
Enter Reviewer Comment		
Children's Access to Primary Care- 25 months to 6 years	Pass & Ongoing	0.25
Enter Reviewer Comment		
Children's Access to Primary Care- 7 to 11 years	Pass & Ongoing	0.25
Enter Reviewer Comment		
Getting Timely Appointments, Care and information (Q6, 8, 10, and 12)	Pass & Ongoing	0.5
Enter Reviewer Comment		
Helpful, Courteous, and Respectful Office Staff (Q24 and 25)	Pass & Ongoing	0.5
Enter Reviewer Comment		
H-CAHPS – Care Transition Metrics	Pass & Ongoing	1





Save & Return
Print

Enter Reviewer Comment		
Medicaid Spending on ER and Inpatient Services ±	Pass & Ongoing	1
Enter Reviewer Comment		
Medicaid spending on Primary Care and community based behavioral health care	Pass & Ongoing	1
Enter Reviewer Comment		
PDI 90– Composite of all measures +/-	Pass & Ongoing	1
Enter Reviewer Comment		
Percent of eligible providers with participating agreements with RHIOs, meeting Meaningful Use criteria and able to participate in bidirectional exchange	Pass & Ongoing	1
Enter Reviewer Comment		
Percent of PCP meeting PCMH (NCQA) or Advance Primary Care (SHIP) standards	Pass & Ongoing	1
Enter Reviewer Comment		
Percent of total Medicaid provider reimbursement received through sub-capitation or other forms of non-FFS reimbursement	Pass & Ongoing	N/A
Enter Reviewer Comment		
Potentially Avoidable Emergency Room Visits	Pass & Ongoing	1
Enter Reviewer Comment		



# New York State Department of Health Delivery System Reform Incentive Payment (DSRIP) Program

## Save & Return

# Achievement Value (AV) Scorecard DY2, Q4 January 1, 2017 - March 31, 2017 (Payment Quarter) Millennium Collaborative Care - Project 2.b.viii

### Print

Potentially Avoidable Readmissions	Pass & Ongoing	1
Enter Reviewer Comment		
PQI 90 – Composite of all measures +/-	Pass & Ongoing	1
Enter Reviewer Comment		
Primary Care - Length of Relationship - Q3	Pass & Ongoing	0.5
Enter Reviewer Comment		
Primary Care - Usual Source of Care - Q2	Pass & Ongoing	0.5
Enter Reviewer Comment		
Total		14.00



Print

Achievement Value (AV) Scorecard DY2, Q4 January 1, 2017 - March 31, 2017 (Payment Quarter)

Millennium Collaborative Care - Project 2.d.i

	Project Snapshot			
<b>Project Domain</b>	System Transformation Projects (Domain 2)			
Project ID	2.d.i			
	Implementation of Patient Activation Activities to			
<b>Project Title</b>	Engage, Educate and Integrate the uninsured and			
	low/non-utilizing Medicaid populations into			

Payment Snapshot	
DY2 Q4 Payment Available	\$ 1,834,318
DY2 Q4 Payment Earned	\$ 1,834,318

	2.d.i Scoresheet								
Domain	Component	Review Status	AVs Available	Net AVs Awarded	Percentage AV	Domain Funding % (DY2)	Domain Funding % (DY2, Q4)	Payment Available (\$)	Net Payment Earned (\$)
	Domain 1 Organizational	Complete	5.00	5.00	100%			1,100,591	1,100,591
Domain 1	Project Implementation Speed	Complete	1.00	1.00	100%	60%	30%		
	Patient Engagement Speed	Complete	1.00	1.00	100%				
	Domain 1 Subtotal		7.00	7.00	100%	60%	30%	1,100,591	1,100,591
Domain 2	Domain 2 Pay for Reporting (P4R)	Complete	4.00	4.00	100%	40%	20%	733,727	733,727
Domain 2	Domain 2 Pay for Performance (P4P)	N/A	N/A	N/A	N/A	0%	0%	-	-
	Domain 2 Subtotal			4.00	100%	40%	20%	733,727	733,727
	Total	Complete	11.00	11.00	100%	100%	50%	1,834,318	1,834,318

Total Project 2.d.i AVs Awarded: 11 out of 11

## Hide Reviewer Comments

Domain 1 Project Milestones - Project 2.d.i						
AV Driving	Project Requirement and Metric/Deliverable	Required Due Date	Committed Due Date	Milestone Status	Reviewer Status	AVs Awarded
	Module 1 - Major risks to implementation and mitigation strategies	Ongoing	N/A	In Process	Pass & Ongoing	N/A



	Enter Reviewer Comment					
	Module 2 - Project Implementation Speed	3/31/2017	3/31/2017	Completed	Pass & Complete	1.00
	Module 3 - Patient Engagement Speed	Ongoing	N/A	In Process	Pass & Ongoing	1
Enter Reviewer Comment						
	Total					2.00

	Domain 1 Project Prescribed Milestones - Project 2.d.i							
AV Driving	Project Requirement and Metric/Deliverable	Required Due Date	Committed Due Date	Milestone Status	Reviewer Status	AVs Awarded		
	1. Contract or partner with community-based organizations (CBOs) to engage target populations using PAM® and other patient activation techniques. The PPS must provide oversight and ensure that engagement is sufficient and appropriate.	3/31/2017	3/31/2017	Completed	Pass & Complete	0.059		
	Enter Revie	Enter Reviewer Comment						
	2. Establish a PPS-wide training team, comprised of members with training in PAM® and expertise in patient activation and engagement.	3/31/2017	3/31/2017	Completed	Pass & Complete	0.059		
	Enter Reviewer Comment							
	3. Identify UI, NU, and LU "hot spot" areas (e.g., emergency rooms). Contract or partner with CBOs to perform outreach within the identified "hot spot" areas.	3/31/2017	3/31/2017	Completed	Pass & Complete	0.059		
	Enter Reviewer Comment							



Print

## Achievement Value (AV) Scorecard DY2, Q4 January 1, 2017 - March 31, 2017 (Payment Quarter) Millennium Collaborative Care - Project 2.d.i

#### 4. Survey the targeted population about healthcare needs in the PPS' 3/31/2017 3/31/2017 Pass & Complete 0.059 Completed region. Enter Reviewer Comment 5. Train providers located within "hot spots" on patient activation techniques, such as shared decision-making, measurements of health Pass & Complete 3/31/2017 | 3/31/2017 Completed 0.059 literacy, and cultural competency. Enter Reviewer Comment 6. Obtain list of PCPs assigned to NU and LU enrollees from MCOs. Along with the member's MCO and assigned PCP, reconnect beneficiaries to 3/31/2017 | 3/31/2017 Pass & Complete Completed 0.059 his/her designated PCP (see outcome measurements in #10). Enter Reviewer Comment 7. Baseline each beneficiary cohort (per method developed by state) to appropriately identify cohorts using PAM® during the first year of the project and again, at set intervals. Baselines, as well as intervals towards 3/31/2017 3/31/2017 Completed Pass & Complete 0.059 improvement, must be set for each cohort at the beginning of each performance period. Enter Reviewer Comment 8. Include beneficiaries in development team to promote preventive Pass & Complete 3/31/2017 | 3/31/2017 Completed 0.059 care. Enter Reviewer Comment 9. Measure PAM® components 3/31/2017 | 3/31/2017 Completed Pass & Complete 0.059 Enter Reviewer Comment 10. Increase the volume of non-emergent (primary, behavioral, dental) 3/31/2017 3/31/2017 Completed Pass & Complete 0.059 care provided to UI, NU, and LU persons.



Achievement Value (AV) Scorecard DY2, Q4 January 1, 2017 - March 31, 2017 (Payment Quarter)

Millennium Collaborative Care - Project 2.d.i

#### Print Enter Reviewer Comment 11. Contract or partner with CBOs to develop a group of community navigators who are trained in connectivity to healthcare coverage, 3/31/2017 | 3/31/2017 Pass & Complete 0.059 Completed community healthcare resources (including for primary and preventive services) and patient education. Enter Reviewer Comment 12. Develop a process for Medicaid recipients and project participants to 3/31/2017 3/31/2017 Pass & Complete Completed 0.059 report complaints and receive customer service. Enter Reviewer Comment 13. Train community navigators in patient activation and education, including how to appropriately assist project beneficiaries using the 3/31/2017 3/31/2017 Completed Pass & Complete 0.059 PAM®. Enter Reviewer Comment 14. Ensure direct hand-offs to navigators who are prominently placed at "hot spots," partnered CBOs, emergency departments, or community 3/31/2017 3/31/2017 Completed Pass & Complete 0.059 events, so as to facilitate education regarding health insurance coverage, age-appropriate primary and preventive healthcare services and Enter Reviewer Comment 15. Inform and educate navigators about insurance options and 3/31/2017 | 3/31/2017 Pass & Complete 0.059 Completed healthcare resources available to UI, NU, and LU populations. Enter Reviewer Comment 16. Ensure appropriate and timely access for navigators when attempting 3/31/2017 3/31/2017 Completed Pass & Complete 0.059 to establish primary and preventive services for a community member. Enter Reviewer Comment



Print

17. Perform population health management by actively using EHRs and other IT platforms, including use of targeted patient registries, to track all patients engaged in the project.	3/31/2017	3/31/2017	Completed	Pass & Complete	0.059
Enter Reviewer Comment					
Total					

	Domain 2 Pay for Performance and Pay for Reporting - Project 2.d.i (all Milestones are P4R in DY2)						
AV Driving	Measure	Reviewer Status	AVs Awarded				
	C&G CAHPS by PPS for uninsured- Getting timely appointments, care, and information	Pass & Ongoing	0.25				
	Enter Reviewer Comment						
	C&G CAHPS by PPS for uninsured- Patients' rating of the provider (or doctor)	Pass & Ongoing	0.25				
	Enter Reviewer Comment						
	C&G CAHPS by PPS for uninsured- How well providers (or doctors) communicate with patients	Pass & Ongoing	0.25				
	Enter Reviewer Comment						
	C&G CAHPS by PPS for uninsured- Helpful, courteous, and respectful office staff	Pass & Ongoing	0.25				
	Enter Reviewer Comment						
	ED use by uninsured	Pass & Ongoing	1				
	Enter Reviewer Comment						



New York State Department of Health Delivery System Reform Incentive Payment (DSRIP) Program

Save & Return

Achievement Value (AV) Scorecard DY2, Q4 January 1, 2017 - March 31, 2017 (Payment Quarter)

Millennium Collaborative Care - Project 2.d.i

### Print

	PAM Level	Pass & Ongoing	1	
	Enter Reviewer Comment			
	Use of primary and preventive care services Percent of attributed Medicaid members with no claims history for primary care and preventive services in measurement year compared to same in baseline year	Pass & Ongoing	1	
	Enter Reviewer Comment			
Total				



Print

Achievement Value (AV) Scorecard DY2, Q4 January 1, 2017 - March 31, 2017 (Payment Quarter)

Millennium Collaborative Care - Project 3.a.i

	Project Snapshot				
<b>Project Domain</b>	Clinical Improvement Projects (Domain 3)				
Project ID	3.a.i				
Project Title	Integration of primary care and behavioral health services				

Payment Snapshot	
DY2 Q4 Payment Available	\$ 2,242,669
DY2 Q4 Payment Earned	\$ 1,336,976

			3.a.i Scores	neet					
Domain	Component	Review Status	AVs Available	Net AVs Awarded	Percentage AV	Domain Funding % (DY2)	Domain Funding % (DY2, Q4)	Payment Available (\$)	Net Payment Earned (\$)
	Domain 1 Organizational	Complete	5.00	5.00	100%	60%		1,035,078	1,035,078
Domain 1	Project Implementation Speed	Complete	1.00	1.00	100%		30%		
	Patient Engagement Speed	Complete	1.00	1.00	100%				
	Domain 1 Subtotal		7.00	7.00	100%	60%	30%	1,035,078	1,035,078
Domain 3	Domain 3 Pay for Reporting (P4R)	Complete	2.00	2.00	100%	9.9%	4.9%	172,513	172,513
Domain 5	Domain 3 Pay for Performance	Complete	8.00	1.00	13%	30.1%	30.1%	1,035,078	129,385
	Domain 3 Subtotal			3.00	30%	40%	35%	1,207,591	301,898
Total Complete		17.00	10.00	59%	100%	65%	2,242,669	1,336,976	

Total Project 3.a.i AVs Awarded: 10 out of 17

## **Hide Reviewer Comments**

	Domain 1 Project Milestones - Project 3.a.i						
AV Driving	Project Requirement and Metric/Deliverable	Required Due Date	Committed Due Date	Milestone Status	Reviewer Status	AVs Awarded	
	Module 1 - Major risks to implementation and mitigation strategies	Ongoing	N/A	In Process	Pass & Ongoing	N/A	



Print			Williem	nam conaborative care			
Enter Reviewer Comment							
Module 2 - Project Implementation Speed	Ongoing	N/A	In Process	Pass & Ongoing	1.00		
Enter Revie	ewer Commen	t					
Module 3 - Patient Engagement Speed	Ongoing	N/A	In Process	Pass & Ongoing	1		
Enter Reviewer Comment							
Total					1		


	Domain 1 Project Prescribed Milestones - Project 3.a.i Models 1, 2 and 3									
	✓ 3.a.i Model 1 ✓ 3.a.i Model 2 ✓ 3.a.i Model 3									
Model	AV Driving	Project Requirement and Metric/Deliverable	Project Requirement and Metric/Deliverable Required Due Date Due Date Status Reviewer Status Avarded							
	1. Co-locate behavioral health services at primary care practice sites. All participating primary care practices must meet 2014 NCQA level 3 PCMH or Advance Primary Care Model standards by DY 3.				In Process	Pass & Ongoing	N/A			
		Ent	er Reviewer	Comment						
Develop collaborative evidence-based standards of care including medication management and care engagement process.		3/31/2017	3/31/2017	Completed	Pass & Complete	0.125				
3.a.i Model 1		Ent	Enter Reviewer Comment							



	Print				Milleni	nium Collaborative Care -	Project 3.a.i		
		3. Conduct preventive care screenings, including behavioral health screenings (PHQ-2 or 9 for those screening positive, SBIRT) implemented for all patients to identify unmet needs.			In Process	Pass & Ongoing	N/A		
		En	ter Reviewer	Comment					
		4. Use EHRs or other technical platforms to track all patients engaged in this project.	3/31/2017	3/31/2017	Completed	Pass & Complete	0.125		
		En	ter Reviewer	Comment					
		5. Co-locate primary care services at behavioral health sites.			In Process	Pass & Ongoing	N/A		
		Enter Reviewer Comment							
		6. Develop collaborative evidence-based standards of care including medication management and care engagement process.	3/31/2017	3/31/2017	Completed	Pass & Complete	0.125		
		Enter Reviewer Comment							
3.a.i Model 2		7. Conduct preventive care screenings, including behavioral health screenings (PHQ-2 or 9 for those screening positive, SBIRT) implemented for all patients to identify unmet needs.			In Process	Pass & Ongoing	N/A		
		En	ter Reviewer	Comment					
		8. Use EHRs or other technical platforms to track all patients engaged in this project.	3/31/2017	3/31/2017	Completed	Pass & Complete	0.125		
		En	ter Reviewer	Comment					
		9. Implement IMPACT Model at Primary Care Sites.			In Process	Pass & Ongoing	N/A		



	Print						•			
		En	ter Reviewer	Comment						
	•	10. Utilize IMPACT Model collaborative care standards, including developing coordinated evidence-based care standards and policies and procedures for care engagement.	3/31/2017	3/31/2017	Completed	Pass & Complete	0.125			
		En	Enter Reviewer Comment							
		11. Employ a trained Depression Care Manager meeting requirements of the IMPACT model.	3/31/2017	3/31/2017	Completed	Pass & Complete	0.125			
		Enter Reviewer Comment								
3.a.i Model 3		12. Designate a Psychiatrist meeting requirements of the IMPACT Model.	3/31/2017	3/31/2017	Completed	Pass & Complete	0.125			
		Enter Reviewer Comment								
		13. Measure outcomes as required in the IMPACT Model.			In Process	Pass & Ongoing	N/A			
		Enter Reviewer Comment								
		14. Provide "stepped care" as required by the IMPACT Model.			In Process	Pass & Ongoing	N/A			
		En	ter Reviewer	Comment						
		15. Use EHRs or other technical platforms to track all patients engaged in this project.	3/31/2017	3/31/2017	Completed	Pass & Complete	0.125			
		Enter Reviewer Comment								
		Total					1			





Achievement Value (AV) Scorecard DY2, Q4 January 1, 2017 - March 31, 2017 (Payment Quarter)

Millennium Collaborative Care - Project 3.a.i

## Print

AV Driving	Measure	Reviewer Status	AVs Awarded
	Adherence to Antipsychotic Medications for People with Schizophrenia	Fail	0
	P4P Measure DY2Q4		
	Antidepressant Medication Management - Effective Acute Phase Treatment	Fail	0
	P4P Measure DY2Q4		
	Antidepressant Medication Management - Effective Continuation Phase Treatment	Fail	0
	P4P Measure DY2Q4		
	Cardiovascular Monitoring for People with Cardiovascular Disease and Schizophrenia	Fail	0
	P4P Measure DY2Q4		
	Diabetes Monitoring for People with Diabetes and Schizophrenia	Fail	0
	P4P Measure DY2Q4		
	Diabetes Screening for People with Schizophrenia or Bipolar Disease who are Using Antipsychotic Medication	Pass & Ongoing	1
	P4P Measure DY2Q4		
	Follow-up after hospitalization for Mental Illness - within 30 days	Fail	0
	P4P Measure DY2Q4		



Achievement Value (AV) Scorecard DY2, Q4 January 1, 2017 - March 31, 2017 (Payment Quarter)

Millennium Collaborative Care - Project 3.a.i

### Print

Follow-up after hospitalization for Mental Illness - within 7 days	Fail	0
P4P Measure DY2Q4		
Follow-up care for Children Prescribed ADHD Medications - Continuation Phase	Pass & Ongoing	0.5
P4R Measure DY2Q4		
Follow-up care for Children Prescribed ADHD Medications - Initiation Phase	Pass & Ongoing	0.5
P4R Measure DY2Q4		
Engagement of Alcohol and Other Drug Dependence Treatment (initiation and 2 visits within 44 days)	Fail	0
P4P Measure DY2Q4		
Initiation of Alcohol and Other Drug Dependence Treatment (1 visit within 14 days)	Fail	0
P4P Measure DY2Q4		
Potentially Preventable Emergency Department Visits (for persons with BH diagnosis) ±	Fail	0
P4P Measure DY2Q4		
Screening for Clinical Depression and follow-up	Pass & Ongoing	1
P4R Measure DY2Q4		
Total		3.00



Print

Achievement Value (AV) Scorecard DY2, Q4 January 1, 2017 - March 31, 2017 (Payment Quarter)

Millennium Collaborative Care - Project 3.a.ii

	Project Snapshot						
Project Domain   Clinical Improvement Projects (Domain 3)							
Project ID 3.a.ii							
Project Title	Behavioral health community crisis stabilization services						

Payment Snapshot	
DY2 Q4 Payment Available	\$ 2,144,060
DY2 Q4 Payment Earned	\$ 1,278,190

		3.a.ii Scores	heet						
Domain	Component	Review Status	AVs Available	Net AVs Awarded	Percentage AV	Domain Funding % (DY2)	Domain Funding % (DY2, Q4)	Payment Available (\$)	Net Payment Earned (\$)
	Domain 1 Organizational	Complete	5.00	5.00	100%	60% 30%	30%	989,566	989,566
Domain 1	Project Implementation Speed	Complete	1.00	1.00	100%				
	Patient Engagement Speed	Complete	1.00	1.00	100%				
	Domain 1 Subtotal		7.00	7.00	100%	60%	30%	989,566	989,566
Domain 3	Domain 3 Pay for Reporting (P4R)	Complete	2.00	2.00	100%	9.9%	20%	164,928	164,928
Domain 5	Domain 3 Pay for Performance (P4P)	Complete	8.00	1.00	13%	30.1%	0%	989,566	123,696
	Domain 2 Subtotal			3.00	30%	40%	20%	1,154,494	288,624
Total Complete			17.00	10.00	59%	100%	50%	2,144,060	1,278,190

Total Project 3.a.ii AVs Awarded: 10 out of 17

### **Hide Reviewer Comments**

	Domain 1 Project Milestones - Project 3.a.ii						
AV Drivin	Project Requirement and Metric/Deliverable	Required Due Date	Committed Due Date	Milestone Status	Reviewer Status	AVs Awarded	
	Module 1 - Major risks to implementation and mitigation strategies	Ongoing	N/A	In Process	Pass & Ongoing	N/A	



 Print							
Enter Reviewer Comment							
Module 2 - Project Implementation Speed	Ongoing	N/A	In Process	Pass & Ongoing	1.00		
Enter Reviewer Comment							
Module 3 - Patient Engagement Speed	Ongoing	N/A	Completed	Pass & Ongoing	1		
Enter Reviewer Comment							
Total					2.00		

	Domain 1 Project Prescribed M	lilestones - P	roject 3.a.ii					
AV Driving	Project Requirement and Metric/Deliverable	Required Due Date	Committed Due Date	Milestone Status	Reviewer Status	AVs Awarded		
	1. Implement a crisis intervention program that, at a minimum, includes outreach, mobile crisis, and intensive crisis services.			In Process	Pass & Ongoing	NA		
	Enter Revie	wer Commer	nt					
	2. Establish clear linkages with Health Homes, ER and hospital services to develop and implement protocols for diversion of patients from emergency room and inpatient services.			In Process	Pass & Ongoing	NA		
	Enter Reviewer Comment							
	3. Establish agreements with the Medicaid Managed Care organizations serving the affected population to provide coverage for the service array under this project.			In Process	Pass & Ongoing	NA		
	Enter Revie	wer Commer	nt					
	4. Develop written treatment protocols with consensus from participating providers and facilities.	3/31/2017	3/31/2017	Completed	Pass & Complete	0.25		



Achievement Value (AV) Scorecard DY2, Q4 January 1, 2017 - March 31, 2017 (Payment Quarter)

Millennium Collaborative Care - Project 3.a.ii

#### Print Enter Reviewer Comment 5. Include at least one hospital with specialty psychiatric services and Pass & Complete crisis-oriented psychiatric services; expansion of access to specialty 3/31/2017 | 3/31/2017 Completed 0.25 psychiatric and crisis-oriented services. Enter Reviewer Comment 6. Expand access to observation unit within hospital outpatient or at an off campus crisis residence for stabilization monitoring services (up to 48 In Process Pass & Ongoing NA hours). Enter Reviewer Comment 7. Deploy mobile crisis team(s) to provide crisis stabilization services In Process Pass & Ongoing NA using evidence-based protocols developed by medical staff. Enter Reviewer Comment 8. Ensure that all PPS safety net providers have actively connected EHR systems with local health information exchange/RHIO/SHIN-NY and share health information among clinical partners, including direct exchange In Process Pass & Ongoing NA (secure messaging), alerts and patient record look up by the end of Demonstration Year (DY) 3. **Enter Reviewer Comment** 9. Establish central triage service with agreements among participating psychiatrists, mental health, behavioral health, and substance abuse Pass & Ongoing In Process NA providers. Enter Reviewer Comment 10. Ensure quality committee is established for oversight and 3/31/2017 | 3/31/2017 | Completed Pass & Complete 0.25 surveillance of compliance with protocols and quality of care.



	Print			iviiienn	ium Collaborative Care - F	roject 3.a.ii		
	Enter Reviewer Comment							
	11. Use EHRs or other technical platforms to track all patients engaged in this project.	3/31/2017	3/31/2017	Completed	Pass & Complete	0.25		
	Enter Reviewer Comment							
Total						1.00		

	Domain 3 Pay for Performance and Pay for Reporting							
AV Driving	Measure	Reviewer Status	AVs Awarded					
	Adherence to Antipsychotic Medications for People with Schizophrenia	Fail	0					
	P4P Measure DY2Q4							
	Antidepressant Medication Management - Effective Acute Phase Treatment	Fail	0					
	P4P Measure DY2Q4							
	Antidepressant Medication Management - Effective Continuation Phase Treatment	Fail	0					
	P4P Measure DY2Q4							
	Cardiovascular Monitoring for People with Cardiovascular Disease and Schizophrenia	Fail	0					
	P4P Measure DY2Q4							
	Diabetes Monitoring for People with Diabetes and Schizophrenia	Fail	0					
	P4P Measure DY2Q4							



Print

## Achievement Value (AV) Scorecard DY2, Q4 January 1, 2017 - March 31, 2017 (Payment Quarter) Millennium Collaborative Care - Project 3.a.ii

### Diabetes Screening for People with Schizophrenia or Bipolar Disease who are Using Antipsychotic Medication Pass & Ongoing 1 P4P Measure DY2Q4 Follow-up after hospitalization for Mental Illness - within 30 days Fail 0 P4P Measure DY2Q4 Follow-up after hospitalization for Mental Illness - within 7 days Fail 0 P4P Measure DY2Q4 Follow-up care for Children Prescribed ADHD Medications - Continuation Phase Pass & Ongoing 0.5 P4R Measure DY2Q4 Follow-up care for Children Prescribed ADHD Medications - Initiation Phase Pass & Ongoing 0.5 P4R Measure DY2Q4 Engagement of Alcohol and Other Drug Dependence Treatment (initiation and 2 visits within 44 days) Fail 0 P4P Measure DY2Q4 Initiation of Alcohol and Other Drug Dependence Treatment (1 visit within 14 days) Fail 0 P4P Measure DY2Q4 Potentially Preventable Emergency Department Visits (for persons with BH diagnosis) ± Fail 0



New York State Department of Health Delivery System Reform Incentive Payment (DSRIP) Program

Save & Return

Print	nam conaborative care i	roject s.u.ii				
P4P Measure DY2Q4						
Screening for Clinical Depression and follow-up	Pass & Ongoing	1				
P4R Measure DY2Q4						
Total		3.00				



Print

Achievement Value (AV) Scorecard DY2, Q4 January 1, 2017 - March 31, 2017 (Payment Quarter)

Millennium Collaborative Care - Project 3.b.i

Project Snapshot								
Project Domain   Clinical Improvement Projects (Domain 3)								
Project ID	3.b.i							
Project Title	Evidence-based strategies for disease management in high risk/affected populations. (adult only)							

Payment Snapshot	
DY2 Q4 Payment Available	\$ 1,707,594
DY2 Q4 Payment Earned	\$ 1,707,594

		3.b.i Scores	heet										
Domain	Component	Review Status	AVs Available	Net AVs Awarded	Percentage AV	Domain Funding % (DY2)	Domain Funding % (DY2, Q4)	Payment Available (\$)	Net Payment Earned (\$)				
	Domain 1 Organizational	Complete	5.00	5.00	100%	60%							
Domain 1	Project Implementation Speed	Complete	1.00	1.00	100%		30%	788,120	788,120				
	Patient Engagement Speed	Complete	1.00	1.00	100%								
	Domain 1 Subtotal		7.00	7.00	100%	60%	30%	788,120	788,120				
Domain 3	Domain 3 Pay for Reporting (P4R)	Complete	6.00	6.00	100%	9.9%	4.9%	131,353	131,353				
Domain 5	Domain 3 Pay for Performance (P4P)	Complete	1.00	1.00	100%	30.1%	30.1%	788,120	788,120				
	Domain 2 Subtotal		7.00	7.00	100%	40%	35%	919,474	919,474				
Total Complete		14.00	14.00	100%	100%	65%	1,707,594	1,707,594					

Total Project 3.b.i AVs Awarded: 14 out of 14

### **Hide Reviewer Comments**

	Domain 1 Project Milestones - Project 3.b.i								
AV D	Priving	Project Requirement and Metric/Deliverable	Required Due Date	Committed Due Date	Milestone Status	Reviewer Status	AVs Awarded		
		Module 1 - Major risks to implementation and mitigation strategies	Ongoing	N/A	In Process	Pass & Ongoing	N/A		



Print								
Enter Reviewer Comment								
Module 2 - Project Implementation Speed	Ongoing	N/A	In Process	Pass & Ongoing	1.00			
Enter Revie	wer Commen	t						
Module 3 - Patient Engagement Speed	Ongoing	N/A	In Process	Pass & Ongoing	1			
Enter Reviewer Comment								
Total								

	Domain 1 Project Prescribed Milestones - Project 3.b.i								
AV Driving	Project Requirement and Metric/Deliverable	Required Due Date	Committed Due Date	Milestone Status	Reviewer Status	AVs Awarded			
	Implement program to improve management of cardiovascular disease using evidence-based strategies in the ambulatory and community care setting.			In Process	Pass & Ongoing	N/A			
	Enter Revie	wer Commen	nt						
•	2. Ensure that all PPS safety net providers are actively connected to EHR systems with local health information exchange/RHIO/SHIN-NY and share health information among clinical partners, including direct exchange (secure messaging), alerts and patient record look up, by the end of DY 3.			In Process	Pass & Ongoing	N/A			
	Enter Reviewer Comment								
	3. Ensure that EHR systems used by participating safety net providers meet Meaningful Use and PCMH Level 3 standards and/or APCM by the end of Demonstration Year 3.			In Process	Pass & Ongoing	N/A			
	Enter Revie	wer Commen	nt						



Print

	Time								
	4. Use EHRs or other technical platforms to track all patients engaged in this project.	3/31/2017	3/31/2017	Completed	Pass & Complete	0.10			
	Enter Reviewer Comment								
	5. Use the EHR to prompt providers to complete the 5 A's of tobacco control (Ask, Assess, Advise, Assist, and Arrange).			In Process	Pass & Ongoing	N/A			
	Enter Revie	ewer Commen	t						
	6. Adopt and follow standardized treatment protocols for hypertension and elevated cholesterol.	3/31/2017	3/31/2017	Completed	Pass & Complete	0.10			
	Enter Revie	wer Commen	nt .						
•	7. Develop care coordination teams including use of nursing staff, pharmacists, dieticians and community health workers to address lifestyle changes, medication adherence, health literacy issues, and patient self-efficacy and confidence in self-management.	3/31/2017	3/31/2017	Completed	Pass & Complete	0.10			
	Enter Revie	wer Commen	nt						
	8. Provide opportunities for follow-up blood pressure checks without a copayment or advanced appointment.			In Process	Pass & Ongoing	N/A			
	Enter Reviewer Comment								
	9. Ensure that all staff involved in measuring and recording blood pressure are using correct measurement techniques and equipment.	3/31/2017	3/31/2017	Completed	Pass & Complete	0.10			
	Enter Reviewer Comment								
	10. Identify patients who have repeated elevated blood pressure readings in the medical record but do not have a diagnosis of hypertension and schedule them for a hypertension visit.			In Process	Pass & Ongoing	N/A			
	Enter Reviewer Comment								



Print

11. 'Prescribe once-daily regimens or fixed-dose combination pills when	2/24/2047	2/24/2047	Carra alata d	Dass 9 Complete	0.40	
appropriate.	3/31/201/	3/31/2017	Completed	Pass & Complete	0.10	
Enter Revie	Enter Reviewer Comment  Soals in the medical In Process Pass & Ongoing  Enter Reviewer Comment  Programs to document In Process Pass & Ongoing  Enter Reviewer Comment  Sood pressure 3/31/2017 3/31/2017 Completed Pass & Complete  Enter Reviewer Comment  Sood pressure 3/31/2017 3/31/2017 Completed Pass & Complete  Enter Reviewer Comment  Sold pressure Sold pressure Sold press & Complete  Enter Reviewer Comment  Sold pressure Sold press & Complete  Enter Reviewer Comment  Sold press & Complete  Enter Reviewer Comment  Sold press & Complete  Enter Reviewer Comment  In Process Pass & Complete  Enter Reviewer Comment  Enter Reviewer Comment  In Process Pass & Complete  Enter Reviewer Comment  Enter Reviewer Comment  Enter Reviewer Comment  Enter Reviewer Comment					
12. Document patient driven self-management goals in the medical record and review with patients at each visit.			In Process	Pass & Ongoing	N/A	
Enter Revie	wer Commen	rt				
13. Follow up with referrals to community based programs to document participation and behavioral and health status changes.			In Process	Pass & Ongoing	N/A	
Enter Revie	wer Commen	rt				
14. Develop and implement protocols for home blood pressure monitoring with follow up support.	3/31/2017	3/31/2017	Completed	Pass & Complete	0.10	
Enter Revie	viewer Comment					
15. Generate lists of patients with hypertension who have not had a recent visit and schedule a follow up visit.	3/31/2017	3/31/2017	Completed	Pass & Complete	0.10	
Enter Revie	wer Commen	rt				
16. Facilitate referrals to NYS Smoker's Quitline.	3/31/2017	3/31/2017	Completed	Pass & Complete	0.10	
Enter Revie	ewer Commen	t				
17. Perform additional actions including "hot spotting" strategies in high risk neighborhoods, linkages to Health Homes for the highest risk			In Process	Pass & Ongoing	N/A	
Enter Revie	ewer Commen	t				
18. Adopt strategies from the Million Hearts Campaign.	3/31/2017	3/31/2017	Completed	Pass & Ongoing	0.10	



Print			iviilieni	nium Collaborative Care -	Project 3.b.i	
Enter Reviewer Comment						
19. Form agreements with the Medicaid Managed Care organizations serving the affected population to coordinate services under this project.			In Process	Pass & Ongoing	N/A	
Enter Revie	ewer Commen	t				
20. Engage a majority (at least 80%) of primary care providers in this project.	3/31/2017	3/31/2017	Completed	Pass & Ongoing	0.10	
Enter Reviewer Comment						
Total					1.00	

	Domain 3 Pay for Performance and Pay for Reporting		
AV Driving	Measure	Reviewer Status	AVs Awarded
	Aspirin Use	Pass & Ongoing	0.5
	P4R Measure in DY2Q4		
	Discussion of Risks and Benefits of Aspirin Use	Pass & Ongoing	0.5
	P4R Measure in DY2Q4		
	Controlling High Blood Pressure	Pass & Ongoing	1
	P4R Measure in DY2Q4		
	Flu Shots for Adults Ages 18 – 64	Pass & Ongoing	1
	P4R Measure in DY2Q4		



## Achievement Value (AV) Scorecard DY2, Q4 January 1, 2017 - March 31, 2017 (Payment Quarter) Millennium Collaborative Care - Project 3.b.i

### Print Health Literacy (QHL13, 14, and 16) Pass & Ongoing 1 P4R Measure in DY2Q4 Medical Assistance with Smoking and Tobacco Use Cessation - Advised to Quit Pass & Ongoing 0.3333333 P4R Measure in DY2Q4 Medical Assistance with Smoking and Tobacco Use Cessation - Discussed Cessation Medication Pass & Ongoing 0.3333333 P4R Measure in DY2Q4 Medical Assistance with Smoking and Tobacco Use Cessation - Discussed Cessation Strategies Pass & Ongoing 0.3333333 P4R Measure in DY2Q4 Prevention Quality Indicator # 13 (Angina without procedure) ± Pass & Ongoing 1 P4R Measure in DY2Q4 Prevention Quality Indicator # 7 (HTN) ± Pass & Ongoing 1 P4P Measure in DY2Q4 Total 7.00



Print

Achievement Value (AV) Scorecard DY2, Q4 January 1, 2017 - March 31, 2017 (Payment Quarter)

Millennium Collaborative Care - Project 3.f.i

	Project Snapshot						
Project Domain   Clinical Improvement Projects (Domain 3)							
Project ID 3.f.i							
Project Title	Increase support programs for maternal and child health (including high risk pregnancies)						

Payment Snapshot	
DY2 Q4 Payment Available	\$ 1,854,323
DY2 Q4 Payment Earned	\$ 1,854,323

			3.f.i Scoresh	neet					
Domain	Component	Review Status	AVs Available	Net AVs Awarded	Percentage AV	Domain Funding % (DY2)	Domain Funding % (DY2, Q4)	Payment Available (\$)	Net Payment Earned (\$)
	Domain 1 Organizational	Complete	5.00	5.00	100%			855,841	
Domain 1	Project Implementation Speed	Complete	1.00	1.00	100%	60%	30%		855,841.17
	Patient Engagement Speed	Complete	1.00	1.00	100%				
	Domain 1 Subtotal		7.00	7.00	100%	60%	30%	855,841	855,841
Domain 3	Domain 3 Pay for Reporting (P4R)	Complete	6.00	6.00	100%	9.9%	20%	142,640	142,640
Domain 5	Domain 3 Pay for Performance	Complete	1.00	1.00	100%	30.1%	0%	855,841	855,841
	Domain 3 Subtotal			7.00	100%	40%	20%	998,481	998,481
	Total	Complete	14.00	14.00	100%	100%	50%	1,854,323	1,854,323

Total Project 3.f.i AVs Awarded: 14 out of 14

## **Hide Reviewer Comments**

	Domain 1 Project Milestones - Project 3.f.i							
AV Drivin	Project Requirement and Metric/Deliverable	Required Due Date	Committed Due Date	Milestone Status	Reviewer Status	AVs Awarded		
	Module 1 - Major risks to implementation and mitigation strategies	Ongoing	N/A	In Process	Pass & Ongoing	N/A		



Print							
Enter Reviewer Comment							
Module 2 - Project Implementation Speed	3/31/2017	3/31/2017	Completed	Pass & Complete	1.00		
Enter Revie	Enter Reviewer Comment						
Module 3 - Patient Engagement Speed	Ongoing	N/A	In Process	Pass & Ongoing	1		
Enter Reviewer Comment							
Total					2		

	Domain 1 Project Prescribed Milestones - Project 3.f.i Models 1, 2 and 3								
		✓ 3.f.i Model 1 ✓ 3.f.i	Model 2	✓ 3.f.i Model	3				
Model	AV Driving	Project Requirement and Metric/Deliverable	Required Due Date	Committed Due Date	Milestone Status	Reviewer Status	AVs Awarded		
		Implement an evidence-based home visitation model, such as the Nurse Family Partnership, for pregnant high-risk mothers including high-risk first time mothers.	3/31/2017	3/31/2017	Completed	Pass & Complete	0.059		
		En	ter Reviewer	Comment					
		2. Develop a referral system for early identification of women who are or may be at high-risk.	3/31/2017	3/31/2017	Completed	Pass & Complete	0.059		
3.f.i Model 1		En	ter Reviewer	Comment					
3.f.i Model 1		3. Establish a quality oversight committee of OB/GYN and primary care providers to monitor quality outcomes and implement new or change activities as appropriate.	3/31/2017	3/31/2017	Completed	Pass & Complete	0.059		
		En	ter Reviewer	Comment					



	Print				Millen	nium Collaborative Care -	Project 3.f.i		
		4. Use EHRs or other IT platforms to track all patients engaged in this project.	3/31/2017	3/31/2017	Completed	Pass & Complete	0.059		
		Ent	ter Reviewer	Comment					
	•	5. Identify and engage a regional medical center with expertise in management of high-risk pregnancies and infants (must have Level 3 NICU services or Regional Perinatal Center).	3/31/2017	3/31/2017	Completed	Pass & Complete	0.059		
		En	ter Reviewer	Comment					
	•	6. Develop a multidisciplinary team of experts with clinical and social support expertise who will co-manage care of the high-risk mother and infant with local community obstetricians and pediatric providers.	3/31/2017	3/31/2017	Completed	Pass & Complete	0.059		
		Enter Reviewer Comment							
		7. Develop service MOUs between multidisciplinary team and OB/GYN providers.	3/31/2017	3/31/2017	Completed	Pass & Complete	0.059		
		Enter Reviewer Comment							
3.f.i Model 2		8. Utilize best evidence care guidelines for management of high risk pregnancies and newborns and implement uniform clinical protocols based upon evidence-based guidelines.	3/31/2017	3/31/2017	Completed	Pass & Complete	0.059		
3.1.1 Model 2		En	ter Reviewer	Comment					



Print								
•	9. Ensure that all PPS safety net providers are actively sharing EHR systems or other IT platforms with local health information exchange/RHIO/SHIN-NY and sharing health information among clinical partners, including direct exchange (secure messaging), alerts and patient record look up, by the end of DY 3.	3/31/2017	3/31/2017	Completed	Pass & Complete	0.059		
	En	ter Reviewer	Comment					
	10. Ensure that EHR systems or other IT platforms used by participating safety net providers meet Meaningful Use and PCMH Level 3 standards and/or APCM by the end of Demonstration Year 3.	3/31/2017	3/31/2017	Completed	Pass & Complete	0.059		
	Enter Reviewer Comment							
	11. Use EHRs or other IT platforms to track all patients engaged in this project.	3/31/2017	3/31/2017	Completed	Pass & Complete	0.059		
	Enter Reviewer Comment							
	the model of the Maternal and Infant Community Health  Collaboratives (MICHC) program: access NYSDOH-funded CHW	3/31/2017	3/31/2017	Completed	Pass & Complete	0.059		
		ter Reviewer	Comment					
•	13. Employ a Community Health Worker Coordinator responsible for supervision of 4 – 6 community health workers. Duties and qualifications are per NYS DOH criteria.	3/31/2017	3/31/2017	Completed	Pass & Complete	0.059		
		ter Reviewer	Comment					
	Workers who meet criteria such as cultural competence,	3/31/2017	3/31/2017	Completed	Pass & Complete	0.059		



	Print				Millen	nium Collaborative Care -	Project 3.f.i			
3.f.i Model 3		Ent	Enter Reviewer Comment							
		15. Establish protocols for deployment of CHW.	tablish protocols for deployment of CHW.  3/31/2017 3/31/2017 Completed Pass & Complete							
	Enter Reviewer Comment									
		16. Coordinate with the Medicaid Managed Care organizations serving the target population.	Pass & Complete	0.059						
		Ent	ter Reviewer	Comment						
		17. Use EHRs or other IT platforms to track all patients engaged in this project.	3/31/2017   3/31/2017   Completed   Pass & Complete							
		Enter Reviewer Comment								
		Total					1			

	Domain 3 Pay for Performance and Pay for Reporting					
AV Driving	Measure	Reviewer Status	AVs Awarded			
	Childhood Immunization Status (Combination 3 – 4313314)	Pass & Ongoing	1			
	P4R Measure DY2Q4					
	Early Elective Deliveries ±	Pass & Ongoing	1			
	P4R Measure DY2Q4					
	Frequency of Ongoing Prenatal Care (81% or more)	Pass & Ongoing	1			
	P4R Measure DY2Q4					



Print

	Lead Screening in Children	Pass & Ongoing	1		
	P4R Measure DY2Q4				
	Prenatal and Postpartum Care - Postpartum Visits	Pass & Ongoing	0.5		
	P4R Measure DY2Q4				
	Prenatal and Postpartum Care - Timeliness of Prenatal Care	Pass & Ongoing	0.5		
	P4R Measure DY2Q4				
	Prevention Quality Indicator # 9 Low Birth Weight ±	Pass & Ongoing	1		
	P4P Measure DY2Q4				
	Well Care Visits in the first 15 months (5 or more Visits)	Pass & Ongoing	1		
P4R Measure DY2Q4					
	Total		7		



Print

Achievement Value (AV) Scorecard DY2, Q4 January 1, 2017 - March 31, 2017 (Payment Quarter)

Millennium Collaborative Care - Project 4.a.i

Project Snapshot						
Project Domain   Domain 4: Population-wide Projects: New York's						
Project ID 4.a.i						
Project Title	Promote mental, emotional and behavioral (MEB) well-being in communities					

Payment Snapshot	
DY2 Q4 Payment Available	\$ 891,501
DY2 Q4 Payment Earned	\$ 891,501

	4.a.i Scoresheet									
Domain	Component	Review Status	AVs Available	Net AVs Awarded	Percentage AV	Domain Funding % (DY2)	Domain Funding % (DY2, Q4)	Payment Available (\$)	Net Payment Earned (\$)	
	Domain 1 Organizational	Complete	5.00	5.00	100%					
Domain 1	Project Implementation Speed	N/A	0.00	0.00	0%	60%	50% 30%	534,901	534,901	
	Patient Engagement Speed	N/A	0.00	0.00	0%					
	Domain 1 Subtotal		5.00	5.00	100%	60%	30%	534,901	534,901	
Domain 4	Domain 4 Pay for Reporting (P4R)	Complete	11.00	11.00	100%	40%	20%	356,600	356,600	
Domain 4	Domain 4 Pay for Performance (P4P)	N/A	N/A	N/A	N/A	0%	0%	-	-	
Domain 4 Subtotal		11.00	11.00	100%	40%	20%	356,600	356,600		
	Total Complete			16.00	100%	100%	50%	891,501	891,501	

Total Project 4.a.i AVs Awarded: 16 out of 16

### **Hide Reviewer Comments**

	Domain 4 Pay for Performance and Pay for Reporting - Project 4.a.i (all Milestones are P4R in DY2)						
AV Driving	Measure	Reviewer Status	AVs Awarded				
	Age-adjusted preventable hospitalizations rate per 10,000 - Aged 18+ years – Ratio of Hispanics to White non-Hispanics	Pass & Ongoing	1				



Print

Print		
Enter Reviewer Comment		
Age-adjusted suicide death rate per 100,000	Pass & Ongoing	1
Enter Reviewer Comment		
Percentage of adults with health insurance - Aged 18- 64 years	Pass & Ongoing	1
Enter Reviewer Comment		
Percentage of premature death (before age 65 years)	Pass & Ongoing	1
Enter Reviewer Comment		
Percentage of premature death (before age 65 years) – Ratio of Black non-Hispanics to White non-Hispanics	Pass & Ongoing	1
Enter Reviewer Comment		
Percentage of premature death (before age 65 years) – Ratio of Hispanics to White non-Hispanics	Pass & Ongoing	1
Enter Reviewer Comment		
Age-adjusted percentage of adult binge drinking during the past month	Pass & Ongoing	1
Enter Reviewer Comment		
Age-adjusted percentage of adults who have a regular health care provider - Aged 18+ years	Pass & Ongoing	1
Enter Reviewer Comment		



New York State Department of Health Delivery System Reform Incentive Payment (DSRIP) Program

Save & Return

Print

Age-adjusted percentage of adults with poor mental health for 14 or more days in the last month	Pass & Ongoing	1			
Enter Reviewer Comment					
Age-adjusted preventable hospitalizations rate per 10,000 - Aged 18+ years	Pass & Ongoing	1			
Enter Reviewer Comment					
Age-adjusted preventable hospitalizations rate per 10,000 - Aged 18+ years – Ratio of Black non-Hispanics to White non-Hispanics	Pass & Ongoing	1			
Enter Reviewer Comment					
Total		11.00			



Print

Achievement Value (AV) Scorecard DY2, Q4 January 1, 2017 - March 31, 2017 (Payment Quarter)

Millennium Collaborative Care - Project 4.d.i

	Project Snapshot					
<b>Project Domain</b> Domain 4: Population-wide Projects: New York's						
Project ID	4.d.i					
Project Title	Reduce Premature Births					

Payment Snapshot	
DY2 Q4 Payment Available	\$ 1,069,801
DY2 Q4 Payment Earned	\$ 1,069,801

	4.d.i Scoresheet										
Domain	Component	Review Status	AVs Available	Net AVs Awarded	Percentage AV	Domain Funding % (DY2)	Domain Funding % (DY2, Q4)	Payment Available (\$)	Net Payment Earned (\$)		
	Domain 1 Organizational	Complete	5.00	5.00	100%						
Domain 1	Project Implementation Speed	N/A	0.00	0.00	0%	60%	30%	641,881	641,881		
	Patient Engagement Speed	N/A	0.00	0.00	0%						
	Domain 1 Subtotal		5.00	5.00	100%	60%	30%	641,881	641,881		
Domain 4	Domain 4 Pay for Reporting (P4R)	Complete	27.00	27.00	100%	40%	20%	427,921	427,921		
Domain 4	Domain 4 Pay for Performance (P4P)	N/A	N/A	N/A	N/A	0%	0%	-	-		
	Domain 4 Subtotal		27.00	27.00	100%	40%	20%	427,921	427,921		
	Total Complete			32.00	100%	100%	50%	1,069,801	1,069,801		

Total Project 4.d.i AVs Awarded: 32 out of 32

### **Hide Reviewer Comments**

	Domain 4 Pay for Performance and Pay for Reporting - Project 4.d.i (all Milestones are P4R in DY2)						
AV Driving	Measure	Reviewer Status	AVs Awarded				
	Adolescent pregnancy rate per 1,000 females - Aged 15- 17 years	Pass & Ongoing	1				



Print

	Print		
	Enter Reviewer Comment		
•	Adolescent pregnancy rate per 1,000 females - Aged 15- 17 years – Ratio of Black non-Hispanics to White nonHispanics	Pass & Ongoing	1
	Enter Reviewer Comment		
	Adolescent pregnancy rate per 1,000 females - Aged 15- 17 years—Ratio of Hispanics to White non-Hispanics	Pass & Ongoing	1
	Enter Reviewer Comment		-
	Age-adjusted percentage of adults who have a regular health care provider - Aged 18+ years	Pass & Ongoing	1
	Enter Reviewer Comment		
	Age-adjusted preventable hospitalizations rate per 10,000 - Aged 18+ years	Pass & Ongoing	1
	Enter Reviewer Comment		
	Age-adjusted preventable hospitalizations rate per 10,000 - Aged 18+ years – Ratio of Black non-Hispanics to White non-Hispanics	Pass & Ongoing	1
	Enter Reviewer Comment		
	Age-adjusted preventable hospitalizations rate per 10,000 - Aged 18+ years – Ratio of Hispanics to White non-Hispanics	Pass & Ongoing	1
	Enter Reviewer Comment		
•	Maternal mortality rate per 100,000 births	Pass & Ongoing	1
	Enter Reviewer Comment		




Print

•	Percentage of adults with health insurance - Aged 18- 64 years	Pass & Ongoing	1
	Enter Reviewer Comment		
•	Percentage of children with any kind of health insurance - Aged under 19 years	Pass & Ongoing	1
	Enter Reviewer Comment		
	Percentage of infants exclusively breastfed in the hospital	Pass & Ongoing	1
	Enter Reviewer Comment		
	Percentage of infants exclusively breastfed in the hospital – Ratio of Black nonHispanics to White nonHispanics	Pass & Ongoing	1
	Enter Reviewer Comment		
	Percentage of infants exclusively breastfed in the hospital – Ratio of Hispanics to White non-Hispanics	Pass & Ongoing	1
	Enter Reviewer Comment		
	Percentage of infants exclusively breastfed in the hospital – Ratio of Medicaid births to non-Medicaid births	Pass & Ongoing	1
	Enter Reviewer Comment		
•	Percentage of live births that occur within 24 months of a previous pregnancy	Pass & Ongoing	1
	Enter Reviewer Comment		
	Percentage of premature death (before age 65 years)	Pass & Ongoing	1



Print

	Print		
	Enter Reviewer Comment		
•	Percentage of premature death (before age 65 years) – Ratio of Black non-Hispanics to White non-Hispanics	Pass & Ongoing	1
	Enter Reviewer Comment		
•	Percentage of premature death (before age 65 years) – Ratio of Hispanics to White non-Hispanics	Pass & Ongoing	1
	Enter Reviewer Comment		
	Percentage of preterm births	Pass & Ongoing	1
	Enter Reviewer Comment		
	Percentage of preterm births – Ratio of Black nonHispanics to White nonHispanics	Pass & Ongoing	1
	Enter Reviewer Comment		
•	Percentage of preterm births – Ratio of Hispanics to White non-Hispanics	Pass & Ongoing	1
	Enter Reviewer Comment		
	Percentage of preterm births – Ratio of Medicaid births to non-Medicaid births	Pass & Ongoing	1
	Enter Reviewer Comment		
•	Percentage of unintended pregnancy among live births	Pass & Ongoing	1
	Enter Reviewer Comment		





Print

	Time		
•	Percentage of unintended pregnancy among live births – Ratio of Black nonHispanics to White nonHispanics	Pass & Ongoing	1
	Enter Reviewer Comment		
•	Percentage of unintended pregnancy among live births—Ratio of Hispanics to White non-Hispanics	Pass & Ongoing	1
	Enter Reviewer Comment		
•	Percentage of unintended pregnancy among live births—Ratio of Medicaid births to non-Medicaid births	Pass & Ongoing	1
	Enter Reviewer Comment		
•	Percentage of women with health coverage - Aged 18-64 years	Pass & Ongoing	1
	Enter Reviewer Comment		
Total			27.00