

Print Summary Print All Achievement Value (AV) Scorecard Mount Sinai PPS, LLC

	PPS Information						
Quarter	DY2, Q4 January 1, 2017 - March 31, 2017 (Payment Quarter)						
PPS	Mount Sinai PPS, LLC						
PPS Number	34						

A	chievement V	/alue (AV) Sco	recard Summa	ary			
Project Link (click on the purple link below to access		AV [	Data		Payme	ent Data	
each individual project report)	AVs Available	AVs Awarded	AV Adjustment	Net AVs Awarded	DY2 Q4 Payment Available	DY2 Q4 Payment Earned	
Domain I - Organizational (All Projects)	5.00	5.00	0.00	5.00	Organizational funds are embedded within each project's payment		
2.a.i	21.00	21.00	0.00	21.00	\$ 2,190,588	\$ 2,190,588	
2.b.iv	22.00	22.00	0.00	22.00	\$ 1,572,314	\$ 1,572,314	
2.b.viii	21.00	21.00	0.00	21.00	\$ 1,704,387	\$ 1,704,387	
2.c.i	22.00	22.00	0.00	22.00	\$ 1,436,689	\$ 1,436,689	
3.a.i	17.00	12.00	0.00	12.00	\$ 1,823,776	\$ 1,297,687	
3.a.iii	17.00	11.00	0.00	11.00	\$ 1,525,091	\$ 984,605	
3.b.i	14.00	13.00	0.00	13.00	\$ 1,381,668	\$ 1,290,569	
3.c.i	13.00	13.00	0.00	13.00	\$ 1,436,090	\$ 1,436,090	
4.b.ii	21.00	21.00	0.00	21.00	\$ 702,144	\$ 702,144	

STATE Department of Health Redesign Team			Delivery				-	nent of Health SRIP) Program
Print Summary Print All					Ac			AV) Scorecard Sinai PPS, LLC
4.c.ii	16.00	16.00	0.00	16.00	\$	779,793	\$	779,793
AV Adjustments (Column F)								
Total	184.00	172.00	0.00	172.00	\$	14,552,540	\$	13,394,866



Print

New York State Department of Health Delivery System Reform Incentive Payment (DSRIP) Program

Achievement Value (AV) Scorecard DY2, Q4 January 1, 2017 - March 31, 2017 (Payment Mount Sinai PPS, LLC - Domain 1 Organizational AVs

Do	main I Organizati	onal Scoresheet	:			
Domain I Organizational	Review Status	AVs Available	AVs Awarded	Adjustments	Net AVs	AV
Workforce Strategy	Complete	1.00	1.00	0.00	1.00	100%
Section 01 - Budget	Complete	1.00	1.00	0.00	1.00	100%
Section 02 - Governance	Complete	1.00	1.00	0.00	1.00	100%
Section 03 - Financial Sustainability	Complete	1.00	1.00	0.00	1.00	100%
Section 04 - Cultural Competency & Health Literacy	Complete	1.00	1.00	0.00	1.00	100%
Section 05 - IT Systems and Processes	Complete	N/A	N/A	N/A	N/A	N/A
Section 06 - Performance Reporting	Complete	N/A	N/A	N/A	N/A	N/A
Section 07 - Practitioner Engagement	Complete	N/A	N/A	N/A	N/A	N/A
Section 08 - Population Health Management	Complete	N/A	N/A	N/A	N/A	N/A
Section 09 - Clinical Integration	Complete	N/A	N/A	N/A	N/A	N/A
Section 10 - General Project Reporting	Complete	N/A	N/A	N/A	N/A	N/A
Total	Complete	5.00	5.00	0.00	5.00	100%

Net Organizational AVs Awarded: 5 out of 5

Hide Reviewer Comments

	Workforce Strategy										
Process Measure	AV Driving	Milestone	Required Due Date	Committed Due Date	Milestone Status	Reviewer Status	AV Awarde				
Workforce Strategy Budget Updates		Workforce Strategy Spending (Baseline)	Ongoing	N/A	Completed	Pass & Complete					



S	ave & R Prin		Achievem	ent Value (AV) :	-	Q4 January 1, 2017 - March 31, 2 t Sinai PPS, LLC - Domain 1 Orgo
	•					
		1. Define target workforce state (in line with DSRIP program's goals)	N/A	N/A	In Process	Pass & Ongoing
	•	<ol> <li>Create a workforce transition roadmap for achieving defined target workforce</li> </ol>	N/A	N/A	In Process	Pass & Ongoing
Additional Norkforce Strategy	•	<ol> <li>Perform detailed gap analysis between current state assessment of workforce and projected future state</li> </ol>	N/A	N/A	In Process	Pass & Ongoing
Budget Updates		4. Produce a compensation and benefit			1	
Jpdates - non AV- Iriving)	•	analysis, covering impacts on both retrained and redeployed staff, as well as new hires, particularly focusing on full and partial placements	6/30/2016	N/A	Completed	Pass & Complete
		5. Develop training strategy	N/A	N/A	In Process	Pass & Ongoing
		Major Risks to Implementation & Risk Mitigation Strategies	N/A	N/A	In Process	Pass & Ongoing



Sa	ve & R	eturn	Achievem	ent Value (AV) :		4 January 1, 2017 - March 31, 2	
	Print				Mount	Sinai PPS, LLC - Domain 1 Orga	inizatior
-	•	Major Dependencies on Organizational Workstreams	N/A	N/A	In Process	Pass & Ongoing	
Additional Workforce Strategy Fopic Areas	•	Roles and Responsibilities	N/A	N/A	In Process	Pass & Ongoing	
		Key Stakeholders	N/A	N/A	In Process	Pass & Ongoing	N,
	•	IT Expectations	N/A	N/A	In Process	Pass & Ongoing	
-	•	Progress Reporting	N/A	N/A	In Process	Pass & Ongoing	
			Total				1

	Section 01 - Budget										
Process Measure	AV Driving	Milestone	Required Due Date	Committed Due Date	Milestone Status	Reviewer Status	AV Awarded				
		Module 1.1 - PPS Budget Report (Baseline)	Ongoing	N/A	Completed	Pass & Complete					



Mount Sinai PPS, LLC - Domain 1 Organizational AVs

Achievement Value (AV) Scorecard DY2, Q4 January 1, 2017 - March 31, 2017 (Payment

		Module 1.2 - PPS Budget Report (Quarterly	Ongoing	N/A	In Process	Pass & Ongoing
Quarterly Project						
Reports, Project		Module 1.3 - PPS Flow of Funds (Baseline)	Ongoing	N/A	Completed	Pass & Complete
Budget and Flow of						
Funds		Module 1.4 - PPS Flow of Funds (Quarterly)	Ongoing	N/A	In Process	Pass & Ongoing
					1	
		Quarterly Progress Reports	N/A	N/A	In Process	Pass & Ongoing
			Total			

	Section 02 - Governance									
Process Measure	AV Driving	Milestone	Required Due Date	Committed Due Date	Milestone Status	Reviewer Status	AV Awarded			
	•	1. Finalize governance structure and sub- committee structure	6/30/2015	N/A	Completed	Pass & Complete				
Governance Structure		<ol> <li>Establish a clinical governance structure, including clinical quality committees for each DSRIP project</li> </ol>	12/31/2015	N/A	Completed	Pass & Complete				

Print

Save & Return



Mount Sinai PPS, LLC - Domain 1 Organizational AVs

Achievement Value (AV) Scorecard DY2, Q4 January 1, 2017 - March 31, 2017 (Payment

<u></u>	Print						
Updates							1
		3. Finalize bylaws and policies or Committee Guidelines where applicable	9/30/2015	N/A	Completed	Pass & Complete	
Governance Process		4. Establish governance structure reporting and monitoring processes	12/31/2015	N/A	Completed	Pass & Complete	
Update							
	•	5. Finalize community engagement plan, including communications with the public and non-provider organizations (e.g. schools, churches, homeless services,	6/30/2016	N/A	Completed	Pass & Complete	
		6. Finalize partnership agreements or contracts with CBOs	N/A	N/A	Completed	Pass & Complete	
Additional							
Governance Milestones (non AV-	•	7. Finalize agency coordination plan aimed at engaging appropriate public sector agencies at state and local levels (e.g. local departments of health and	N/A	N/A	Completed	Pass & Complete	N/A
driving)							
		8. Finalize workforce communication and engagement plan	6/30/2016	N/A	Completed	Pass & Complete	
	•						

Save & Return

Print



Save & Return

New York State Department of Health Delivery System Reform Incentive Payment (DSRIP) Program

	Print				Would	Sinai PPS, LLC - Domain 1 Orga	inizational Avs
		9. Inclusion of CBOs in PPS Implementation	N/A	N/A	Completed	Pass & Complete	
		Major Risks to Implementation & Risk Mitigation Strategies	N/A	N/A	In Process	Pass & Ongoing	
		Major Dependencies on Organizational Workstreams	N/A	N/A	In Process	Pass & Ongoing	
	•	Roles and Responsibilities	N/A	N/A	In Process	Pass & Ongoing	
Additional Governance							N/A
Topic Areas		Key Stakeholders	N/A	N/A	In Process	Pass & Ongoing	NA
		IT Expectations	N/A	N/A	In Process	Pass & Ongoing	
			^				
		Progress Reporting	N/A	N/A	In Process	Pass & Ongoing	
			Total				1

Achievement Value (AV) Scorecard DY2, Q4 January 1, 2017 - March 31, 2017 (Payment Mount Sinai PPS, LLC - Domain 1 Organizational AVs

Section 03 - Financial Sustainability



Save & Return

Print

Achievement Value (AV) Scorecard DY2, Q4 January 1, 2017 - March 31, 2017 (Payment Mount Sinai PPS, LLC - Domain 1 Organizational AVs

Process Measure	AV Driving	Milestone	Required Due Date	Committed Due Date	Milestone Status	Reviewer Status	AV Awarded
		1. Finalize PPS finance structure, including reporting structure	12/31/2015	N/A	Completed	Pass & Complete	
	•	2. Perform network financial health current state assessment and develop financial sustainability strategy to address key issues.	3/31/2016	N/A	Completed	Pass & Complete	
Financial							
Stability Update		<ol> <li>Finalize Compliance Plan consistent with New York State Social Services Law</li> <li>363-d</li> </ol>	12/31/2015	N/A	Completed	Pass & Complete	1
		4. Develop a Value Based Needs Assessment "VNA"	3/31/2017	N/A	Completed	Pass & Complete	
		Major Risks to Implementation & Risk Mitigation Strategies	N/A	N/A	In Process	Pass & Ongoing	
		Major Dependencies on Organizational Workstreams	N/A	N/A	In Process	Pass & Ongoing	



	Roles and Responsibilities	N/A	N/A	In Process	Pass & Ongoing	
Additional Financial Stability Topic Areas						N/A
	Key Stakeholders	N/A	N/A	In Process	Pass & Ongoing	177
	IT Expectations	N/A	N/A	In Process	Pass & Ongoing	
	Progress Reporting	N/A	N/A	In Process	Pass & Ongoing	
		Total				1

Achievement Value (AV) Scorecard DY2, Q4 January 1, 2017 - March 31, 2017 (Payment Mount Sinai PPS, LLC - Domain 1 Organizational AVs

Section 04 - Cultural Competency & Health Literacy									
Process Measure	AV Driving	Milestone	Required Due Date	Committed Due Date	Milestone Status	Reviewer Status	AV Awarded		
		<ol> <li>Finalize cultural competency / health literacy strategy.</li> </ol>	12/31/2015	N/A	Completed	Pass & Complete			
Cultural Competency /Health Literacy	•	2. Develop a training strategy focused on addressing the drivers of health disparities (beyond the availability of language- appropriate material).	6/30/2016	N/A	Completed	Pass & Complete	1		

Save & Return

Print



Achievement Value (AV) Scorecard DY2, Q4 January 1, 2017 - March 31, 2017 (Payment

	Print				Mount	Sinai PPS, LLC - Domain 1 Orga
		Major Risks to Implementation & Risk Mitigation Strategies	N/A	N/A	In Process	Pass & Ongoing
		Major Dependencies on Organizational Workstreams	N/A	N/A	In Process	Pass & Ongoing
Additional Cultural Competency		Roles and Responsibilities	N/A	N/A	In Process	Pass & Ongoing
lealth teracy	•	Key Stakeholders	N/A	N/A	In Process	Pass & Ongoing
pic Areas						
		IT Expectations	N/A	N/A	In Process	Pass & Ongoing
		Progress Reporting	N/A	N/A	In Process	Pass & Ongoing
			Total			

	Section 05 - IT Systems and Processes								
Process Measure	Driving	Milestone	Required Due Date	Committed Due Date	Milestone Status	Reviewer Status	AV Awarded		

Save & Return



Save & Return

New York State Department of Health Delivery System Reform Incentive Payment (DSRIP) Program

Achievement Value (AV) Scorecard DY2, Q4 January 1, 2017 - March 31, 2017 (Payment

	Print				Moun	t Sinai PPS, LLC - Domain 1 Orga	nizational AVs
	•	1. Perform current state assessment of IT capabilities across network, identifying any critical gaps, including readiness for data sharing and the implementation of interoperable IT platform(s).	9/30/2016	N/A	Complete	Pass & Complete	
		2. Develop an IT Change Management Strategy.	12/31/2016	N/A	Complete	Pass & Complete	
IT Systems and Processes							N/A
		3. Develop roadmap to achieving clinical data sharing and interoperable systems across PPS network	N/A	N/A	In Process	Pass & Ongoing	
		4. Develop a specific plan for engaging attributed members in Qualifying Entities	N/A	N/A	In Process	Pass & Ongoing	
		5. Develop a data security and confidentiality plan.	6/30/2016	N/A	Complete	Pass & Complete	
		Major Risks to Implementation & Risk Mitigation Strategies	N/A	N/A	In Process	Pass & Ongoing	
		Major Dependencies on Organizational Workstreams	N/A	N/A	In Process	Pass & Ongoing	



Pass & Ongoing

Pass & Ongoing

Pass & Ongoing

N/A

0

Sa Sa	ave & Re	eturn	Achievem	ent Value (AV) S	
	Print				Μοι
Additional					
IT Systems and		Roles and Responsibilities	N/A	N/A	In Process
Processes Topic Areas					
Topic Arcus		Key Stakeholders	N/A	N/A	In Process
		Progress Reporting	N/A	N/A	In Process

Achievement Value (AV) Scorecard DY2, Q4 January 1, 2017 - March 31, 2017 (Payment Mount Sinai PPS, LLC - Domain 1 Organizational AVs

Т	0	t	а	I	

Section 06 - Performance Reporting									
Process Measure	AV Driving	Milestone	Required Due Date	Committed Due Date	Milestone Status	Reviewer Status	AV Awarded		
		<ol> <li>Establish reporting structure for PPS- wide performance reporting and communication.</li> </ol>	N/A	N/A	In Process	Pass & Ongoing	N/A		
Performanc e Reporting	•	2. Develop training program for organizations and individuals throughout the network, focused on clinical quality and performance reporting.	N/A	N/A	In Process	Pass & Ongoing	N/A		



Mount Sinai PPS, LLC - Domain 1 Organizational AVs

Achievement Value (AV) Scorecard DY2, Q4 January 1, 2017 - March 31, 2017 (Payment

Print Major Risks to Implementation & Risk N/A Pass & Ongoing N/A In Process Mitigation Strategies Major Dependencies on Organizational N/A N/A Pass & Ongoing In Process Workstreams Roles and Responsibilities N/A N/A Pass & Ongoing In Process Additional Performanc N/A e Reporting N/A Key Stakeholders N/A Pass & Ongoing In Process Topic Areas IT Expectations N/A N/A Pass & Ongoing In Process Progress Reporting N/A N/A Pass & Ongoing In Process Total 0

	Section 07 - Practitioner Engagement								
Process Measure	AV Driving	Milestone	Required Due Date	Committed Due Date	Milestone Status	Reviewer Status	AV Awarded		
		1. Develop Practitioners communication and engagement plan.	N/A	N/A	In Process	Pass & Ongoing			

Save & Return




Achievement Value (AV) Scorecard DY2, Q4 January 1, 2017 - March 31, 2017 (Payment

	Print				Moun	t Sinai PPS, LLC - Domain 1 Orga	inization
	-						
Practitioner Engagement	•	<ol> <li>Develop training / education plan targeting practioners and other professional groups, designed to educate them about the DSRIP program and your PPS-specific quality improvement agenda.</li> </ol>	N/A	N/A	In Process	Pass & Ongoing	N,
_		Major Risks to Implementation & Risk Mitigation Strategies	N/A	N/A	In Process	Pass & Ongoing	
		Major Dependencies on Organizational Workstreams	N/A	N/A	In Process	Pass & Ongoing	
		Roles and Responsibilities	N/A	N/A	In Process	Pass & Ongoing	-
Additional Practitioner							
Engagement Topic Areas		Key Stakeholders	N/A	N/A	In Process	Pass & Ongoing	N/
-		IT Expectations	N/A	N/A	In Process	Pass & Ongoing	
	-						
		Progress Reporting	N/A	N/A	In Process	Pass & Ongoing	
1							

Save & Return

NEW YORK STATE of Healt	ment Redesign Team	New York State Depart Delivery System Reform Incentive Payment (E	
Save & Return	n	Achievement Value (AV) Scorecard DY2, Q4 January 1, 2017 - March 31, 2	
Print		Mount Sinai PPS, LLC - Domain 1 Orga	nizational AVs
		Total	0

Section 08 - Population Health Management								
Process Measure	AV Driving	Milestone	Required Due Date	Committed Due Date	Milestone Status	Reviewer Status	AV Awarded	
		<ol> <li>Develop population health management roadmap.</li> </ol>	N/A	N/A	In Process	Pass & Ongoing	N/A	
Population								
Health		2. Finalize PPS-wide bed reduction plan.	N/A	N/A	In Process	Pass & Ongoing	N/A	
		Major Risks to Implementation & Risk Mitigation Strategies	N/A	N/A	In Process	Pass & Ongoing		
		Major Dependencies on Organizational Workstreams	N/A	N/A	In Process	Pass & Ongoing		
		Roles and Responsibilities	N/A	N/A	In Process	Pass & Ongoing		
Additional Population							N/A	
Health Topic Areas		Key Stakeholders	N/A	N/A	In Process	Pass & Ongoing		



 IT Expectations
 N/A
 N/A
 In Process
 Pass & Ongoing

 Progress Reporting
 N/A
 N/A
 In Process
 Pass & Ongoing

 Progress Reporting
 N/A
 N/A
 In Process
 Pass & Ongoing

**Section 09 - Clinical Integration** AV **Required Due** Committed Due Process Milestone Milestone **Reviewer Status** AV Awarded Driving Date Date Status Measure 1. Perform a clinical integration 'needs 12/31/2016 N/A Completed Pass & Complete assessment'. N/A Clinical Integration 2. Develop a Clinical Integration strategy. N/A N/A Pass & Ongoing In Process N/A Major Risks to Implementation & Risk N/A Pass & Ongoing N/A In Process Mitigation Strategies Major Dependencies on Organizational Pass & Ongoing N/A N/A In Process Workstreams Roles and Responsibilities N/A N/A In Process Pass & Ongoing

NEW YORK STATE Department Medicaid of Health Redesign Team

Save & Return Print

Achievement Value (AV) Scorecard DY2, Q4 January 1, 2017 - March 31, 2017 (Payment Mount Sinai PPS, LLC - Domain 1 Organizational AVs



Sa	ave & Re	eturn	Achievement Value (AV) Scorecard DY2, Q4 January 1, 2017 - March 31, 20.				
	Print				Mount	: Sinai PPS, LLC - Domain 1 Orga	nizational AVs
Additional Clinical							N/A
Integration Topic Areas		Key Stakeholders	N/A	N/A	In Process	Pass & Ongoing	NA
			1	1	1		
		IT Expectations	N/A	N/A	In Process	Pass & Ongoing	
				1	1		
		Progress Reporting	N/A	N/A	In Process	Pass & Ongoing	
			Total				0



Save & Return Print

Achievement Value (AV) Scorecard DY2, Q4 January 1, 2017 - March 31, 2017 (Payment Quarter) Mount Sinai PPS, LLC AV Adjustments

	AV	Adjustment	Scoresheet					
	AVs Per	Total	Total AVs	Total AVs	Awarded	Adjusted	Net A	Vs Awarded
Adjustment	Project Pro	Projects	Available	Net	Percentage	AUJUSTEU	Net	Percentage AV
	FIOJECC	Selected	Available	Awarded	AV	~~3	Awarded	Percentage AV
Organizational Adjustments (applied to all projects)	5.00	10.00	50.00	50.00	100%	0.00	50.00	100%
Project Adjustments (applied to one project only)	Various	10.00	134.00	122.00	91%	0.00	122.00	91%
Total			184.00	172.00	93%	0.00	172.00	93%

Hide Reviewer Comments

 No AV Adjustments

 Please note that there are no AV adjustments for Mount Sinai PPS, LLC in DY2, Q1

Project Adjustments

Organizational



Save & Return

Print

New York State Department of Health Delivery System Reform Incentive Payment (DSRIP) Program

Mount Sinai PPS, LLC - Project 2.a.i

2,190,588

\$

 Project Snapshot

 Project Domain
 System Transformation Projects (Domain 2)

 Project ID
 2.a.i

 Project Title
 Create an Integrated Delivery System focused on Evidence Based Medicine and Population Health Management

Payment Snaps	hot	
DY2 Q4 Payment Available	\$	2,190,588

Achievement Value (AV) Scorecard DY2, Q4 January 1, 2017 - March 31, 2017 (Payment Quarter)

					2.a.i Scoresheet						
Domain	Component	Review Status	AVs Available	Net AVs Awarded	Percentage AV	Domain Funding % (DY2)	Domain Funding % (DY2, Q4)	Payment Available (\$)	Net Payment Earned (\$)		
	Domain 1 Organizational	Complete	5.00	5.00	100%		% 30%				
Domain 1	Project Implementation Speed	Complete	1.00	1.00	100%	60%		1,314,353	1,314,353		
	Patient Engagement Speed	N/A	0.00	0.00	0%						
	Domain 1 Subtotal		6.00	6.00	100%	60%	30%	1,314,353	1,314,353		
Domain 2	Domain 2 Pay for Reporting (P4R)	Complete	15.00	15.00	100%	40%	20%	876,235	876,235		
Domain 2	Domain 2 Pay for Performance (P4P)	N/A	N/A	N/A	N/A	0%	0%	-	-		
	Domain 2 Subtotal		15.00	15.00	100%	40%	20%	876,235	876,235		
	Total	Complete	21.00	21.00	100%	100%	50%	2,190,588	2,190,588		

**DY2 Q4 Payment Earned** 

Total Project 2.a.i AVs Awarded: 21 out of 21

Hide Reviewer Comments

	Domain 1 Project Milestones - Project 2.a.i							
AV Driving	Project Requirement and Metric/Deliverable	Required Due Date	Committed Due Date	Milestone Status	Reviewer Status	AVs Awarded		
	Module 1 - Major risks to implementation and mitigation strategies	Ongoing	N/A		Pass & Ongoing	N/A		
	Enter Reviewer Comment							



Save & Return	
Print	

Module 2 - Project Implementation Speed	Ongoing	N/A	In Process	Pass & Ongoing	1.00
Enter Revie	wer Commen	t			
Total					1.00

	Domain 1 Project Prescribed N	lilestones - P	roject 2.a.i					
AV Driving	Project Requirement and Metric/Deliverable	Required Due Date	Committed Due Date	Milestone Status	Reviewer Status	AVs Awarded		
	1. All PPS providers must be included in the Integrated Delivery System. The IDS should include all medical, behavioral, post-acute, long-term care, and community-based service providers within the PPS network; additionally, the IDS structure must include payers and social service organizations, as necessary to support its strategy.			In Process	Pass & Ongoing	N/A		
	Enter Revie	wer Commer	nt					
	2. Utilize partnering HH and ACO population health management systems and capabilities to implement the PPS' strategy towards evolving into an IDS.	3/31/2017	3/31/2017	In Process	Pass & Complete	0.33		
	Enter Reviewer Comment							
	3. Ensure patients receive appropriate health care and community support, including medical and behavioral health, post-acute care, long term care and public health services.	3/31/2017	3/31/2017	In Process	Pass & Complete	0.33		
	Enter Reviewer Comment							
•	4. Ensure that all PPS safety net providers are actively sharing EHR systems with local health information exchange/RHIO/SHIN-NY and sharing health information among clinical partners, including directed exchange (secure messaging), alerts and patient record look up, by the end of Demonstration Year (DY) 3.			In Process	Pass & Ongoing	N/A		



Save & Return Print

Enter Revie	wer Commen	nt						
5. Ensure that EHR systems used by participating safety net providers meet Meaningful Use and PCMH Level 3 standards and/or APCM by the end of Demonstration Year 3.			In Process	Pass & Ongoing	N/A			
Enter Reviewer Comment								
6. Perform population health management by actively using EHRs and other IT platforms, including use of targeted patient registries, for all participating safety net providers.			In Process	Pass & Ongoing	N/A			
Enter Revie	wer Commen	nt						
7. Achieve 2014 Level 3 PCMH primary care certification and/or meet state-determined criteria for Advanced Primary Care Models for all participating PCPs, expand access to primary care providers, and meet EHR Meaningful Use standards by the end of DY 3.			In Process	Pass & Ongoing	N/A			
Enter Revie	wer Commer	nt						
8. Contract with Medicaid Managed Care Organizations and other payers, as appropriate, as an integrated system and establish value-based payment arrangements.			In Process	Pass & Ongoing	N/A			
Enter Revie	wer Commen	nt						
9. Establish monthly meetings with Medicaid MCOs to discuss utilization trends, performance issues, and payment reform.	3/31/2017	3/31/2017	In Process	Pass & Complete	0.33			
Enter Revie	wer Commer	nt						
10. Re-enforce the transition towards value-based payment reform by aligning provider compensation to patient outcomes.			In Process	Pass & Ongoing	N/A			
Enter Revie	wer Commen	nt						



Save & Return	
Print	

11. Engage patients in the integrated delivery system through outreach and navigation activities, leveraging community health workers, peers, and culturally competent community-based organizations, as		In Process	Pass & Ongoing	N/A
Enter Reviev	ver Comment			
Total				1.00

	Domain 2 Pay for Performance and Pay for Reporting - Project 2.a.i (all Milestones are P4R i	n DY2)	
AV Driving	Measure	Reviewer Status	AVs Awarded
	Adult Access to Preventive or Ambulatory Care - 20 to 44 years	Pass & Ongoing	0.3333333
	Enter Reviewer Comment		
	Adult Access to Preventive or Ambulatory Care - 45 to 64 years	Pass & Ongoing	0.3333333
	Enter Reviewer Comment		
	Adult Access to Preventive or Ambulatory Care - 65 and older	Pass & Ongoing	0.3333333
	Enter Reviewer Comment		
	CAHPS Measures - Care Coordination with provider up-to-date about care received from other providers	Pass & Ongoing	1
	Enter Reviewer Comment		
	Children's Access to Primary Care- 12 to 24 months	Pass & Ongoing	0.25
	Enter Reviewer Comment		



Save & Return Print

Children's Access to Primary Care- 25 months to 6 years	Pass & Ongoing	0.25
Enter Reviewer Comment		
Children's Access to Primary Care- 7 to 11 years	Pass & Ongoing	0.25
Enter Reviewer Comment		
Children's Access to Primary Care- 12 to 19 years	Pass & Ongoing	0.25
Enter Reviewer Comment		
Getting Timely Appointments, Care and information (Q6, 8, 10, and 12)	Pass & Ongoing	0.5
Enter Reviewer Comment		
Helpful, Courteous, and Respectful Office Staff (Q24 and 25)	Pass & Ongoing	0.5
Enter Reviewer Comment		
H-CAHPS – Care Transition Metrics	Pass & Ongoing	1
Enter Reviewer Comment		
Medicaid Spending on ER and Inpatient Services ±	Pass & Ongoing	1
Enter Reviewer Comment		
Medicaid spending on Primary Care and community based behavioral health care	Pass & Ongoing	1



#### Save & Return Achievement Value (AV) Scorecard DY2, Q4 January 1, 2017 - March 31, 2017 (Payment Quarter) Mount Sinai PPS, LLC - Project 2.a.i Print Enter Reviewer Comment PDI 90- Composite of all measures +/-Pass & Ongoing 1 Enter Reviewer Comment Percent of eligible providers with participating agreements with RHIOs, meeting Meaningful Use criteria and able Pass & Ongoing 1 to participate in bidirectional exchange Enter Reviewer Comment Percent of PCP meeting PCMH (NCQA) or Advance Primary Care (SHIP) standards Pass & Ongoing 1 Enter Reviewer Comment Percent of total Medicaid provider reimbursement received through sub-capitation or other forms of non-FFS Pass & Ongoing 1 reimbursement Enter Reviewer Comment Potentially Avoidable Emergency Room Visits Pass & Ongoing 1 Enter Reviewer Comment Potentially Avoidable Readmissions Pass & Ongoing 1 Enter Reviewer Comment PQI 90 – Composite of all measures +/-Pass & Ongoing 1 Enter Reviewer Comment

NY S	EW ORK TATE     Department of Health     Medicaid Redesign Team       Save & Return     Act	Delivery System Refor hievement Value (AV) Scorecard DY2, Q4 January 1, 2013	New York State Departme m Incentive Payment (DSF 7 - March 31, 2017 (Payme Mount Sinai PPS, LLC -	RIP) Program ent Quarter)
	Primary Care - Length of Relationship - Q3		Pass & Ongoing	0.5
				0.5
		Enter Reviewer Comment		
	Primary Care - Usual Source of Care - Q2		Pass & Ongoing	0.5
		Enter Reviewer Comment		
		Total		15.00



Save & Return Print Achievement Value (AV) Scorecard DY2, Q4 January 1, 2017 - March 31, 2017 (Payment Quarter) Mount Sinai PPS, LLC - Project 2.b.iv

	Project Snapshot	Payment Snapsho	t	
<b>Project Domain</b>	System Transformation Projects (Domain 2)	DY2 Q4 Payment Available	\$	1,572,314
Project ID	2.b.iv	DY2 Q4 Payment Earned	\$	1,572,314
Project Title	Care transitions intervention patients with a care transition plan developed prior to discharge.			

			2.b.iv Scores	heet												
Domain	Component	Review Status	AVs Available	Net AVs Awarded	Percentage AV	Domain Funding % (DY2)	Domain Funding % (DY2, Q4)	Payment Available (\$)	Net Payment Earned (\$)							
	Domain 1 Organizational	Complete	5.00	5.00	100%	60%										
Domain 1	Project Implementation Speed	Complete	1.00	1.00	100%		30%	943,388	943,388							
	Patient Engagement Speed	Complete	1.00	1.00	100%											
	Domain 1 Subtotal		7.00	7.00	100%	60%	30%	943,388	943,388							
Domain 2	Domain 2 Pay for Reporting (P4R)	Complete	15.00	15.00	100%	40%	20%	628,926	628,926							
Domain 2	Domain 2 Pay for Performance (P4P)	N/A	N/A	N/A	N/A	0%	0%	-	-							
	Domain 2 Subtotal			15.00	100%	40%	20%	628,926	628,926							
	Total Complete		22.00	22.00	100%	100%	50%	1,572,314	1,572,314							

Total Project 2.b.iv AVs Awarded: 22 out of 22

### Hide Reviewer Comments

Domain 1 Project Milestones - Project 2.b.iv						
AV Driving	Project Requirement and Metric/Deliverable	Required Due Date	Committed Due Date	Milestone Status	Reviewer Status	AVs Awarded
	Module 1 - Major risks to implementation and mitigation strategies	Ongoing	N/A	In Process	Pass & Ongoing	N/A

Achievement Value (AV) Scorecard DY2, Q4 January 1, 2017 - March 31, 2017 (Payment Quarter) Mount Sinai PPS, LLC - Project 2.b.iv

-	Enter Reviewer Comment						
	Module 2 - Project Implementation Speed	3/31/2017	3/31/2017	Completed	Pass & Complete	1.00	
	Enter Reviewer Comment						
	Module 3 - Patient Engagement Speed	Ongoing	N/A	In Process	Pass & Ongoing	1	
	Enter Reviewer Comment						
Total						2.00	

	Domain 1 Project Prescribed Milestones - Project 2.b.iv						
AV Driving	Project Requirement and Metric/Deliverable	Required Due Date	Committed Due Date	Milestone Status	Reviewer Status	AVs Awarded	
	1. Develop standardized protocols for a Care Transitions Intervention Model with all participating hospitals, partnering with a home care service or other appropriate community agency.	3/31/2017	3/31/2017	Completed	Pass & Complete	0.20	
	Enter Reviewer Comment						
	<ol> <li>Engage with the Medicaid Managed Care Organizations and Health Homes to develop transition of care protocols that will ensure appropriate post-discharge protocols are followed.</li> </ol>			In Process	Pass & Ongoing	N/A	
	Enter Reviewer Comment						
	3. Ensure required social services participate in the project.			In Process	Pass & Ongoing	N/A	
	Enter Reviewer Comment						

NEW<br/>YORK<br/>STATEDepartment<br/>of HealthMedicaid<br/>Redesign Team

Save & Return

Print



	Save & Return Achievement Value (A	AV) Scorecard	d DY2, Q4 Jar	uary 1, 2017	- March 31, 2017 (Paymer Mount Sinai PPS, LLC - Pl	
•	<ul> <li>4. Transition of care protocols will include early notification of planned discharges and the ability of the transition care manager to visit the patient in the hospital to develop the transition of care services.</li> </ul>	3/31/2017	3/31/2017	Completed	Pass & Complete	0.20
	Enter Revie	ewer Commen	ot			
	5. Protocols will include care record transitions with timely updates provided to the members' providers, particularly primary care provider.	3/31/2017	3/31/2017	Completed	Pass & Complete	0.20
	Enter Reviewer Comment					
	6. Ensure that a 30-day transition of care period is established.	3/31/2017	3/31/2017	Completed	Pass & Complete	0.20
	Enter Reviewer Comment					
	7. Use EHRs and other technical platforms to track all patients engaged in the project.	3/31/2017	3/31/2017	Completed	Pass & Complete	0.20
	Enter Reviewer Comment					
	Total					1.00

	Domain 2 Pay for Performance and Pay for Reporting - Project 2.b.iv (all Milestones are P4R in DY2)						
AV Driving	Measure	Reviewer Status	AVs Awarded				
	Adult Access to Preventive or Ambulatory Care - 20 to 44 years	Pass & Ongoing	0.3333333				
	Enter Reviewer Comment						
	Adult Access to Preventive or Ambulatory Care - 45 to 64 years	Pass & Ongoing	0.3333333				
	Enter Reviewer Comment						



Save & Return	
Print	

Adult Access to Preventive or Ambulatory Care - 65 and older	Pass & Ongoing	0.3333333
Enter Reviewer Comment		
CAHPS Measures - Care Coordination with provider up-to-date about care received from other providers	Pass & Ongoing	1
Enter Reviewer Comment		
Children's Access to Primary Care- 12 to 19 years	Pass & Ongoing	0.25
Enter Reviewer Comment		
Children's Access to Primary Care- 12 to 24 months	Pass & Ongoing	0.25
Enter Reviewer Comment		
Children's Access to Primary Care- 25 months to 6 years	Pass & Ongoing	0.25
Enter Reviewer Comment		
Children's Access to Primary Care- 7 to 11 years	Pass & Ongoing	0.25
Enter Reviewer Comment		
Getting Timely Appointments, Care and information (Q6, 8, 10, and 12)	Pass & Ongoing	0.5
Enter Reviewer Comment		
Helpful, Courteous, and Respectful Office Staff (Q24 and 25)	Pass & Ongoing	0.5



#### Save & Return Achievement Value (AV) Scorecard DY2, Q4 January 1, 2017 - March 31, 2017 (Payment Quarter) Mount Sinai PPS, LLC - Project 2.b.iv Print Enter Reviewer Comment H-CAHPS – Care Transition Metrics Pass & Ongoing 1 Enter Reviewer Comment Medicaid Spending on ER and Inpatient Services ± Pass & Ongoing 1 Enter Reviewer Comment Medicaid spending on Primary Care and community based behavioral health care Pass & Ongoing 1 Enter Reviewer Comment PDI 90- Composite of all measures +/-Pass & Ongoing 1 Enter Reviewer Comment Percent of eligible providers with participating agreements with RHIOs, meeting Meaningful Use criteria and Pass & Ongoing 1 able to participate in bidirectional exchange Enter Reviewer Comment Percent of PCP meeting PCMH (NCQA) or Advance Primary Care (SHIP) standards Pass & Ongoing 1 Enter Reviewer Comment Percent of total Medicaid provider reimbursement received through sub-capitation or other forms of non-FFS Pass & Ongoing 1 reimbursement Enter Reviewer Comment

NEW YORK STATE         Department of Health         Medicaid Redesign Team           Delivery System			New York State Department of Healt eform Incentive Payment (DSRIP) Program		
	Save & Return Print	Achievement Value (AV) Scorecard DY2, Q4 January 1, 2017	- March 31, 2017 (Payme Mount Sinai PPS, LLC - P	-	
	Potentially Avoidable Emergency Room Visits		Pass & Ongoing	1	
		Enter Reviewer Comment			
	Potentially Avoidable Readmissions		Pass & Ongoing	1	
		Enter Reviewer Comment			
	PQI 90 – Composite of all measures +/-		Pass & Ongoing	1	
		Enter Reviewer Comment			
	Primary Care - Length of Relationship - Q3		Pass & Ongoing	0.5	
		Enter Reviewer Comment			
	Primary Care - Usual Source of Care - Q2		Pass & Ongoing	0.5	
		Enter Reviewer Comment			
		Total		15.00	



Save & Return Print Achievement Value (AV) Scorecard DY2, Q4 January 1, 2017 - March 31, 2017 (Payment Quarter) Mount Sinai PPS, LLC - Project 2.b.viii


	Project Snapshot	Payment Snapshot	
Project Domain	System Transformation Projects (Domain 2)	DY2 Q4 Payment Available	\$ 1,704,387
Project ID	2.b.viii	DY2 Q4 Payment Earned	\$ 1,704,387
Project Title	Hospital-Home Care Collaboration Solutions		

		2.b.viii Score	sheet						
Domain	Component	Review Status	AVs Available	Net AVs Awarded	Percentage AV	Domain Funding % (DY2)	Domain Funding % (DY2, Q4)	Payment Available (\$)	Net Payment Earned (\$)
	Domain 1 Organizational	Complete	5.00	5.00	100%	60%		1,022,632	1,022,632
Domain 1	Project Implementation Speed	Complete	1.00	1.00	100%		30%		
	Patient Engagement Speed	Complete	1.00	1.00	100%				
	Domain 1 Subtotal		7.00	7.00	100%	60%	30%	1,022,632	1,022,632
Domain 2	Domain 2 Pay for Reporting (P4R)	Complete	14.00	14.00	100%	40%	20%	681,755	681,755
Domain 2	Domain 2 Pay for Performance (P4P)	N/A	N/A	N/A	N/A	0%	0%	-	-
	Domain 2 Subtotal			14.00	100%	40%	20%	681,755	681,755
	Total	Complete	21.00	21.00	100%	100%	50%	1,704,387	1,704,387

Total Project 2.b.viii AVs Awarded: 21 out of 21

# Hide Reviewer Comments

Domain 1 Project Milestones - Project 2.b.viii						
AV Driving	Project Requirement and Metric/Deliverable	Required Due Date	Committed Due Date	Milestone Status	Reviewer Status	AVs Awarded
	Module 1 - Major risks to implementation and mitigation strategies	Ongoing	N/A	In Process	Pass & Ongoing	N/A



NEW YORK STATE Department of Health Medicaid Redesign Team

> Achievement Value (AV) Scorecard DY2, Q4 January 1, 2017 - March 31, 2017 (Payment Quarter) Mount Sinai PPS, LLC - Project 2.b.viii

Enter Reviewer Comment						
Module 2 - Project Implementation Speed	Ongoing	N/A	In Process	Pass & Ongoing	1.00	
Enter Reviewer Comment						
Module 3 - Patient Engagement Speed	Ongoing	N/A	In Process	Pass & Ongoing	1	
Enter Reviewer Comment						
Total						

	Domain 1 Project Prescribed Milestones - Project 2.b.viii							
AV Driving	Project Requirement and Metric/Deliverable	Required Due Date	Committed Due Date	Milestone Status	Reviewer Status	AVs Awarded		
	1. Assemble Rapid Response Teams (hospital/home care) to facilitate patient discharge to home and assure needed home care services are in place, including, if appropriate, hospice.			In Process	Pass & Ongoing	N/A		
	Enter Reviewer Comment							
	2. Ensure home care staff have knowledge and skills to identify and respond to patient risks for readmission, as well as to support evidence-based medicine and chronic care management.	3/31/2017	3/31/2017	Completed	Pass & Complete	0.14		
	Enter Reviewer Comment							
	3. Develop care pathways and other clinical tools for monitoring chronically ill patients, with the goal of early identification of potential instability and intervention to avoid hospital transfer.	3/31/2017	3/31/2017	Completed	Pass & Complete	0.14		

Save & Return

Print



Save & Return	
Print	

Enter Reviewer Comment							
4. Educate all staff on care pathways and INTERACT-like principles.	3/31/2017	3/31/2017	Completed	Pass & Complete	0.14		
Enter Revie	wer Commen	it .					
5. Develop Advance Care Planning tools to assist residents and families in expressing and documenting their wishes for near end of life and end of life care.	3/31/2017	3/31/2017	Completed	Pass & Complete	0.14		
Enter Revie	wer Commen	nt					
6. Create coaching program to facilitate and support implementation.	3/31/2017	3/31/2017	Completed	Pass & Complete	0.14		
Enter Reviewer Comment							
7. Educate patient and family/caretakers, to facilitate participation in planning of care.	3/31/2017	3/31/2017	Completed	Pass & Complete	0.14		
Enter Reviewer Comment							
8. Integrate primary care, behavioral health, pharmacy, and other services into the model in order to enhance coordination of care and medication management.			In Process	Pass & Ongoing	N/A		
Enter Reviewer Comment							
9. Utilize telehealth/telemedicine to enhance hospital-home care collaborations.			In Process	Pass & Ongoing	N/A		
Enter Reviewer Comment							



Save &	Return
Pr	int

10. Utilize interoperable EHR to enhance communication and avoid medication errors and/or duplicative services.			In Process	Pass & Ongoing	N/A			
Enter Revie	Enter Reviewer Comment							
11. Measure outcomes (including quality assessment/root cause analysis of transfer) in order to identify additional interventions.			In Process	Pass & Ongoing	N/A			
Enter Reviewer Comment								
12. Use EHRs and other technical platforms to track all patients engaged in the project.	3/31/2017	3/31/2017	Completed	Pass & Complete	0.14			
Enter Reviewer Comment								
Total								

	Domain 2 Pay for Performance and Pay for Reporting - Project 2.b.viii (all Milestones are P4R in DY2)							
AV Driving	Measure	Reviewer Status	AVs Awarded					
	Adult Access to Preventive or Ambulatory Care - 20 to 44 years	Pass & Ongoing	0.3333333					
	Enter Reviewer Comment							
	Adult Access to Preventive or Ambulatory Care - 45 to 64 years	Pass & Ongoing	0.3333333					
	Enter Reviewer Comment							
	Adult Access to Preventive or Ambulatory Care - 65 and older	Pass & Ongoing	0.3333333					
	Enter Reviewer Comment							



Save	&	Return	
	Pri	nt	

Achievement Value (AV) Scorecard DY2, Q4 January 1, 2017 - March 31, 2017 (Payment Quarter) Mount Sinai PPS, LLC - Project 2.b.viii

CAHPS Measures - Care Coordination with provider up-to-date about care received from other providers	Pass & Ongoing	1
Enter Reviewer Comment		
Children's Access to Primary Care- 12 to 19 years	Pass & Ongoing	0.25
Enter Reviewer Comment		
Children's Access to Primary Care- 12 to 24 months	Pass & Ongoing	0.25
Enter Reviewer Comment		
Children's Access to Primary Care- 25 months to 6 years	Pass & Ongoing	0.25
Enter Reviewer Comment		
Children's Access to Primary Care- 7 to 11 years	Pass & Ongoing	0.25
Enter Reviewer Comment		
Getting Timely Appointments, Care and information (Q6, 8, 10, and 12)	Pass & Ongoing	0.5
Enter Reviewer Comment		
Helpful, Courteous, and Respectful Office Staff (Q24 and 25)	Pass & Ongoing	0.5
Enter Reviewer Comment		
H-CAHPS – Care Transition Metrics	Pass & Ongoing	1



Save 8	k Return	

Print

Achievement Value (AV) Scorecard DY2, Q4 January 1, 2017 - March 31, 2017 (Payment Quarter) Mount Sinai PPS, LLC - Project 2.b.viii

Enter Reviewer Comment		
Medicaid Spending on ER and Inpatient Services ±	Pass & Ongoing	1
Enter Reviewer Comment		
Medicaid spending on Primary Care and community based behavioral health care	Pass & Ongoing	1
Enter Reviewer Comment		
PDI 90– Composite of all measures +/-	Pass & Ongoing	1
Enter Reviewer Comment		
Percent of eligible providers with participating agreements with RHIOs, meeting Meaningful Use criteria and able to participate in bidirectional exchange	Pass & Ongoing	1
Enter Reviewer Comment		
Percent of PCP meeting PCMH (NCQA) or Advance Primary Care (SHIP) standards	Pass & Ongoing	1
Enter Reviewer Comment		
Percent of total Medicaid provider reimbursement received through sub-capitation or other forms of non-FFS reimbursement	Pass & Ongoing	N/A
Enter Reviewer Comment		
Potentially Avoidable Emergency Room Visits	Pass & Ongoing	1
Enter Reviewer Comment		

NEW YORK STATEDepartment of HealthMedicaid Redesign TeamNew York State Department of HealthDelivery System Reform Incentive Payment (DSRIP) Program						
Save & Return Achievement Value (AV) Scorecard DY2, Q4 January 1, 2017 - March 31, 2017 (Payment Quarter) Mount Sinai PPS, LLC - Project 2.b.viii						
Potentially Avoidable Readmissions	Pass & Ongoing	1				
Enter Reviewer Comment						
PQI 90 – Composite of all measures +/-	Pass & Ongoing	1				
Enter Reviewer Comment						
Primary Care - Length of Relationship - Q3	Pass & Ongoing	0.5				
Enter Reviewer Comment						
Primary Care - Usual Source of Care - Q2	Pass & Ongoing	0.5				
Enter Reviewer Comment						
Total		14.00				



Save & Return Print Achievement Value (AV) Scorecard DY2, Q4 January 1, 2017 - March 31, 2017 (Payment Quarter) Mount Sinai PPS, LLC - Project 2.c.i

Project Snapshot					
Project Domain	System Transformation Projects (Domain 2)				
Project ID	2.c.i				
	To develop a community based health navigation				
Project Title	service to assist patients to access healthcare				
	services efficiently				

Payment Snapshot	
DY2 Q4 Payment Available	\$ 1,436,689
DY2 Q4 Payment Earned	\$ 1,436,689

			2.c.i Scores	heet						
Domain	Component	Review Status	AVs Available	Net AVs Awarded	Percentage AV	Domain Funding % (DY2)	Domain Funding % (DY2, Q4)	Payment Available (\$)	Net Payment Earned (\$)	
	Domain 1 Organizational	Complete	5.00	5.00	100%	60% 30				
Domain 1	Project Implementation Speed	Complete	1.00	1.00	100%		30%	862,014	862,014	
	Patient Engagement Speed	Complete	1.00	1.00	100%					
	Domain 1 Subtotal		7.00	7.00	100%	60%	30%	862,014	862,014	
Domain 2	Domain 2 Pay for Reporting (P4R)	Complete	15.00	15.00	100%	40%	20%	574,676	574,676	
Domain 2	Domain 2 Pay for Performance (P4P)	N/A	N/A	N/A	N/A	0%	0%	-	-	
	Domain 2 Subtotal		15.00	15.00	100%	40%	20%	574,676	574,676	
	Total	Complete	22.00	22.00	100%	100%	50%	1,436,689	1,436,689	

Total Project 2.c.i AVs Awarded: 22 out of 22

Domain 1 Project Milestones - Project 2.c.i						
AV Driving	Project Requirement and Metric/Deliverable	Required Due Date	Committed Due Date	Milestone Status	Reviewer Status	AVs Awarded
	Module 1 - Major risks to implementation and mitigation strategies	Ongoing	N/A	In Process	Pass & Ongoing	N/A

New York State Department of Health

Delivery System Reform Incentive Payment (DSRIP) Program

Achievement Value (AV) Scorecard DY2, Q4 January 1, 2017 - March 31, 2017 (Payment Quarter) Mount Sinai PPS, LLC - Project 2.c.i

-	Enter Reviewer Comment						
	Module 2 - Project Implementation Speed	Ongoing	N/A	Completed	Pass & Complete	1.00	
	Enter Reviewer Comment						
	Module 3 - Patient Engagement Speed	Ongoing	N/A	In Process	Pass & Ongoing	1	
	Enter Reviewer Comment						
	Total						

	Domain 1 Project Prescribed N	1ilestones - P	roject 2.c.i				
AV Driving	Project Requirement and Metric/Deliverable	Required Due Date	Committed Due Date	Milestone Status	Reviewer Status	AVs Awarded	
	1. Create community-based health navigation services, with the goal of assisting patients in accessing healthcare services efficiently.			In Process	Pass & Ongoing	N/A	
	Enter Reviewer Comment						
•	2. Develop a community care resource guide to assist the community resources and ensure compliance with protocols, under direction from a collaborating program oversight group of medical/behavioral health, community nursing, and social support services providers.	3/31/2017	3/31/2017	Completed	Pass & Complete	0.20	
	Enter Reviewer Comment						
	3. Recruit for community navigators, ideally spearheaded by residents in the targeted area to ensure community familiarity.	3/31/2017	3/31/2017	Completed	Pass & Complete	0.20	
	Enter Reviewer Comment						
	4. Resource appropriately for the community navigators, evaluating placement and service type.			In Process	Pass & Ongoing	N/A	

NEW YORK STATE Medicaid Redesign Team Department of Health

Save & Return



Save & Return Print Achievement Value (AV) Scorecard DY2, Q4 January 1, 2017 - March 31, 2017 (Payment Quarter) Mount Sinai PPS, LLC - Project 2.c.i

	Enter Reviewer Comment						
	5. Provide community navigators with access to non-clinical resources, such as transportation and housing services.			In Process	Pass & Ongoing	N/A	
	Enter Revie	wer Commen	nt				
	<ol> <li>Establish case loads and discharge processes to ensure efficiency in the system for community navigators who are following patients longitudinally.</li> </ol>	3/31/2017	3/31/2017	Completed	Pass & Complete	0.20	
	Enter Reviewer Comment						
	7. Market the availability of community-based navigation services.	3/31/2017	3/31/2017	Completed	Pass & Complete	0.20	
	Enter Reviewer Comment						
	8. Use EHRs and other technical platforms to track all patients engaged in the project.	3/31/2017	3/31/2017	Completed	Pass & Complete	0.20	
	Enter Reviewer Comment						
Total						1.00	

	Domain 2 Pay for Performance and Pay for Reporting						
AV Driving	Measure	Reviewer Status	AVs Awarded				
	Adult Access to Preventive or Ambulatory Care - 20 to 44 years	Pass & Ongoing	0.3333333				
	Enter Reviewer Comment						
	Adult Access to Preventive or Ambulatory Care - 45 to 64 years	Pass & Ongoing	0.3333333				



0.3333333

1

0.25

0.25

0.25

0.25

0.5

#### Save & Return Achievement Value (AV) Scorecard DY2, Q4 January 1, 2017 - March 31, 2017 (Payment Quarter) Mount Sinai PPS, LLC - Project 2.c.i Print Enter Reviewer Comment Adult Access to Preventive or Ambulatory Care - 65 and older Pass & Ongoing Enter Reviewer Comment CAHPS Measures - Care Coordination with provider up-to-date about care received from other providers Pass & Ongoing Enter Reviewer Comment Children's Access to Primary Care- 12 to 19 years Pass & Ongoing Enter Reviewer Comment Children's Access to Primary Care- 12 to 24 months Pass & Ongoing Enter Reviewer Comment Children's Access to Primary Care- 25 months to 6 years Pass & Ongoing Enter Reviewer Comment Children's Access to Primary Care-7 to 11 years Pass & Ongoing Enter Reviewer Comment Pass & Ongoing Getting Timely Appointments, Care and information (Q6, 8, 10, and 12)

Enter Reviewer Comment



Save & Return	
Print	

Achievement Value (AV) Scorecard DY2, Q4 January 1, 2017 - March 31, 2017 (Payment Quarter) Mount Sinai PPS, LLC - Project 2.c.i

Helpful, Courteous, and Respectful Office Staff (Q24 and 25)	Pass & Ongoing	0.5
Enter Reviewer Comment		
H-CAHPS – Care Transition Metrics	Pass & Ongoing	1
Enter Reviewer Comment		
Medicaid Spending on ER and Inpatient Services ±	Pass & Ongoing	1
Enter Reviewer Comment		
Medicaid spending on Primary Care and community based behavioral health care	Pass & Ongoing	1
Enter Reviewer Comment		
PDI 90– Composite of all measures +/-	Pass & Ongoing	1
Enter Reviewer Comment		
Percent of eligible providers with participating agreements with RHIOs, meeting Meaningful Use criteria and able to participate in bidirectional exchange	Pass & Ongoing	1
Enter Reviewer Comment		
Percent of PCP meeting PCMH (NCQA) or Advance Primary Care (SHIP) standards	Pass & Ongoing	1
Enter Reviewer Comment		
Percent of total Medicaid provider reimbursement received through sub-capitation or other forms of non-FFS reimbursement	Pass & Ongoing	1



Sa	ave &	Return	

Print

Achievement Value (AV) Scorecard DY2, Q4 January 1, 2017 - March 31, 2017 (Payment Quarter) Mount Sinai PPS, LLC - Project 2.c.i

Enter Reviewer Comment					
Potentially Avoidable Emergency Room Visits	Pass & Ongoing	1			
Enter Reviewer Comment					
Potentially Avoidable Readmissions	Pass & Ongoing	1			
Enter Reviewer Comment					
PQI 90 – Composite of all measures +/-	Pass & Ongoing	1			
Enter Reviewer Comment					
Primary Care - Length of Relationship - Q3	Pass & Ongoing	0.5			
Enter Reviewer Comment					
Primary Care - Usual Source of Care - Q2	Pass & Ongoing	0.5			
Enter Reviewer Comment					
Total 15.00					




Save & Return Print Achievement Value (AV) Scorecard DY2, Q4 January 1, 2017 - March 31, 2017 (Payment Quarter) Mount Sinai PPS, LLC - Project 3.a.i

	Project Snapshot	Payment Snapshot	
Project Domain	Clinical Improvement Projects (Domain 3)	DY2 Q4 Payment Available	\$ 1,823,776
Project ID	3.a.i	DY2 Q4 Payment Earned	\$ 1,297,687
Project Title	Integration of primary care and behavioral health services		

	3.a.i Scoresheet													
Domain	Component	Review Status	AVs Available	Net AVs Awarded	Percentage AV	Domain Funding % (DY2)	Domain Funding % (DY2, Q4)	Payment Available (\$)	Net Payment Earned (\$)					
	Domain 1 Organizational	Complete	5.00	5.00	100%	60%								
Domain 1	Project Implementation Speed	Complete	1.00	1.00	100%		30%	841,743	841,743					
	Patient Engagement Speed	Complete	1.00	1.00	100%									
	Domain 1 Subtotal		7.00	7.00	100%	60%	30%	841,743	841,743					
Domain 3	Domain 3 Pay for Reporting (P4R)	Complete	2.00	2.00	100%	9.9%	4.9%	140,290	140,290					
Domain 5	Domain 3 Pay for Performance	complete	8.00	3.00	38%	30.1%	30.1%	841,743	315,653					
	Domain 3 Subtotal			5.00	50%	40%	35%	982,033	455,944					
	Total Complete			12.00	71%	100%	65%	1,823,776	1,297,687					

Total Project 3.a.i AVs Awarded: 12 out of 17

Domain 1 Project Milestones - Project 3.a.i							
AV Driving Project Requirement and Metric/Deliverable		Required Due Date	Committed Due Date	Milestone Status	Reviewer Status	AVs Awarded	
	Module 1 - Major risks to implementation and mitigation strategies	Ongoing	N/A	In Process	Pass & Ongoing	N/A	



NEW YORK STATE Department of Health Medicaid Redesign Team

Save & Return

Print

Achievement Value (AV) Scorecard DY2, Q4 January 1, 2017 - March 31, 2017 (Payment Quarter) Mount Sinai PPS, LLC - Project 3.a.i

Enter Reviewer Comment					
Module 2 - Project Implementation Speed	Ongoing	N/A	In Process	Pass & Ongoing	1.00
Enter Reviewer Comment					
Module 3 - Patient Engagement Speed	Ongoing	N/A	In Process	Pass & Ongoing	1
Enter Reviewer Comment					
Total					1

	Domain 1 Project Prescribed Milestones - Project 3.a.i Models 1, 2 and 3							
	✓ 3.a.i Model 1							
Model	AV Driving	Project Requirement and Metric/Deliverable	Required Due Date	Committed Due Date	Milestone Status	Reviewer Status	AVs Awarded	
		1. Co-locate behavioral health services at primary care practice sites. All participating primary care practices must meet 2014 NCQA level 3 PCMH or Advance Primary Care Model standards by DY 3.			In Process	Pass & Ongoing	N/A	
		Ent	er Reviewer	Comment				
		2. Develop collaborative evidence-based standards of care including medication management and care engagement process.	3/31/2017	3/31/2017	Completed	Pass & Complete	0.125	
3.a.i Model 1		Ent	Enter Reviewer Comment					



Save & Return

New York State Department of Health Delivery System Reform Incentive Payment (DSRIP) Program

Achievement Value (AV) Scorecard DY2, Q4 January 1, 2017 - March 31, 2017 (Payment Quarter)

Mount Sinai PPS, LLC - Project 3.a.i Print 3. Conduct preventive care screenings, including behavioral health screenings (PHQ-2 or 9 for those screening positive, Pass & Ongoing N/A In Process SBIRT) implemented for all patients to identify unmet needs. Enter Reviewer Comment 4. Use EHRs or other technical platforms to track all patients Pass & Complete 3/31/2017 3/31/2017 Completed 0.125 engaged in this project. Enter Reviewer Comment 5. Co-locate primary care services at behavioral health sites. In Process Pass & Ongoing N/A Enter Reviewer Comment 6. Develop collaborative evidence-based standards of care including medication management and care engagement 3/31/2017 3/31/2017 Completed Pass & Complete 0.125 process. Enter Reviewer Comment 3.a.i Model 2 7. Conduct preventive care screenings, including behavioral health screenings (PHQ-2 or 9 for those screening positive, In Process Pass & Ongoing N/A SBIRT) implemented for all patients to identify unmet needs. Enter Reviewer Comment 8. Use EHRs or other technical platforms to track all patients 3/31/2017 Pass & Complete 3/31/2017 Completed 0.125 engaged in this project. Enter Reviewer Comment 9. Implement IMPACT Model at Primary Care Sites. In Process Pass & Ongoing N/A



Save & Return

New York State Department of Health Delivery System Reform Incentive Payment (DSRIP) Program

Achievement Value (AV) Scorecard DY2, Q4 January 1, 2017 - March 31, 2017 (Payment Quarter)

#### Mount Sinai PPS, LLC - Project 3.a.i Print Enter Reviewer Comment 10. Utilize IMPACT Model collaborative care standards, including developing coordinated evidence-based care Pass & Complete 3/31/2017 3/31/2017 Completed 0.125 standards and policies and procedures for care engagement. Enter Reviewer Comment 11. Employ a trained Depression Care Manager meeting 3/31/2017 3/31/2017 Pass & Complete Completed 0.125 requirements of the IMPACT model. Enter Reviewer Comment 12. Designate a Psychiatrist meeting requirements of the 3.a.i Model 3 3/31/2017 3/31/2017 Completed Pass & Complete 0.125 IMPACT Model. Enter Reviewer Comment 13. Measure outcomes as required in the IMPACT Model. Pass & Ongoing In Process N/A Enter Reviewer Comment Pass & Ongoing 14. Provide "stepped care" as required by the IMPACT Model. In Process N/A Enter Reviewer Comment 15. Use EHRs or other technical platforms to track all patients 3/31/2017 3/31/2017 Completed Pass & Complete 0.125 engaged in this project. Enter Reviewer Comment 1 Total

Domain 3 Pay for Performance and Pay for Reporting



Mount Sinai PPS, LLC - Project 3.a.i

AV Driving	Measure	Reviewer Status	AVs Awarded
	Adherence to Antipsychotic Medications for People with Schizophrenia	Fail	0
	P4P Measure DY2Q4		
	Antidepressant Medication Management - Effective Acute Phase Treatment	Fail	0
	P4P Measure DY2Q4		
	Antidepressant Medication Management - Effective Continuation Phase Treatment	Fail	0
	P4P Measure DY2Q4		
	Cardiovascular Monitoring for People with Cardiovascular Disease and Schizophrenia	Fail	0
	P4P Measure DY2Q4		
	Diabetes Monitoring for People with Diabetes and Schizophrenia	Pass & Ongoing	1
	P4P Measure DY2Q4		
	Diabetes Screening for People with Schizophrenia or Bipolar Disease who are Using Antipsychotic Medication	Pass & Ongoing	1
	P4P Measure DY2Q4		
	Follow-up after hospitalization for Mental Illness - within 30 days	Fail	0
	P4P Measure DY2Q4		

Save & Return Print

Achievement Value (AV) Scorecard DY2, Q4 January 1, 2017 - March 31, 2017 (Payment Quarter)



Save & Return Print Achievement Value (AV) Scorecard DY2, Q4 January 1, 2017 - March 31, 2017 (Payment Quarter) Mount Sinai PPS, LLC - Project 3.a.i

Follow-up after hospitalization for Mental Illness - within 7 days	Fail	0		
P4P Measure DY2Q4				
Follow-up care for Children Prescribed ADHD Medications - Continuation Phase	Pass & Ongoing	0.5		
P4R Measure DY2Q4				
Follow-up care for Children Prescribed ADHD Medications - Initiation Phase	Pass & Ongoing	0.5		
P4R Measure DY2Q4				
Engagement of Alcohol and Other Drug Dependence Treatment (initiation and 2 visits within 44 days)	Fail	0		
P4P Measure DY2Q4				
Initiation of Alcohol and Other Drug Dependence Treatment (1 visit within 14 days)	Fail	0		
P4P Measure DY2Q4				
Potentially Preventable Emergency Department Visits (for persons with BH diagnosis) $\pm$	Pass & Ongoing	1		
P4P Measure DY2Q4				
Screening for Clinical Depression and follow-up	Pass & Ongoing	1		
P4R Measure DY2Q4				
Total		5.00		



Save & Return Print Achievement Value (AV) Scorecard DY2, Q4 January 1, 2017 - March 31, 2017 (Payment Quarter) Mount Sinai PPS, LLC - Project 3.a.iii

Project Snapshot			Payment Snapshot	
Project Domain	Clinical Improvement Projects (Domain 3)	1	DY2 Q4 Payment Available	\$ 1,525,091
Project ID	3.a.iii	1	DY2 Q4 Payment Earned	\$ 984,605
	Implementation of Evidence-Based Medication	1		
Project Title	Adherence Program (MAP) in Community Based			
	Sites for Behavioral Health Medication Compliance			

			3.a.iii Scores	heet					
Domain	Component	Review Status	AVs Available	Net AVs Awarded	Percentage AV	Domain Funding % (DY2)	Domain Funding % (DY2, Q4)	Payment Available (\$)	Net Payment Earned (\$)
	Domain 1 Organizational	Complete	5.00	5.00	100%				
Domain 1	Project Implementation Speed	Complete	1.00	1.00	100%	60%	30%	703,888	603,333
	Patient Engagement Speed	Complete	1.00	0.00	0%				
	Domain 1 Subtotal		7.00	6.00	86%	60%	30%	703,888	603,333
Domain 3	Domain 3 Pay for Reporting (P4R)	Complete	2.00	2.00	100%	9.9%	4.9%	117,315	117,315
Domain 5	Domain 3 Pay for Performance (P4P)	complete	8.00	3.00	38%	30.1%	30.1%	703,888	263,958
	Domain 3 Subtotal		10.00	5.00	50%	40%	35%	821,203	381,273
	Total	Complete	17.00	11.00	65%	100%	65%	1,525,091	984,605

Total Project 3.a.iii AVs Awarded: 11 out of 17

Domain 1 Project Milestones - Project 3.a.iii								
AV Driving	Project Requirement and Metric/Deliverable Due Date		Committed Milestone Due Date Status		Reviewer Status	AVs Awarded		
	Module 1 - Major risks to implementation and mitigation strategies	Ongoing	N/A	In Process	Pass & Ongoing	N/A		

Achievement Value (AV) Scorecard DY2, Q4 January 1, 2017 - March 31, 2017 (Payment Quarter) Mount Sinai PPS, LLC - Project 3.a.iii

-	Enter Reviewer Comment									
	Module 2 - Project Implementation Speed	Ongoing	N/A	In Process	Pass & Ongoing	1.00				
	Enter Reviewer Comment									
	Module 3 - Patient Engagement Speed	Ongoing	N/A	In Process	Fail	0				
	Enter Reviewer Comment									
Total 1.0										

	Domain 1 Project Prescribed M	ilestones - Pr	oject 3.a.iii						
AV Driving	Project Requirement and Metric/Deliverable	Required Due Date	· ·		Reviewer Status	AVs Awarded			
	1. Develop a medication adherence program to improve behavioral health medication adherence through culturally-competent health literacy initiatives including methods based on the Fund for Public Health NY's Medication Adherence Project (MAP).			In Process	Pass & Ongoing	N/A			
	Enter Reviewer Comment								
	<ol> <li>Form care teams including practitioners, care managers including Health Home care managers, social workers and pharmacists who are engaged with the behavioral health population.</li> </ol>	3/31/2017	3/31/2017	Completed	Pass & Complete	0.50			
	Enter Revie	wer Commen	it						
	3. Use EHRs or other technical platforms to track all patients engaged in this project.	3/31/2017	3/31/2017	Completed	Pass & Complete	0.50			
	Enter Revie	wer Commen	it						

NEW<br/>YORK<br/>STATEDepartment<br/>Of HealthMedicaid<br/>Redesign Team

Save & Return



N/A

1.00

Save & Return	Achievement Value (/	AV) Scorecard	d DY2, Q4 Jan	uary 1, 2017	
Print	1				Mount Sinai PPS, LL
4. Coordinate with Medicaid adherence.	d Managed Care Plans to improve medication			In Process	Pass & Ongoing
	Enter Revie	wer Commer	it		
	Total				

	Domain 3 Pay for Performance and Pay for Reporting								
AV Driving	Measure	Reviewer Status	AVs Awarded						
	Adherence to Antipsychotic Medications for People with Schizophrenia	Fail	0						
	P4P Measure DY2Q4								
	Antidepressant Medication Management - Effective Acute Phase Treatment	Fail	0						
	P4P Measure DY2Q4								
	Antidepressant Medication Management - Effective Continuation Phase Treatment	Fail	0						
	P4P Measure DY2Q4								
	Cardiovascular Monitoring for People with Cardiovascular Disease and Schizophrenia	Fail	0						
	P4P Measure DY2Q4								
	Diabetes Monitoring for People with Diabetes and Schizophrenia	Pass & Ongoing	1						
	P4P Measure DY2Q4								
	Diabetes Screening for People with Schizophrenia or Bipolar Disease who are Using Antipsychotic Medication	Pass & Ongoing	1						

arch 31, 2017 (Payment Quarter) ount Sinai PPS, LLC - Project 3.a.iii



Save & R	eturn
Prin	t

Achievement Value (AV) Scorecard DY2, Q4 January 1, 2017 - March 31, 2017 (Payment Quarter) Mount Sinai PPS, LLC - Project 3.a.iii

P4P Measure DY2Q4		
Follow-up after hospitalization for Mental Illness - within 30 days	Fail	0
P4P Measure DY2Q4		
Follow-up after hospitalization for Mental Illness - within 7 days	Fail	0
P4P Measure DY2Q4		
Follow-up care for Children Prescribed ADHD Medications - Continuation Phase	Pass & Ongoing	0.5
P4R Measure DY2Q4		
Follow-up care for Children Prescribed ADHD Medications - Initiation Phase	Pass & Ongoing	0.5
P4R Measure DY2Q4		
Engagement of Alcohol and Other Drug Dependence Treatment (initiation and 2 visits within 44 days)	Fail	0
P4P Measure DY2Q4		
Initiation of Alcohol and Other Drug Dependence Treatment (1 visit within 14 days)	Fail	0
P4P Measure DY2Q4		
Potentially Preventable Emergency Department Visits (for persons with BH diagnosis) $\pm$	Pass & Ongoing	1
P4P Measure DY2Q4		

NYIS	ew ORK TATE of Health	Medicaid Redesign Team		New York State Departme m Incentive Payment (DSF	
	Save & Return Print		Achievement Value (AV) Scorecard DY2, Q4 January 1, 2017	- March 31, 2017 (Payme Mount Sinai PPS, LLC - P	-
	Screening for Clinical D	Depression and follow-up		Pass & Ongoing	1
			P4R Measure DY2Q4		
			Total		5.00



Save & Return Print Achievement Value (AV) Scorecard DY2, Q4 January 1, 2017 - March 31, 2017 (Payment Quarter) Mount Sinai PPS, LLC - Project 3.b.i

	Project Snapshot	Payment Snapshot	
Project Domain	Clinical Improvement Projects (Domain 3)	DY2 Q4 Payment Available	\$ 1,381,668
Project ID	3.b.i	DY2 Q4 Payment Earned	\$ 1,290,569
Project Title	Evidence-based strategies for disease management in high risk/affected populations. (adult only)		

			3.b.i Scores	heet					
Domain	Component	Review Status	AVs Available	Net AVs Awarded	Percentage AV	Domain Funding % (DY2)	Domain Funding % (DY2, Q4)	Payment Available (\$)	Net Payment Earned (\$)
	Domain 1 Organizational	Complete	5.00	5.00	100%				
Domain 1	Project Implementation Speed	Complete	1.00	1.00	100%	60%	30%	637,693	546,594
	Patient Engagement Speed	Complete	1.00	0.00	0%				
	Domain 1 Subtotal		7.00	6.00	86%	60%	30%	637,693	546,594
Domain 3	Domain 3 Pay for Reporting (P4R)	Complete	6.00	6.00	100%	9.9%	4.9%	106,282	106,282
Domain 5	Domain 3 Pay for Performance (P4P)	complete	1.00	1.00	100%	30.1%	30.1%	637,693	637,693
	Domain 3 Subtotal			7.00	100%	40%	35%	743,975	743,975
	Total Complete			13.00	93%	100%	65%	1,381,668	1,290,569

Total Project 3.b.i AVs Awarded: 13 out of 14

Domain 1 Project Milestones - Project 3.b.i						
AV Driving	Project Requirement and Metric/Deliverable	Required Due Date	Committed Due Date	Milestone Status	Reviewer Status	AVs Awarded
	Module 1 - Major risks to implementation and mitigation strategies	Ongoing	N/A	In Process	Pass & Ongoing	N/A

Achievement Value (AV) Scorecard DY2, Q4 January 1, 2017 - March 31, 2017 (Payment Quarter) Mount Sinai PPS, LLC - Project 3.b.i

-	Enter Revie	wer Commen	t				
	Module 2 - Project Implementation Speed	Ongoing	N/A	In Process	Pass & Ongoing	1.00	
	Enter Reviewer Comment						
	Module 3 - Patient Engagement Speed	Ongoing	N/A	In Process	Fail	0	
	Enter Reviewer Comment						
	Total					1.00	

	Domain 1 Project Prescribed N	lilestones - P	roject 3.b.i			
AV Driving	Project Requirement and Metric/Deliverable	Required Due Date	Committed Due Date	Milestone Status	Reviewer Status	AVs Awarded
	<ol> <li>Implement program to improve management of cardiovascular disease using evidence-based strategies in the ambulatory and community care setting.</li> </ol>			In Process	Pass & Ongoing	N/A
	Enter Revie	wer Commer	nt			
	2. Ensure that all PPS safety net providers are actively connected to EHR systems with local health information exchange/RHIO/SHIN-NY and share health information among clinical partners, including direct exchange (secure messaging), alerts and patient record look up, by the end of DY 3.			In Process	Pass & Ongoing	N/A
	Enter Revie	wer Commer	nt			
	3. Ensure that EHR systems used by participating safety net providers meet Meaningful Use and PCMH Level 3 standards and/or APCM by the end of Demonstration Year 3.			In Process	Pass & Ongoing	N/A
-	Enter Revie	wer Commer	nt			



Save & Return



Save & Return

Achievement Value (AV) Scorecard DY2, Q4 January 1, 2017 - March 31, 2017 (Payment Quarter) Mount Sinai PPS, LLC - Project 3.b.i

4. Use EHRs or other technical platforms to track all patients engaged in this project.	3/31/2017	3/31/2017	Completed	Pass & Complete	0.10		
Enter Revie	wer Commen	nt					
5. Use the EHR to prompt providers to complete the 5 A's of tobacco control (Ask, Assess, Advise, Assist, and Arrange).			In Process	Pass & Ongoing	N/A		
Enter Reviewer Comment							
6. Adopt and follow standardized treatment protocols for hypertension and elevated cholesterol.	3/31/2017	3/31/2017	Completed	Pass & Complete	0.10		
Enter Revie	Enter Reviewer Comment						
7. Develop care coordination teams including use of nursing staff, pharmacists, dieticians and community health workers to address lifestyle changes, medication adherence, health literacy issues, and patient self-efficacy and confidence in self-management.	3/31/2017	3/31/2017	Completed	Pass & Complete	0.10		
Enter Reviewer Comment							
8. Provide opportunities for follow-up blood pressure checks without a copayment or advanced appointment.			In Process	Pass & Ongoing	N/A		
Enter Revie	wer Commen	nt					
9. Ensure that all staff involved in measuring and recording blood pressure are using correct measurement techniques and equipment.	3/31/2017	3/31/2017	Completed	Pass & Complete	0.10		
Enter Revie	wer Commen	nt					
10. Identify patients who have repeated elevated blood pressure readings in the medical record but do not have a diagnosis of hypertension and schedule them for a hypertension visit.			In Process	Pass & Ongoing	N/A		
Enter Revie	wer Commen	nt					



Save & Return

Achievement Value (AV) Scorecard DY2, Q4 January 1, 2017 - March 31, 2017 (Payment Quarter) Mount Sinai PPS, LLC - Project 3.b.i

11. 'Prescribe once-daily regimens or fixed-dose combination pills when appropriate.	3/31/2017	3/31/2017	Completed	Pass & Complete	0.10			
Enter Revie	Enter Reviewer Comment							
12. Document patient driven self-management goals in the medical record and review with patients at each visit.			In Process	Pass & Ongoing	N/A			
Enter Revie	wer Commen	t						
13. Follow up with referrals to community based programs to document participation and behavioral and health status changes.			In Process	Pass & Ongoing	N/A			
Enter Revie	wer Commen	t			N/A			
14. Develop and implement protocols for home blood pressure monitoring with follow up support.	3/31/2017	3/31/2017	Completed	Pass & Complete	0.10			
Enter Reviewer Comment								
15. Generate lists of patients with hypertension who have not had a recent visit and schedule a follow up visit.	3/31/2017	3/31/2017	Completed	Pass & Complete	0.10			
Enter Revie	wer Commen	t						
16. Facilitate referrals to NYS Smoker's Quitline.	3/31/2017	3/31/2017	Completed	Pass & Complete	0.10			
acilitate referrals to NYS Smoker's Quitline. 3/31/2017 3/31/2017 Completed Pass & Complete 0.10 Enter Reviewer Comment								
17. Perform additional actions including "hot spotting" strategies in high risk neighborhoods, linkages to Health Homes for the highest risk			In Process	Pass & Ongoing	N/A			
Enter Revie	wer Commen	t						
18. Adopt strategies from the Million Hearts Campaign.	3/31/2017	3/31/2017	Completed	Pass & Complete	0.10			



2	Print				Mount Sinai PPS, LLC	Project 3.I		
	Enter Revie	Enter Reviewer Comment						
	19. Form agreements with the Medicaid Managed Care organizations serving the affected population to coordinate services under this project.			In Process	Pass & Ongoing	N/A		
	Enter Revie	ewer Commer	nt					
	20. Engage a majority (at least 80%) of primary care providers in this project.	3/31/2017	3/31/2017	Completed	Pass & Complete	0.10		
	Enter Revie	ewer Commer	nt					

1.00

Department of Health Medicaid Redesign Team

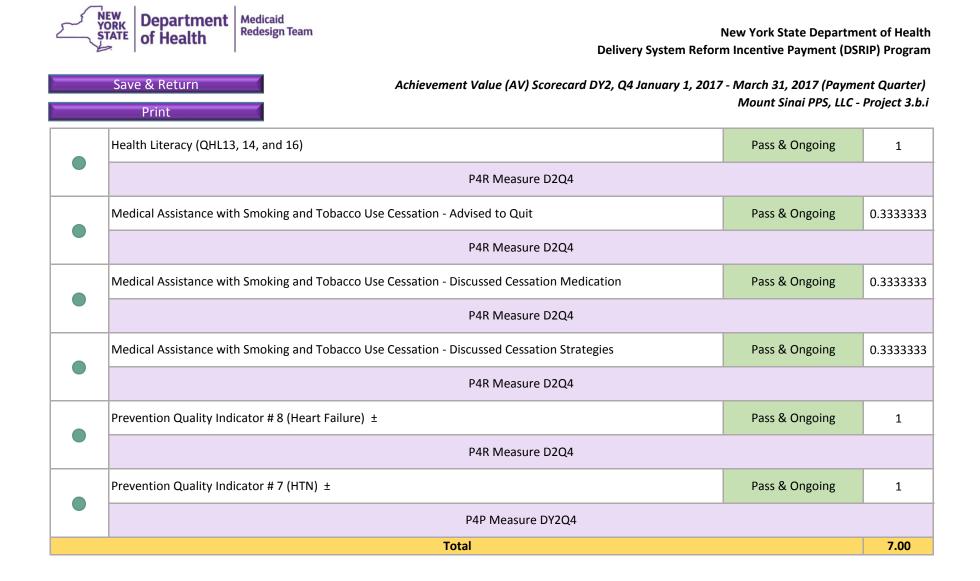
Save & Return

NEW YORK STATE

> Achievement Value (AV) Scorecard DY2, Q4 January 1, 2017 - March 31, 2017 (Payment Quarter) Mount Sinai PPS, LLC - Project 3.b.i

## Total

	Domain 3 Pay for Performance and Pay for Reporting		
AV Driving	Measure	Reviewer Status	AVs Awarded
	Aspirin Use	Pass & Ongoing	0.5
	P4R Measure D2Q4		
	Discussion of Risks and Benefits of Aspirin Use	Pass & Ongoing	0.5
	P4R Measure D2Q4		
	Controlling High Blood Pressure	Pass & Ongoing	1
	P4R Measure D2Q4		
	Flu Shots for Adults Ages 18 – 64	Pass & Ongoing	1
	P4R Measure D2Q4		





Save & Return Print Achievement Value (AV) Scorecard DY2, Q4 January 1, 2017 - March 31, 2017 (Payment Quarter) Mount Sinai PPS, LLC - Project 3.c.i

	Project Snapshot	Payment Snapshot					
<b>Project Domain</b>	Clinical Improvement Projects (Domain 3)	DY2 Q4 Payment Available	\$ 1,436,090				
Project ID	3.c.i	DY2 Q4 Payment Earned	\$ 1,436,090				
Project Title	Evidence-based strategies for disease management in high risk/affected populations. (adult only)						

			3.c.i Scores	heet					
Domain	Component	Review Status	AVs Available	Net AVs Awarded	Percentage AV	Domain Funding % (DY2)	Domain Funding % (DY2, Q4)	Payment Available (\$)	Net Payment Earned (\$)
	Domain 1 Organizational	Complete	5.00	5.00	100%				
Domain 1	Project Implementation Speed	Complete	1.00	1.00	100%	60%	30%	662,811	662,811
	Patient Engagement Speed	Complete	1.00	1.00	100%				
	Domain 1 Subtotal		7.00	7.00	100%	60%	30%	662,811	662,811
Domain 3	Domain 3 Pay for Reporting (P4R)	Complete	5.00	5.00	100%	9.9%	4.9%	110,468	110,468
Domain 5	Domain 3 Pay for Performance (P4P)	complete	1.00	1.00	100%	30.1%	30.1%	662,811	662,811
	Domain 2 Subtotal		6.00	6.00	100%	40%	35%	773,279	773,279
	Total	Complete	13.00	13.00	100%	100%	65%	1,436,090	1,436,090

Total Project 3.c.i AVs Awarded: 13 out of 13

Domain 1 Project Milestones - Project 3.c.i						
AV Driving	Project Requirement and Metric/Deliverable	Required Due Date	Committed Due Date	Milestone Status	Reviewer Status	AVs Awarded
	Module 1 - Major risks to implementation and mitigation strategies	Ongoing	N/A	In Process	Pass & Ongoing	N/A

Achievement Value (AV) Scorecard DY2, Q4 January 1, 2017 - March 31, 2017 (Payment Quarter) Mount Sinai PPS, LLC - Project 3.c.i

•	Enter Reviewer Comment						
	Module 2 - Project Implementation Speed	Ongoing	N/A	In Process	Pass & Ongoing	1.00	
	Enter Reviewer Comment						
	Module 3 - Patient Engagement Speed	Ongoing	N/A	In Process	Pass & Ongoing	1	
	Enter Revie	ewer Commen	it				
		2.00					

	Domain 1 Project Prescribed Milestones - P	roject 3.c.i				
AV Driving	Project Requirement and Metric/Deliverable	Committed Due Date	Milestone Status	<b>Reviewer Status</b>	AVs Awarded	
	1. Implement evidence-based best practices for disease management, specific to diabetes, in community and ambulatory care settings.			Pass & Ongoing	N/A	
	Enter Reviewer Commen	it				
	2. Engage at least 80% of primary care providers within the PPS in the implementation of disease management evidence-based best practices.	3/31/2017	Completed	Pass & Complete	0.25	
	Enter Reviewer Comment					
	3. Develop care coordination teams (including diabetes educators, nursing staff, behavioral health providers, pharmacy, community health workers, and Health Home care managers) to improve health literacy, patient self-efficacy, and patient self-management.	3/31/2017	Completed	Pass & Complete	0.25	
	Enter Reviewer Commen	nt				
	4. Develop "hot spotting" strategies, in concert with Health Homes, to implement programs such as the Stanford Model for chronic diseases in high risk neighborhoods.3/31/2017CompletedPass & Completed					

NEW YORK STATE Medicaid Redesign Team Department of Health

Save & Return



Save & Return Print Achievement Value (AV) Scorecard DY2, Q4 January 1, 2017 - March 31, 2017 (Payment Quarter) Mount Sinai PPS, LLC - Project 3.c.i

Enter Reviewer Comment						
5. Ensure coordination with the Medicaid Managed Care organizations serving the target population.			Pass & Ongoing	N/A		
Enter Reviewer Comment						
6. Use EHRs or other technical platforms to track all patients engaged in this project.	3/31/2017	Completed	Pass & Complete	0.25		
Enter Reviewer Comment						
7. Meet Meaningful Use and PCMH Level 3 standards and/or APCM by the end of Demonstration Year 3 for EHR systems used by participating safety net providers.			Pass & Ongoing	N/A		
Enter Reviewer Comment						
Total						

	Domain 3 Pay for Performance and Pay for Reporting		
AV Driving	Measure	Reviewer Status	AVs Awarded
	Comprehensive Diabetes Care: Hemoglobin A1c (HbA1c) Poor Control (>9.0%) $\pm$	Pass & Ongoing	1
	P4R Measure in DY2Q4		
	Comprehensive Diabetes screening – All Four Tests (HbA1c, lipid profile, dilated eye exam, nephropathy monitor)	Pass & Ongoing	1
	P4R Measure in DY2Q4		
	Flu Shots for Adults Ages 18 – 64	Pass & Ongoing	1
	P4R Measure in DY2Q4		

	New York State Departmo m Incentive Payment (DSI - March 31, 2017 (Payme Mount Sinai PPS, LLC -	RIP) Program ent Quarter)
Print	-	
Health Literacy (QHL13, 14, and 16)	Pass & Ongoing	1
P4R Measure in DY2Q4		
Medical Assistance with Smoking and Tobacco Use Cessation - Advised to Quit	Pass & Ongoing	0.3333333
P4R Measure in DY2Q4		
Medical Assistance with Smoking and Tobacco Use Cessation - Discussed Cessation Medication	Pass & Ongoing	0.3333333
P4R Measure in DY2Q4		
Medical Assistance with Smoking and Tobacco Use Cessation - Discussed Cessation Strategies	Pass & Ongoing	0.3333333
P4R Measure in DY2Q4		
Prevention Quality Indicator # 1 (DM Short term complication) $\pm$	Pass & Ongoing	1
P4P Measure in DY2Q4		
Total		6.00



Save & Return Print Achievement Value (AV) Scorecard DY2, Q4 January 1, 2017 - March 31, 2017 (Payment Quarter) Mount Sinai PPS, LLC - Project 4.b.ii

	Project Snapshot					
<b>Project Domain</b> Domain 4: Population-wide Projects: New York's						
Project ID 4.b.ii						
	Increase Access to High Quality Chronic Disease					
Project Title	Preventive Care and Management in Both Clinical					
	and Community Settings					

Payment Snapshot	t	
DY2 Q4 Payment Available	\$	702,144
DY2 Q4 Payment Earned	\$	702,144

	4.b.ii Scoresheet								
Domain	Component	Review Status	AVs Available	Net AVs Awarded	Percentage AV	Domain Funding % (DY2)	Domain Funding % (DY2, Q4)	Payment Available (\$)	Net Payment Earned (\$)
	Domain 1 Organizational	Complete	5.00	5.00	100%				
Domain 1	Project Implementation Speed	N/A	0.00	0.00	0%	60%	30%	421,286	421,286
	Patient Engagement Speed	N/A	0.00	0.00	0%				
	Domain 1 Subtotal		5.00	5.00	100%	60%	30%	421,286	421,286
Domain 4	Domain 4 Pay for Reporting (P4R)	Complete	16.00	16.00	100%	40%	20%	280,858	280,858
Domain 4	Domain 4 Pay for Performance (P4P)	N/A	N/A	N/A	N/A	0%	0%	-	-
	Domain 4 Subtotal		16.00	16.00	100%	40%	20%	280,858	280,858
	Total Complete			21.00	100%	100%	50%	702,144	702,144

Total Project 4.b.ii AVs Awarded: 21 out of 21

	Domain 4 Pay for Performance and Pay for Reporting					
AV Driving	Measure	Reviewer Status	AVs Awarded			
	Age-adjusted preventable hospitalizations rate per 10,000 - Aged 18+ years – Ratio of Hispanics to White non- Hispanics	Pass & Ongoing	1			



Save & Return
Print

Achievement Value (AV) Scorecard DY2, Q4 January 1, 2017 - March 31, 2017 (Payment Quarter) Mount Sinai PPS, LLC - Project 4.b.ii

Enter Reviewer Comment		
Asthma emergency department visit rate per 10,000	Pass & Ongoing	1
Enter Reviewer Comment		
Asthma emergency department visit rate per 10,000 - Aged 0-4 years	Pass & Ongoing	1
Enter Reviewer Comment		
Percentage of adults who are obese	Pass & Ongoing	1
Enter Reviewer Comment		
Percentage of adults who receive a colorectal cancer screening based on the most recent guidelines - Aged 50- 75 years	Pass & Ongoing	1
Enter Reviewer Comment		
Percentage of adults with health insurance - Aged 18- 64 years	Pass & Ongoing	1
Enter Reviewer Comment		
Percentage of children and adolescents who are obese	Pass & Ongoing	1
Enter Reviewer Comment		
Percentage of premature death (before age 65 years)	Pass & Ongoing	1
Enter Reviewer Comment		



Save	&	Return	
	Pri	int	

Achievement Value (AV) Scorecard DY2, Q4 January 1, 2017 - March 31, 2017 (Payment Quarter) Mount Sinai PPS, LLC - Project 4.b.ii

Percentage of premature death (before age 65 years) – Ratio of Black non-Hispanics to White non-Hispanics	Pass & Ongoing	1
Enter Reviewer Comment		
Percentage of premature death (before age 65 years) – Ratio of Hispanics to White non-Hispanics	Pass & Ongoing	1
Enter Reviewer Comment		
Age-adjusted heart attack hospitalization rate per 10,000	Pass & Ongoing	1
Enter Reviewer Comment		
Rate of hospitalizations for short-term complications of diabetes per 10,000 – Aged 18+ years	Pass & Ongoing	1
Enter Reviewer Comment		
Rate of hospitalizations for short-term complications of diabetes per 10,000 - Aged 6- 17 years	Pass & Ongoing	1
Enter Reviewer Comment		
Age-adjusted percentage of adults who have a regular health care provider - Aged 18+ years	Pass & Ongoing	1
Enter Reviewer Comment		
Age-adjusted preventable hospitalizations rate per 10,000 - Aged 18+ years	Pass & Ongoing	1
Enter Reviewer Comment		
Age-adjusted preventable hospitalizations rate per 10,000 - Aged 18+ years – Ratio of Black non-Hispanics to White non-Hispanics	Pass & Ongoing	1

NY S	Department ORK OF Health	Medicaid Redesign Team	New York State Departmen Delivery System Reform Incentive Payment (DSRII	
	Save & Return		Achievement Value (AV) Scorecard DY2, Q4 January 1, 2017 - March 31, 2017 (Payment	-
	Print		Mount Sinai PPS, LLC - Pr	oject 4.b.ii
			Enter Reviewer Comment	
			Total	16.00



Save & Return Print Achievement Value (AV) Scorecard DY2, Q4 January 1, 2017 - March 31, 2017 (Payment Quarter) Mount Sinai PPS, LLC - Project 4.c.ii

Project Snapshot			Payment Snapshot			
<b>Project Domain</b>	Domain 4: Population-wide Projects: New York's	1	DY2 Q4 Payment Available		\$	779,793
Project ID	4.c.ii	1	DY2 Q4 Payment Earned		\$	779,793
Project Title	Increase early access to, and retention in, HIV care					

4.c.ii Scoresheet									
Domain	Component	Review Status	AVs Available	Net AVs Awarded	Percentage AV	Domain Funding % (DY2)	Domain Funding % (DY2, Q4)	Payment Available (\$)	Net Payment Earned (\$)
	Domain 1 Organizational	Complete	5.00	5.00	100%	60%	30%	467,876	467,876
Domain 1	Project Implementation Speed	N/A	0.00	0.00	0%				
	Patient Engagement Speed	N/A	0.00	0.00	0%				
Domain 1 Subtotal			5.00	5.00	100%	60%	30%	467,876	467,876
Domain 4	Domain 4 Pay for Reporting (P4R)	Complete	11.00	11.00	100%	40%	20%	311,917	311,917
Domain 4	Domain 4 Pay for Performance (P4P)	N/A	N/A	N/A	N/A	0%	0%	-	-
Domain 4 Subtotal			11.00	11.00	100%	40%	20%	311,917	311,917
	Total	Complete	16.00	16.00	100%	100%	50%	779,793	779,793

Total Project 4.c.ii AVs Awarded: 16 out of 16

	Domain 4 Pay for Performance and Pay for Reporting - Project 4.c.ii (all Milestones are P4R in DY2)						
AV Driving		Measure	Reviewer Status	AVs Awarded			
		Age-adjusted preventable hospitalizations rate per 10,000 - Aged 18+ years – Ratio of Hispanics to White non- Hispanics	Pass & Ongoing	1			



#### Save & Return Achievement Value (AV) Scorecard DY2, Q4 January 1, 2017 - March 31, 2017 (Payment Quarter) Mount Sinai PPS, LLC - Project 4.c.ii Print Enter Reviewer Comment Newly diagnosed HIV case rate per 100,000 Pass & Ongoing 1 Enter Reviewer Comment Newly diagnosed HIV case rate per 100,000—Difference in rates (Black and White) of new HIV diagnoses Pass & Ongoing 1 Enter Reviewer Comment Newly diagnosed HIV case rate per 100,000—Difference in rates (Hispanic and White) of new HIV diagnoses Pass & Ongoing 1 Enter Reviewer Comment Percentage of adults with health insurance - Aged 18- 64 years Pass & Ongoing 1 Enter Reviewer Comment Percentage of premature death (before age 65 years) Pass & Ongoing 1 Enter Reviewer Comment Percentage of premature death (before age 65 years) – Ratio of Black non-Hispanics to White non-Hispanics Pass & Ongoing 1 Enter Reviewer Comment Pass & Ongoing Percentage of premature death (before age 65 years) – Ratio of Hispanics to White non-Hispanics 1 Enter Reviewer Comment



	Save & Return       Achievement Value (AV) Scorecard DY2, Q4 January 1, 2017         Print	- March 31, 2017 (Payme Mount Sinai PPS, LLC - I	-		
	Age-adjusted percentage of adults who have a regular health care provider - Aged 18+ years	Pass & Ongoing	1		
	Enter Reviewer Comment				
	Age-adjusted preventable hospitalizations rate per 10,000 - Aged 18+ years	Pass & Ongoing	1		
	Enter Reviewer Comment				
	Age-adjusted preventable hospitalizations rate per 10,000 - Aged 18+ years – Ratio of Black non-Hispanics to White non-Hispanics	Pass & Ongoing	1		
	Enter Reviewer Comment				
Total					