

New York State Department of Health Delivery System Reform Incentive Payment (DSRIP) Program

Print Summary

Print All

Achievement Value (AV) Scorecard North Country Initiative - Samaritan


	PPS Information PPS Information							
Quarter	DY2, Q4 January 1, 2017 - March 31, 2017 (Payment Quarter)							
PPS	North Country Initiative - Samaritan							
PPS Number	45							

Achievement Value (AV) Scorecard Summary											
Project Link (click on the purple link below to access		AV [Data		-	ent Data					
each individual project report)	AVs Available	AVs Awarded	AV Adjustment	Net AVs Awarded	DY2 Q4 Payment Available	DY2 Q4 Payment Earned					
Domain I - Organizational (All Projects)	5.00	5.00	0.00	5.00	Organizational funds are embedded within each project's payment						
2.a.i	21.00	21.00	0.00	21.00	\$ 997,246	\$ 997,246					
2.a.ii	22.00	22.00	0.00	22.00	\$ 677,237	\$ 677,237					
2.a.iv	22.00	22.00	0.00	22.00	\$ 1,029,154	\$ 1,029,154					
2.b.iv	22.00	22.00	0.00	22.00	\$ 755,858	\$ 755,858					
2.d.i	11.00	11.00	0.00	11.00	\$ 654,867	\$ 654,867					
3.a.i	17.00	12.00	0.00	12.00	\$ 874,338	\$ 643,743					
3.b.i	14.00	13.00	0.00	13.00	\$ 644,735	\$ 347,165					
3.c.i	13.00	12.00	0.00	12.00	\$ 649,607	\$ 349,789					
3.c.ii	12.00	11.00	0.00	11.00	\$ 644,174	\$ 346,863					



New York State Department of Health Delivery System Reform Incentive Payment (DSRIP) Program

Print Summary Print All						(AV) Scorecard ive - Samaritan
4.a.iii	16.00	16.00	0.00	16.00	\$ 381,168	\$ 381,168
4.b.ii	21.00	21.00	0.00	21.00	\$ 323,993	\$ 323,993
AV Adjustments (Column F)						
Total	191.00	183.00	0.00	183.00	\$ 7,632,377	\$ 6,507,083





Print

Achievement Value (AV) Scorecard DY2, Q4 January 1, 2017 - March 31, 2017 (Payment North Country Initiative - Samaritan - Domain 1 Organizational AVs

D	Domain I Organizational Scoresheet											
Domain I Organizational	Review Status	AVs Available	AVs Awarded	Adjustments	Net AVs	AV						
Workforce Strategy	Complete	1.00	1.00	0.00	1.00	100%						
Section 01 - Budget	Complete	1.00	1.00	0.00	1.00	100%						
Section 02 - Governance	Complete	1.00	1.00	0.00	1.00	100%						
Section 03 - Financial Sustainability	Complete	1.00	1.00	0.00	1.00	100%						
Section 04 - Cultural Competency & Health Literacy	Complete	1.00	1.00	0.00	1.00	100%						
Section 05 - IT Systems and Processes	Complete	N/A	N/A	N/A	N/A	N/A						
Section 06 - Performance Reporting	Complete	N/A	N/A	N/A	N/A	N/A						
Section 07 - Practitioner Engagement	Complete	N/A	N/A	N/A	N/A	N/A						
Section 08 - Population Health Management	Complete	N/A	N/A	N/A	N/A	N/A						
Section 09 - Clinical Integration	Complete	N/A	N/A	N/A	N/A	N/A						
Section 10 - General Project Reporting	Complete	N/A	N/A	N/A	N/A	N/A						
Total	Complete	5.00	5.00	0.00	5.00	100%						

Net Organizational AVs Awarded: 5 out of 5

Hide Reviewer Comments

	Workforce Strategy										
Process Measure	AV Driving	Milestone	Required Due Date	Committed Due Date	Milestone Status	Reviewer Status	AV Award				
Workforce Strategy Budget Updates		Workforce Strategy Spending (Baseline)	Ongoing	N/A	Completed	Pass & Complete					



current state assessment of workforce and projected future state 4. Produce a compensation and benefit analysis, covering impacts on both retrained and redeployed staff, as well as new hires, particularly focusing on full and partial placements 4. Produce a compensation and benefit analysis, covering impacts on both retrained and redeployed staff, as well as new hires, particularly focusing on full and partial placements 5. Develop training strategy 6/30/2016 N/A Completed Pass & Complete Major Risks to Implementation & Risk N/A N/A In Process Pass & Ongoing									
with DSRIP program's goals) 2. Create a workforce transition roadmap for achieving defined target workforce 3. Perform detailed gap analysis between current state assessment of workforce and projected future state 4. Produce a compensation and benefit analysis, covering impacts on both retrained and redeployed staff, as well as new hires, particularly focusing on full and partial placements 4. Produce a compensation and benefit analysis, covering impacts on both retrained and redeployed staff, as well as new hires, particularly focusing on full and partial placements 5. Develop training strategy Major Risks to Implementation & Risk N/A N/A In Process Pass & Ongoing All Process Pass & Complete Pass & Complete Pass & Complete									
with DSRIP program's goals) 2. Create a workforce transition roadmap for achieving defined target workforce 3. Perform detailed gap analysis between current state assessment of workforce and projected future state 4. Produce a compensation and benefit analysis, covering impacts on both retrained and redeployed staff, as well as new hires, particularly focusing on full and partial placements 4. Produce a compensation and benefit analysis, covering impacts on both retrained and redeployed staff, as well as new hires, particularly focusing on full and partial placements 5. Develop training strategy Major Risks to Implementation & Risk N/A N/A In Process Pass & Ongoing All Process Pass & Complete Pass & Complete Pass & Complete									
for achieving defined target workforce Solutional Corkforce rategy addet and projected future state			N/A	N/A	In Process	Pass & Ongoing			
for achieving defined target workforce Solutional Corkforce rategy addet and projected future state									
3. Perform detailed gap analysis between current state assessment of workforce and projected future state 4. Produce a compensation and benefit analysis, covering impacts on both retrained and redeployed staff, as well as new hires, particularly focusing on full and partial placements 4. Produce a compensation and benefit analysis, covering impacts on both retrained and redeployed staff, as well as new hires, particularly focusing on full and partial placements 5. Develop training strategy 6/30/2016 N/A Completed Pass & Complete Major Risks to Implementation & Risk N/A N/A In Process Pass & Ongoing		• 1	N/A	N/A	In Process	Pass & Ongoing			
current state assessment of workforce and projected future state 4. Produce a compensation and benefit analysis, covering impacts on both retrained and redeployed staff, as well as new hires, particularly focusing on full and partial placements 4. Produce a compensation and benefit analysis, covering impacts on both retrained and redeployed staff, as well as new hires, particularly focusing on full and partial placements 5. Develop training strategy 6/30/2016 N/A N/A N/A In Process Pass & Ongoing Major Risks to Implementation & Risk N/A N/A In Process Pass & Ongoing	Additional Workforce Strategy								
and projected future state 4. Produce a compensation and benefit analysis, covering impacts on both retrained and redeployed staff, as well as new hires, particularly focusing on full and partial placements 5. Develop training strategy Major Risks to Implementation & Risk N/A N/A In Process Pass & Ongoing			N/A	N/A	In Process	Pass & Ongoing			
4. Produce a compensation and benefit analysis, covering impacts on both retrained and redeployed staff, as well as new hires, particularly focusing on full and partial placements 5. Develop training strategy 6/30/2016 N/A Completed Pass & Complete Pass & Complete 6/30/2016 N/A Completed Pass & Complete Pass & Complete		and projected future state	·	·					
on AV- riving) 4. Produce a compensation and benefit analysis, covering impacts on both retrained and redeployed staff, as well as new hires, particularly focusing on full and partial placements 5. Develop training strategy 6/30/2016 N/A Completed Pass & Complete Pass & Complete Analysis, covering impacts on both retrained and redeployed staff, as well as new hires, particularly focusing on full and partial placements N/A Major Risks to Implementation & Risk N/A N/A In Process Pass & Ongoing	Budget								
retrained and redeployed staff, as well as new hires, particularly focusing on full and partial placements 5. Develop training strategy 6/30/2016 N/A Completed Pass & Complete	(non AV-								
5. Develop training strategy 6/30/2016 N/A Completed Pass & Complete Major Risks to Implementation & Risk N/A N/A In Process Pass & Ongoing	driving)	retrained and redeployed staff, as well as	6/30/2016	N/A	Completed	Pass & Complete			
Major Risks to Implementation & Risk N/A N/A In Process Pass & Ongoing									
Major Risks to Implementation & Risk N/A N/A In Process Pass & Ongoing									
N/A N/A In Process Pass & Ungoing		5. Develop training strategy	6/30/2016	N/A	Completed	Pass & Complete			
N/A N/A In Process Pass & Ungoing									
Mitigation Strategies		Major Risks to Implementation & Risk Mitigation Strategies	N/A	N/A	In Process	Pass & Ongoing			



	Prin	t		North	Country Initiation	ve - Samaritan - Domain 1 Orga	nizational A
	•	Major Dependencies on Organizational Workstreams	N/A	N/A	In Process	Pass & Ongoing	
Additional Workforce Strategy Topic Areas	•	Roles and Responsibilities	N/A	N/A	In Process	Pass & Ongoing	
	•	Key Stakeholders	N/A	N/A	In Process	Pass & Ongoing	N/A
	•	IT Expectations	N/A	N/A	In Process	Pass & Ongoing	
	•	Progress Reporting	N/A	N/A	In Process	Pass & Ongoing	
			Total				1

	Section 01 - Budget										
Process	AV	Milestone	Required Due	Committed Due	Milestone	Reviewer Status	AV Awarded				
Measure	Driving	Willestone	Date	Date	Status	nerienei statas	AVAWaraca				
		Module 1.1 - PPS Budget Report (Baseline)	Ongoing	N/A	Completed	Pass & Complete					



Print

	PIIII					
		Module 1.2 - PPS Budget Report (Quarterly	Ongoing	N/A	In Process	Pass & Ongoing
Quarterly Project						
Reports, Project Budget and Flow of Funds		Module 1.3 - PPS Flow of Funds (Baseline)	Ongoing	N/A	Completed	Pass & Complete
		Module 1.4 - PPS Flow of Funds (Quarterly)	Ongoing	N/A	In Process	Pass & Ongoing
		Quarterly Progress Reports	N/A	N/A	In Process	Pass & Ongoing
			Total			

	Section 02 - Governance									
Process Measure	AV Driving	Milestone	Required Due Date	Committed Due Date	Milestone Status	Reviewer Status	AV Awarded			
		1. Finalize governance structure and subcommittee structure	9/30/2015	N/A	Completed	Pass & Complete				
Governance Structure		Establish a clinical governance structure, including clinical quality committees for each DSRIP project	12/31/2015	N/A	Completed	Pass & Complete				



Print

Updates						
-		3. Finalize bylaws and policies or Committee Guidelines where applicable	9/30/2015	N/A	Completed	Pass & Complete
Governance		4. Establish governance structure reporting and monitoring processes	12/31/2015	N/A	Completed	Pass & Complete
Process Jpdate						
	•	5. Finalize community engagement plan, including communications with the public and non-provider organizations (e.g. schools, churches, homeless services,	12/31/2015	N/A	Completed	Pass & Complete
		6. Finalize partnership agreements or contracts with CBOs	3/31/2016	N/A	Completed	Pass & Complete
A dditional						
Additional Governance Milestones non AV-	•	7. Finalize agency coordination plan aimed at engaging appropriate public sector agencies at state and local levels (e.g. local departments of health and	6/30/2016	N/A	Completed	Pass & Complete
driving)						
		8. Finalize workforce communication and engagement plan	3/31/2016	N/A	Completed	Pass & Complete



Print

	9. Inclusion of CBOs in PPS Implementation	6/30/2016	N/A	Completed	Pass & Complete	
	Major Risks to Implementation & Risk Mitigation Strategies	N/A	N/A	In Process	Pass & Ongoing	
	Major Dependencies on Organizational Workstreams	N/A	N/A	In Process	Pass & Ongoing	
	Roles and Responsibilities	N/A	N/A	In Process	Pass & Ongoing	
Additional Governance						N/A
Topic Areas	Key Stakeholders	N/A	N/A	In Process	Pass & Ongoing	N/A
	IT Expectations	N/A	N/A	In Process	Pass & Ongoing	
	Progress Reporting	N/A	N/A	In Process	Pass & Ongoing	
		Total				1



Print

Process Measure	AV Driving	Milestone	Required Due Date	Committed Due Date	Milestone Status	Reviewer Status	AV Awarded
		1. Finalize PPS finance structure, including reporting structure	12/31/2015	N/A	Completed	Pass & Complete	
	•	2. Perform network financial health current state assessment and develop financial sustainability strategy to address key issues.	3/31/2016	N/A	Completed	Pass & Complete	
Financial							
Stability Update		3. Finalize Compliance Plan consistent with New York State Social Services Law 363-d	12/31/2015	N/A	Completed	Pass & Complete	1
		4. Develop a Value Based Needs Assessment "VNA"	3/31/2017	N/A	Completed	Pass & Complete	
		Major Risks to Implementation & Risk Mitigation Strategies	N/A	N/A	In Process	Pass & Ongoing	
		Major Dependencies on Organizational Workstreams	N/A	N/A	In Process	Pass & Ongoing	



,	Print						
		Roles and Responsibilities	N/A	N/A	In Process	Pass & Ongoing	
Additional Financial							N/A
tability opic Areas		Key Stakeholders	N/A	N/A	In Process	Pass & Ongoing	N/A
		IT Expectations	N/A	N/A	In Process	Pass & Ongoing	
		Progress Reporting	N/A	N/A	In Process	Pass & Ongoing	
			Total				1

		Section 04	- Cultural Compe	tency & Health	Literacy		
Process Measure	AV Driving	Milestone	Required Due Date	Committed Due Date	Milestone Status	Reviewer Status	AV Awarded
		1. Finalize cultural competency / health literacy strategy.	12/31/2015	N/A	Completed	Pass & Complete	
Cultural Competency /Health Literacy	•	2. Develop a training strategy focused on addressing the drivers of health disparities (beyond the availability of language-appropriate material).	3/31/2016	N/A	Completed	Pass & Complete	1



	Major Risks to Implementation & Risk	NI/A	NI/A	In Process	Pass & Ongoing	
	Mitigation Strategies	N/A	N/A	III Process	Fass & Oligoling	
	Major Dependencies on Organizational Workstreams	N/A	N/A	In Process	Pass & Ongoing	
	WOLKSTICALLS					
Additional	Roles and Responsibilities	N/A	N/A	In Process	Pass & Ongoing	
Cultural Competency						N/A
/Health Literacy	Key Stakeholders	N/A	N/A	In Process	Pass & Ongoing	N/A
Topic Areas						
	IT Expectations	N/A	N/A	In Process	Pass & Ongoing	
	Progress Reporting	N/A	N/A	In Process	Pass & Ongoing	
		Total				1

		Sec	tion 05 - IT Systen	ns and Processe	s		
Process	AV	Milestone	Required Due	Committed Due	Milestone	Reviewer Status	AV Awarded
Measure	Driving	willestoffe	Date	Date	Status	Reviewer Status	AV Awarueu



Print

	•	1. Perform current state assessment of IT capabilities across network, identifying any critical gaps, including readiness for data sharing and the implementation of interoperable IT platform(s).	9/30/2016	N/A	Complete	Pass & Complete	
		Develop an IT Change Management Strategy.	12/31/2016	N/A	Complete	Pass & Complete	
Systems nd rocesses		Develop roadmap to achieving clinical data sharing and interoperable systems across PPS network	3/31/2016	N/A	Complete	Pass & Complete	N//
		Develop a specific plan for engaging attributed members in Qualifying Entities	6/30/2016	N/A	Complete	Pass & Complete	
		5. Develop a data security and confidentiality plan.	N/A	N/A	In Process	Pass & Ongoing	
		Major Risks to Implementation & Risk Mitigation Strategies	N/A	N/A	In Process	Pass & Ongoing	
		Major Dependencies on Organizational Workstreams	N/A	N/A	In Process	Pass & Ongoing	



	Print			1407111	country micraen	ve - Samaritan - Domain 1 Orga	mzacionar
Additional							
IT Systems and		Roles and Responsibilities	N/A	N/A	In Process	Pass & Ongoing	N/A
Processes Topic Areas							NA
Topic Areas		Key Stakeholders	N/A	N/A	In Process	Pass & Ongoing	
		Progress Reporting	N/A	N/A	In Process	Pass & Ongoing	
			Total				0

	Section 06 - Performance Reporting						
Process Measure	AV Driving	Milestone	Required Due Date	Committed Due Date	Milestone Status	Reviewer Status	AV Awarded
		Establish reporting structure for PPS-wide performance reporting and communication.	3/31/2016	N/A	Completed	Pass & Complete	N/A
Performanc e Reporting		2. Develop training program for organizations and individuals throughout the network, focused on clinical quality and performance reporting.	N/A	N/A	In Process	Pass & Ongoing	N/A



	Progress Reporting	N/A	N/A	In Process	Pass & Ongoing	
	IT Expectations	N/A	N/A	In Process	Pass & Ongoing	
e Reporting Topic Areas	Key Stakeholders	N/A	N/A	In Process	Pass & Ongoing	N/A
Additional Performanc						N/A
	Roles and Responsibilities	N/A	N/A	In Process	Pass & Ongoing	
	Major Dependencies on Organizational Workstreams	N/A	N/A	In Process	Pass & Ongoing	
	Major Risks to Implementation & Risk Mitigation Strategies	N/A	N/A	In Process	Pass & Ongoing	

	Section 07 - Practitioner Engagement								
Process Measure	AV Driving	Milestone	Required Due Date	Committed Due Date	Milestone Status	Reviewer Status	AV Awarded		
		1. Develop Practitioners communication and engagement plan.	12/31/2015	N/A	Complete	Pass & Complete			



Print

Practitioner Engagement	•	2. Develop training / education plan targeting practioners and other professional groups, designed to educate them about the DSRIP program and your PPS-specific quality improvement agenda.	12/31/2015	N/A	Complete	Pass & Complete	N/A
		Major Risks to Implementation & Risk Mitigation Strategies	N/A	N/A	In Process	Pass & Ongoing	
		Major Dependencies on Organizational Workstreams	N/A	N/A	In Process	Pass & Ongoing	
		Roles and Responsibilities	N/A	N/A	In Process	Pass & Ongoing	
dditional ractitioner							N/A
ngagement opic Areas		Key Stakeholders	N/A	N/A	In Process	Pass & Ongoing	N/A
		IT Expectations	N/A	N/A	In Process	Pass & Ongoing	
		Progress Reporting	N/A	N/A	In Process	Pass & Ongoing	



Achievement Value (AV) Scorecard DY2, Q4 January 1, 2017 - March 31, 2017 (Payment North Country Initiative - Samaritan - Domain 1 Organizational AVs

Total 0

		Section	08 - Population I	Health Managem	nent		
Process Measure	AV Driving	Milestone	Required Due Date	Committed Due Date	Milestone Status	Reviewer Status	AV Awarded
		Develop population health management roadmap.	6/30/2016	N/A	Complete	Pass & Complete	N/A
Population							IN/A
Health	alth	2. Finalize PPS-wide bed reduction plan.	12/31/2016	N/A	Complete	Pass & Complete	N/A
							14,71
		Major Risks to Implementation & Risk Mitigation Strategies	N/A	N/A	In Process	Pass & Ongoing	
		Major Dependencies on Organizational Workstreams	N/A	N/A	In Process	Pass & Ongoing	
		Roles and Responsibilities	N/A	N/A	In Process	Pass & Ongoing	
Additional Population							N/A
Health Topic Areas		Key Stakeholders	N/A	N/A	In Process	Pass & Ongoing	



Pr	int		North	Country Initiati	ve - Samaritan - Domain 1 Orga
	IT Expectations	N/A	N/A	In Process	Pass & Ongoing
	Progress Reporting	N/A	N/A	In Process	Pass & Ongoing
		Total			

			Section 09 - Clinic	al Integration			
Process Measure	AV Driving	Milestone	Required Due Date	Committed Due Date	Milestone Status	Reviewer Status	AV Awarded
		Perform a clinical integration 'needs assessment'.	12/31/2016	N/A	Completed	Pass & Complete	N/A
Clinical							N/A
Integration		2. Develop a Clinical Integration strategy.	3/31/2016	N/A	Completed	Pass & Complete	N/A
							IN/A
		Major Risks to Implementation & Risk Mitigation Strategies	N/A	N/A	In Process	Pass & Ongoing	
		Major Dependencies on Organizational Workstreams	N/A	N/A	In Process	Pass & Ongoing	
		Roles and Responsibilities	N/A	N/A	In Process	Pass & Ongoing	



New York State Department of Health Delivery System Reform Incentive Payment (DSRIP) Program

Save & Return

	Print			North	Country Initiati	ve - Samaritan - Domain 1 Orga	nizational A
Additional Clinical							N/A
Integration Topic Areas		Key Stakeholders	N/A	N/A	In Process	Pass & Ongoing	
		IT Expectations	N/A	N/A	In Process	Pass & Ongoing	
		Progress Reporting	N/A	N/A	In Process	Pass & Ongoing	
			Total				0



New York State Department of Health Delivery System Reform Incentive Payment (DSRIP) Program

Save & Return

Print

AV Adjustment Scoresheet								
	AVs Per	Total	Total AVs	Total AVs	Awarded	Adjusted	Net A	AVs Awarded
Adjustment	Project	Projects	s Available	Net	Percentage	Aujusteu AVs	Net	Percentage AV
		Selected		Awarded	AV	AVS	Awarded	Percentage AV
Organizational Adjustments (applied to all projects)	5.00	11.00	55.00	55.00	100%	0.00	55.00	100%
Project Adjustments (applied to one project only)	Various	11.00	136.00	128.00	94%	0.00	128.00	94%
Total			191.00	183.00	96%	0.00	183.00	96%

Hid	de Reviewer Comments	Organizational	Project Adjustments					
	No AV Adjustments							
	Please note that there are no AV adjustments for North Country Initiative - Samaritan in DY2, Q1							



Print

Achievement Value (AV) Scorecard DY2, Q4 January 1, 2017 - March 31, 2017 (Payment Quarter)

North Country Initiative - Samaritan - Project 2.a.i

	Project Snapshot					
Project Domain System Transformation Projects (Domain 2)						
Project ID 2.a.i						
	Create an Integrated Delivery System focused on					
Project Title	Evidence Based Medicine and Population Health					
	Management					

Payment Snapshot	
DY2 Q4 Payment Available	\$ 997,246
DY2 Q4 Payment Earned	\$ 997,246

			2.a.i Scoresl	heet					
Domain	Component	Review Status	AVs Available	Net AVs Awarded	Percentage AV	Domain Funding % (DY2)	Domain Funding % (DY2, Q4)	Payment Available (\$)	Net Payment Earned (\$)
	Domain 1 Organizational	Complete	5.00	5.00	100%	60%		598,347	598,347
Domain 1	Project Implementation Speed	Complete	1.00	1.00	100%		30%		
	Patient Engagement Speed	N/A	0.00	0.00	0%				
	Domain 1 Subtotal		6.00	6.00	100%	60%	30%	598,347	598,347
Domain 2	Domain 2 Pay for Reporting (P4R)	Complete	15.00	15.00	100%	40%	20%	398,898	398,898
Domain 2	Domain 2 Pay for Performance (P4P)	N/A	N/A	N/A	N/A	0%	0%	-	-
Domain 2 Subtotal			15.00	15.00	100%	40%	20%	398,898	398,898
	Total	Complete	21.00	21.00	100%	100%	50%	997,246	997,246

Total Project 2.a.i AVs Awarded: 21 out of 21

Hide Reviewer Comments

	Domain 1 Project Milestones - Project 2.a.i								
AV Driving	Project Requirement and Metric/Deliverable	Required Due Date	Committed Due Date	Milestone Status	Reviewer Status	AVs Awarded			
	Module 1 - Major risks to implementation and mitigation strategies	Ongoing	N/A		Pass & Ongoing	N/A			
	Enter Reviewer Comment								

1.00



Save & Return Print


Achievement Value (AV) Scorecard DY2, Q4 January 1, 2017 - March 31, 2017 (Payment Quarter)

North Country Initiative - Samaritan - Project 2.a.i

Module 2 - Project Implementation Speed	Ongoing	N/A	In Process	Pass & Ongoing	1.00
Enter Revie	wer Commen	t			


Total

	Domain 1 Project Prescribed N	lilestones - P	roject 2.a.i					
AV Driving	Project Requirement and Metric/Deliverable	Required Due Date	Committed Due Date	Milestone Status	Reviewer Status	AVs Awarded		
•	1. All PPS providers must be included in the Integrated Delivery System. The IDS should include all medical, behavioral, post-acute, long-term care, and community-based service providers within the PPS network; additionally, the IDS structure must include payers and social service organizations, as necessary to support its strategy.			In Process	Pass & Ongoing	N/A		
	Enter Revie	wer Commer	nt					
	2. Utilize partnering HH and ACO population health management systems and capabilities to implement the PPS' strategy towards evolving into an IDS.	3/31/2017	3/31/2017	In Process	Pass & Complete	0.33		
	Enter Reviewer Comment							
	3. Ensure patients receive appropriate health care and community support, including medical and behavioral health, post-acute care, long term care and public health services.	3/31/2017	3/31/2017	In Process	Pass & Complete	0.33		
	Enter Reviewer Comment							
•	4. Ensure that all PPS safety net providers are actively sharing EHR systems with local health information exchange/RHIO/SHIN-NY and sharing health information among clinical partners, including directed exchange (secure messaging), alerts and patient record look up, by the end of Demonstration Year (DY) 3.			In Process	Pass & Ongoing	N/A		






	Enter Revie	wer Commen	t					
	5. Ensure that EHR systems used by participating safety net providers meet Meaningful Use and PCMH Level 3 standards and/or APCM by the end of Demonstration Year 3.			In Process	Pass & Ongoing	N/A		
	Enter Revie	wer Commen	t					
	6. Perform population health management by actively using EHRs and other IT platforms, including use of targeted patient registries, for all participating safety net providers.			In Process	Pass & Ongoing	N/A		
	Enter Revie	wer Commen	t					
•	7. Achieve 2014 Level 3 PCMH primary care certification and/or meet state-determined criteria for Advanced Primary Care Models for all participating PCPs, expand access to primary care providers, and meet EHR Meaningful Use standards by the end of DY 3.			In Process	Pass & Ongoing	N/A		
	Enter Reviewer Comment							
	8. Contract with Medicaid Managed Care Organizations and other payers, as appropriate, as an integrated system and establish value-based payment arrangements.			In Process	Pass & Ongoing	N/A		
	Enter Revie	wer Commen	t					
	9. Establish monthly meetings with Medicaid MCOs to discuss utilization trends, performance issues, and payment reform.	3/31/2017	3/31/2017	In Process	Pass & Complete	0.33		
	Enter Reviewer Comment							
	10. Re-enforce the transition towards value-based payment reform by aligning provider compensation to patient outcomes.			In Process	Pass & Ongoing	N/A		
	Enter Reviewer Comment							






11. Engage patients in the integrated delivery system through outreach and navigation activities, leveraging community health workers, peers, and culturally competent community-based organizations, as		In Process	Pass & Ongoing	N/A
Enter Reviev	ver Comment			
Total				

	Domain 2 Pay for Performance and Pay for Reporting - Project 2.a.i (all Milestones are P4R in DY2)							
AV Driving	Measure	Reviewer Status	AVs Awarded					
	Adult Access to Preventive or Ambulatory Care - 20 to 44 years	Pass & Ongoing	0.3333333					
	Enter Reviewer Comment							
	Adult Access to Preventive or Ambulatory Care - 45 to 64 years	Pass & Ongoing	0.3333333					
	Enter Reviewer Comment							
	Adult Access to Preventive or Ambulatory Care - 65 and older	Pass & Ongoing	0.3333333					
	Enter Reviewer Comment							
	CAHPS Measures - Care Coordination with provider up-to-date about care received from other providers	Pass & Ongoing	1					
	Enter Reviewer Comment							
	Children's Access to Primary Care- 12 to 24 months	Pass & Ongoing	0.25					
	Enter Reviewer Comment							





Children's Access to Primary Care- 25 months to 6 years	Pass & Ongoing	0.25
Enter Reviewer Comment		
Children's Access to Primary Care- 7 to 11 years	Pass & Ongoing	0.25
Enter Reviewer Comment		
Children's Access to Primary Care- 12 to 19 years	Pass & Ongoing	0.25
Enter Reviewer Comment		
Getting Timely Appointments, Care and information (Q6, 8, 10, and 12)	Pass & Ongoing	0.5
Enter Reviewer Comment		
Helpful, Courteous, and Respectful Office Staff (Q24 and 25)	Pass & Ongoing	0.5
Enter Reviewer Comment		
H-CAHPS – Care Transition Metrics	Pass & Ongoing	1
Enter Reviewer Comment		
Medicaid Spending on ER and Inpatient Services ±	Pass & Ongoing	1
Enter Reviewer Comment		
Medicaid spending on Primary Care and community based behavioral health care	Pass & Ongoing	1





Enter Reviewer Comment					
PDI 90– Composite of all measures +/-	Pass & Ongoing	1			
Enter Reviewer Comment					
Percent of eligible providers with participating agreements with RHIOs, meeting Meaningful Use criteria and able to participate in bidirectional exchange	Pass & Ongoing	1			
Enter Reviewer Comment					
Percent of PCP meeting PCMH (NCQA) or Advance Primary Care (SHIP) standards	Pass & Ongoing	1			
Enter Reviewer Comment					
Percent of total Medicaid provider reimbursement received through sub-capitation or other forms of non-FFS reimbursement	Pass & Ongoing	1			
Enter Reviewer Comment					
Potentially Avoidable Emergency Room Visits	Pass & Ongoing	1			
Enter Reviewer Comment					
Potentially Avoidable Readmissions	Pass & Ongoing	1			
Enter Reviewer Comment					
PQI 90 – Composite of all measures +/-	Pass & Ongoing	1			
Enter Reviewer Comment					



New York State Department of Health Delivery System Reform Incentive Payment (DSRIP) Program

Save & Return

Achievement Value (AV) Scorecard DY2, Q4 January 1, 2017 - March 31, 2017 (Payment Quarter)

North Country Initiative - Samaritan - Project 2.a.i

Print

Primary Care - Length of Relationship - Q3	Pass & Ongoing	0.5		
Enter Reviewer Comment				
Primary Care - Usual Source of Care - Q2	Pass & Ongoing	0.5		
Enter Reviewer Comment				
Total				



Print

Achievement Value (AV) Scorecard DY2, Q4 January 1, 2017 - March 31, 2017 (Payment Quarter)

North Country Initiative - Samaritan - Project 2.a.ii

Project Snapshot					
Project Domain	System Transformation Projects (Domain 2)				
Project ID 2.a.ii					
Project Title	Increase Certification of Primary Care Practitioners with PCMH Certification and/or Advanced Primary Care Models (as developed under the New York				

Payment Snapshot	
DY2 Q4 Payment Available	\$ 677,237
DY2 Q4 Payment Earned	\$ 677,237

	2.a.ii Scoresheet																						
Domain	Component	Review Status	AVs Available	Net AVs Awarded	Percentage AV	Domain Funding % (DY2)	Domain Funding % (DY2, Q4)	Payment Available (\$)	Net Payment Earned (\$)														
	Domain 1 Organizational	Complete	5.00	5.00	100%	60%																	
Domain 1	Project Implementation Speed	Complete	1.00	1.00	100%		30%	406,342	406,342														
	Patient Engagement Speed	Complete	1.00	1.00	100%																		
	Domain 1 Subtotal		7.00	7.00	100%	60%	30%	406,342	406,342														
Domain 2	Domain 2 Pay for Reporting (P4R)	Complete	15.00	15.00	100%	40%	20%	270,895	270,895														
Domain 2	Domain 2 Pay for Performance (P4P)	N/A	N/A	N/A	N/A	0%	0%	-	-														
	Domain 2 Subtotal			15.00	100%	40%	20%	270,895	270,895														
	Total	Complete	22.00	22.00	100%	100%	50%	677,237	677,237														

Total Project 2.a.ii AVs Awarded: 22 out of 22

Hide Reviewer Comments

	Domain 1 Project Milestones - Project 2.a.ii						
AV Drivi	ng Project Requirement and Metric/Deliverable		Committed Due Date	Milestone Status	Reviewer Status	AVs Awarded	
	Module 1 - Major risks to implementation and mitigation strategies	Ongoing	N/A	In Process	Pass & Ongoing	N/A	



Print				, minative camanican .			
Enter Reviewer Comment							
Module 2 - Project Implementation Speed	Ongoing	N/A	In Process	Pass & Ongoing	1.00		
Enter Reviewer Comment							
Module 3 - Patient Engagement Speed	Ongoing	N/A	In Process	Pass & Ongoing	1		
Enter Reviewer Comment							
Total							

	Domain 1 Project Prescribed Milestones - Project 2.a.ii								
AV Driving	Project Requirement and Metric/Deliverable	Required Due Date	Committed Due Date	Milestone Status	Reviewer Status	AVs Awarded			
	1. Ensure that all participating PCPs in the PPS meet NCQA 2014 Level 3				_				
	PCMH accreditation and/or meet state-determined criteria for Advanced			In Process	Pass & Ongoing	N/A			
	Primary Care Models by the end of DSRIP Year 3.								
	Enter Reviewer Comment								
	2. Identify a physician champion with knowledge of PCMH/APCM	3/31/2017	3/31/2017	Completed	Pass & Complete	0.33			
	implementation for each primary care practice included in the project.		-,,						
	Enter Reviewer Comment								
	3. Identify care coordinators at each primary care site who are								
	responsible for care connectivity, internally, as well as connectivity to	3/31/2017	3/31/2017	Completed	Pass & Complete	0.33			
	care managers at other primary care practices.								
	Enter Reviewer Comment								



Print

Achievement Value (AV) Scorecard DY2, Q4 January 1, 2017 - March 31, 2017 (Payment Quarter)

North Country Initiative - Samaritan - Project 2.a.ii

4. Ensure all PPS safety net providers are actively sharing EHR systems with local health information exchange/RHIO/SHIN-NY and sharing health information among clinical partners, including direct exchange (secure Pass & Ongoing N/A In Process messaging), alerts and patient record look up by the end of Demonstration Year (DY) 3. Enter Reviewer Comment 5. Ensure that EHR systems used by participating safety net providers meet Meaningful Use and PCMH Level 3 standards and/or APCM by the In Process Pass & Ongoing N/A end of Demonstration Year 3. Enter Reviewer Comment 6. Perform population health management by actively using EHRs and other IT platforms, including use of targeted patient registries, for all Pass & Ongoing In Process N/A participating safety net providers. Enter Reviewer Comment 7. Ensure that all staff are trained on PCMH or Advanced Primary Care models, including evidence-based preventive and chronic disease In Process Pass & Ongoing N/A management. Enter Reviewer Comment 8. Implement preventive care screening protocols including behavioral health screenings (PHQ-2 or 9 for those screening positive, SBIRT) for all 3/31/2017 3/31/2017 Completed Pass & Complete 0.33 patients to identify unmet needs. A process is developed for assuring referral to appropriate care in a timely manner. Enter Reviewer Comment 9. Implement open access scheduling in all primary care practices. Pass & Ongoing N/A In Process



Achievement Value (AV) Scorecard DY2, Q4 January 1, 2017 - March 31, 2017 (Payment Quarter)

North Country Initiative - Samaritan - Project 2.a.ii

Print

Enter Reviewer Comment

Total 1.00

	Domain 2 Pay for Performance and Pay for Reporting - Project 2.a.ii (all Milestones are P4R in DY2)						
AV Driving	Measure	Reviewer Status	AVs Awarded				
	Adult Access to Preventive or Ambulatory Care - 20 to 44 years	Pass & Ongoing	0.3333333				
	Enter Reviewer Comment						
	Adult Access to Preventive or Ambulatory Care - 45 to 64 years	Pass & Ongoing	0.3333333				
	Enter Reviewer Comment						
	Adult Access to Preventive or Ambulatory Care - 65 and older	Pass & Ongoing	0.3333333				
	Enter Reviewer Comment						
	CAHPS Measures - Care Coordination with provider up-to-date about care received from other providers	Pass & Ongoing	1				
	Enter Reviewer Comment						
	Children's Access to Primary Care- 12 to 19 years	Pass & Ongoing	0.25				
	Enter Reviewer Comment						
	Children's Access to Primary Care- 12 to 24 months	Pass & Ongoing	0.25				
	Enter Reviewer Comment						



Achievement Value (AV) Scorecard DY2, Q4 January 1, 2017 - March 31, 2017 (Payment Quarter)

North Country Initiative - Samaritan - Project 2.a.ii

Print

Children's Access to Primary Care- 25 months to 6 years	Pass & Ongoing	0.25
Enter Reviewer Comment		
Children's Access to Primary Care- 7 to 11 years	Pass & Ongoing	0.25
Enter Reviewer Comment		
Getting Timely Appointments, Care and information (Q6, 8, 10, and 12)	Pass & Ongoing	0.5
Enter Reviewer Comment		
Helpful, Courteous, and Respectful Office Staff (Q24 and 25)	Pass & Ongoing	0.5
Enter Reviewer Comment		
H-CAHPS – Care Transition Metrics	Pass & Ongoing	1
Enter Reviewer Comment		
Medicaid Spending on ER and Inpatient Services ±	Pass & Ongoing	1
Enter Reviewer Comment		
Medicaid spending on Primary Care and community based behavioral health care	Pass & Ongoing	1
Enter Reviewer Comment		
PDI 90– Composite of all measures +/-	Pass & Ongoing	1



Print

Achievement Value (AV) Scorecard DY2, Q4 January 1, 2017 - March 31, 2017 (Payment Quarter)

North Country Initiative - Samaritan - Project 2.a.ii

Enter Reviewer Comment Percent of eligible providers with participating agreements with RHIOs, meeting Meaningful Use criteria and Pass & Ongoing 1 able to participate in bidirectional exchange Enter Reviewer Comment Percent of PCP meeting PCMH (NCQA) or Advance Primary Care (SHIP) standards Pass & Ongoing 1 Percent of total Medicaid provider reimbursement received through sub-capitation or other forms of non-FFS Pass & Ongoing 1 reimbursement Enter Reviewer Comment Potentially Avoidable Emergency Room Visits Pass & Ongoing 1 Enter Reviewer Comment Pass & Ongoing Potentially Avoidable Readmissions 1 Enter Reviewer Comment PQI 90 - Composite of all measures +/-Pass & Ongoing 1 Enter Reviewer Comment Primary Care - Length of Relationship - Q3 Pass & Ongoing 0.5 Enter Reviewer Comment



New York State Department of Health Delivery System Reform Incentive Payment (DSRIP) Program

Save & Return

Achievement Value (AV) Scorecard DY2, Q4 January 1, 2017 - March 31, 2017 (Payment Quarter)

North Country Initiative - Samaritan - Project 2.a.ii

Print

•	Primary Care - Usual Source of Care - Q2	Pass & Ongoing	0.5
	Enter Reviewer Comment		
	Total		15.00



Print

Achievement Value (AV) Scorecard DY2, Q4 January 1, 2017 - March 31, 2017 (Payment Quarter)

North Country Initiative - Samaritan - Project 2.a.iv

	Project Snapshot						
Project Domain System Transformation Projects (Domain 2)							
Project ID	2.a.iv						
Project Title	Create a medical village using existing hospital infrastructure						

Payment Snapshot	
DY2 Q4 Payment Available	\$ 1,029,154
DY2 Q4 Payment Earned	\$ 1,029,154

	2.a.iv Scoresheet									
Domain	Component	Review Status	AVs Available	Net AVs Awarded	Percentage AV	Domain Funding % (DY2)	Domain Funding % (DY2, Q4)	Payment Available (\$)	Net Payment Earned (\$)	
	Domain 1 Organizational	Complete	5.00	5.00	100%					
Domain 1	Project Implementation Speed	Complete	1.00	1.00	100%	60%	30%	617,492	617,492	
	Patient Engagement Speed	Complete	1.00	1.00	100%					
	Domain 1 Subtotal		7.00	7.00	100%	60%	30%	617,492	617,492	
Domain 2	Domain 2 Pay for Reporting (P4R)	Complete	15.00	15.00	100%	40%	20%	411,661	411,661	
Domain 2	Domain 2 Pay for Performance (P4P)	N/A	N/A	N/A	N/A	0%	0%	-	-	
	Domain 2 Subtotal		15.00	15.00	100%	40%	20%	411,661	411,661	
	Total Complete		22.00	22.00	100%	100%	50%	1,029,154	1,029,154	

Total Project 2.a.iv AVs Awarded: 22 out of 22

Hide Reviewer Comments

	Domain 1 Project Milestones - Project 2.a.iv					
AV Drivir	Project Requirement and Metric/Deliverable	Required Due Date	Committed Due Date	Milestone Status	Reviewer Status	AVs Awarded
	Module 1 - Major risks to implementation and mitigation strategies	Ongoing	N/A	In Process	Pass & Ongoing	N/A




Print						
Enter Revi	Enter Reviewer Comment					
Module 2 - Project Implementation Speed	Ongoing	N/A	In Process	Pass & Ongoing	1.00	
Enter Revi	ewer Commen	t				
Module 3 - Patient Engagement Speed	Ongoing	N/A	In Process	Pass & Ongoing	1	
Enter Reviewer Comment						
Total					2.00	

	Domain 1 Project Prescribed M	ilestones - Pr	oject 2.a.iv					
AV Driving	Project Requirement and Metric/Deliverable	Required Due Date	Committed Due Date	Milestone Status	Reviewer Status	AVs Awarded		
	1. Convert outdated or unneeded hospital capacity into an outpatient services center, stand-alone emergency department/urgent care center or other healthcare-related purpose.			In Process	Pass & Ongoing	N/A		
	Enter Reviewer Comment							
	2. Provide a detailed timeline documenting the specifics of bed reduction and rationale. Specified bed reduction proposed in the project must include active or "staffed" beds.	3/31/2017	3/31/2017	Completed	Pass & Complete	0.33		
	Enter Reviewer Comment							
	3. Ensure that all participating PCPs meet NCQA 2014 Level 3 PCMH accreditation and/or meet state-determined criteria for Advanced Primary Care Models by the end of DSRIP Year 3.			In Process	Pass & Ongoing	N/A		
	Enter Reviewer Comment							



	Print		,	North Country	y Initiative - Samaritan - P	roject 2.a.iv
•	4. Ensure that all safety net providers participating in Medical Villages are actively sharing EHR systems with local health information exchange/RHIO/SHIN-NY and sharing health information among clinical partners, including direct exchange (secure messaging), alerts and patient record look up.			In Process	Pass & Ongoing	N/A
	Enter Revie	wer Commer	nt			
	5. Use EHRs and other technical platforms to track all patients engaged in the project.	3/31/2017	3/31/2017	Completed	Pass & Complete	0.33
	Enter Revie	wer Commer	nt			
	6. Ensure that EHR systems used in Medical Villages meet Meaningful Use Stage 2			In Process	Pass & Ongoing	N/A
	Enter Reviewer Comment					
	7. Ensure that services which migrate to a different setting or location (clinic, hospitals, etc.) are supported by the comprehensive community needs assessment.	3/31/2017	3/31/2017	Completed	Pass & Complete	0.33
	Enter Revie	wer Commer	nt			
	Total					1.00

	Domain 2 Pay for Performance and Pay for Reporting - Project 2.a.iv (all Milestones are P4R in DY2)						
AV Driving	Measure	Reviewer Status	AVs Awarded				
	Adult Access to Preventive or Ambulatory Care - 20 to 44 years	Pass & Ongoing	0.3333333				
	Enter Reviewer Comment						
	Adult Access to Preventive or Ambulatory Care - 45 to 64 years	Pass & Ongoing	0.3333333				





Save & Return
Print

Time		
Enter Reviewer Comment		
Adult Access to Preventive or Ambulatory Care - 65 and older	Pass & Ongoing	0.3333333
Enter Reviewer Comment		
CAHPS Measures - Care Coordination with provider up-to-date about care received from other providers	Pass & Ongoing	1
Enter Reviewer Comment		
Children's Access to Primary Care- 12 to 19 years	Pass & Ongoing	0.25
Enter Reviewer Comment		
Children's Access to Primary Care- 12 to 24 months	Pass & Ongoing	0.25
Enter Reviewer Comment		
Children's Access to Primary Care- 25 months to 6 years	Pass & Ongoing	0.25
Enter Reviewer Comment		
Children's Access to Primary Care- 7 to 11 years	Pass & Ongoing	0.25
Enter Reviewer Comment		
Getting Timely Appointments, Care and information (Q6, 8, 10, and 12)	Pass & Ongoing	0.5
Enter Reviewer Comment		



Achievement Value (AV) Scorecard DY2, Q4 January 1, 2017 - March 31, 2017 (Payment Quarter)

North Country Initiative - Samaritan - Project 2.a.iv

Print

Helpful, Courteous, and Respectful Office Staff (Q24 and 25)	Pass & Ongoing	0.5	
Enter Reviewer Comment			
H-CAHPS – Care Transition Metrics	Pass & Ongoing	1	
Enter Reviewer Comment			
Medicaid Spending on ER and Inpatient Services ±	Pass & Ongoing	1	
Enter Reviewer Comment			
Medicaid spending on Primary Care and community based behavioral health care	Pass & Ongoing	1	
Enter Reviewer Comment			
PDI 90– Composite of all measures +/-	Pass & Ongoing	1	
Enter Reviewer Comment			
Percent of eligible providers with participating agreements with RHIOs, meeting Meaningful Use criteria and able to participate in bidirectional exchange	Pass & Ongoing	1	
Enter Reviewer Comment			
Percent of PCP meeting PCMH (NCQA) or Advance Primary Care (SHIP) standards	Pass & Ongoing	1	
Enter Reviewer Comment			
Percent of total Medicaid provider reimbursement received through sub-capitation or other forms of non-FFS reimbursement	Pass & Ongoing	1	



New York State Department of Health Delivery System Reform Incentive Payment (DSRIP) Program

Save & Return

Print

Enter Reviewer Comment				
Potentially Avoidable Emergency Room Visits	Pass & Ongoing	1		
Enter Reviewer Comment				
Potentially Avoidable Readmissions	Pass & Ongoing	1		
Enter Reviewer Comment				
PQI 90 – Composite of all measures +/-	Pass & Ongoing	1		
Enter Reviewer Comment				
Primary Care - Length of Relationship - Q3	Pass & Ongoing	0.5		
Enter Reviewer Comment				
Primary Care - Usual Source of Care - Q2	Pass & Ongoing	0.5		
Enter Reviewer Comment				
Total				



Print

Achievement Value (AV) Scorecard DY2, Q4 January 1, 2017 - March 31, 2017 (Payment Quarter)

North Country Initiative - Samaritan - Project 2.b.iv

	Project Snapshot					
Project Domain System Transformation Projects (Domain 2)						
Project ID 2.b.iv						
Project Title	Care transitions intervention patients with a care transition plan developed prior to discharge.					

Payment Snapshot	
DY2 Q4 Payment Available	\$ 755,858
DY2 Q4 Payment Earned	\$ 755,858

	2.b.iv Scoresheet								
Domain	Component	Review Status	AVs Available	Net AVs Awarded	Percentage AV	Domain Funding % (DY2)	Domain Funding % (DY2, Q4)	Payment Available (\$)	Net Payment Earned (\$)
	Domain 1 Organizational	Complete	5.00	5.00	100%				453,515
Domain 1	Project Implementation Speed	Complete	1.00	1.00	100%	60%	30%	453,515	
	Patient Engagement Speed	Complete	1.00	1.00	100%				
	Domain 1 Subtotal		7.00	7.00	100%	60%	30%	453,515	453,515
Domain 2	Domain 2 Pay for Reporting (P4R)	Complete	15.00	15.00	100%	40%	20%	302,343	302,343
Domain 2	Domain 2 Pay for Performance (P4P)	N/A	N/A	N/A	N/A	0%	0%	-	-
	Domain 2 Subtotal			15.00	100%	40%	20%	302,343	302,343
	Total	Complete	22.00	22.00	100%	100%	50%	755,858	755,858

Total Project 2.b.iv AVs Awarded: 22 out of 22

Hide Reviewer Comments

I	Domain 1 Project Milestones - Project 2.b.iv						
	AV Driving	Project Requirement and Metric/Deliverable	Required Due Date	Committed Due Date	Milestone Status	Reviewer Status	AVs Awarded
		Module 1 - Major risks to implementation and mitigation strategies	Ongoing	N/A	In Process	Pass & Ongoing	N/A



Print Print							
	Enter Reviewer Comment						
	Module 2 - Project Implementation Speed	3/31/2017	3/31/2017	Completed	Pass & Complete	1.00	
	Enter Reviewer Comment						
	Module 3 - Patient Engagement Speed	Ongoing	N/A	In Process	Pass & Ongoing	1	
	Enter Reviewer Comment						
	Total						

	Domain 1 Project Prescribed Milestones - Project 2.b.iv						
AV Driving	Project Requirement and Metric/Deliverable	Required Due Date	Committed Due Date	Milestone Status	Reviewer Status	AVs Awarded	
	1. Develop standardized protocols for a Care Transitions Intervention						
	Model with all participating hospitals, partnering with a home care	3/31/2017	3/31/2017	Completed	Pass & Complete	0.20	
	service or other appropriate community agency.						
	Enter Reviewer Comment						
	2. Engage with the Medicaid Managed Care Organizations and Health						
	Homes to develop transition of care protocols that will ensure			In Process	Pass & Ongoing	N/A	
	appropriate post-discharge protocols are followed.						
	Enter Reviewer Comment						
	3. Ensure required social services participate in the project.			In Process	Pass & Ongoing	N/A	
	Enter Reviewer Comment						



Print

	4. Transition of care protocols will include early notification of planned discharges and the ability of the transition care manager to visit the patient in the hospital to develop the transition of care services.	3/31/2017	3/31/2017	Completed	Pass & Complete	0.20
	Enter Revie	ewer Commen)t			
	5. Protocols will include care record transitions with timely updates provided to the members' providers, particularly primary care provider.	3/31/2017	3/31/2017	Completed	Pass & Complete	0.20
	Enter Reviewer Comment					
	6. Ensure that a 30-day transition of care period is established.	3/31/2017	3/31/2017	Completed	Pass & Complete	0.20
	Enter Reviewer Comment					
	7. Use EHRs and other technical platforms to track all patients engaged in the project.	3/31/2017	3/31/2017	Completed	Pass & Complete	0.20
	Enter Reviewer Comment					
Total						1.00

	Domain 2 Pay for Performance and Pay for Reporting - Project 2.b.iv (all Milestones are P4R in DY2)						
AV Driving	Measure	Reviewer Status	AVs Awarded				
•	Adult Access to Preventive or Ambulatory Care - 20 to 44 years	Pass & Ongoing	0.3333333				
	Enter Reviewer Comment						
	Adult Access to Preventive or Ambulatory Care - 45 to 64 years	Pass & Ongoing	0.3333333				
	Enter Reviewer Comment						



Print

Adult Access to Preventive or Ambulatory Care - 65 and older	Pass & Ongoing	0.3333333
Enter Reviewer Comment		
CAHPS Measures - Care Coordination with provider up-to-date about care received from other providers	Pass & Ongoing	1
Enter Reviewer Comment		
Children's Access to Primary Care- 12 to 19 years	Pass & Ongoing	0.25
Enter Reviewer Comment		
Children's Access to Primary Care- 12 to 24 months	Pass & Ongoing	0.25
Enter Reviewer Comment		
Children's Access to Primary Care- 25 months to 6 years	Pass & Ongoing	0.25
Enter Reviewer Comment		
Children's Access to Primary Care- 7 to 11 years	Pass & Ongoing	0.25
Enter Reviewer Comment		
Getting Timely Appointments, Care and information (Q6, 8, 10, and 12)	Pass & Ongoing	0.5
Enter Reviewer Comment		
Helpful, Courteous, and Respectful Office Staff (Q24 and 25)	Pass & Ongoing	0.5



Drint

Print		
Enter Reviewer Comment		
H-CAHPS – Care Transition Metrics	Pass & Ongoing	1
Enter Reviewer Comment		
Medicaid Spending on ER and Inpatient Services ±	Pass & Ongoing	1
Enter Reviewer Comment		
Medicaid spending on Primary Care and community based behavioral health care	Pass & Ongoing	1
Enter Reviewer Comment		
PDI 90– Composite of all measures +/-	Pass & Ongoing	1
Enter Reviewer Comment		
Percent of eligible providers with participating agreements with RHIOs, meeting Meaningful Use criteria and able to participate in bidirectional exchange	Pass & Ongoing	1
Enter Reviewer Comment		
Percent of PCP meeting PCMH (NCQA) or Advance Primary Care (SHIP) standards	Pass & Ongoing	1
Enter Reviewer Comment		
Percent of total Medicaid provider reimbursement received through sub-capitation or other forms of non-FFS reimbursement	Pass & Ongoing	1
Enter Reviewer Comment		



Print

Potentially Avoidable Emergency Room Visits	Pass & Ongoing	1
Enter Reviewer Comment		
Potentially Avoidable Readmissions	Pass & Ongoing	1
Enter Reviewer Comment		
PQI 90 – Composite of all measures +/-	Pass & Ongoing	1
Enter Reviewer Comment		
Primary Care - Length of Relationship - Q3	Pass & Ongoing	0.5
Enter Reviewer Comment		
Primary Care - Usual Source of Care - Q2	Pass & Ongoing	0.5
Enter Reviewer Comment		
Total		15.00



Print

Achievement Value (AV) Scorecard DY2, Q4 January 1, 2017 - March 31, 2017 (Payment Quarter)

North Country Initiative - Samaritan - Project 2.d.i

	Project Snapshot						
Project Domain	System Transformation Projects (Domain 2)						
Project ID	2.d.i						
	Implementation of Patient Activation Activities to						
Project Title	Engage, Educate and Integrate the uninsured and						
	low/non-utilizing Medicaid populations into						

Payment Snapshot	
DY2 Q4 Payment Available	\$ 654,867
DY2 Q4 Payment Earned	\$ 654,867

		2.d.i Scores	heet								
Domain	Component	Review Status	AVs Available	Net AVs Awarded	Percentage AV	Domain Funding % (DY2)	Domain Funding % (DY2, Q4)	Payment Available (\$)	Net Payment Earned (\$)		
	Domain 1 Organizational	Complete	5.00	5.00	100%	60%					
Domain 1	Project Implementation Speed	Complete	1.00	1.00	100%		30%	392,920	392,920		
	Patient Engagement Speed	Complete	1.00	1.00	100%						
	Domain 1 Subtotal			7.00	100%	60%	30%	392,920	392,920		
Domain 2	Domain 2 Pay for Reporting (P4R)	Complete	4.00	4.00	100%	40%	20%	261,947	261,947		
Domain 2	Domain 2 Pay for Performance (P4P)	N/A	N/A	N/A	N/A	0%	0%	-	-		
	Domain 2 Subtotal			4.00	100%	40%	20%	261,947	261,947		
	Total	Complete	11.00	11.00	100%	100%	50%	654,867	654,867		

Total Project 2.d.i AVs Awarded: 11 out of 11

Hide Reviewer Comments

Domain 1 Project Milestones - Project 2.d.i						
AV Driving	Project Requirement and Metric/Deliverable	Required Due Date	Committed Due Date	Milestone Status	Reviewer Status	AVs Awarded
	Module 1 - Major risks to implementation and mitigation strategies	Ongoing	N/A	In Process	Pass & Ongoing	N/A



_	Print					
	Enter Revie	ewer Commen	t			ı
	Module 2 - Project Implementation Speed	Ongoing	N/A	Completed	Pass & Ongoing	1.00
	Module 3 - Patient Engagement Speed	Ongoing	N/A	In Process	Pass & Ongoing	1
	Enter Reviewer Comment					
	Total					2.00

	Domain 1 Project Prescribed Milestones - Project 2.d.i						
AV Driving	Project Requirement and Metric/Deliverable	Required Due Date	Committed Due Date	Milestone Status	Reviewer Status	AVs Awarded	
•	1. Contract or partner with community-based organizations (CBOs) to engage target populations using PAM® and other patient activation techniques. The PPS must provide oversight and ensure that engagement is sufficient and appropriate.			In Process	Pass & Ongoing	N/A	
	Enter Reviewer Comment						
	2. Establish a PPS-wide training team, comprised of members with training in PAM® and expertise in patient activation and engagement.	3/31/2017	3/31/2017	Completed	Pass & Complete	0.125	
	Enter Revie	wer Commer	t				
	3. Identify UI, NU, and LU "hot spot" areas (e.g., emergency rooms). Contract or partner with CBOs to perform outreach within the identified "hot spot" areas.	3/31/2017	3/31/2017	Completed	Pass & Complete	0.125	
	Enter Reviewer Comment						



care provided to UI, NU, and LU persons.

Save & Return

Achievement Value (AV) Scorecard DY2, Q4 January 1, 2017 - March 31, 2017 (Payment Quarter) North Country Initiative - Samaritan - Project 2.d.i

Print 4. Survey the targeted population about healthcare needs in the PPS' 3/31/2017 3/31/2017 Pass & Complete 0.125 Completed region. Enter Reviewer Comment 5. Train providers located within "hot spots" on patient activation techniques, such as shared decision-making, measurements of health Pass & Ongoing In Process N/A literacy, and cultural competency. Enter Reviewer Comment 6. Obtain list of PCPs assigned to NU and LU enrollees from MCOs. Along with the member's MCO and assigned PCP, reconnect beneficiaries to 3/31/2017 | 3/31/2017 Pass & Complete Completed 0.125 his/her designated PCP (see outcome measurements in #10). Enter Reviewer Comment 7. Baseline each beneficiary cohort (per method developed by state) to appropriately identify cohorts using PAM® during the first year of the project and again, at set intervals. Baselines, as well as intervals towards In Process Pass & Ongoing N/A improvement, must be set for each cohort at the beginning of each performance period. Enter Reviewer Comment 8. Include beneficiaries in development team to promote preventive Pass & Complete 3/31/2017 | 3/31/2017 Completed 0.125 care. Enter Reviewer Comment 9. Measure PAM® components Pass & Ongoing N/A In Process Enter Reviewer Comment 10. Increase the volume of non-emergent (primary, behavioral, dental) In Process Pass & Ongoing N/A



	Print			North Count	ry Initiative - Samaritan -	Project 2.d.i		
	Enter Revie	wer Commen	t					
•	11. Contract or partner with CBOs to develop a group of community navigators who are trained in connectivity to healthcare coverage, community healthcare resources (including for primary and preventive services) and patient education.			In Process	Pass & Ongoing	N/A		
	Enter Reviewer Comment							
	12. Develop a process for Medicaid recipients and project participants to report complaints and receive customer service.	3/31/2017	3/31/2017	Completed	Pass & Complete	0.125		
	Enter Revie	wer Commen	t					
	13. Train community navigators in patient activation and education, including how to appropriately assist project beneficiaries using the PAM®.	3/31/2017	3/31/2017	Completed	Pass & Complete	0.125		
	Enter Reviewer Comment							
	14. Ensure direct hand-offs to navigators who are prominently placed at "hot spots," partnered CBOs, emergency departments, or community events, so as to facilitate education regarding health insurance coverage, age-appropriate primary and preventive healthcare services and			In Process	Pass & Ongoing	N/A		
	Enter Reviewer Comment							
	15. Inform and educate navigators about insurance options and healthcare resources available to UI, NU, and LU populations.			In Process	Pass & Ongoing	N/A		
	Enter Reviewer Comment							
	16. Ensure appropriate and timely access for navigators when attempting to establish primary and preventive services for a community member.			In Process	Pass & Ongoing	N/A		
	Enter Revie	wer Commen	t					

1.00



Save & Return

Achievement Value (AV) Scorecard DY2, Q4 January 1, 2017 - March 31, 2017 (Payment Quarter)

North Country Initiative - Samaritan - Project 2.d.i

Print			North Count	ry initiative - Samaritan - I	Project 2.a.i
17. Perform population health management by actively using EHRs and other IT platforms, including use of targeted patient registries, to track all patients engaged in the project.	3/31/2017	3/31/2017	Completed	Pass & Complete	0.125
Enter Reviewer Comment					

Total

	Domain 2 Pay for Performance and Pay for Reporting - Project 2.d.i (all Milestones are P4R in DY2)						
AV Driving	Measure	Reviewer Status	AVs Awarded				
	C&G CAHPS by PPS for uninsured- Getting timely appointments, care, and information	Pass & Ongoing	0.25				
	Enter Reviewer Comment						
	C&G CAHPS by PPS for uninsured- Patients' rating of the provider (or doctor)	Pass & Ongoing	0.25				
	Enter Reviewer Comment						
	C&G CAHPS by PPS for uninsured- How well providers (or doctors) communicate with patients	Pass & Ongoing	0.25				
	Enter Reviewer Comment						
	C&G CAHPS by PPS for uninsured- Helpful, courteous, and respectful office staff	Pass & Ongoing	0.25				
	Enter Reviewer Comment						
	ED use by uninsured	Pass & Ongoing	1				
	Enter Reviewer Comment						



New York State Department of Health Delivery System Reform Incentive Payment (DSRIP) Program

Save & Return

Achievement Value (AV) Scorecard DY2, Q4 January 1, 2017 - March 31, 2017 (Payment Quarter)

North Country Initiative - Samaritan - Project 2.d.i

Print

	PAM Level	Pass & Ongoing	1		
	Enter Reviewer Comment				
	Use of primary and preventive care services Percent of attributed Medicaid members with no claims history for primary care and preventive services in measurement year compared to same in baseline year	Pass & Ongoing	1		
	Enter Reviewer Comment				
Total					



Print

Achievement Value (AV) Scorecard DY2, Q4 January 1, 2017 - March 31, 2017 (Payment Quarter)

North Country Initiative - Samaritan - Project 3.a.i

	Project Snapshot								
Project Domain Clinical Improvement Projects (Domain 3)									
Project ID 3.a.i									
Project Title	Integration of primary care and behavioral health services								

Payment Snapshot	
DY2 Q4 Payment Available	\$ 874,338
DY2 Q4 Payment Earned	\$ 643,743

	3.a.i Scoresheet										
Domain	Component	Review Status	AVs Available	Net AVs Awarded	Percentage AV	Domain Funding % (DY2)	Domain Funding % (DY2, Q4)	Payment Available (\$)	Net Payment Earned (\$)		
	Domain 1 Organizational	Complete	5.00	5.00	100%	60%					
Domain 1	Project Implementation Speed	Complete	1.00	1.00	100%		30%	403,540	403,540		
	Patient Engagement Speed	Complete	1.00	1.00	100%						
	Domain 1 Subtotal		7.00	7.00	100%	60%	30%	403,540	403,540		
Domain 3	Domain 3 Pay for Reporting (P4R)	Complete	2.00	2.00	100%	9.9%	4.9%	67,257	67,257		
Domain 5	Domain 3 Pay for Performance	Complete	7.00	3.00	43%	30.1%	30.1%	403,540	172,945.93		
	Domain 3 Subtotal			5.00	56%	40%	35%	470,797	240,203		
	Total Complete			12.00	75%	100%	65%	874,338	643,743		

Total Project 3.a.i AVs Awarded: 12 out of 16

Hide Reviewer Comments

	Domain 1 Project Milestones - Project 3.a.i										
AV Driving	Project Requirement and Metric/Deliverable	Required Due Date	Committed Due Date	Milestone Status	Reviewer Status	AVs Awarded					
	Module 1 - Major risks to implementation and mitigation strategies	Ongoing	N/A	In Process	Pass & Ongoing	N/A					



Print			north count	y miliative - Samantan -	rroject 3.u.i				
Enter Reviewer Comment									
Module 2 - Project Implementation Speed	Ongoing	N/A	In Process	Pass & Ongoing	1.00				
Enter Revie	ewer Commen	t							
Module 3 - Patient Engagement Speed	Ongoing	N/A	In Process	Pass & Ongoing	1				
Enter Reviewer Comment									
Total					1				


	Domain 1 Project Prescribed Milestones - Project 3.a.i Models 1, 2 and 3									
	✓ 3.a.i Model 1 ✓ 3.a.i Model 2 ✓ 3.a.i Model 3									
Model	AV Driving	Project Requirement and Metric/Deliverable	Required Due Date	Committed Due Date	Milestone Status	Reviewer Status	AVs Awarded			
	•	1. Co-locate behavioral health services at primary care practice sites. All participating primary care practices must meet 2014 NCQA level 3 PCMH or Advance Primary Care Model standards by DY 3.			In Process	Pass & Ongoing	N/A			
		Enter Reviewer Comment								
		2. Develop collaborative evidence-based standards of care including medication management and care engagement process.	3/31/2017	3/31/2017	Completed	Pass & Complete	0.125			
3.a.i Model 1		Ent	ter Reviewer	Comment						



	Print				North Count	ry Initiative - Samaritan -	Project 3.a.i			
	•	3. Conduct preventive care screenings, including behavioral health screenings (PHQ-2 or 9 for those screening positive, SBIRT) implemented for all patients to identify unmet needs.			In Process	Pass & Ongoing	N/A			
		En	ter Reviewer	Comment						
		4. Use EHRs or other technical platforms to track all patients engaged in this project.	3/31/2017	3/31/2017	Completed	Pass & Complete	0.125			
		En	ter Reviewer	Comment						
	•	5. Co-locate primary care services at behavioral health sites.			In Process	Pass & Ongoing	N/A			
		Enter Reviewer Comment								
		6. Develop collaborative evidence-based standards of care including medication management and care engagement process.	3/31/2017	3/31/2017	Completed	Pass & Complete	0.125			
		Enter Reviewer Comment								
3.a.i Model 2	•	7. Conduct preventive care screenings, including behavioral health screenings (PHQ-2 or 9 for those screening positive, SBIRT) implemented for all patients to identify unmet needs.			In Process	Pass & Ongoing	N/A			
		En	ter Reviewer	Comment						
		8. Use EHRs or other technical platforms to track all patients engaged in this project.	3/31/2017	3/31/2017	Completed	Pass & Complete	0.125			
		En	ter Reviewer	Comment						
		9. Implement IMPACT Model at Primary Care Sites.			In Process	Pass & Ongoing	N/A			



	Print					y milialive - Samantan -			
		Enter Reviewer Comment							
	•	10. Utilize IMPACT Model collaborative care standards, including developing coordinated evidence-based care standards and policies and procedures for care engagement.	3/31/2017	3/31/2017	Completed	Pass & Complete	0.125		
		En	ter Reviewer	Comment					
		11. Employ a trained Depression Care Manager meeting requirements of the IMPACT model.	3/31/2017	3/31/2017	Completed	Pass & Complete	0.125		
		En	ter Reviewer	Comment					
3.a.i Model 3		12. Designate a Psychiatrist meeting requirements of the IMPACT Model.	3/31/2017	3/31/2017	Completed	Pass & Complete	0.125		
		Enter Reviewer Comment							
		13. Measure outcomes as required in the IMPACT Model.			In Process	Pass & Ongoing	N/A		
		Enter Reviewer Comment							
		14. Provide "stepped care" as required by the IMPACT Model.			In Process	Pass & Ongoing	N/A		
		En	Enter Reviewer Comment						
		15. Use EHRs or other technical platforms to track all patients engaged in this project.	3/31/2017	3/31/2017	Completed	Pass & Complete	0.125		
		En	ter Reviewer	Comment					
		Total					1		





Achievement Value (AV) Scorecard DY2, Q4 January 1, 2017 - March 31, 2017 (Payment Quarter)

North Country Initiative - Samaritan - Project 3.a.i

Print AVs AV Driving Measure **Reviewer Status** Awarded Adherence to Antipsychotic Medications for People with Schizophrenia Pass & Ongoing 1 P4P Measure DY2Q4 Antidepressant Medication Management - Effective Acute Phase Treatment Fail 0 P4P Measure DY2Q4 Antidepressant Medication Management - Effective Continuation Phase Treatment Fail 0 P4P Measure DY2Q4 Cardiovascular Monitoring for People with Cardiovascular Disease and Schizophrenia N/A N/A P4P Measure DY2Q4 Diabetes Monitoring for People with Diabetes and Schizophrenia Pass & Ongoing 1 P4P Measure DY2Q4 Diabetes Screening for People with Schizophrenia or Bipolar Disease who are Using Antipsychotic Medication Pass & Ongoing 1 P4P Measure DY2Q4 Follow-up after hospitalization for Mental Illness - within 30 days Fail 0 P4P Measure DY2Q4



Achievement Value (AV) Scorecard DY2, Q4 January 1, 2017 - March 31, 2017 (Payment Quarter)

North Country Initiative - Samaritan - Project 3.a.i

Print

	Follow-up after hospitalization for Mental Illness - within 7 days	Fail	0					
	P4P Measure DY2Q4							
	Follow-up care for Children Prescribed ADHD Medications - Continuation Phase	Pass & Ongoing	0.5					
	P4R Measure DY2Q4							
	Follow-up care for Children Prescribed ADHD Medications - Initiation Phase	Pass & Ongoing	0.5					
	P4R Measure DY2Q4							
	Engagement of Alcohol and Other Drug Dependence Treatment (initiation and 2 visits within 44 days)	Fail	0					
	P4P Measure DY2Q4							
	Initiation of Alcohol and Other Drug Dependence Treatment (1 visit within 14 days)	Fail	0					
	P4P Measure DY2Q4							
	Potentially Preventable Emergency Department Visits (for persons with BH diagnosis) ±	Fail	0					
	P4P Measure DY2Q4							
	Screening for Clinical Depression and follow-up	Pass & Ongoing	1					
	P4R Measure DY2Q4							
Total !								



Print

Achievement Value (AV) Scorecard DY2, Q4 January 1, 2017 - March 31, 2017 (Payment Quarter)

North Country Initiative - Samaritan - Project 3.b.i

Project Snapshot								
Project Domain Clinical Improvement Projects (Domain 3)								
Project ID	3.b.i							
Project Title	Evidence-based strategies for disease management in high risk/affected populations. (adult only)							

Payment Snapshot	
DY2 Q4 Payment Available	\$ 644,735
DY2 Q4 Payment Earned	\$ 347,165

	3.b.i Scoresheet										
Domain	Component	Review Status	AVs Available	Net AVs Awarded	Percentage AV	Domain Funding % (DY2)	Domain Funding % (DY2, Q4)	Payment Available (\$)	Net Payment Earned (\$)		
	Domain 1 Organizational	Complete	5.00	5.00	100%	60%					
Domain 1	Project Implementation Speed Patient Engagement Speed	Complete	1.00	1.00	100%		30%	297,570	297,570		
		Complete	1.00	1.00	100%						
	Domain 1 Subtotal		7.00	7.00	100%	60%	30%	297,570	297,570		
Domain 3	Domain 3 Pay for Reporting (P4R)	Complete	6.00	6.00	100%	9.9%	4.9%	49,595	49,595		
Domain 5	Domain 3 Pay for Performance (P4P)		1.00	0.00	0%	30.1%	30.1%	297,570	-		
Domain 3 Subtotal			7.00	6.00	86%	40%	35%	347,165	49,595		
Total Complete			14.00	13.00	93%	100%	65%	644,735	347,165		

Total Project 3.b.i AVs Awarded: 13 out of 14

Hide Reviewer Comments

I		Domain 1 Project Milestones - Project 3.b.i							
	AV Driving Project Requirement and Metric/Deliverable		Required Due Date	Committed Due Date	Milestone Status	Reviewer Status	AVs Awarded		
		Module 1 - Major risks to implementation and mitigation strategies	Ongoing	N/A	In Process	Pass & Ongoing	N/A		



Print Print										
Enter Reviewer Comment										
Module 2 - Project Implementation Speed	Ongoing	N/A	In Process	Pass & Ongoing	1.00					
Enter Reviewer Comment										
Module 3 - Patient Engagement Speed	Ongoing	N/A	In Process	Pass & Ongoing	1					
Enter Revie	ewer Commen	t								
Total										

	Domain 1 Project Prescribed N	lilestones - P	roject 3.b.i			
AV Driving	Project Requirement and Metric/Deliverable	Required Due Date	Committed Due Date	Milestone Status	Reviewer Status	AVs Awarded
	Implement program to improve management of cardiovascular disease using evidence-based strategies in the ambulatory and community care setting.			In Process	Pass & Ongoing	N/A
	Enter Revie	wer Commen	nt			
•	2. Ensure that all PPS safety net providers are actively connected to EHR systems with local health information exchange/RHIO/SHIN-NY and share health information among clinical partners, including direct exchange (secure messaging), alerts and patient record look up, by the end of DY 3.			In Process	Pass & Ongoing	N/A
	Enter Revie	wer Commen	nt			
	3. Ensure that EHR systems used by participating safety net providers meet Meaningful Use and PCMH Level 3 standards and/or APCM by the end of Demonstration Year 3.			In Process	Pass & Ongoing	N/A
	Enter Revie	wer Commen	nt			



	Print			North Count	ry Initiative - Samaritan -	Project 3.b.i			
	4. Use EHRs or other technical platforms to track all patients engaged in this project.	3/31/2017	3/31/2017	Completed	Pass & Complete	0.10			
	Enter Revie	wer Commen	t						
	5. Use the EHR to prompt providers to complete the 5 A's of tobacco control (Ask, Assess, Advise, Assist, and Arrange).			In Process	Pass & Ongoing	N/A			
	Enter Revie	ewer Commen	rt						
	6. Adopt and follow standardized treatment protocols for hypertension and elevated cholesterol.	3/31/2017	3/31/2017	Completed	Pass & Complete	0.10			
	Enter Revie	ewer Commen	rt						
•	7. Develop care coordination teams including use of nursing staff, pharmacists, dieticians and community health workers to address lifestyle changes, medication adherence, health literacy issues, and patient self-efficacy and confidence in self-management.	3/31/2017	3/31/2017	Completed	Pass & Complete	0.10			
	Enter Reviewer Comment								
	8. Provide opportunities for follow-up blood pressure checks without a copayment or advanced appointment.			In Process	Pass & Ongoing	N/A			
	Enter Reviewer Comment								
	9. Ensure that all staff involved in measuring and recording blood pressure are using correct measurement techniques and equipment.	3/31/2017	3/31/2017	Completed	Pass & Complete	0.10			
	Enter Revie	ewer Commen	t						
	10. Identify patients who have repeated elevated blood pressure readings in the medical record but do not have a diagnosis of hypertension and schedule them for a hypertension visit.			In Process	Pass & Ongoing	N/A			
	Enter Revie	ewer Commen	t						



Print			North Counti	ry Initiative - Samaritan -	Project 3.b.i				
11. 'Prescribe once-daily regimens or fixed-dose combination pills when appropriate.	3/31/2017	3/31/2017	Completed	Pass & Complete	0.10				
Enter Reviewer Comment									
12. Document patient driven self-management goals in the medical record and review with patients at each visit.			In Process	Pass & Ongoing	N/A				
Enter Revie	wer Commen	t							
13. Follow up with referrals to community based programs to document participation and behavioral and health status changes.			In Process	Pass & Ongoing	N/A				
Enter Reviewer Comment									
14. Develop and implement protocols for home blood pressure monitoring with follow up support.	3/31/2017	3/31/2017	Completed	Pass & Complete	0.10				
Enter Revie	ewer Commen	t							
15. Generate lists of patients with hypertension who have not had a recent visit and schedule a follow up visit.	3/31/2017	3/31/2017	Completed	Pass & Complete	0.10				
Enter Revie	wer Commen	nt							
16. Facilitate referrals to NYS Smoker's Quitline.	3/31/2017	3/31/2017	Completed	Pass & Complete	0.10				
Enter Reviewer Comment									
17. Perform additional actions including "hot spotting" strategies in high risk neighborhoods, linkages to Health Homes for the highest risk			In Process	Pass & Ongoing	N/A				
Enter Revie	wer Commen	nt							
18. Adopt strategies from the Million Hearts Campaign.	3/31/2017	3/31/2017	Completed	Pass & Complete	0.10				



<u> </u>	Print							
	Enter Reviewer Comment							
	19. Form agreements with the Medicaid Managed Care organizations			In Dunance	Dace & Ongoing	N1/A		
	serving the affected population to coordinate services under this project.			In Process	Pass & Ongoing	N/A		
	Enter Revie							
	20. Engage a majority (at least 80%) of primary care providers in this	3/31/2017	3/31/2017	Completed	Pass & Complete	0.10		
	project.	3/31/2017	3/31/2017	Completed	rass & complete	0.10		
	Enter Reviewer Comment							
	Total					1.00		

	Domain 3 Pay for Performance and Pay for Reporting								
AV Driving	Measure	Reviewer Status	AVs Awarded						
	Aspirin Use	Pass & Ongoing	0.5						
	P4R Measure D2Q4								
	Discussion of Risks and Benefits of Aspirin Use	Pass & Ongoing	0.5						
	P4R Measure D2Q4								
	Controlling High Blood Pressure	Pass & Ongoing	1						
	P4R Measure D2Q4								
	Flu Shots for Adults Ages 18 – 64	Pass & Ongoing	1						
	P4R Measure D2Q4		_						



Achievement Value (AV) Scorecard DY2, Q4 January 1, 2017 - March 31, 2017 (Payment Quarter) North Country Initiative - Samaritan - Project 3.b.i

Print Health Literacy (QHL13, 14, and 16) Pass & Ongoing 1 P4R Measure D2Q4 Medical Assistance with Smoking and Tobacco Use Cessation - Advised to Quit Pass & Ongoing 0.3333333 P4R Measure D2Q4 Medical Assistance with Smoking and Tobacco Use Cessation - Discussed Cessation Medication Pass & Ongoing 0.3333333 P4R Measure D2Q4 Medical Assistance with Smoking and Tobacco Use Cessation - Discussed Cessation Strategies Pass & Ongoing 0.3333333 P4R Measure D2Q4 Prevention Quality Indicator #8 (Heart Failure) ± Pass & Ongoing 1 P4R Measure D2Q4 Prevention Quality Indicator # 7 (HTN) ± Fail 0 P4P Measure DY2Q4 Total 6.00



Print

Achievement Value (AV) Scorecard DY2, Q4 January 1, 2017 - March 31, 2017 (Payment Quarter)

North Country Initiative - Samaritan - Project 3.c.i

Project Snapshot							
Project Domain	Clinical Improvement Projects (Domain 3)						
Project ID	3.c.i						
Project Title	Evidence-based strategies for disease management in high risk/affected populations. (adult only)						

Payment Snapshot	
DY2 Q4 Payment Available	\$ 649,607
DY2 Q4 Payment Earned	\$ 349,789

		3.c.i Scores	neet								
Domain	Component	Review Status	AVs Available	Net AVs Awarded	Percentage AV	Domain Funding % (DY2)	Domain Funding % (DY2, Q4)	Payment Available (\$)	Net Payment Earned (\$)		
	Domain 1 Organizational	Complete	5.00	5.00	100%	60%	60%				
Domain 1	Project Implementation Speed	Complete	1.00	1.00	100%			60% 30%	299,819	299,819	
	Patient Engagement Speed	Complete	1.00	1.00	100%						
	Domain 1 Subtotal		7.00	7.00	100%	60%	30%	299,819	299,819		
Domain 3	Domain 3 Pay for Reporting (P4R)	Complete	5.00	5.00	100%	9.9%	4.9%	49,970	49,970		
Domain 5	Domain 3 Pay for Performance (P4P)	Complete	1.00	0.00	0%	30.1%	30.1%	299,819	-		
	Domain 2 Subtotal		6.00	5.00	83%	40%	35%	349,789	49,970		
	Total	Complete	13.00	12.00	92%	100%	65%	649,607	349,789		

Total Project 3.c.i AVs Awarded: 12 out of 13

Hide Reviewer Comments

	Domain 1 Project Milestones - Project 3.c.i							
AV Driving	Project Requirement and Metric/Deliverable	Required Due Date	Committed Due Date	Milestone Status	Reviewer Status	AVs Awarded		
	Module 1 - Major risks to implementation and mitigation strategies	Ongoing	N/A	In Process	Pass & Ongoing	N/A		



Drint

 Print								
Enter Reviewer Comment								
Module 2 - Project Implementation Speed	Ongoing	N/A	In Process	Pass & Ongoing	1.00			
Enter Reviewer Comment								
Module 3 - Patient Engagement Speed	Ongoing	N/A	In Process	Pass & Ongoing	1			
Enter Reviewer Comment								
Total					2.00			

	Domain 1 Project Prescribed Milestones - Project 3.c.i						
AV Driving	Project Requirement and Metric/Deliverable	Committed Due Date	Milestone Status	Reviewer Status	AVs Awarded		
	1. Implement evidence-based best practices for disease management, specific to diabetes, in community and ambulatory care settings.			Pass & Ongoing	N/A		
	Enter Reviewer Comment						
	2. Engage at least 80% of primary care providers within the PPS in the implementation of disease management evidence-based best practices.	3/31/2017	Completed	Pass & Complete	0.25		
	Enter Reviewer Comment						
	3. Develop care coordination teams (including diabetes educators, nursing staff, behavioral health providers, pharmacy, community health workers, and Health Home care managers) to improve health literacy, patient self-efficacy, and patient self-management.	3/31/2017	Completed	Pass & Complete	0.25		
	Enter Reviewer Comment						
	4. Develop "hot spotting" strategies, in concert with Health Homes, to implement programs such as the Stanford Model for chronic diseases in high risk neighborhoods.	3/31/2017	Completed	Pass & Complete	0.25		



Print

Enter Reviewer Comment					
5. Ensure coordination with the Medicaid Managed Care organizations serving the target population.			Pass & Ongoing	N/A	
Enter Reviewer Comment					
6. Use EHRs or other technical platforms to track all patients engaged in this project.	3/31/2017	Completed	Pass & Complete	0.25	
Enter Reviewer Comment					
7. Meet Meaningful Use and PCMH Level 3 standards and/or APCM by the end of Demonstration Year 3 for EHR systems used by participating safety net providers.			Pass & Ongoing	N/A	
Enter Reviewer Comment					
Total					

	Domain 3 Pay for Performance and Pay for Reporting					
AV Driving	Measure	Reviewer Status	AVs Awarded			
	Comprehensive Diabetes Care: Hemoglobin A1c (HbA1c) Poor Control (>9.0%) ±	Pass & Ongoing	1			
	P4R Measure in DY2Q4					
	Comprehensive Diabetes screening – All Four Tests (HbA1c, lipid profile, dilated eye exam, nephropathy monitor)	Pass & Ongoing	1			
	P4R Measure in DY2Q4					
	Flu Shots for Adults Ages 18 – 64	Pass & Ongoing	1			
	P4R Measure in DY2Q4					



Save & Return Print

Time						
Health Literacy (QHL13, 14, and 16)	Pass & Ongoing	1				
P4R Measure in DY2Q4						
Medical Assistance with Smoking and Tobacco Use Cessation - Advised to Quit	Pass & Ongoing	0.3333333				
P4R Measure in DY2Q4						
Medical Assistance with Smoking and Tobacco Use Cessation - Discussed Cessation Medication	Pass & Ongoing	0.3333333				
P4R Measure in DY2Q4						
Medical Assistance with Smoking and Tobacco Use Cessation - Discussed Cessation Strategies	Pass & Ongoing	0.3333333				
P4R Measure in DY2Q4						
Prevention Quality Indicator # 1 (DM Short term complication) ±	Fail	0				
P4P Measure in DY2Q4						
Total						



Print

Achievement Value (AV) Scorecard DY2, Q4 January 1, 2017 - March 31, 2017 (Payment Quarter)

North Country Initiative - Samaritan - Project 3.c.ii

	Project Snapshot						
Project Domain	Clinical Improvement Projects (Domain 3)						
Project ID	3.c.ii						
	Implementation of evidence-based strategies in						
Project Title	the community to address chronic disease-primary						
	and secondary prevention strategies (adult only).						

Payment Snapshot	
DY2 Q4 Payment Available	\$ 644,174
DY2 Q4 Payment Earned	\$ 346,863

	3.c.ii Scoresheet																			
Domain	Component	Review Status	AVs Available	Net AVs Awarded	Percentage AV	Domain Funding % (DY2)	Domain Funding % (DY2, Q4)	Payment Available (\$)	Net Payment Earned (\$)											
	Domain 1 Organizational	Complete	5.00	5.00	100%	60%														
Domain 1	Project Implementation Speed	Complete	0.00	0.00	0%		30%	297,311	297,311											
	Patient Engagement Speed	Complete	1.00	1.00	100%															
	Domain 1 Subtotal		6.00	6.00	100%	60%	30%	297,311	297,311											
Domain 3	Domain 3 Pay for Reporting (P4R)	Complete	5.00	5.00	100%	9.9%	4.9%	49,552	49,552											
Domain 5	Domain 3 Pay for Performance (P4P)	Complete	1.00	0.00	0%	30.1%	30.1%	297,311	-											
Domain 3 Subtotal			6.00	5.00	83%	40%	35%	346,863	49,552											
Total Complete		Complete	12.00	11.00	92%	100%	65%	644,174	346,863											

Total Project 3.c.ii AVs Awarded: 11 out of 12

Hide Reviewer Comments

Domain 1 Project Milestones - Project 3.c.ii							
AV Driving	Project Requirement and Metric/Deliverable	Required Due Date	Committed Due Date	Milestone Status	Reviewer Status	AVs Awarded	
	Module 1 - Major risks to implementation and mitigation strategies	Ongoing	N/A	In Process	Pass & Ongoing	N/A	



 Print						
Enter Reviewer Comment						
Module 2 - Project Implementation Speed	9/30/2016	9/30/2017	Completed	Pass & Ongoing	N/A	
Enter Reviewer Comment						
Module 3 - Patient Engagement Speed	Ongoing	N/A	In Process	Pass & Ongoing	1	
Enter Reviewer Comment						
Total	Total					

	Domain 1 Project Prescribed Milestones - Project 3.c.ii						
AV Driving	Project Requirement and Metric/Deliverable	Required Due Date	Committed Due Date	Milestone Status	Reviewer Status	AVs Awarded	
	Implement Center for Disease Control (CDC)-recognized National Diabetes Prevention Programs (NDPP) and/or create partnerships with community sites to refer patients to CDC-recognized programs.	9/30/2016	9/30/2016	Completed	N/A	N/A	
	Enter Revie	wer Commen	t				
	2. Use EHRs or other technical platforms to track all patients engaged in this project.	9/30/2016	9/30/2016	Completed	N/A	N/A	
	Enter Reviewer Comment						
	3. Identify high-risk patients (including those at risk for onset of diabetes or with pre-diabetes) and establish referral process to institutional or community NDPP delivery sites.	9/30/2016	9/30/2016	Completed	N/A	N/A	
	Enter Reviewer Comment						
	4. Ensure collaboration with PCPs and program sites to monitor progress and provide ongoing recommendations.	9/30/2016	9/30/2016	Completed	N/A	N/A	



Print			North Counti	ry Initiative - Samaritan - I	Project 3.c.ii	
Enter Reviewer Comment						
5. Establish lifestyle modification programs including diet, tobacco use, and exercise and medication compliance.	9/30/2016	9/30/2016	Completed	N/A	N/A	
Enter Reviewer Comment						
6. Ensure coordination with Medicaid Managed Care organizations and Health Homes for eligible/involved patients. providers.	9/30/2016	9/30/2016	Completed	N/A	N/A	
Enter Reviewer Comment						
Total					0.00	

	Domain 3 Pay for Performance and Pay for Reporting						
AV Driving	Measure	Reviewer Status	AVs Awarded				
	Comprehensive Diabetes Care: Hemoglobin A1c (HbA1c) Poor Control (>9.0%) ±	Pass & Ongoing	1				
	P4R Measure in DY2Q4						
	Comprehensive Diabetes screening – All Four Tests (HbA1c, lipid profile, dilated eye exam, nephropathy monitor)	Pass & Ongoing	1				
	P4R Measure in DY2Q4						
	Flu Shots for Adults Ages 18 – 64	Pass & Ongoing	1				
	P4R Measure in DY2Q4						
	Health Literacy (QHL13, 14, and 16)	Pass & Ongoing	1				
	P4R Measure in DY2Q4						



Print

Medical Assistance with Smoking and Tobacco Use Cessation - Advised to Quit	Pass & Ongoing	0.3333333		
P4R Measure in DY2Q4				
Medical Assistance with Smoking and Tobacco Use Cessation - Discussed Cessation Medication	Pass & Ongoing	0.3333333		
P4R Measure in DY2Q4				
Medical Assistance with Smoking and Tobacco Use Cessation - Discussed Cessation Strategies	Pass & Ongoing	0.3333333		
P4R Measure in DY2Q4				
Prevention Quality Indicator # 1 (DM Short term complication) ±	Fail	0		
P4P Measure in DY2Q4				
Total				



Print

Achievement Value (AV) Scorecard DY2, Q4 January 1, 2017 - March 31, 2017 (Payment Quarter)

North Country Initiative - Samaritan - Project 4.a.iii

	Project Snapshot						
Project Domain	Domain 4: Population-wide Projects: New York's						
Project ID	4.a.iii						
Project Title	Strengthen Mental Health and Substance Abuse Infrastructure Across Systems						


Payment Snapshot	
DY2 Q4 Payment Available	\$ 381,168
DY2 Q4 Payment Earned	\$ 381,168

	4.a.iii Scoresheet										
Domain	Component	Review Status	AVs Available	Net AVs Awarded	Percentage AV	Domain Funding % (DY2)	Domain Funding % (DY2, Q4)	Payment Available (\$)	Net Payment Earned (\$)		
	Domain 1 Organizational	Complete	5.00	5.00	100%	60%					
Domain 1	Project Implementation Speed	N/A	0.00	0.00	0%		30%	228,701	228,701		
	Patient Engagement Speed	N/A	0.00	0.00	0%						
	Domain 1 Subtotal		5.00	5.00	100%	60%	30%	228,701	228,701		
Domain 4	Domain 4 Pay for Reporting (P4R)	Complete	11.00	11.00	100%	40%	20%	152,467	152,467		
Domain 4	Domain 4 Pay for Performance (P4P)	N/A	N/A	N/A	N/A	0%	0%	-	-		
Domain 4 Subtotal			11.00	11.00	100%	40%	20%	152,467	152,467		
	Total	Complete	16.00	16.00	100%	100%	50%	381,168	381,168		

Total Project 4.a.iii AVs Awarded: 16 out of 16

Hide Reviewer Comments

	Domain 4 Pay for Performance and Pay for Reporting - Project 4.a.iii (all Milestones are P4R in DY2)					
AV Driving	Measure	Reviewer Status	AVs Awarded			
	Age-adjusted preventable hospitalizations rate per 10,000 - Aged 18+ years – Ratio of Hispanics to White non-Hispanics	Pass & Ongoing	1			





Print

 Print		
Enter Reviewer Comment		
Age-adjusted suicide death rate per 100,000	Pass & Ongoing	1
Enter Reviewer Comment		
Percentage of adults with health insurance - Aged 18- 64 years	Pass & Ongoing	1
Enter Reviewer Comment		
Percentage of premature death (before age 65 years)	Pass & Ongoing	1
Enter Reviewer Comment		
Percentage of premature death (before age 65 years) – Ratio of Black non-Hispanics to White non-Hispanics	Pass & Ongoing	1
Enter Reviewer Comment		
Percentage of premature death (before age 65 years) – Ratio of Hispanics to White non-Hispanics	Pass & Ongoing	1
Enter Reviewer Comment		
Age-adjusted percentage of adult binge drinking during the past month	Pass & Ongoing	1
Enter Reviewer Comment		
Age-adjusted percentage of adults who have a regular health care provider - Aged 18+ years	Pass & Ongoing	1
Enter Reviewer Comment		



New York State Department of Health Delivery System Reform Incentive Payment (DSRIP) Program

Save & Return

Achievement Value (AV) Scorecard DY2, Q4 January 1, 2017 - March 31, 2017 (Payment Quarter)

North Country Initiative - Samaritan - Project 4.a.iii

Print

Age-adjusted percentage of adults with poor mental health for 14 or more days in the last month	Pass & Ongoing	1
Enter Reviewer Comment		
Age-adjusted preventable hospitalizations rate per 10,000 - Aged 18+ years	Pass & Ongoing	1
Enter Reviewer Comment		
Age-adjusted preventable hospitalizations rate per 10,000 - Aged 18+ years – Ratio of Black non-Hispanics to White non-Hispanics	Pass & Ongoing	1
Enter Reviewer Comment		
Total		11.00



Print

Achievement Value (AV) Scorecard DY2, Q4 January 1, 2017 - March 31, 2017 (Payment Quarter)

North Country Initiative - Samaritan - Project 4.b.ii

	Project Snapshot					
Project Domain	Domain 4: Population-wide Projects: New York's					
Project ID	4.b.ii					
	Increase Access to High Quality Chronic Disease					
Project Title	Preventive Care and Management in Both Clinical					
	and Community Settings					


Payment Snapshot	
DY2 Q4 Payment Available	\$ 323,993
DY2 Q4 Payment Earned	\$ 323,993

	4.b.ii Scoresheet										
Domain	Component	Review Status	AVs Available	Net AVs Awarded	Percentage AV	Domain Funding % (DY2)	Domain Funding % (DY2, Q4)	Payment Available (\$)	Net Payment Earned (\$)		
	Domain 1 Organizational	Complete	5.00	5.00	100%	60%					
Domain 1	Project Implementation Speed	N/A	0.00	0.00	0%		30%	194,396	194,396		
	Patient Engagement Speed	N/A	0.00	0.00	0%						
	Domain 1 Subtotal		5.00	5.00	100%	60%	30%	194,396	194,396		
Domain 4	Domain 4 Pay for Reporting (P4R)	Complete	16.00	16.00	100%	40%	20%	129,597	129,597.12		
Domain 4	Domain 4 Pay for Performance (P4P)	N/A	N/A	N/A	N/A	0%	0%	-	-		
Domain 4 Subtotal			16.00	16.00	100%	40%	20%	129,597	129,597		
	Total	Complete	21.00	21.00	100%	100%	50%	323,993	323,993		

Total Project 4.b.ii AVs Awarded: 21 out of 21

Hide Reviewer Comments

	Domain 4 Pay for Performance and Pay for Reporting				
AV Driving	AV Driving Measure Reviewer Status A				
	Age-adjusted preventable hospitalizations rate per 10,000 - Aged 18+ years – Ratio of Hispanics to White non-Hispanics	Pass & Ongoing	1		





Save & Return
Print

Enter Reviewer Comment		
Asthma emergency department visit rate per 10,000	Pass & Ongoing	1
Enter Reviewer Comment		
Asthma emergency department visit rate per 10,000 - Aged 0-4 years	Pass & Ongoing	1
Enter Reviewer Comment		
Percentage of adults who are obese	Pass & Ongoing	1
Enter Reviewer Comment		
Percentage of adults who receive a colorectal cancer screening based on the most recent guidelines - Aged 50-75 years	Pass & Ongoing	1
Enter Reviewer Comment		
Percentage of adults with health insurance - Aged 18- 64 years	Pass & Ongoing	1
Enter Reviewer Comment		
Percentage of children and adolescents who are obese	Pass & Ongoing	1
Enter Reviewer Comment		
Percentage of premature death (before age 65 years)	Pass & Ongoing	1
Enter Reviewer Comment		



Achievement Value (AV) Scorecard DY2, Q4 January 1, 2017 - March 31, 2017 (Payment Quarter)

North Country Initiative - Samaritan - Project 4.b.ii

Print

	<u> </u>		
	Percentage of premature death (before age 65 years) – Ratio of Black non-Hispanics to White non-Hispanics	Pass & Ongoing	1
	Enter Reviewer Comment		
•	Percentage of premature death (before age 65 years) – Ratio of Hispanics to White non-Hispanics	Pass & Ongoing	1
	Enter Reviewer Comment		
	Age-adjusted heart attack hospitalization rate per 10,000	Pass & Ongoing	1
	Enter Reviewer Comment		
	Rate of hospitalizations for short-term complications of diabetes per 10,000 – Aged 18+ years	Pass & Ongoing	1
	Enter Reviewer Comment		
	Rate of hospitalizations for short-term complications of diabetes per 10,000 - Aged 6- 17 years	Pass & Ongoing	1
	Enter Reviewer Comment		
	Age-adjusted percentage of adults who have a regular health care provider - Aged 18+ years	Pass & Ongoing	1
	Enter Reviewer Comment		
	Age-adjusted preventable hospitalizations rate per 10,000 - Aged 18+ years	Pass & Ongoing	1
	Enter Reviewer Comment		
	Age-adjusted preventable hospitalizations rate per 10,000 - Aged 18+ years – Ratio of Black non-Hispanics to White non-Hispanics	Pass & Ongoing	1



New York State Department of Health Delivery System Reform Incentive Payment (DSRIP) Program

Save & Return

Achievement Value (AV) Scorecard DY2, Q4 January 1, 2017 - March 31, 2017 (Payment Quarter)

North Country Initiative - Samaritan - Project 4.b.ii

Print

Enter Reviewer Comment

Total 16.00