

Achievement Value (AV) Scorecard North Country Initiative - Samaritan

	General Instructions	
Step	Image	
1. Enable Content	Click "Enable Content" at the top of the screen to enable macros.	SECURITY WARNING Macros have been disabled. Enable Content
2. Review AV Scorecard Overview	The AV scorecard Overview is a summary of the report	Click to Access AV Scorecard Overview

	Functionality	
Step	Description/Link	Image
1. Print	All tabs include a print button in the upper left hand corner. The AV Scorecard Overview tab also includes a "Print All" button which will print all relevany reports.	Print All
Scorecard Overview	Ine AV Scorecard Overview tab is the landing page from which detailed project reports can be viewed. From the AV Scorecard Overview" click the relevant project button to access the project tab. From the project tab click "Save and Return" to access the AV Scorecard Overview	Project lisk plaks on the purper das betwee to accrost each beneficial project report Demonstra-O-parasterial park Topichal AV Advantation project report AV A
3. Show or Hide reviewer comments	Scorecard Overview Each project tab includes a Show/Hide Reviewer Comments button on the left hand side of the screen. Click "Show Reviewer Comments" to show comments and "Hide Reviewer Comments" to hide comments.	Hide Reviewer Comments



Print Summary

Print All

Achievement Value (AV) Scorecard North Country Initiative - Samaritan

	PPS Information
Quarter	DY4, Q2 January 1, 2018 - March 31, 2018 (Payment Quarter)
PPS	North Country Initiative - Samaritan
PPS Number	45

Achievement Value (AV) Scorecard Summary									
Project Link (click on the purple link below to access		AV [Data		Payment Data				
each individual project report)	AVs Available	AVs Awarded	AV Adjustment	Net AVs Awarded	DY4, Q2 Payment Available	DY4, Q2 Payment Earned			
Domain I - Organizational (All Projects)	5.00	5.00	0.00	5.00		nds are embedded oject's payment			
2.a.i	27.67	22.00	0.00	22.00	\$ 1,202,282	\$ 562,459			
2.a.ii	28.67	23.00	0.00	23.00	\$ 816,479	\$ 381,970			
2.a.iv	28.67	23.00	0.00	23.00	\$ 1,240,750	\$ 580,455			
2.b.iv	28.67	23.00	0.00	23.00	\$ 911,265	\$ 426,313			
2.d.i	13.00	12.00	0.00	12.00	\$ 789,510	\$ 600,027			
3.a.i	15.00	9.50	0.00	9.50	\$ 810,849	\$ 364,882			
3.b.i	14.00	14.00	0.00	14.00	\$ 179,376	\$ 179,376			
3.c.i	12.00	12.00	0.00	12.00	\$ 180,731	\$ 180,731			
3.c.ii	12.00	12.00	0.00	12.00	\$ 179,219	\$ 179,219			
4.a.iii	16.00	16.00	0.00	16.00	\$ 459,537	\$ 459,537			



Print Summary
Print All

Achievement Value (AV) Scorecard North Country Initiative - Samaritan

4.b.ii	22.00	22.00	0.00	22.00	\$ 390,607	\$ 390,607
AV Adjustments (Column F)						
Total	217.67	188.50	0.00	188.50	\$ 7,160,604	\$ 4,305,577



Print

Achievement Value (AV) Scorecard DY4, Q2 January 1, 2018 - March 31, 2018 (Payment North Country Initiative - Samaritan - Domain 1 Organizational AVs

	Domain I Organizational Scoresheet									
Domain I Organizational	Review Status	AVs Available	AVs Awarded	Adjustments	Net AVs	AV				
Workforce Strategy	Complete	1.00	1.00	0.00	1.00	100%				
Section 01 - Budget	Complete	1.00	1.00	0.00	1.00	100%				
Section 02 - Governance	Complete	1.00	1.00	0.00	1.00	100%				
Section 03 - Financial Sustainability	Complete	1.00	1.00	0.00	1.00	100%				
Section 04 - Cultural Competency & Health Literacy	Complete	1.00	1.00	0.00	1.00	100%				
Section 05 - IT Systems and Processes	Complete	N/A	N/A	N/A	N/A	N/A				
Section 06 - Performance Reporting	Complete	N/A	N/A	N/A	N/A	N/A				
Section 07 - Practitioner Engagement	Complete	N/A	N/A	N/A	N/A	N/A				
Section 08 - Population Health Management	Complete	N/A	N/A	N/A	N/A	N/A				
Section 09 - Clinical Integration	Complete	N/A	N/A	N/A	N/A	N/A				
Section 10 - General Project Reporting	Complete	N/A	N/A	N/A	N/A	N/A				
Total	Complete	5.00	5.00	0.00	5.00	100%				

Net Organizational AVs Awarded: 5 out of 5

Hide Reviewer Comments

			Workforce S	Strategy			
Process Measure	AV Driving	Milestone	Required Due Date	Committed Due Date	Milestone Status	Reviewer Status	A۱
Workforce Strategy		Workforce Strategy Spending (Baseline)	Ongoing	N/A	Completed	Pass & Complete	
Budget Updates							



Workforce Strategy Budget Updates 4. Produce a compensation and benefit	with DSRIP program's goals) 2. Create a workforce transition roadmap for achieving defined target workforce 3. Perform detailed gap analysis between current state assessment of workforce and projected future state 4. Produce a compensation and benefit analysis, covering impacts on both retrained and redeployed staff, as well as new hires, particularly focusing on full and partial placements 4. Produce a compensation and benefit analysis, covering impacts on both retrained and redeployed staff, as well as new hires, particularly focusing on full and partial placements 5. Develop training strategy Major Risks to Implementation & Risk Mitigation Strategies N/A N/A In Process Pass & Ongoing N/A Completed Pass & Complete Pass & Complete							
Additional Workforce Strategy Budget Updates 4. Produce a compensation and benefit	Additional Workforce Strategy Budget Updates (non AV-driving) 4. Produce a compensation and benefit analysis, covering impacts on both retrained and redeployed staff, as well as new hires, particularly focusing on full and partial placements 5. Develop training strategy Major Risks to Implementation & Risk Mitigation Strategies N/A N/A N/A In Process Pass & Ongoing N/A N/A N/A In Process Pass & Ongoing Pass & Complete				N/A	N/A	In Process	Pass & Ongoing
Workforce Strategy Budget Updates 4. Produce a compensation and benefit	Current state assessment of workforce and projected future state 4. Produce a compensation and benefit analysis, covering impacts on both retrained and redeployed staff, as well as new hires, particularly focusing on full and partial placements 5. Develop training strategy Major Risks to Implementation & Risk Mitigation Strategies N/A N/A In Process Pass & Ongoing N/A N/A Completed Pass & Complete		•		N/A	N/A	In Process	Pass & Ongoing
Budget Updates 4. Produce a compensation and benefit	Budget Updates (non AV- driving) 4. Produce a compensation and benefit analysis, covering impacts on both retrained and redeployed staff, as well as new hires, particularly focusing on full and partial placements 5. Develop training strategy 6/30/2016 N/A Completed Pass & Complete Pass & Complete Major Risks to Implementation & Risk Mitigation Strategies N/A N/A In Process Pass & Ongoing	Workforce	•	current state assessment of workforce and	N/A	N/A	In Process	Pass & Ongoing
	driving) retrained and redeployed staff, as well as new hires, particularly focusing on full and partial placements 5. Develop training strategy 6/30/2016 N/A Completed Pass & Complete	Budget Updates						
	Major Risks to Implementation & Risk N/A N/A In Process Pass & Ongoing Mitigation Strategies			Dat trai biacements				
Dartial Diacements	Mitigation Strategies N/A N/A In Process Pass & Ongoing			5. Develop training strategy	6/30/2016	N/A	Completed	Pass & Complete
				1 '	N/A	N/A	In Process	Pass & Ongoing
5. Develop training strategy 6/30/2016 N/A Completed Pass & Complete Major Risks to Implementation & Risk N/A In Process Pass & Ongoing				Major Dependencies on Organizational				



	Roles and Responsibilities	N/A	N/A	In Process	Pass & Ongoing	
Additional Workforce						N/A
Strategy Topic Areas	Key Stakeholders	N/A	N/A	In Process	Pass & Ongoing	IN/A
·						
	IT Expectations	N/A	N/A	In Process	Pass & Ongoing	
	Progress Reporting	N/A	N/A	In Process	Pass & Ongoing	
		Total				1

			Section 01 -	Budget			
Process	AV	Milestone	Required Due	Committed Due	Milestone	Reviewer Status	AV Awarded
Measure	Driving	Willestone	Date	Date	Status		717 71114140
		Module 1.1 - PPS Budget Report (Baseline)	Ongoing	N/A	Completed	Pass & Complete	
O a wt a wh		Module 1.2 - PPS Budget Report (Quarterly	Ongoing	N/A	In Process	Pass & Ongoing	
Quarterly Project							
Reports, Project		Module 1.3 - PPS Flow of Funds (Baseline)	Ongoing	N/A	Completed	Pass & Complete	1

1



Save & Return Print

Achievement Value (AV) Scorecard DY4, Q2 January 1, 2018 - March 31, 2018 (Payment North Country Initiative - Samaritan - Domain 1 Organizational AVs

Budget and Flow of					
Funds	Module 1.4 - PPS Flow of Funds (Quarterly)	Ongoing	N/A	In Process	Pass & Ongoing
	Quarterly Progress Reports	N/A	N/A	In Process	Pass & Ongoing

Total

Section 02 - Governance Required Due **Committed Due Process** ΑV Milestone Milestone **Reviewer Status AV Awarded** Measure Driving Date Date Status 1. Finalize governance structure and sub-9/30/2015 N/A Completed Pass & Complete committee structure 2. Establish a clinical governance Governance Pass & Complete N/A structure, including clinical quality 12/31/2015 Completed Structure committees for each DSRIP project Updates 1 3. Finalize bylaws and policies or 9/30/2015 Completed Pass & Complete N/A Committee Guidelines where applicable 4. Establish governance structure Governance Pass & Complete 12/31/2015 N/A Completed reporting and monitoring processes Process Update



- 1		le et li					
	•	5. Finalize community engagement plan, including communications with the public and non-provider organizations (e.g. schools, churches, homeless services,	12/31/2015	N/A	Completed	Pass & Complete	
		6. Finalize partnership agreements or contracts with CBOs	3/31/2016	N/A	Completed	Pass & Complete	
dditional							
overnance lilestones non AV-	•	7. Finalize agency coordination plan aimed at engaging appropriate public sector agencies at state and local levels (e.g. local departments of health and	6/30/2016	N/A	Completed	Pass & Complete	N/A
riving)							
		8. Finalize workforce communication and engagement plan	3/31/2016	N/A	Completed	Pass & Complete	
		9. Inclusion of CBOs in PPS Implementation	6/30/2016	N/A	Completed	Pass & Complete	
		Major Risks to Implementation & Risk Mitigation Strategies	N/A	N/A	In Process	Pass & Ongoing	
		Major Dependencies on Organizational Workstreams	N/A	N/A	In Process	Pass & Ongoing	
		Roles and Responsibilities	N/A	N/A	In Process	Pass & Ongoing	
I					1		I



	Print			NOILII	Country Initiativ	re - Samaritan - Domain 1 Orga	ilizational Av
Additional Governance							N/A
Topic Areas		Key Stakeholders	N/A	N/A	In Process	Pass & Ongoing	N/A
		IT Expectations	N/A	N/A	In Process	Pass & Ongoing	
		Progress Reporting	N/A	N/A	In Process	Pass & Ongoing	
			Total				1

		Sec	ction 03 - Financia	al Sustainability			
Process Measure	AV Driving	Milestone	Required Due Date	Committed Due Date	Milestone Status	Reviewer Status	AV Awarded
		1. Finalize PPS finance structure, including reporting structure	12/31/2015	N/A	Completed	Pass & Complete	
		2. Perform network financial health current state assessment and develop financial sustainability strategy to address key issues.	3/31/2016	N/A	Completed	Pass & Complete	
Financial							
Stability Update		3. Finalize Compliance Plan consistent with New York State Social Services Law 363-d	12/31/2015	N/A	Completed	Pass & Complete	1



	4. Develop a Value Based Needs Assessment "VNA"	3/31/2017	N/A	Completed	Pass & Complete	
	Major Risks to Implementation & Risk Mitigation Strategies	N/A	N/A	In Process	Pass & Ongoing	
	Major Dependencies on Organizational Workstreams	N/A	N/A	In Process	Pass & Ongoing	
Additional	Roles and Responsibilities	N/A	N/A	In Process	Pass & Ongoing	
inancial						
Stability Topic Areas	Key Stakeholders	N/A	N/A	In Process	Pass & Ongoing	
	IT Expectations	N/A	N/A	In Process	Pass & Ongoing	
	Progress Reporting	N/A	N/A	In Process	Pass & Ongoing	
		Total				



Section 04 - Cultural Competency & Health Literacy								
Process Measure	AV Driving	Milestone	Required Due Date	Committed Due Date	Milestone Status	Reviewer Status	AV Awarded	
		Finalize cultural competency / health literacy strategy.	12/31/2015	N/A	Completed	Pass & Complete		
Cultural								
Competency /Health Literacy		2. Develop a training strategy focused on addressing the drivers of health disparities (beyond the availability of language-appropriate material).	3/31/2016	N/A	Completed	Pass & Complete	1	
		Major Risks to Implementation & Risk Mitigation Strategies	N/A	N/A	In Process	Pass & Ongoing		
		Major Dependencies on Organizational Workstreams	N/A	N/A	In Process	Pass & Ongoing		
Additional		Roles and Responsibilities	N/A	N/A	In Process	Pass & Ongoing		
Cultural Competency							N/A	
'Health Literacy		Key Stakeholders	N/A	N/A	In Process	Pass & Ongoing	N/A	
Topic Areas								
		IT Expectations	N/A	N/A	In Process	Pass & Ongoing		



E.	Print					
		Progress Reporting	N/A	N/A	In Process	Pass & Ongoing
				<u> </u>		
			Total			

		Sect	tion 05 - IT Systen	ns and Processes	S		
Process Measure	AV Driving	Milestone	Required Due Date	Committed Due Date	Milestone Status	Reviewer Status	AV Awarded
	•	1. Perform current state assessment of IT capabilities across network, identifying any critical gaps, including readiness for data sharing and the implementation of interoperable IT platform(s).	9/30/2016	N/A	Complete	Pass & Complete	
	•	Develop an IT Change Management Strategy.	12/31/2016	N/A	Complete	Pass & Complete	
and Processes	•	3. Develop roadmap to achieving clinical data sharing and interoperable systems across PPS network	3/31/2016	N/A	Complete	Pass & Complete	N/A
	•	4. Develop a specific plan for engaging attributed members in Qualifying Entities	6/30/2016	N/A	Complete	Pass & Complete	
		5. Develop a data security and confidentiality plan.	N/A	N/A	In Process	Pass & Ongoing	



		Major Risks to Implementation & Risk Mitigation Strategies	N/A	N/A	In Process	Pass & Ongoing	
		Major Dependencies on Organizational Workstreams	N/A	N/A	In Process	Pass & Ongoing	
Additional IT Systems and		Roles and Responsibilities	N/A	N/A	In Process	Pass & Ongoing	N/A
Processes Topic Areas							
		Key Stakeholders	N/A	N/A	In Process	Pass & Ongoing	
		Progress Reporting	N/A	N/A	In Process	Pass & Ongoing	
			Total				0

	Section 06 - Performance Reporting										
Process Measure	AV Driving	Milestone	Required Due Date	Committed Due Date	Milestone Status	Reviewer Status	AV Awarded				
		1. Establish reporting structure for PPS-wide performance reporting and communication.	3/31/2016	N/A	Completed	Pass & Complete	N/A				
Derformanc											



renommanc		2. Develop training program for					
e Reporting		organizations and individuals throughout the network, focused on clinical quality and performance reporting.	N/A	N/A	In Process	Pass & Ongoing	N/A
		Major Risks to Implementation & Risk Mitigation Strategies	N/A	N/A	In Process	Pass & Ongoing	
		Major Dependencies on Organizational Workstreams	N/A	N/A	In Process	Pass & Ongoing	
		Roles and Responsibilities	N/A	N/A	In Process	Pass & Ongoing	
Additional Performanc							N/A
e Reporting Topic Areas		Key Stakeholders	N/A	N/A	In Process	Pass & Ongoing	
		IT Expectations	N/A	N/A	In Process	Pass & Ongoing	
		Progress Reporting	N/A	N/A	In Process	Pass & Ongoing	
			Total				0



Process Measure	AV Driving	Milestone	Required Due Date	Committed Due Date	Milestone Status	Reviewer Status	AV Awarded
		Develop Practitioners communication and engagement plan.	12/31/2015	N/A	Complete	Pass & Complete	
Practitioner Engagement	•	2. Develop training / education plan targeting practioners and other professional groups, designed to educate them about the DSRIP program and your PPS-specific quality improvement agenda.	12/31/2015	N/A	Complete	Pass & Complete	N/A
		Major Risks to Implementation & Risk	N/A	N/A	In Process	Pass & Ongoing	
		Mitigation Strategies	N/A	IV/A	111100033	1 uss & ongoing	
		Major Dependencies on Organizational Workstreams	N/A	N/A	In Process	Pass & Ongoing	
		Roles and Responsibilities	N/A	N/A	In Process	Pass & Ongoing	
Additional Practitioner Engagement Topic Areas							N/A
		Key Stakeholders	N/A	N/A	In Process	Pass & Ongoing	
		IT Expectations	N/A	N/A	In Process	Pass & Ongoing	



111110					
	Progress Reporting	N/A	N/A	In Process	Pass & Ongoing
		Total			

		Section	08 - Population H	lealth Managem	nent						
Process Measure	AV Driving	Milestone	Required Due Date	Committed Due Date	Milestone Status	Reviewer Status	AV Awarde				
		Develop population health management roadmap.	6/30/2016	N/A	Complete	Pass & Complete	NI/A				
Population Health							N/A				
	2. Finalize PPS-wide bed reduction plan.	12/31/2016	N/A	Complete	Pass & Complete	N/A					
							N/A				
		Major Risks to Implementation & Risk Mitigation Strategies	N/A	N/A	In Process	Pass & Ongoing					
		Major Dependencies on Organizational Workstreams	N/A	N/A	In Process	Pass & Ongoing					
		Roles and Responsibilities	N/A	N/A	In Process	Pass & Ongoing					
Additional Population Health Topic Areas							N/A				
		Key Stakeholders	N/A	N/A	In Process	Pass & Ongoing	14//				



Print						
	IT Expectations	N/A	N/A	In Process	Pass & Ongoing	
	Progress Reporting	N/A	N/A	In Process	Pass & Ongoing	
		Total				

		?	Section 09 - Clinic	al Integration			
Process Measure	AV Driving	Milestone	Required Due Date	Committed Due Date	Milestone Status	Reviewer Status	AV Awarded
		Perform a clinical integration 'needs assessment'.	12/31/2016	N/A	Completed	Pass & Complete	N/A
Clinical							14/7
Integration		2. Develop a Clinical Integration strategy.	3/31/2016	N/A	Completed	Pass & Complete	N1/A
							N/A
		Major Risks to Implementation & Risk Mitigation Strategies	N/A	N/A	In Process	Pass & Ongoing	
		Major Dependencies on Organizational Workstreams	N/A	N/A	In Process	Pass & Ongoing	
		Roles and Responsibilities	N/A	N/A	In Process	Pass & Ongoing	
Additional Clinical							NI/A



Save & Return Print

Integration Topic Areas	•	Key Stakeholders	N/A	N/A	In Process	Pass & Ongoing	11/14
		IT Expectations	N/A	N/A	In Process	Pass & Ongoing	
		Progress Reporting	N/A	N/A	In Process	Pass & Ongoing	
			Total				0



Save & Return

Print

AV Adjustment Scoresheet									
	AVs Per	Total	Total AVs	Total AV	Awarded	Adjusted	Net A	AVs Awarded	
Adjustment		Projects		Net Percentage		· •	Net	Davasatass AV	
	Project	Selected	Available	Awarded	AV	AVs	Awarded	Percentage AV	
Organizational Adjustments (applied to all projects)	5.00	11.00	55.00	55.00	100%	0.00	55.00	100%	
Project Adjustments (applied to one project only)	Various	11.00	162.67	133.50	82%	0.00	133.50	82%	
Total			217.67	188.50	87%	0.00	188.50	87%	

Hic	Hide Reviewer Comments						
	No AV Adjustments						
	Please note that there are no AV adjustments for North Country Initiative - Samaritan in DY2, Q1						



Print

Achievement Value (AV) Scorecard DY4, Q2 January 1, 2018 - March 31, 2018 (Payment Quarter)

North Country Initiative - Samaritan - Project 2.a.i

	Project Snapshot						
Project Domain	System Transformation Projects (Domain 2)						
Project ID	2.a.i						
	Create an Integrated Delivery System focused on						
Project Title	Evidence Based Medicine and Population Health						
	Management						

Payment Snapsho	t	
DY4, Q2 Payment Available	\$	1,202,282
DY4, Q2 Payment Earned	\$	562,459

			2.a.i Scores	heet						
Domain	Component	Review Status	AVs Available	Net AVs Awarded	Percentage AV	Domain Funding % (DY4)	Domain Funding % (DY4, Q2)	Payment Available (\$)	Net Payment Earned (\$)	
	Domain 1 Organizational	Complete	5.00	5.00	100%	20%				
Domain 1	Project Implementation Speed	N/A	0.00	0.00	0%		20%	240,456	240,456	
	Patient Engagement Speed	N/A	0.00	0.00	0%					
	Domain 1 Subtotal		5.00	5.00	100%	20%	20%	240,456	240,456	
Domain 2	Domain 2 Pay for Reporting (P4R)	Complete	15.00	15.00	100%	8%	8%	96,183	96,183	
Domain 2	Domain 2 Pay for Performance (P4P)	Complete	7.67	2.00	26%	72%	72%	865,643	225,820	
	Domain 2 Subtotal			17.00	75%	80%	80%	961,826	322,002	
	Total Complete			22.00	80%	100%	100%	1,202,282	562,459	

Total Project 2.a.i AVs Awarded: 22 out of 27.6666666666

Hide Reviewer Comments

	Domain 1 Project Milestones - Project 2.a.i							
AV Driving	Project Requirement and Metric/Deliverable		Committed Due Date	Milestone Status	Reviewer Status	AVs Awarded		
	Module 1 - Major risks to implementation and mitigation strategies	Ongoing	N/A		Pass & Ongoing	N/A		
	Enter Revie	wer Commen	t					
	Module 2 - Project Implementation Speed	Ongoing	N/A	In Process	Pass & Ongoing	0.00		



Print

Achievement Value (AV) Scorecard DY4, Q2 January 1, 2018 - March 31, 2018 (Payment Quarter)

North Country Initiative - Samaritan - Project 2.a.i

Enter Reviewer Comment

Total 0.00

	Domain 1 Project Prescribed N	lilestones - P	roject 2.a.i				
AV Driving		Required Due Date	Committed Due Date	Milestone Status	Reviewer Status	AVs Awarded	
	1. All PPS providers must be included in the Integrated Delivery System.						
	The IDS should include all medical, behavioral, post-acute, long-term						
	care, and community-based service providers within the PPS network;	3/31/2018	3/31/2018	Completed	Pass & Complete	N/A	
	additionally, the IDS structure must include payers and social service						
	organizations. as necessary to support its strategy.						
		wer Commen	rt				
	2. Utilize partnering HH and ACO population health management						
	systems and capabilities to implement the PPS' strategy towards evolving	3/31/2017	3/31/2017	Completed	Pass & Complete	N/A	
	into an IDS.						
	Enter Revie	wer Commen	rt				
	3. Ensure patients receive appropriate health care and community						
	support, including medical and behavioral health, post-acute care, long	3/31/2017	3/31/2017	Completed	Pass & Complete	N/A	
	term care and public health services.						
	Enter Revie	wer Commen	nt				
	4. Ensure that all PPS safety net providers are actively sharing EHR						
	systems with local health information exchange/RHIO/SHIN-NY and						
	sharing health information among clinical partners, including directed	3/31/2018	3/31/2018	Completed	Pass & Complete	N/A	
	exchange (secure messaging), alerts and patient record look up, by the						
	end of Demonstration Year (DY) 3.						
	Enter Reviewer Comment						
	5. Ensure that EHR systems used by participating safety net providers						
	meet Meaningful Use and PCMH Level 3 standards and/or APCM by the	3/31/2018	3/31/2018	Completed	Pass & Complete	N/A	
	end of Demonstration Year 3.						



Print

Enter Reviewer Comment						
6. Perform population health management by actively using EHRs and other IT platforms, including use of targeted patient registries, for all participating safety net providers.	3/31/2018	3/31/2018	Completed	Pass & Complete	N/A	
Enter Review	wer Commen	t				
7. Achieve 2014 Level 3 PCMH primary care certification and/or meet state-determined criteria for Advanced Primary Care Models for all participating PCPs, expand access to primary care providers, and meet EHR Meaningful Use standards by the end of DY 3.	3/31/2018	3/31/2018	Completed	Pass & Complete	N/A	
Enter Revie	wer Commen	t				
8. Contract with Medicaid Managed Care Organizations and other payers, as appropriate, as an integrated system and establish value-based payment arrangements.			In Process	Pass & Ongoing	N/A	
Enter Review	wer Commen	t				
9. Establish monthly meetings with Medicaid MCOs to discuss utilization trends, performance issues, and payment reform.	3/31/2017	3/31/2017	Completed	Pass & Complete	N/A	
Enter Review	wer Commen	t				
10. Re-enforce the transition towards value-based payment reform by aligning provider compensation to patient outcomes.	3/31/2018	3/31/2018	Completed	Pass & Complete	N/A	
Enter Reviewer Comment						
11. Engage patients in the integrated delivery system through outreach and navigation activities, leveraging community health workers, peers, and culturally competent community-based organizations, as	3/31/2018	3/31/2018	Completed	Pass & Complete	N/A	
Enter Revie	wer Commen	t				
Total					0.00	



AV Driving	Measure	Reviewer Status	AVs Awarded
	Adult Access to Preventive or Ambulatory Care - 20 to 44 years	Pass & Ongoing	0.3333333
	Enter Reviewer Comment		
	Adult Access to Preventive or Ambulatory Care - 45 to 64 years	Pass & Ongoing	0.3333333
	Enter Reviewer Comment		
	Adult Access to Preventive or Ambulatory Care - 65 and older	Pass & Ongoing	0.3333333
	Enter Reviewer Comment		
	CAHPS Measures - Care Coordination with provider up-to-date about care received from other providers	Pass & Ongoing	1
	Enter Reviewer Comment		
	Children's Access to Primary Care- 12 to 24 months	Pass & Ongoing	0.25
	Enter Reviewer Comment		
	Children's Access to Primary Care- 25 months to 6 years	Pass & Ongoing	0.25
	Enter Reviewer Comment		
	Children's Access to Primary Care- 7 to 11 years	Pass & Ongoing	0.25
	Enter Reviewer Comment		
	Children's Access to Primary Care- 12 to 19 years	Pass & Ongoing	0.25
	Enter Reviewer Comment		



	Getting Timely Appointments, Care and information (Q6, 8, 10, and 12)	Pass & Ongoing	1
	Enter Reviewer Comment		
	H-CAHPS – Care Transition Metrics	Pass & Ongoing	1
	Enter Reviewer Comment		
	Medicaid Spending on ER and Inpatient Services ±	Pass & Ongoing	1
)	Enter Reviewer Comment		
	Medicaid spending on Primary Care and community based behavioral health care	Pass & Ongoing	1
)	Enter Reviewer Comment		
	PDI 90– Composite of all measures +/-	Pass & Ongoing	1
	Enter Reviewer Comment		
	Percent of eligible providers with participating agreements with RHIOs, meeting Meaningful Use criteria and able to participate in bidirectional exchange	Pass & Ongoing	1
	Enter Reviewer Comment		
	Percent of PCP meeting PCMH (NCQA) or Advance Primary Care (SHIP) standards	Pass & Ongoing	1
	Enter Reviewer Comment		
\	Percent of total Medicaid provider reimbursement received through sub-capitation or other forms of non-FFS reimbursement	Pass & Ongoing	1
	Enter Reviewer Comment		
	Potentially Avoidable Emergency Room Visits	Pass & Ongoing	1



Print

Enter Reviewer Comment		
Potentially Avoidable Readmissions	Pass & Ongoing	1
Enter Reviewer Comment		
PQI 90 – Composite of all measures +/-	Pass & Ongoing	1
Enter Reviewer Comment		
Primary Care - Length of Relationship - Q3	Pass & Ongoing	0.5
Enter Reviewer Comment		
Primary Care - Usual Source of Care - Q4	Pass & Ongoing	0.5
Enter Reviewer Comment		
Total		15.00

	Domain 2 Pay for Performance - Project 2.a.i					
AV Driving	Measure	Reviewer Status	AVS			
	Adult Access to Preventive or Ambulatory Care - 20 to 44 years	Fail	0			
	Enter Reviewer Comment					
	Adult Access to Preventive or Ambulatory Care - 45 to 64 years	Fail	0			
	Enter Reviewer Comment					
	Adult Access to Preventive or Ambulatory Care - 65 and older	N/A	N/A			
	Enter Reviewer Comment					
	CAHPS Measures - Care Coordination with provider up-to-date about care received from other providers	Fail	0			
	Enter Reviewer Comment					
	Children's Access to Primary Care- 12 to 24 months	Please Select	0			
	Enter Reviewer Comment					
	Children's Access to Primary Care- 25 months to 6 years	Please Select	0			



Save & Return Print

Enter Reviewer Comment		
Children's Access to Primary Care- 7 to 11 years	Please Select	0
Enter Reviewer Comment		
Children's Access to Primary Care- 12 to 19 years	Please Select	0
Enter Reviewer Comment		
Getting Timely Appointments, Care and information (Q6, 8, 10, and 12)	Pass & Ongoing	1
Enter Reviewer Comment		
H-CAHPS – Care Transition Metrics	Fail	0
Enter Reviewer Comment		
Potentially Avoidable Emergency Room Visits	Please Select	0
Enter Reviewer Comment		
Potentially Avoidable Readmissions	Pass & Ongoing	1
Enter Reviewer Comment		
Primary Care - Length of Relationship - Q3	Fail	0
Enter Reviewer Comment		
Primary Care - Usual Source of Care - Q4	Fail	0
Enter Reviewer Comment		
Total		2.00



Print

Achievement Value (AV) Scorecard DY4, Q2 January 1, 2018 - March 31, 2018 (Payment Quarter)

North Country Initiative - Samaritan - Project 2.a.ii

Project Snapshot						
Project Domain	System Transformation Projects (Domain 2)					
Project ID	2.a.ii					
	Increase Certification of Primary Care Practitioners					
Project Title	with PCMH Certification and/or Advanced Primary					
	Care Models (as developed under the New York					

Payment Snapsho	t	
DY4, Q2 Payment Available	\$	816,479
DY4, Q2 Payment Earned	\$	381,970

	2.a.ii Scoresheet												
Domain	Component	Review Status	AVs Available	Net AVs Awarded	Percentage AV	Domain Funding % (DY4)	Domain Funding % (DY4, Q2)	Payment Available (\$)	Net Payment Earned (\$)				
	Domain 1 Organizational	Complete	5.00	5.00	100%	20%							
Domain 1	Project Implementation Speed	N/A	0.00	0.00	0%		% 20%	163,296	163,296				
	Patient Engagement Speed	Complete	1.00	1.00	100%								
	Domain 1 Subtotal		6.00	6.00	100%	20%	20%	163,296	163,296				
Damain 2	Domain 2 Pay for Reporting (P4R)	Complete	15.00	15.00	100%	8%	8%	65,318	65,318				
Domain 2	Domain 2 Pay for Performance (P4P)	Complete	7.67	2.00	26%	72%	72%	587,865	153,356				
	Domain 2 Subtotal			17.00	75%	80%	80%	653,183	218,674				
	Total	Complete	28.67	23.00	80%	100%	100%	816,479	381,970				

Total Project 2.a.ii AVs Awarded: 23 out of 28.6666666666

Hide Reviewer Comments

	Domain 1 Project Milestones - Project 2.a.ii							
AV Driving	Project Requirement and Metric/Deliverable	Required Due Date	Committed Due Date	Milestone Status	Reviewer Status	AVs Awarded		
	Module 1 - Major risks to implementation and mitigation strategies	Ongoing	N/A	In Process	Pass & Ongoing	N/A		
	Enter Reviewer Comment							



Print


Module 2 - Project Implementation Speed	Ongoing	N/A	In Process	Pass & Ongoing	0.00	
Enter Reviewer Comment						
Module 3 - Patient Engagement Speed	Ongoing	N/A	In Process	Pass & Ongoing	1	
Enter Reviewer Comment						
Total					1.00	

	Domain 1 Project Prescribed M	lilestones - P	roject 2.a.ii				
AV Driving	Project Requirement and Metric/Deliverable	Required Due Date	Committed Due Date	Milestone Status	Reviewer Status	AVs Awarded	
	1. Ensure that all participating PCPs in the PPS meet NCQA 2014 Level 3 PCMH accreditation and/or meet state-determined criteria for Advanced	3/31/2018	3/31/2018	Completed	Pass & Complete	N/A	
	Primary Care Models by the end of DSRIP Year 3.			·			
	Enter Revie	wer Commer	nt				
	2. Identify a physician champion with knowledge of PCMH/APCM implementation for each primary care practice included in the project.	3/31/2017	3/31/2017	Completed	Pass & Complete	N/A	
		wer Commer	nt				
	3. Identify care coordinators at each primary care site who are responsible for care connectivity, internally, as well as connectivity to care managers at other primary care practices.	3/31/2017	3/31/2017	Completed	Pass & Complete	N/A	
	Enter Reviewer Comment						
	4. Ensure all PPS safety net providers are actively sharing EHR systems with local health information exchange/RHIO/SHIN-NY and sharing health information among clinical partners, including direct exchange (secure messaging), alerts and patient record look up by the end of Demonstration Year (DY) 3.	3/31/2018	3/31/2018	Completed	Pass & Complete	N/A	
	Enter Revie	wer Commer	nt				



5. Ensure that EHR systems used by participating safety net providers meet Meaningful Use and PCMH Level 3 standards and/or APCM by the end of Demonstration Year 3.	3/31/2018	3/31/2018	Completed	Pass & Complete	N/A	
Enter Reviewer Comment						
6. Perform population health management by actively using EHRs and other IT platforms, including use of targeted patient registries, for all participating safety net providers.	3/31/2018	3/31/2018	Completed	Pass & Complete	N/A	
Enter Revie	wer Commer	nt				
7. Ensure that all staff are trained on PCMH or Advanced Primary Care models, including evidence-based preventive and chronic disease management.	3/31/2018	3/31/2018	Completed	Pass & Complete	N/A	
Enter Revie	wer Commer	nt				
8. Implement preventive care screening protocols including behavioral health screenings (PHQ-2 or 9 for those screening positive, SBIRT) for all patients to identify unmet needs. A process is developed for assuring referral to appropriate care in a timely manner.	3/31/2017	3/31/2017	Completed	Pass & Complete	N/A	
Enter Revie	wer Commer	rt				
9. Implement open access scheduling in all primary care practices.	3/31/2018	3/31/2018	Completed	Pass & Complete	N/A	
Enter Reviewer Comment						
Total					0.00	

	Domain 2 Pay for Reporting - Project 2.a.ii						
AV Driving	Measure	Reviewer Status	AVs Awarded				
	Adult Access to Preventive or Ambulatory Care - 20 to 44 years	Pass & Ongoing	0.3333333				
	Enter Reviewer Comment						





Print

Adult Access to Preventive or Ambulatory Care - 45 to 64 years	Pass & Ongoing	0.3333333
Enter Reviewer Comment		
Adult Access to Preventive or Ambulatory Care - 65 and older	Pass & Ongoing	0.3333333
Enter Reviewer Comment		
CAHPS Measures - Care Coordination with provider up-to-date about care received from other providers	Pass & Ongoing	1
Enter Reviewer Comment		
Children's Access to Primary Care- 12 to 24 months	Pass & Ongoing	0.25
Enter Reviewer Comment		
Children's Access to Primary Care- 25 months to 6 years	Pass & Ongoing	0.25
Enter Reviewer Comment		
Children's Access to Primary Care- 7 to 11 years	Pass & Ongoing	0.25
Enter Reviewer Comment		
Children's Access to Primary Care- 12 to 19 years	Pass & Ongoing	0.25
Enter Reviewer Comment		
Getting Timely Appointments, Care and information (Q6, 8, 10, and 12)	Pass & Ongoing	1
Enter Reviewer Comment		
H-CAHPS – Care Transition Metrics	Pass & Ongoing	1



Enter Reviewer Comment		
Medicaid Spending on ER and Inpatient Services ±	Pass & Ongoing	1
Enter Reviewer Comment		
Medicaid spending on Primary Care and community based behavioral health care	Pass & Ongoing	1
Enter Reviewer Comment		
PDI 90– Composite of all measures +/-	Pass & Ongoing	1
Enter Reviewer Comment		
Percent of eligible providers with participating agreements with RHIOs, meeting Meaningful Use criteria and able to participate in bidirectional exchange	Pass & Ongoing	1
Enter Reviewer Comment		
Percent of PCP meeting PCMH (NCQA) or Advance Primary Care (SHIP) standards	Pass & Ongoing	1
Enter Reviewer Comment		
Percent of total Medicaid provider reimbursement received through sub-capitation or other forms of non-FFS reimbursement	Pass & Ongoing	1
Enter Reviewer Comment		
Potentially Avoidable Emergency Room Visits	Pass & Ongoing	1
Enter Reviewer Comment		
Potentially Avoidable Readmissions	Pass & Ongoing	1
Enter Reviewer Comment		



Print

PQI 90 – Composite of all measures +/-	Pass & Ongoing	1
Enter Reviewer Comment		
Primary Care - Length of Relationship - Q3	Pass & Ongoing	0.5
Enter Reviewer Comment		
Primary Care - Usual Source of Care - Q4	Pass & Ongoing	0.5
Enter Reviewer Comment		
Total		15.00

	Domain 2 Pay for Performance - Project 2.a.ii		
AV Driving	Measure	Reviewer Status	AVS Awardad
	Adult Access to Preventive or Ambulatory Care - 20 to 44 years	Fail	0
	Enter Reviewer Comment		
	Adult Access to Preventive or Ambulatory Care - 45 to 64 years	Fail	0
	Enter Reviewer Comment		
	Adult Access to Preventive or Ambulatory Care - 65 and older	N/A	N/A
	Enter Reviewer Comment		
	CAHPS Measures - Care Coordination with provider up-to-date about care received from other providers	Fail	0
	Enter Reviewer Comment		
	Children's Access to Primary Care- 12 to 24 months	Please Select	0
	Enter Reviewer Comment		
	Children's Access to Primary Care- 25 months to 6 years	Please Select	0
	Enter Reviewer Comment		
	Children's Access to Primary Care- 7 to 11 years	Please Select	0
	Enter Reviewer Comment		



Save & Return

Print

Children's Access to Primary Care- 12 to 19 years	Please Select	0
Enter Reviewer Comment		
Getting Timely Appointments, Care and information (Q6, 8, 10, and 12)	Pass & Ongoing	1
Enter Reviewer Comment		
H-CAHPS – Care Transition Metrics	Fail	0
Enter Reviewer Comment		
Potentially Avoidable Emergency Room Visits	Please Select	0
Enter Reviewer Comment		
Potentially Avoidable Readmissions	Pass & Ongoing	1
Enter Reviewer Comment		
Primary Care - Length of Relationship - Q3	Fail	0
Enter Reviewer Comment		
Primary Care - Usual Source of Care - Q4	Fail	0
Enter Reviewer Comment		
Total		2.00



Print

Achievement Value (AV) Scorecard DY4, Q2 January 1, 2018 - March 31, 2018 (Payment Quarter)

North Country Initiative - Samaritan - Project 2.a.iv

Project Snapshot					
Project Domain	System Transformation Projects (Domain 2)				
Project ID	2.a.iv				
Project Title	Create a medical village using existing hospital infrastructure				

Payment Snapshot	
DY4, Q2 Payment Available	\$ 1,240,750
DY4, Q2 Payment Earned	\$ 580,455

	2.a.iv Scoresheet											
Domain	Component	Review Status	AVs Available	Net AVs Awarded	Percentage AV	Domain Funding % (DY4)	Domain Funding % (DY4, Q2)	Payment Available (\$)	Net Payment Earned (\$)			
	Domain 1 Organizational	Complete	5.00	5.00	100%	20%						
Domain 1	Project Implementation Speed	N/A	0.00	0.00	0%		20%	248,150	248,150			
	Patient Engagement Speed	Complete	1.00	1.00	100%							
	Domain 1 Subtotal		6.00	6.00	100%	20%	20%	248,150	248,150			
Domain 2	Domain 2 Pay for Reporting (P4R)	Complete	15.00	15.00	100%	8%	8%	99,260	99,260			
Domain 2	Domain 2 Pay for Performance (P4P)	Complete	7.67	2.00	26%	72%	72%	893,340	233,045			
Domain 2 Subtotal		22.67	17.00	75%	80%	80%	992,600	332,305				
	Total Complete		28.67	23.00	80%	100%	100%	1,240,750	580,455			

Total Project 2.a.iv AVs Awarded: 23 out of 28.6666666666

Hide Reviewer Comments

	Domain 1 Project Milestones - Project 2.a.iv							
AV Driving	Project Requirement and Metric/Deliverable		Committed Due Date	Milestone Status	Reviewer Status	AVs Awarded		
	Module 1 - Major risks to implementation and mitigation strategies	Ongoing	N/A	In Process	Pass & Ongoing	N/A		
	Enter Reviewer Comment							



Print

	Module 2 - Project Implementation Speed	Ongoing	N/A	In Process	Pass & Ongoing	0.00	
	Enter Reviewer Comment						
	Module 3 - Patient Engagement Speed	Ongoing	N/A	In Process	Pass & Ongoing	1	
	Enter Reviewer Comment						
Total						1.00	


	Domain 1 Project Prescribed Milestones - Project 2.a.iv							
AV Driving	Project Requirement and Metric/Deliverable	Required Due Date	Committed Due Date	Milestone Status	Reviewer Status	AVs Awarded		
	1. Convert outdated or unneeded hospital capacity into an outpatient services center, stand-alone emergency department/urgent care center or other healthcare-related purpose.	3/31/2018	3/31/2018	Completed	Pass & Complete	N/A		
	Enter Revie	wer Commer	nt					
	2. Provide a detailed timeline documenting the specifics of bed reduction and rationale. Specified bed reduction proposed in the project must include active or "staffed" beds.	3/31/2017	3/31/2017	Completed	Pass & Complete	N/A		
	Enter Reviewer Comment							
	3. Ensure that all participating PCPs meet NCQA 2014 Level 3 PCMH accreditation and/or meet state-determined criteria for Advanced Primary Care Models by the end of DSRIP Year 3.	3/31/2018	3/31/2018	Completed	Pass & Complete	N/A		
	Enter Reviewer Comment							
•	4. Ensure that all safety net providers participating in Medical Villages are actively sharing EHR systems with local health information exchange/RHIO/SHIN-NY and sharing health information among clinical partners, including direct exchange (secure messaging), alerts and patient record look up.	9/30/2017	9/30/2017	Completed	Pass & Complete	N/A		



Print

Enter Reviewer Comment						
5. Use EHRs and other technical platforms to track all patients engaged in the project.	3/31/2017	3/31/2017	Completed	Pass & Complete	N/A	
Enter Reviewer Comment						
6. Ensure that EHR systems used in Medical Villages meet Meaningful Use Stage 2	3/31/2018	3/31/2018	Completed	Pass & Complete	N/A	
Enter Reviewer Comment						
7. Ensure that services which migrate to a different setting or location (clinic, hospitals, etc.) are supported by the comprehensive community needs assessment.	3/31/2017	3/31/2017	Completed	Pass & Complete	N/A	
Enter Reviewer Comment						
Total					0.00	

Domain 2 Pay for Reporting - Project 2.a.iv			
AV Driving	Measure	Reviewer Status	AVs Awarded
	Adult Access to Preventive or Ambulatory Care - 20 to 44 years	Pass & Ongoing	0.3333333
	Enter Reviewer Comment		
	Adult Access to Preventive or Ambulatory Care - 45 to 64 years	Pass & Ongoing	0.3333333
	Enter Reviewer Comment		
	Adult Access to Preventive or Ambulatory Care - 65 and older	Pass & Ongoing	0.3333333
	Enter Reviewer Comment		
	CAHPS Measures - Care Coordination with provider up-to-date about care received from other providers	Pass & Ongoing	1





Enter Reviewer Comment		
Children's Access to Primary Care- 12 to 24 months	Pass & Ongoing	0.25
Enter Reviewer Comment		
Children's Access to Primary Care- 25 months to 6 years	Pass & Ongoing	0.25
Enter Reviewer Comment		
Children's Access to Primary Care- 7 to 11 years	Pass & Ongoing	0.25
Enter Reviewer Comment		
Children's Access to Primary Care- 12 to 19 years	Pass & Ongoing	0.25
Enter Reviewer Comment		
Getting Timely Appointments, Care and information (Q6, 8, 10, and 12)	Pass & Ongoing	1
Enter Reviewer Comment		
H-CAHPS – Care Transition Metrics	Pass & Ongoing	1
Enter Reviewer Comment		
Medicaid Spending on ER and Inpatient Services ±	Pass & Ongoing	1
Enter Reviewer Comment		
Medicaid spending on Primary Care and community based behavioral health care	Pass & Ongoing	1
Enter Reviewer Comment		



Print

	PDI 90– Composite of all measures +/-	Pass & Ongoing	1
	Enter Reviewer Comment		
	Percent of eligible providers with participating agreements with RHIOs, meeting Meaningful Use criteria and able to participate in bidirectional exchange	Pass & Ongoing	1
	Enter Reviewer Comment		
	Percent of PCP meeting PCMH (NCQA) or Advance Primary Care (SHIP) standards	Pass & Ongoing	1
	Enter Reviewer Comment		
	Percent of total Medicaid provider reimbursement received through sub-capitation or other forms of non-FFS reimbursement	Pass & Ongoing	1
	Enter Reviewer Comment		
	Potentially Avoidable Emergency Room Visits	Pass & Ongoing	1
	Enter Reviewer Comment		
	Potentially Avoidable Readmissions	Pass & Ongoing	1
)	Enter Reviewer Comment		
	PQI 90 – Composite of all measures +/-	Pass & Ongoing	1
	Enter Reviewer Comment		
	Primary Care - Length of Relationship - Q3	Pass & Ongoing	0.5
	Enter Reviewer Comment		
	Primary Care - Usual Source of Care - Q4	Pass & Ongoing	0.5



Achievement Value (AV) Scorecard DY4, Q2 January 1, 2018 - March 31, 2018 (Payment Quarter)

North Country Initiative - Samaritan - Project 2.a.iv

Total 15.00

	Domain 2 Pay for Performance - Project 2.a.iv		
AV Driving	Measure	Reviewer Status	AVS
	Adult Access to Preventive or Ambulatory Care - 20 to 44 years	Fail	0
	Enter Reviewer Comment		
	Adult Access to Preventive or Ambulatory Care - 45 to 64 years	Fail	0
	Enter Reviewer Comment		
	Adult Access to Preventive or Ambulatory Care - 65 and older	N/A	N/A
	Enter Reviewer Comment		
	CAHPS Measures - Care Coordination with provider up-to-date about care received from other providers	Fail	0
	Enter Reviewer Comment		
	Children's Access to Primary Care- 12 to 24 months	Please Select	0
	Enter Reviewer Comment		
	Children's Access to Primary Care- 25 months to 6 years	Please Select	0
	Enter Reviewer Comment		
	Children's Access to Primary Care- 7 to 11 years	Please Select	0
	Enter Reviewer Comment		
	Children's Access to Primary Care- 12 to 19 years	Please Select	0
	Enter Reviewer Comment		
	Getting Timely Appointments, Care and information (Q6, 8, 10, and 12)	Pass & Ongoing	1
	Enter Reviewer Comment		
	H-CAHPS – Care Transition Metrics	Fail	0
	Enter Reviewer Comment		
	Potentially Avoidable Emergency Room Visits	Please Select	0
	Enter Reviewer Comment		
	Potentially Avoidable Readmissions	Pass & Ongoing	1



New York State Department of Health Delivery System Reform Incentive Payment (DSRIP) Program

Save & Return Print

	Enter Reviewer Comment					
	Primary Care - Length of Relationship - Q3	Fail	0			
	Enter Reviewer Comment					
	Primary Care - Usual Source of Care - Q4	Fail	0			
	Enter Reviewer Comment					
Total						



Print

Achievement Value (AV) Scorecard DY4, Q2 January 1, 2018 - March 31, 2018 (Payment Quarter)

North Country Initiative - Samaritan - Project 2.b.iv

	Project Snapshot					
Project Domain	System Transformation Projects (Domain 2)					
Project ID	2.b.iv					
Project Title	Care transitions intervention patients with a care transition plan developed prior to discharge.					

Payment Snapshot	
DY4, Q2 Payment Available	\$ 911,265
DY4, Q2 Payment Earned	\$ 426,313

	2.b.iv Scoresheet														
Domain	Component	Review Status	AVs Available	Net AVs Awarded	Percentage AV	Domain Funding % (DY4)	Domain Funding % (DY4, Q2)	Payment Available (\$)	Net Payment Earned (\$)						
	Domain 1 Organizational	Complete	5.00	5.00	100%	20%									
Domain 1	Project Implementation Speed	N/A	0.00	0.00	0%		20%	182,253	182,253						
	Patient Engagement Speed	Complete	1.00	1.00	100%										
	Domain 1 Subtotal		6.00	6.00	100%	20%	20%	182,253	182,253						
Domain 2	Domain 2 Pay for Reporting (P4R)	Complete	15.00	15.00	100%	8%	8%	72,901	72,901						
Domain 2	Domain 2 Pay for Performance (P4P)	Complete	7.67	2.00	26%	72%	72%	656,111	171,159						
	Domain 2 Subtotal			17.00	75%	80%	80%	729,012	244,060						
	Total	Complete	28.67	23.00	80%	100%	100%	911,265	426,313						

Total Project 2.b.iv AVs Awarded: 23 out of 28.6666666666

Hide Reviewer Comments

	Domain 1 Project Milestones - Project 2.b.iv						
AV Driving	Project Requirement and Metric/Deliverable	Required	Committed	Milestone	Reviewer Status	AVs	
		Due Date	Due Date	Status		Awarded	
	Module 1 - Major risks to implementation and mitigation strategies	Ongoing	N/A	In Process	Pass & Ongoing	N/A	
	Enter Reviewer Comment						



•	Module 2 - Project Implementation Speed	3/31/2017	3/31/2017	Completed	Pass & Complete	0.00
	Enter Reviewer Comment					
	Module 3 - Patient Engagement Speed	Ongoing	N/A	In Process	Pass & Ongoing	1
	Enter Reviewer Comment					
Total					1.00	

	Domain 1 Project Prescribed Milestones - Project 2.b.iv						
AV Driving	Project Requirement and Metric/Deliverable	Required Due Date	Committed Due Date	Milestone Status	Reviewer Status	AVs Awarded	
	Develop standardized protocols for a Care Transitions Intervention Model with all participating hospitals, partnering with a home care service or other appropriate community agency.	3/31/2017	3/31/2017	Completed	Pass & Complete	N/A	
	Enter Revie	wer Commer	nt				
	2. Engage with the Medicaid Managed Care Organizations and Health Homes to develop transition of care protocols that will ensure appropriate post-discharge protocols are followed.	9/30/2017	9/30/2017	Completed	Pass & Complete	N/A	
	Enter Reviewer Comment						
	3. Ensure required social services participate in the project.	9/30/2017	9/30/2017	Completed	Pass & Complete	N/A	
	Enter Reviewer Comment						
	4. Transition of care protocols will include early notification of planned discharges and the ability of the transition care manager to visit the patient in the hospital to develop the transition of care services.	3/31/2017	3/31/2017	Completed	Pass & Complete	N/A	
	Enter Reviewer Comment						



Print

5. Protocols will include care record transitions with timely updates provided to the members' providers, particularly primary care provider.	3/31/2017	3/31/2017	Completed	Pass & Complete	N/A
Enter Revie	wer Commen	t			
6. Ensure that a 30-day transition of care period is established.	3/31/2017	3/31/2017	Completed	Pass & Complete	N/A
Enter Reviewer Comment					
7. Use EHRs and other technical platforms to track all patients engaged in the project.	3/31/2017	3/31/2017	Completed	Pass & Complete	N/A
Enter Reviewer Comment					
Total					0.00

	Domain 2 Pay for Reporting - Project 2.b.iv					
AV Driving	Measure	Reviewer Status	AVs Awarded			
	Adult Access to Preventive or Ambulatory Care - 20 to 44 years	Pass & Ongoing	0.3333333			
	Enter Reviewer Comment					
	Adult Access to Preventive or Ambulatory Care - 45 to 64 years	Pass & Ongoing	0.3333333			
	Enter Reviewer Comment					
	Adult Access to Preventive or Ambulatory Care - 65 and older	Pass & Ongoing	0.3333333			
	Enter Reviewer Comment					
	CAHPS Measures - Care Coordination with provider up-to-date about care received from other providers	Pass & Ongoing	1			
	Enter Reviewer Comment					



Print

Children's Access to Primary Care- 12 to 24 months	Pass & Ongoing	0.25
Enter Reviewer Comment		
Children's Access to Primary Care- 25 months to 6 years	Pass & Ongoing	0.25
Enter Reviewer Comment		
Children's Access to Primary Care- 7 to 11 years	Pass & Ongoing	0.25
Enter Reviewer Comment		
Children's Access to Primary Care- 12 to 19 years	Pass & Ongoing	0.25
Enter Reviewer Comment		
Getting Timely Appointments, Care and information (Q6, 8, 10, and 12)	Pass & Ongoing	1
Enter Reviewer Comment		
H-CAHPS – Care Transition Metrics	Pass & Ongoing	1
Enter Reviewer Comment		
Medicaid Spending on ER and Inpatient Services ±	Pass & Ongoing	1
Enter Reviewer Comment		
Medicaid spending on Primary Care and community based behavioral health care	Pass & Ongoing	1
Enter Reviewer Comment		



	PDI 90– Composite of all measures +/-	Pass & Ongoing	1
,	Enter Reviewer Comment		
	Percent of eligible providers with participating agreements with RHIOs, meeting Meaningful Use criteria and able to participate in bidirectional exchange	Pass & Ongoing	1
	Enter Reviewer Comment		
\	Percent of PCP meeting PCMH (NCQA) or Advance Primary Care (SHIP) standards	Pass & Ongoing	1
,	Enter Reviewer Comment		
	Percent of total Medicaid provider reimbursement received through sub-capitation or other forms of non-FFS reimbursement	Pass & Ongoing	1
,	Enter Reviewer Comment		
\	Potentially Avoidable Emergency Room Visits	Pass & Ongoing	1
,	Enter Reviewer Comment		
	Potentially Avoidable Readmissions	Pass & Ongoing	1
	Enter Reviewer Comment		
\	PQI 90 – Composite of all measures +/-	Pass & Ongoing	1
	Enter Reviewer Comment		
	Primary Care - Length of Relationship - Q3	Pass & Ongoing	0.5
	Enter Reviewer Comment		



New York State Department of Health Delivery System Reform Incentive Payment (DSRIP) Program


Save & Return	
Dulint	

Achievement Value (AV) Scorecard DY4, Q2 January 1, 2018 - March 31, 2018 (Payment Quarter)

North Country Initiative - Samaritan - Project 2.b.iv

Primary Care - Usual Source of Care - Q4	Pass & Ongoing	0.5
Enter Reviewer Comment		
Total		15.00

Domain 2 Pay for Performance - Project 2.b.iv





Print

Achievement Value (AV) Scorecard DY4, Q2 January 1, 2018 - March 31, 2018 (Payment Quarter)

North Country Initiative - Samaritan - Project 2.d.i

Project Snapshot					
Project Domain System Transformation Projects (Domain 2)					
Project ID 2.d.i					
	Implementation of Patient Activation Activities to				
Project Title	Engage, Educate and Integrate the uninsured and				
	low/non-utilizing Medicaid populations into				

Payment Snapshot	
DY4, Q2 Payment Available	\$ 789,510
DY4, Q2 Payment Earned	\$ 600,027

	2.d.i Scoresheet								
Domain	Component	Review Status	AVs Available	Net AVs Awarded	Percentage AV	Domain Funding % (DY4)	Domain Funding % (DY4, Q2)	Payment Available (\$)	Net Payment Earned (\$)
	Domain 1 Organizational	Complete	5.00	5.00	100%	20%	20% 20%	157,902	157,902
Domain 1	Project Implementation Speed	N/A	0.00	0.00	0%				
	Patient Engagement Speed	Complete	1.00	1.00	100%				
	Domain 1 Subtotal		6.00	6.00	100%	20%	20%	157,902	157,902
Damain 2	Domain 2 Pay for Reporting (P4R)	Complete	4.00	4.00	100%	8%	8%	63,161	63,161
Domain 2	Domain 2 Pay for Performance (P4P)	Complete	3.00	2.00	67%	72%	72%	568,447	378,965
Domain 2 Subtotal			7.00	6.00	86%	80%	80%	631,608	442,125
Total Complete		13.00	12.00	92%	100%	100%	789,510	600,027	

Total Project 2.d.i AVs Awarded: 12 out of 13

Hide Reviewer Comments

	Domain 1 Project Milestones - Project 2.d.i							
AV Driving	Project Requirement and Metric/Deliverable	Required Due Date	Committed Due Date	Milestone Status	Reviewer Status	AVs Awarded		
		Due Date	Due Date	Status		Awarueu		
•	Module 1 - Major risks to implementation and mitigation strategies	Ongoing	N/A	In Process	Pass & Ongoing	N/A		
	Enter Reviewer Comment							



Print

	Module 2 - Project Implementation Speed	Ongoing	N/A	Completed	Pass & Ongoing	0.00	
	Module 3 - Patient Engagement Speed	Ongoing	N/A	In Process	Pass & Ongoing	1	
	Enter Reviewer Comment						
Total						1.00	

	Domain 1 Project Prescribed N	1ilestones - P	roject 2.d.i				
AV Driving		Required Due Date	Committed Due Date	Milestone Status	Reviewer Status	AVs Awarded	
	 Contract or partner with community-based organizations (CBOs) to engage target populations using PAM® and other patient activation techniques. The PPS must provide oversight and ensure that engagement is sufficient and appropriate. 	3/31/2018	3/31/2018	Completed	Pass & Complete	N/A	
	Enter Revie	wer Commer	nt				
	2. Establish a PPS-wide training team, comprised of members with training in PAM® and expertise in patient activation and engagement.	3/31/2017	3/31/2017	Completed	Pass & Complete	N/A	
	Enter Reviewer Comment						
	3. Identify UI, NU, and LU "hot spot" areas (e.g., emergency rooms). Contract or partner with CBOs to perform outreach within the identified "hot spot" areas.	3/31/2017	3/31/2017	Completed	Pass & Complete	N/A	
	Enter Reviewer Comment						
	4. Survey the targeted population about healthcare needs in the PPS' region.	3/31/2017	3/31/2017	Completed	Pass & Complete	N/A	
	Enter Reviewer Comment						



	5. Train providers located within "hot spots" on patient activation techniques, such as shared decision-making, measurements of health literacy, and cultural competency.	3/31/2018	3/31/2018	Completed	Pass & Complete	N/A	
	Enter Reviewer Comment						
	6. Obtain list of PCPs assigned to NU and LU enrollees from MCOs. Along with the member's MCO and assigned PCP, reconnect beneficiaries to his/her designated PCP (see outcome measurements in #10).	3/31/2017	3/31/2017	Completed	Pass & Complete	N/A	
	Enter Revie	wer Commen	nt				
•	7. Baseline each beneficiary cohort (per method developed by state) to appropriately identify cohorts using PAM® during the first year of the project and again, at set intervals. Baselines, as well as intervals towards improvement, must be set for each cohort at the beginning of each performance period.	3/31/2018	3/31/2018	Completed	Pass & Complete	N/A	
	Enter Revie	wer Commen	nt				
	8. Include beneficiaries in development team to promote preventive care.	3/31/2017	3/31/2017	Completed	Pass & Complete	N/A	
	Enter Reviewer Comment						
	9. Measure PAM® components	3/31/2018	3/31/2018	Completed	Pass & Complete	N/A	
	Enter Reviewer Comment						
	10. Increase the volume of non-emergent (primary, behavioral, dental) care provided to UI, NU, and LU persons.	3/31/2018	3/31/2018	Completed	Pass & Complete	N/A	
	Enter Reviewer Comment						
•	11. Contract or partner with CBOs to develop a group of community navigators who are trained in connectivity to healthcare coverage, community healthcare resources (including for primary and preventive services) and patient education.	3/31/2018	3/31/2018	Completed	Pass & Complete	N/A	



	Enter Revie	wer Commer	nt			
	12. Develop a process for Medicaid recipients and project participants to report complaints and receive customer service.	3/31/2017	3/31/2017	Completed	Pass & Complete	N/A
	Enter Revie	wer Commer	nt			
	13. Train community navigators in patient activation and education, including how to appropriately assist project beneficiaries using the PAM®.	3/31/2017	3/31/2017	Completed	Pass & Complete	N/A
	Enter Revie	wer Commer	nt			
•	14. Ensure direct hand-offs to navigators who are prominently placed at "hot spots," partnered CBOs, emergency departments, or community events, so as to facilitate education regarding health insurance coverage, age-appropriate primary and preventive healthcare services and	3/31/2018	3/31/2018	Completed	Pass & Complete	N/A
	Enter Reviewer Comment					
	15. Inform and educate navigators about insurance options and healthcare resources available to UI, NU, and LU populations.	3/31/2018	3/31/2018	Completed	Pass & Complete	N/A
	Enter Reviewer Comment					
	16. Ensure appropriate and timely access for navigators when attempting to establish primary and preventive services for a community	3/31/2018	3/31/2018	Completed	Pass & Complete	N/A
	Enter Reviewer Comment					
	17. Perform population health management by actively using EHRs and other IT platforms, including use of targeted patient registries, to track all patients engaged in the project.	3/31/2017	3/31/2017	Completed	Pass & Complete	N/A
	Enter Revie	wer Commer	nt			
	Total					



Print

AV Driving	Measure	Reviewer Status	AVs Awarded
	C&G CAHPS by PPS for uninsured- Getting timely appointments, care, and information	Pass & Ongoing	0.25
	Enter Reviewer Comment		
	C&G CAHPS by PPS for uninsured- Patients' rating of the provider (or doctor)	Pass & Ongoing	0.25
	Enter Reviewer Comment		
	C&G CAHPS by PPS for uninsured- How well providers (or doctors) communicate with patients	Pass & Ongoing	0.25
	Enter Reviewer Comment		
	C&G CAHPS by PPS for uninsured- Helpful, courteous, and respectful office staff	Pass & Ongoing	0.25
	Enter Reviewer Comment		
	ED use by uninsured	Pass & Ongoing	1
	Enter Reviewer Comment		
	PAM Level	Pass & Ongoing	1
	Enter Reviewer Comment		
	Use of primary and preventive care services Percent of attributed Medicaid members with no claims history for primary care and preventive services in measurement year compared to same in baseline year	Pass & Ongoing	1
	Enter Reviewer Comment		
	Total		4.00



New York State Department of Health Delivery System Reform Incentive Payment (DSRIP) Program

Save & Return
Print

AV Driving	Measure	Reviewer Status	Avardad
	C&G CAHPS by PPS for uninsured- Getting timely appointments, care, and information	Fail	0
	Enter Reviewer Comment		
	C&G CAHPS by PPS for uninsured- Patients' rating of the provider (or doctor)	Fail	0
	Enter Reviewer Comment		
	C&G CAHPS by PPS for uninsured- How well providers (or doctors) communicate with patients	Fail	0
	Enter Reviewer Comment		
	C&G CAHPS by PPS for uninsured- Helpful, courteous, and respectful office staff	Fail	0
	Enter Reviewer Comment		
	ED use by uninsured	Pass & Ongoing	1
	Enter Reviewer Comment		
	PAM Level	N/A	N/A
	Enter Reviewer Comment		
	Use of primary and preventive care services Percent of attributed Medicaid members with no claims history	Pass & Ongoing	1
	Enter Reviewer Comment		
	Total		2.00





Print

Achievement Value (AV) Scorecard DY4, Q2 January 1, 2018 - March 31, 2018 (Payment Quarter)

North Country Initiative - Samaritan - Project 3.a.i

	Project Snapshot								
Project Domain	Clinical Improvement Projects (Domain 3)								
Project ID	3.a.i								
Project Title	Integration of primary care and behavioral health services								

Payment Snapshot	
DY4, Q2 Payment Available	\$ 810,849
DY4, Q2 Payment Earned	\$ 364,882

			3.a.i Scores	heet						
Domain	Component	Review Status	AVs Available	Net AVs Awarded	Percentage AV	Domain Funding % (DY4)	Domain Funding % (DY4, Q2)	Payment Available (\$)	Net Payment Earned (\$)	
	Domain 1 Organizational	Complete	5.00	5.00	100%	20%				
Domain 1	Project Implementation Speed	N/A	0.00	0.00	0%		20%	162,170	162,170	
	Patient Engagement Speed	Complete	1.00	1.00	100%					
	Domain 1 Subtotal		6.00	6.00	100%	20%	20%	162,170	162,170	
Domain 3	Domain 3 Pay for Reporting (P4R)	Complete	2.00	2.00	100%	10%	10%	81,085	81,085	
Domain 3	Domain 3 Pay for Performance	Complete	7.00	1.50	21%	70%	70%	567,594	121,627	
	Domain 3 Subtotal			3.50	39%	80%	80%	648,679	202,712	
	Total	Complete	15.00	9.50	63%	100%	100%	810,849	364,882	

Total Project 3.a.i AVs Awarded: 9.5 out of 15

Hide Reviewer Comments

	Domain 1 Project Milestones - Project 3.a.i								
AV Driving	Project Requirement and Metric/Deliverable	Required Due Date	Committed Due Date	Milestone Status	Reviewer Status	AVs Awarded			
	Module 1 - Major risks to implementation and mitigation strategies	Ongoing	N/A	In Process	Pass & Ongoing	N/A			
	Enter Reviewer Comment								



Print

Module 2 - Project Implementation Speed	Ongoing	N/A	In Process	Pass & Ongoing	0.00			
Enter Reviewer Comment								
Module 3 - Patient Engagement Speed	Ongoing	N/A	In Process	Pass & Ongoing	1			
Enter Reviewer Comment								
Total					1			

		Domain 1 Project Prescribed Milestones	- Project 3.a	i.i Models 1,	2 and 3				
		✓ 3.a.i Model 1 ✓ 3.a.i M	Model 2	✓ 3.a.i Model 3	:				
Model	AV Driving	Project Requirement and Metric/Deliverable	Required Due Date	Committed Due Date	Milestone Status	Reviewer Status	AVs Awarded		
		1. Co-locate behavioral health services at primary care practice sites. All participating primary care practices must meet 2014 NCQA level 3 PCMH or Advance Primary Care Model standards by DY 3.	3/31/2018	3/31/2018	Completed	Pass & Complete	N/A		
		Enter Reviewer Comment							
		Develop collaborative evidence-based standards of care including medication management and care engagement process.	3/31/2017	3/31/2017	Completed	Pass & Complete	N/A		
3.a.i Model 1		Enter Reviewer Comment							
	•	3. Conduct preventive care screenings, including behavioral health screenings (PHQ-2 or 9 for those screening positive, SBIRT) implemented for all patients to identify unmet needs.	3/31/2018	3/31/2018	Completed	Pass & Complete	N/A		
		Ent	Enter Reviewer Comment						
		4. Use EHRs or other technical platforms to track all patients engaged in this project.	3/31/2017	3/31/2017	Completed	Pass & Complete	N/A		



Print

		•								
		En	ter Reviewer	Comment						
		5. Co-locate primary care services at behavioral health sites.	3/31/2018	3/31/2018	Completed	Pass & Complete	N/A			
		Enter Reviewer Comment								
		6. Develop collaborative evidence-based standards of care including medication management and care engagement process.	3/31/2017	3/31/2017	Completed	Pass & Complete	N/A			
		En	ter Reviewer	Comment						
3.a.i Model 2	•	7. Conduct preventive care screenings, including behavioral health screenings (PHQ-2 or 9 for those screening positive, SBIRT) implemented for all patients to identify unmet needs.	3/31/2018	3/31/2018	Completed	Pass & Complete	N/A			
		Enter Reviewer Comment								
		8. Use EHRs or other technical platforms to track all patients engaged in this project.	3/31/2017	3/31/2017	Completed	Pass & Complete	N/A			
		Enter Reviewer Comment								
		9. Implement IMPACT Model at Primary Care Sites.	3/31/2018	3/31/2018	Completed	Pass & Complete	N/A			
		En	ter Reviewer	Comment						
		10. Utilize IMPACT Model collaborative care standards, including developing coordinated evidence-based care standards and policies and procedures for care engagement.	3/31/2017	3/31/2017	Completed	Pass & Complete	N/A			
		En	ter Reviewer	Comment						
		11. Employ a trained Depression Care Manager meeting requirements of the IMPACT model.	3/31/2017	3/31/2017	Completed	Pass & Complete	N/A			



1								
		Enter Reviewer Comment						
3.a.i Model 3		12. Designate a Psychiatrist meeting requirements of the IMPACT Model.	3/31/2017	3/31/2017	Completed	Pass & Complete	N/A	
		Ent	er Reviewer	Comment				
	13. Measure outcomes as required in the IMPACT Model. 3/31/2018 3/31/2018 Completed Pass & Complete							
		Enter Reviewer Comment						
		14. Provide "stepped care" as required by the IMPACT Model.	3/31/2018	3/31/2018	Completed	Pass & Complete	N/A	
		Ent	er Reviewer	Comment				
		15. Use EHRs or other technical platforms to track all patients engaged in this project.	3/31/2017	3/31/2017	Completed	Pass & Complete	N/A	
		Enter Reviewer Comment						
		Total					0	

	Domain 3 Pay for Performance and Pay for Reporting						
AV Driving	Measure	Reviewer Status	AVs Awarded				
	Follow-up care for Children Prescribed ADHD Medications - Continuation Phase	Pass & Ongoing	0.5				
	P4R Measure DY3Q4						
	Follow-up care for Children Prescribed ADHD Medications - Initiation Phase	Pass & Ongoing	0.5				
	P4R Measure DY3Q4						
	Screening for Clinical Depression and follow-up	Pass & Ongoing	1				



Achievement Value (AV) Scorecard DY4, Q2 January 1, 2018 - March 31, 2018 (Payment Quarter)

North Country Initiative - Samaritan - Project 3.a.i

P4R Measure DY3Q4

Total 2.00

	Domain 3 Pay for Performance and Pay for Reporting		AVS
V Driving		Reviewer Status	Awarda
	Adherence to Antipsychotic Medications for People with Schizophrenia	Pass & Ongoing	1
	P4P Measure DY3Q4		
	Antidepressant Medication Management - Effective Acute Phase Treatment	Pass & Ongoing	0.5
	P4P Measure DY3Q4		
	Antidepressant Medication Management - Effective Continuation Phase Treatment	Fail	0
	P4P Measure DY3Q4		
	Cardiovascular Monitoring for People with Cardiovascular Disease and Schizophrenia	N/A	N/A
	P4P Measure DY3Q4		
	Diabetes Monitoring for People with Diabetes and Schizophrenia	Fail	0
	P4P Measure DY3Q4		
	Diabetes Screening for People with Schizophrenia or Bipolar Disease who are Using Antipsychotic Medication	Fail	0
	P4P Measure DY3Q4		
	Follow-up after hospitalization for Mental Illness - within 30 days	Fail	0
	P4P Measure DY3Q4		
	Follow-up after hospitalization for Mental Illness - within 7 days	Fail	0
	P4P Measure DY3Q4		
	Engagement of Alcohol and Other Drug Dependence Treatment (initiation and 2 visits within 44 days)	Fail	0
	P4P Measure DY3Q4		
	Initiation of Alcohol and Other Drug Dependence Treatment (1 visit within 14 days)	Fail	0
	P4P Measure DY3Q4		
	Potentially Preventable Emergency Department Visits (for persons with BH diagnosis) ±	Please Select	0
	P4P Measure DY3Q4		
	Total		1.50



Print

Achievement Value (AV) Scorecard DY4, Q2 January 1, 2018 - March 31, 2018 (Payment Quarter)

North Country Initiative - Samaritan - Project 3.b.i

Project Snapshot						
Project Domain	Clinical Improvement Projects (Domain 3)					
Project ID	3.b.i					
Project Title	Evidence-based strategies for disease management in high risk/affected populations. (adult only)					

Payment Snapshot	
DY4, Q2 Payment Available	\$ 179,376
DY4, Q2 Payment Earned	\$ 179,376

	3.b.i Scoresheet														
Domain	Component	Review Status	AVs Available	Net AVs Awarded	Percentage AV	Domain Funding % (DY4)	Domain Funding % (DY4, Q2)	Payment Available (\$)	Net Payment Earned (\$)						
	Domain 1 Organizational	Complete	5.00	5.00	100%	20%	20% 67%	119,584							
Domain 1	Project Implementation Speed	N/A	0.00	0.00	0%				119,584						
	Patient Engagement Speed	Complete	1.00	1.00	100%										
	Domain 1 Subtotal		6.00	6.00	100%	20%	67%	119,584	119,584						
Damain 2	Domain 3 Pay for Reporting (P4R)	Camanlata	8.00	8.00	100%	10%	33%	59,792	59,792						
Domain 3	Domain 3 Pay for Performance (P4P)	Complete	0.00	0.00	N/A	70%	0%	-	-						
	Domain 3 Subtotal			8.00	100%	80%	33%	59,792	59,792						
	Total	Complete	14.00	14.00	100%	100%	100%	179,376	179,376						

Total Project 3.b.i AVs Awarded: 14 out of 14

Hide Reviewer Comments

	Domain 1 Project Milestones - Project 3.b.i							
AV Driving	Project Requirement and Metric/Deliverable	Required Due Date	Committed Due Date	Milestone Status	Reviewer Status	AVs Awarded		
	Module 1 - Major risks to implementation and mitigation strategies	Ongoing	N/A	In Process	Pass & Ongoing	N/A		
	Enter Reviewer Comment							



Module 2 - Project Implementation Speed	Ongoing	N/A	In Process	Pass & Ongoing	0.00	
Enter Reviewer Comment						
Module 3 - Patient Engagement Speed	Ongoing	N/A	In Process	Pass & Ongoing	1	
Enter Reviewer Comment						
Total						

	Domain 1 Project Prescribed N	lilestones - P	roject 3.b.i				
AV Driving	Project Requirement and Metric/Deliverable	Required Due Date	Committed Due Date	Milestone Status	Reviewer Status	AVs Awarded	
	1. Implement program to improve management of cardiovascular disease using evidence-based strategies in the ambulatory and community care setting.	3/31/2018	3/31/2018	Completed	Pass & Complete	N/A	
	Enter Revie	wer Commer	nt				
	2. Ensure that all PPS safety net providers are actively connected to EHR systems with local health information exchange/RHIO/SHIN-NY and share health information among clinical partners, including direct exchange (secure messaging), alerts and patient record look up, by the end of DY 3.	3/31/2018	3/31/2018	Completed	Pass & Complete	N/A	
	Enter Reviewer Comment						
	3. Ensure that EHR systems used by participating safety net providers meet Meaningful Use and PCMH Level 3 standards and/or APCM by the end of Demonstration Year 3.	3/31/2018	3/31/2018	Completed	Pass & Complete	N/A	
	Enter Reviewer Comment						
	4. Use EHRs or other technical platforms to track all patients engaged in this project.	3/31/2017	3/31/2017	Completed	Pass & Complete	N/A	
	Enter Revie	wer Commer	nt				



5. Use the EHR to prompt providers to complete the 5 A's of tobacco control (Ask, Assess, Advise, Assist, and Arrange).	3/31/2018	3/31/2018	Completed	Pass & Complete	N/A	
Enter Revie	wer Commen	nt				
6. Adopt and follow standardized treatment protocols for hypertension and elevated cholesterol.	3/31/2017	3/31/2017	Completed	Pass & Complete	N/A	
Enter Revie	wer Commen	nt				
7. Develop care coordination teams including use of nursing staff, pharmacists, dieticians and community health workers to address lifestyle changes, medication adherence, health literacy issues, and patient self-efficacy and confidence in self-management.	3/31/2017	3/31/2017	Completed	Pass & Complete	N/A	
Enter Revie	wer Commer	nt				
8. Provide opportunities for follow-up blood pressure checks without a copayment or advanced appointment.	3/31/2018	3/31/2018	Completed	Pass & Complete	N/A	
Enter Reviewer Comment						
9. Ensure that all staff involved in measuring and recording blood pressure are using correct measurement techniques and equipment.	3/31/2017	3/31/2017	Completed	Pass & Complete	N/A	
Enter Revie	wer Commer	nt				
10. Identify patients who have repeated elevated blood pressure readings in the medical record but do not have a diagnosis of hypertension and schedule them for a hypertension visit.	3/31/2018	3/31/2018	Completed	Pass & Complete	N/A	
Enter Revie	wer Commen	nt				
11. 'Prescribe once-daily regimens or fixed-dose combination pills when appropriate.	3/31/2017	3/31/2017	Completed	Pass & Complete	N/A	
Enter Reviewer Comment						
12. Document patient driven self-management goals in the medical record and review with patients at each visit.	3/31/2018	3/31/2018	Completed	Pass & Complete	N/A	



Print			North Count	ry Initiative - Samaritan -	Project 3.b	
Enter Reviewer Comment						
13. Follow up with referrals to community based programs to document participation and behavioral and health status changes.	3/31/2018	3/31/2018	Completed	Pass & Complete	N/A	
Enter Revie	wer Commer	nt				
14. Develop and implement protocols for home blood pressure monitoring with follow up support.	3/31/2017	3/31/2017	Completed	Pass & Complete	N/A	
Enter Reviewer Comment						
15. Generate lists of patients with hypertension who have not had a recent visit and schedule a follow up visit.	3/31/2017	3/31/2017	Completed	Pass & Complete	N/A	
Enter Revie	wer Commer	nt				
16. Facilitate referrals to NYS Smoker's Quitline.	3/31/2017	3/31/2017	Completed	Pass & Complete	N/A	
Enter Reviewer Comment						
17. Perform additional actions including "hot spotting" strategies in high risk neighborhoods, linkages to Health Homes for the highest risk	3/31/2018	3/31/2018	Completed	Pass & Complete	N/A	
Enter Reviewer Comment						
18. Adopt strategies from the Million Hearts Campaign.	3/31/2017	3/31/2017	Completed	Pass & Complete	N/A	
Enter Reviewer Comment						
19. Form agreements with the Medicaid Managed Care organizations serving the affected population to coordinate services under this project.	3/31/2018	3/31/2018	Completed	Pass & Complete	N/A	
Enter Reviewer Comment						
20. Engage a majority (at least 80%) of primary care providers in this project.	3/31/2017	3/31/2017	Completed	Pass & Complete	N/A	



Enter Reviewer Comment	
Total	0.00

Domain 3 Pay for Performance and Pay for Reporting						
AV Driving	Measure	Reviewer Status	AVs Awarded			
	Aspirin Use	Pass & Ongoing	0.5			
	P4R Measure DY3Q4					
	Discussion of Risks and Benefits of Aspirin Use	Pass & Ongoing	0.5			
	P4R Measure DY3Q4					
	Controlling High Blood Pressure	Pass & Ongoing	1			
	P4R Measure DY3Q4					
	Flu Shots for Adults Ages 18 – 64	Pass & Ongoing	1			
	P4R Measure DY3Q4					
	Health Literacy (QHL13, 14, and 16)	Pass & Ongoing	1			
	P4R Measure DY3Q4					
	Medical Assistance with Smoking and Tobacco Use Cessation - Advised to Quit	Pass & Ongoing	0.3333333			
	P4R Measure DY3Q4					
	Medical Assistance with Smoking and Tobacco Use Cessation - Discussed Cessation Medication	Pass & Ongoing	0.3333333			



	P4R Measure DY3Q4					
	Medical Assistance with Smoking and Tobacco Use Cessation - Discussed Cessation Strategies	Pass & Ongoing	0.3333333			
	P4R Measure DY3Q4					
	Statin Therapy for Patients with Cardiovascular Disease - Received Statin Therapy	Pass & Ongoing	0.5			
	P4R Measure DY3Q4					
	Statin Therapy for Patients with Cardiovascular Disease - Statin Adherence 80%	Pass & Ongoing	0.5			
	P4R Measure DY3Q4					
	Prevention Quality Indicator # 8 (Heart Failure) ±	Pass & Ongoing	1			
	P4R Measure in DY3Q4					
	Prevention Quality Indicator # 7 (HTN) ±	Pass & Ongoing	1			
	P4R Measure DY3Q4					
Total 8.00						



Print

Achievement Value (AV) Scorecard DY4, Q2 January 1, 2018 - March 31, 2018 (Payment Quarter)

North Country Initiative - Samaritan - Project 3.c.i

Project Snapshot						
Project Domain Clinical Improvement Projects (Domain 3)						
Project ID	3.c.i					
Project Title	Evidence-based strategies for disease management in high risk/affected populations. (adult only)					

Payment Snapshot						
DY4, Q2 Payment Available	\$	180,731				
DY4, Q2 Payment Earned	\$	180,731				

	3.c.i Scoresheet											
Domain	Component	Review Status	AVs Available	Net AVs Awarded	Percentage AV	Domain Funding % (DY4)	Domain Funding % (DY4, Q2)	Payment Available (\$)	Net Payment Earned (\$)			
	Domain 1 Organizational	Complete	5.00	5.00	100%	20%						
Domain 1	Project Implementation Speed	N/A	0.00	0.00	0%		67%	120,487	120,487			
	Patient Engagement Speed	Complete	1.00	1.00	100%							
	Domain 1 Subtotal		6.00	6.00	100%	20%	67%	120,487	120,487			
Domain 2	Domain 3 Pay for Reporting (P4R)	0 1.	6.00	6.00	100%	10%	33%	60,244	60,244			
Domain 3	Domain 3 Pay for Performance (P4P)	Complete	0.00	0.00	N/A	70%	0%	-	-			
	Domain 2 Subtotal			6.00	100%	80%	33%	60,244	60,244			
	Total	Complete	12.00	12.00	100%	100%	100%	180,731	180,731			

Total Project 3.c.i AVs Awarded: 12 out of 12

	Domain 1 Project Milestones - Project 3.c.i							
AV Driving	Project Requirement and Metric/Deliverable	Required Due Date	Committed Due Date	Revie		AVs Awarded		
	Module 1 - Major risks to implementation and mitigation strategies	Ongoing	N/A	In Process	Pass & Ongoing	N/A		
	Enter Reviewer Comment							



Achievement Value (AV) Scorecard DY4, Q2 January 1, 2018 - March 31, 2018 (Payment Quarter) North Country Initiative - Samaritan - Project 3.c.i

Module 2 - Project Implementation Speed	Ongoing	N/A	In Process	Pass & Ongoing	0.00			
Enter Reviewer Comment								
Module 3 - Patient Engagement Speed	Ongoing	N/A	In Process	Pass & Ongoing	1			
Enter Reviewer Comment								
Total								

	Domain 1 Project Prescribed Milestones - Project 3.c.i								
AV Driving	Project Requirement and Metric/Deliverable	Committed Due Date	Milestone Status	Reviewer Status	AVs Awarded				
	1. Implement evidence-based best practices for disease management, specific to diabetes, in community and ambulatory care settings.	3/31/2018	Completed	Pass & Complete	N/A				
	Enter Reviewer Commer	nt							
	2. Engage at least 80% of primary care providers within the PPS in the implementation of disease management evidence-based best practices.	3/31/2017	Completed	Pass & Complete	N/A				
	Enter Reviewer Comment								
	3. Develop care coordination teams (including diabetes educators, nursing staff, behavioral health providers, pharmacy, community health workers, and Health Home care managers) to improve health literacy, patient self-efficacy, and patient self-management.	3/31/2017	Completed	Pass & Complete	N/A				
	Enter Reviewer Comment								
	4. Develop "hot spotting" strategies, in concert with Health Homes, to implement programs such as the Stanford Model for chronic diseases in high risk neighborhoods. 3/31/2017 Completed Pass & Complete N								
	Enter Reviewer Comment								
	5. Ensure coordination with the Medicaid Managed Care organizations serving the target population.	3/31/2018	Completed	Pass & Complete	N/A				



Achievement Value (AV) Scorecard DY4, Q2 January 1, 2018 - March 31, 2018 (Payment Quarter)

North Country Initiative - Samaritan - Project 3.c.i

Enter Reviewer Comment							
6. Use EHRs or other technical platforms to track all patients engaged in this project. 3/31/2017 Completed Pass & Complete							
Enter Reviewer Comment							
7. Meet Meaningful Use and PCMH Level 3 standards and/or APCM by the end of Demonstration Year 3 for EHR systems used by participating safety net providers.	3/31/2018	Completed	Pass & Complete	N/A			
Enter Reviewer Comment							
Total				0.00			

Domain 3 Pay for Performance and Pay for Reporting						
AV Driving	Measure	Reviewer Status	AVs Awarded			
	Comprehensive Diabetes Care: Hemoglobin A1c (HbA1c) Poor Control (>9.0%) ±	Pass & Ongoing	1			
	P4R Measure in DY3Q4					
	Comprehensive Diabetes screening – All Four Tests (HbA1c, lipid profile, dilated eye exam, nephropathy monitor)	Pass & Ongoing	1			
	P4R Measure in DY3Q4					
	Flu Shots for Adults Ages 18 – 64	Pass & Ongoing	1			
	P4R Measure in DY3Q4					
	Health Literacy (QHL13, 14, and 16)	Pass & Ongoing	1			
	P4R Measure in DY3Q4					
	Medical Assistance with Smoking and Tobacco Use Cessation - Advised to Quit	Pass & Ongoing	0.3333333			



New York State Department of Health Delivery System Reform Incentive Payment (DSRIP) Program

Save & Return

Achievement Value (AV) Scorecard DY4, Q2 January 1, 2018 - March 31, 2018 (Payment Quarter)

North Country Initiative - Samaritan - Project 3.c.i

J.	Print					
	P4R Measure in DY3Q4					
	Medical Assistance with Smoking and Tobacco Use Cessation - Discussed Cessation Medication	Pass & Ongoing	0.3333333			
	P4R Measure in DY3Q4					
	Medical Assistance with Smoking and Tobacco Use Cessation - Discussed Cessation Strategies	Pass & Ongoing	0.3333333			
	P4R Measure in DY3Q4					
	Prevention Quality Indicator # 1 (DM Short term complication) ±	Pass & Ongoing	1			
	P4R Measure in DY3Q4					
	Total		6.00			



Print

Achievement Value (AV) Scorecard DY4, Q2 January 1, 2018 - March 31, 2018 (Payment Quarter)

North Country Initiative - Samaritan - Project 3.c.ii

Project Snapshot						
Project Domain Clinical Improvement Projects (Domain 3)						
Project ID	3.c.ii					
	Implementation of evidence-based strategies in the					
Project Title	community to address chronic disease-primary and					
	secondary prevention strategies (adult only).					

Payment Snapshot						
DY4, Q2 Payment Available	\$	179,219				
DY4, Q2 Payment Earned	\$	179,219				

	3.c.ii Scoresheet										
Domain	Component	Review Status	AVs Available	Net AVs Awarded	Percentage AV	Domain Funding % (DY4)	Domain Funding % (DY4, Q2)	Payment Available (\$)	Net Payment Earned (\$)		
	Domain 1 Organizational	Complete	5.00	5.00	100%	20%					
Domain 1	Project Implementation Speed	N/A	0.00	0.00	0%		67%	119,480	119,480		
	Patient Engagement Speed	Complete	1.00	1.00	100%						
	Domain 1 Subtotal		6.00	6.00	100%	20%	67%	119,480	119,480		
Domain 2	Domain 3 Pay for Reporting (P4R)	6 1.	6.00	6.00	100%	10%	33%	59,740	59,740		
Domain 3	Domain 3 Pay for Performance (P4P)	Complete	0.00	0.00	N/A	70%	0%	-	-		
Domain 3 Subtotal			6.00	6.00	100%	80%	33%	59,740	59,740		
	Total	Complete	12.00	12.00	100%	100%	100%	179,219	179,219		

Total Project 3.c.ii AVs Awarded: 12 out of 12

	Domain 1 Project Milestones - Project 3.c.ii							
AV Driving	Project Requirement and Metric/Deliverable	Required Due Date	Committed Due Date	Milestone Status	Reviewer Status	AVs Awarded		
	Module 1 - Major risks to implementation and mitigation strategies	Ongoing	N/A	In Process	Pass & Ongoing	N/A		
	Enter Reviewer Comment							



Achievement Value (AV) Scorecard DY4, Q2 January 1, 2018 - March 31, 2018 (Payment Quarter) North Country Initiative - Samaritan - Project 3.c.ii

•	Module 2 - Project Implementation Speed	9/30/2016	9/30/2017	Completed	Pass & Ongoing	0.00		
	Enter Reviewer Comment							
•	Module 3 - Patient Engagement Speed	Ongoing	N/A	In Process	Pass & Ongoing	1		
	Enter Reviewer Comment							
Total						1.00		

	Domain 1 Project Prescribed Milestones - Project 3.c.ii							
AV Driving	Project Requirement and Metric/Deliverable	Required Due Date	Committed Due Date	Milestone Status	Reviewer Status	AVs Awarded		
	Implement Center for Disease Control (CDC)-recognized National Diabetes Prevention Programs (NDPP) and/or create partnerships with community sites to refer patients to CDC-recognized programs.	9/30/2016	9/30/2016	Completed	Pass & Complete	N/A		
	Enter Revie	wer Commen	rt					
	2. Use EHRs or other technical platforms to track all patients engaged in this project.	9/30/2016	9/30/2016	Completed	Pass & Complete	N/A		
	Enter Reviewer Comment							
	3. Identify high-risk patients (including those at risk for onset of diabetes or with pre-diabetes) and establish referral process to institutional or community NDPP delivery sites.	9/30/2016	9/30/2016	Completed	Pass & Complete	N/A		
	Enter Reviewer Comment							
	4. Ensure collaboration with PCPs and program sites to monitor progress and provide ongoing recommendations.	9/30/2016	9/30/2016	Completed	Pass & Complete	N/A		
	Enter Reviewer Comment							
	5. Establish lifestyle modification programs including diet, tobacco use, and exercise and medication compliance.	9/30/2016	9/30/2016	Completed	Pass & Complete	N/A		



Achievement Value (AV) Scorecard DY4, Q2 January 1, 2018 - March 31, 2018 (Payment Quarter) North Country Initiative - Samaritan - Project 3.c.ii

	Enter Reviewer Comment					
	6. Ensure coordination with Medicaid Managed Care organizations and Health Homes for eligible/involved patients. providers.	9/30/2016	9/30/2016	Completed	Pass & Complete	N/A
	Enter Reviewer Comment					
Total					0.00	

	Domain 3 Pay for Performance and Pay for Reporting		
AV Driving	Measure	Reviewer Status	AVs Awarded
	Comprehensive Diabetes Care: Hemoglobin A1c (HbA1c) Poor Control (>9.0%) ±	Pass & Ongoing	1
	P4R Measure in DY3Q4		
	Comprehensive Diabetes screening – All Four Tests (HbA1c, lipid profile, dilated eye exam, nephropathy monitor)	Pass & Ongoing	1
	P4R Measure in DY3Q4		
	Flu Shots for Adults Ages 18 – 64	Pass & Ongoing	1
	P4R Measure in DY3Q4		
	Health Literacy (QHL13, 14, and 16)	Pass & Ongoing	1
	P4R Measure in DY3Q4		
	Medical Assistance with Smoking and Tobacco Use Cessation - Advised to Quit	Pass & Ongoing	0.3333333
	P4R Measure in DY3Q4		
	Medical Assistance with Smoking and Tobacco Use Cessation - Discussed Cessation Medication	Pass & Ongoing	0.3333333



New York State Department of Health Delivery System Reform Incentive Payment (DSRIP) Program

Save & Return

Achievement Value (AV) Scorecard DY4, Q2 January 1, 2018 - March 31, 2018 (Payment Quarter)

North Country Initiative - Samaritan - Project 3.c.ii

Print	•	_			
P4R Measure in DY3Q4					
Medical Assistance with Smoking and Tobacco Use Cessation - Discussed Cessation Strategies	Pass & Ongoing	0.3333333			
P4R Measure in DY3Q4					
Prevention Quality Indicator # 1 (DM Short term complication) ±	Pass & Ongoing	1			
P4R Measure in DY3Q4					
Total		6.00			



Print

Achievement Value (AV) Scorecard DY4, Q2 January 1, 2018 - March 31, 2018 (Payment Quarter)

North Country Initiative - Samaritan - Project 4.a.iii

	Project Snapshot				
Project Domain	Domain 4: Population-wide Projects: New York's				
Project ID	4.a.iii				
Project Title	Strengthen Mental Health and Substance Abuse Infrastructure Across Systems				

Payment Snapshot	
DY4, Q2 Payment Available	\$ 459,537
DY4, Q2 Payment Earned	\$ 459,537

	4.a.iii Scoresheet								
Domain	Component	Review Status	AVs Available	Net AVs Awarded	Percentage AV	Domain Funding % (DY4)	Domain Funding % (DY4, Q2)	Payment Available (\$)	Net Payment Earned (\$)
	Domain 1 Organizational	Complete	5.00	5.00	100%	20%	20% 20%	91,907	91,907
Domain 1	Project Implementation Speed	N/A	0.00	0.00	0%				
	Patient Engagement Speed	N/A	0.00	0.00	0%				
	Domain 1 Subtotal		5.00	5.00	100%	20%	20%	91,907	91,907
Domain 4	Domain 4 Pay for Reporting (P4R)	Complete	11.00	11.00	100%	80%	80%	367,630	367,630
Domain 4	Domain 4 Pay for Performance (P4P)	N/A	N/A	N/A	N/A	0%	0%	-	-
	Domain 4 Subtotal		11.00	11.00	100%	80%	80%	367,630	367,630
	Total Complete		16.00	16.00	100%	100%	100%	459,537	459,537

Total Project 4.a.iii AVs Awarded: 16 out of 16

	Domain 4 Pay for Performance and Pay for Reporting - Project 4.a.iii (all Milestones are P4R in DY2)						
AV Driving	Measure	Reviewer Status	AVs Awarded				
	Age-adjusted preventable hospitalizations rate per 10,000 - Aged 18+ years – Ratio of Hispanics to White non-Hispanics	Pass & Ongoing	1				
	Enter Reviewer Comment						



Print

Achievement Value (AV) Scorecard DY4, Q2 January 1, 2018 - March 31, 2018 (Payment Quarter)

North Country Initiative - Samaritan - Project 4.a.iii

Age-adjusted suicide death rate per 100,000	Pass & Ongoing	1
Enter Reviewer Comment		
Percentage of adults with health insurance - Aged 18- 64 years	Pass & Ongoing	1
Enter Reviewer Comment		
Percentage of premature death (before age 65 years)	Pass & Ongoing	1
Enter Reviewer Comment		
Percentage of premature death (before age 65 years) – Ratio of Black non-Hispanics to White non-Hispanics	Pass & Ongoing	1
Enter Reviewer Comment		
Percentage of premature death (before age 65 years) – Ratio of Hispanics to White non-Hispanics	Pass & Ongoing	1
Enter Reviewer Comment		
Age-adjusted percentage of adult binge drinking during the past month	Pass & Ongoing	1
Enter Reviewer Comment		
Age-adjusted percentage of adults who have a regular health care provider - Aged 18+ years	Pass & Ongoing	1
Enter Reviewer Comment		
Age-adjusted percentage of adults with poor mental health for 14 or more days in the last month	Pass & Ongoing	1
Enter Reviewer Comment		
Age-adjusted preventable hospitalizations rate per 10,000 - Aged 18+ years	Pass & Ongoing	1



New York State Department of Health Delivery System Reform Incentive Payment (DSRIP) Program


Save & Return

Print

Achievement Value (AV) Scorecard DY4, Q2 January 1, 2018 - March 31, 2018 (Payment Quarter)

North Country Initiative - Samaritan - Project 4.a.iii

Enter Reviewer Comment				
Age-adjusted preventable hospitalizations rate per 10,000 - Aged 18+ years – Ratio of Black non-Hispanics to White non-Hispanics	Pass & Ongoing	1		
Enter Reviewer Comment				
Total		11.00		





Print

Achievement Value (AV) Scorecard DY4, Q2 January 1, 2018 - March 31, 2018 (Payment Quarter)

North Country Initiative - Samaritan - Project 4.b.ii

Project Snapshot			
Project Domain Domain 4: Population-wide Projects: New York'			
Project ID	4.b.ii		
	Increase Access to High Quality Chronic Disease		
Project Title	Preventive Care and Management in Both Clinical		
	and Community Settings		

Payment Snapshot	
DY4, Q2 Payment Available	\$ 390,607
DY4, Q2 Payment Earned	\$ 390,607

	4.b.ii Scoresheet									
Domain	Component	Review Status	AVs Available	Net AVs Awarded	Percentage AV	Domain Funding % (DY4)	Domain Funding % (DY4, Q2)	Payment Available (\$)	Net Payment Earned (\$)	
	Domain 1 Organizational	Complete	5.00	5.00	100%		20% 78,:			
Domain 1	Project Implementation Speed	N/A	0.00	0.00	0%	20%		78,121	78,121	
	Patient Engagement Speed	N/A	0.00	0.00	0%					
Domain 1 Subtotal			5.00	5.00	100%	20%	20%	78,121	78,121	
Domain 4	Domain 4 Pay for Reporting (P4R)	Complete	17.00	17.00	100%	80%	80%	312,485	312,485	
	Domain 4 Pay for Performance (P4P)	N/A	N/A	N/A	N/A	0%	0%	-	-	
	Domain 4 Subtotal			17.00	100%	80%	80%	312,485	312,485	
Total Complete		22.00	22.00	100%	100%	100%	390,607	390,607		

Total Project 4.b.ii AVs Awarded: 22 out of 22

	Domain 4 Pay for Performance and Pay for Reporting				
AV Driving	Measure	Reviewer Status	AVs Awarded		
	Percentage of premature death (before age 65 years)	Pass & Ongoing	1		
	Enter Reviewer Comment				



Print

Achievement Value (AV) Scorecard DY4, Q2 January 1, 2018 - March 31, 2018 (Payment Quarter)

North Country Initiative - Samaritan - Project 4.b.ii

Percentage of premature death (before age 65 years) – Ratio of Black non-Hispanics to White non-Hispanics	Pass & Ongoing	1
Enter Reviewer Comment		
Percentage of premature death (before age 65 years) – Ratio of Hispanics to White non-Hispanics	Pass & Ongoing	1
Enter Reviewer Comment		
Age-adjusted preventable hospitalizations rate per 10,000 - Aged 18+ years	Pass & Ongoing	1
Enter Reviewer Comment		
Age-adjusted preventable hospitalizations rate per 10,000 - Aged 18+ years – Ratio of Black non-Hispanics to White non-Hispanics	Pass & Ongoing	1
Enter Reviewer Comment		
Age-adjusted preventable hospitalizations rate per 10,000 - Aged 18+ years – Ratio of Hispanics to White non-Hispanics	Pass & Ongoing	1
Enter Reviewer Comment		
Percentage of adults with health insurance - Aged 18- 64 years	Pass & Ongoing	1
Enter Reviewer Comment		
Age-adjusted percentage of adults who have a regular health care provider - Aged 18+ years	Pass & Ongoing	1
Enter Reviewer Comment		
Percentage of adults who are obese	Pass & Ongoing	1
Enter Reviewer Comment		
Percentage of children and adolescents who are obese	Pass & Ongoing	1



Print

Achievement Value (AV) Scorecard DY4, Q2 January 1, 2018 - March 31, 2018 (Payment Quarter)

North Country Initiative - Samaritan - Project 4.b.ii

	Enter Reviewer Comment		
Percentage of cigarette smoking amo	ng adults	Pass & Ongoing	1
	Enter Reviewer Comment		
Percentage of adults who receive a co 75 years	olorectal cancer screening based on the most recent guidelines - Aged 50-	Pass & Ongoing	1
	Enter Reviewer Comment		
Asthma emergency department visit	rate per 10,000	Pass & Ongoing	1
	Enter Reviewer Comment		
Asthma emergency department visit	Asthma emergency department visit rate per 10,000 - Aged 0-4 years		1
	Enter Reviewer Comment		
Age-adjusted heart attack hospitaliza	tion rate per 10,000	Pass & Ongoing	1
	Enter Reviewer Comment		
Rate of hospitalizations for short-terr	n complications of diabetes per 10,000 - Aged 6- 17 years	Pass & Ongoing	1
	Enter Reviewer Comment		
Rate of hospitalizations for short-terr	n complications of diabetes per 10,000 – Aged 18+ years	Pass & Ongoing	1
	Enter Reviewer Comment		
	Total		17.00