

## Achievement Value (AV) Scorecard Bronx Health Access

General Instructions										
Step	Description/Link	Image								
1. Enable Content	Click "Enable Content" at the top of the screen to enable macros.	<b>SECURITY WARNING</b> Macros have been disabled. Enable Content								
2. Review AV Scorecard Overview	The AV scorecard Overview is a summary of the report	Click to Access AV Scorecard Overview								

Functionality									
Step	Description/Link	Image							
1. Print	All tabs include a print button in the upper left hand corner. The AV Scorecard Overview tab also includes a "Print All" button which will print all relevany reports.	Print All							
2. Access Detailed Project Reports and return to AV Scorecard Overview	The AV Scorecard Overview tab is the landing page from which detailed project reports can be viewed. From the AV Scorecard Overview" click the relevant project button to access the project tab. From the project tab click "Save and Return" to access the AV Scorecard Overview	Project Link (fick on the purgle finds below the access seek below the access seek below the access seek formain (= Organizational (AI) Project(1) AV Adjustments (column 1) 2 + a 2 + a							
3. Show or Hide reviewer comments	Each project tab includes a Show/Hide Reviewer Comments button on the left hand side of the screen. Click "Show Reviewer Comments" to show comments and "Hide Reviewer Comments" to hide comments.	Hide Reviewer Comments							



Print All

New York State Department of Health Delivery System Reform Incentive Payment (DSRIP) Program

> Achievement Value (AV) Scorecard Bronx Health Access

PPS Information							
Quarter	DY5, Q4 January 1, 2020 - March 31, 2020 (Payment Quarter)						
PPS	Bronx Health Access						
PPS Number	27						

Achievement Value (AV) Scorecard Summary										
		AV [	Payme	nt Data						
Project Link (click on the purple link below to access each individual project report)	AVs Available	AVs Awarded	AV Adjustment	Net AVs Awarded	DY5, Q4 Payment Available	DY5, Q4 Payment Earned				
Domain I - Organizational (All Projects)	5.00	5.00	0.00	5.00	Organization embedded project's					
2.a.i	20.00	13.00	0.00	13.00	\$ 449,411	\$ 156,845				
2.a.iii	20.00	13.00	0.00	13.00	\$ 335,714	\$ 117,164				
2.b.i	20.00	13.00	0.00	13.00	\$ 275,704	\$ 96,221				
2.b.iv	20.00	13.00	0.00	13.00	\$ 329,565	\$ 115,018				
3.a.i	25.00	19.00	0.00	19.00	\$ 283,979	\$ 130,630				
3.c.i	17.00	12.33	0.00	12.33	\$ 225,247	\$ 67,574				
3.d.ii	13.00	12.00	0.00	12.00	\$ 241,079	\$ 186,836				
3.f.i	11.00	9.00	0.00	9.00	\$ 248,608	\$ 159,109				

NEW YORK STATE Of Health Medicaid Redesign Team		New York State Department of Health Delivery System Reform Incentive Payment (DSRIP) Program								
Print Summary Print All		Achievement Value (AV) Scorecard Bronx Health Access								
4.a.iii	16.00	16.00	0.00	16.00	\$ 172,703	\$ 172,703				
4.c.ii	16.00	16.00	0.00	16.00	\$ 163,986	\$ 163,986				
AV Adjustments (Column F)										
Total	178.00	136.33	0.00	136.33	\$2,725,995	\$1,366,085				



Print

New York State Department of Health Delivery System Reform Incentive Payment (DSRIP) Program

Achievement Value (AV) Scorecard DY5, Q4 January 1, 2020 - March 31, 2020 (Payment Bronx Health Access - Domain 1 Organizational AVs

Domain I Organizational Scoresheet											
Domain I Organizational	<b>Review Status</b>	AVs Available	AVs Awarded	Adjustments	Net AVs	AV					
Workforce Strategy	Complete	1.00	1.00	0.00	1.00	100%					
Section 01 - Budget	Complete	1.00	1.00	0.00	1.00	100%					
Section 02 - Governance	Complete	1.00	1.00	0.00	1.00	100%					
Section 03 - Financial Sustainability	Complete	1.00	1.00	0.00	1.00	100%					
Section 04 - Cultural Competency & Health Literacy	Complete	1.00	1.00	0.00	1.00	100%					
Section 05 - IT Systems and Processes	Complete	N/A	N/A	N/A	N/A	N/A					
Section 06 - Performance Reporting	Complete	N/A	N/A	N/A	N/A	N/A					
Section 07 - Practitioner Engagement	Complete	N/A	N/A	N/A	N/A	N/A					
Section 08 - Population Health Management	Complete	N/A	N/A	N/A	N/A	N/A					
Section 09 - Clinical Integration	Complete	N/A	N/A	N/A	N/A	N/A					
Section 10 - General Project Reporting	Complete	N/A	N/A	N/A	N/A	N/A					
Total	Complete	5.00	5.00	0.00	5.00	100%					

Net Organizational AVs Awarded: 5 out of 5

Hide Reviewer Comments





S	Save & Return Achievement Value (AV) Scorecard DY5, Q4 January 1, 2020 - March 31					
	Print				Bronx	: Health Access - Domain 1 Orgo
	•	1. Define target workforce state (in line with DSRIP program's goals)	N/A	N/A	Completed	Pass & Complete
	•	2. Create a workforce transition roadma for achieving defined target workforce	ap N/A	N/A	Completed	Pass & Complete
Additional Workforce Strategy	•	3. Perform detailed gap analysis betwee current state assessment of workforce and projected future state	en N/A	N/A	Completed	Pass & Complete
Budget Updates						
(non AV- driving)		4. Produce a compensation and benefit analysis, covering impacts on both retrained and redeployed staff, as well a new hires, particularly focusing on full a partial placements	as N/A	N/A	Completed	Pass & Complete
		5. Develop training strategy	N/A	N/A	Completed	Pass & Complete
		Major Risks to Implementation & Risk Mitigation Strategies	N/A	N/A	In Process	Pass & Ongoing



Sa	ve & Re	eturn	Achievement Value (AV) Scorecard DY5, Q4 January 1, 2020 - March 31, 20 Bronx Health Access - Domain 1 Organi					
	Print				Bronx	Health Access - Domain 1 Orgo		
-	•	Major Dependencies on Organizational Workstreams	N/A	N/A	In Process	Pass & Ongoing		
litional rkforce	•	Roles and Responsibilities	N/A	N/A	In Process	Pass & Ongoing		
ategy pic Areas	•	Key Stakeholders	N/A	N/A	In Process	Pass & Ongoing		
-	•	IT Expectations	N/A	N/A	In Process	Pass & Ongoing		
-	•	Progress Reporting	N/A	N/A	In Process	Pass & Ongoing		
			<b>T</b> - 4 - 1					
			Total					

Section 01 - Budget **Required Due Committed Due** Process AV Milestone **Reviewer Status** AV Awarded Milestone Measure Driving Date Date Status Pass & Complete Module 1.1 - PPS Budget Report (Baseline) Ongoing N/A Completed



New York State Department of Health Delivery System Reform Incentive Payment (DSRIP) Program

1

Achievement Value (AV) Scorecard DY5, Q4 January 1, 2020 - March 31, 2020 (Payment

	Print				Bronx	Health Access - Domain 1 Org
		Module 1.2 - PPS Budget Report (Quarterl	y Ongoing	N/A	In Process	Pass & Ongoing
Quarterly Project						
Reports, Project		Module 1.3 - PPS Flow of Funds (Baseline)	Ongoing	N/A	Completed	Pass & Complete
Budget and Flow of						
Funds		Module 1.4 - PPS Flow of Funds (Quarterly	) Ongoing	N/A	In Process	Pass & Ongoing
		Quarterly Progress Reports	N/A	N/A	In Process	Pass & Ongoing

Total

	Section 02 - Governance									
Process Measure	AV Driving	Milestone	Required Due Date	Committed Due Date	Milestone Status	Reviewer Status	AV Awarded			
		1. Finalize governance structure and sub- committee structure	9/30/2015	N/A	Completed	Pass & Complete				
Governance		2. Establish a clinical governance structure, including clinical quality	12/31/2015	N/A	Completed	Pass & Complete				
Structure		committees for each DSRIP project								



New York State Department of Health Delivery System Reform Incentive Payment (DSRIP) Program

Achievement Value (AV) Scorecard DY5, Q4 January 1, 2020 - March 31, 2020 (Payment

	3. Finalize bylaws and policies or Committee Guidelines where applicable	9/30/2015	N/A	Completed	Pass & Complete
	4. Establish governance structure reporting and monitoring processes	12/31/2015	N/A	Completed	Pass & Complete
•	5. Finalize community engagement plan, including communications with the public and non-provider organizations (e.g. schools, churches, homeless services,	N/A	N/A	Completed	Pass & Complete
	6. Finalize partnership agreements or contracts with CBOs	N/A	N/A	Completed	Pass & Complete
•	<ol> <li>Finalize agency coordination plan aimed at engaging appropriate public sector agencies at state and local levels (e.g. local departments of health and</li> </ol>	N/A	N/A	Completed	Pass & Complete
	8. Finalize workforce communication and engagement plan	N/A	N/A	Completed	Pass & Complete
_		4. Establish governance structure reporting and monitoring processes         5. Finalize community engagement plan, including communications with the public and non-provider organizations (e.g. schools, churches, homeless services, schools, churches, homeless services,         6. Finalize partnership agreements or contracts with CBOs         7. Finalize agency coordination plan aimed at engaging appropriate public sector agencies at state and local levels (e.g. local departments of health and         8. Finalize workforce communication and	4. Establish governance structure reporting and monitoring processes       12/31/2015         5. Finalize community engagement plan, including communications with the public and non-provider organizations (e.g. schools, churches, homeless services, schools, churches, homeless services, schools, churches, homeless services, schools, churches, homeless services, services, schools, churches, homeless services, schools, churches, homeless services, services, schools, churches, homeless services, schools, churches, homeless, service, schools, churches, homeless, service, schools, churches, homeless, service, schools, churches, homeless, service, schools, churches, schools, churches, homeless, service, schools, churches, schools, churches, schools, churches, schools, churches, schools, schools, schools, churches, schools,	4. Establish governance structure reporting and monitoring processes       12/31/2015       N/A         5. Finalize community engagement plan, including communications with the public and non-provider organizations (e.g. schools, churches, homeless services,       N/A       N/A         6. Finalize partnership agreements or contracts with CBOs       N/A       N/A       N/A         7. Finalize agency coordination plan aimed at engaging appropriate public sector agencies at state and local levels (e.g. local departments of health and       N/A       N/A         8. Finalize workforce communication and       N/A       N/A	4. Establish governance structure reporting and monitoring processes       12/31/2015       N/A       Completed         5. Finalize community engagement plan, including communications with the public and non-provider organizations (e.g. schools, churches, homeless services,       N/A       N/A       Completed         6. Finalize partnership agreements or contracts with CBOs       N/A       N/A       Completed         7. Finalize agency coordination plan aimed at engaging appropriate public sector agencies at state and local levels (e.g. local departments of health and       N/A       N/A       Completed         8. Finalize workforce communication and       N/A       N/A       Completed



New York State Department of Health Delivery System Reform Incentive Payment (DSRIP) Program

Achievement Value (AV) Scorecard DY5, Q4 January 1, 2020 - March 31, 2020 (Payment

	Print				Bronx	Health Access - Domain 1 Orga	inizational AVs
		9. Inclusion of CBOs in PPS Implementation	N/A	N/A	Completed	Pass & Complete	
		Major Risks to Implementation & Risk Mitigation Strategies	N/A	N/A	In Process	Pass & Ongoing	
		Major Dependencies on Organizational Workstreams	N/A	N/A	In Process	Pass & Ongoing	
		Roles and Responsibilities	N/A	N/A	In Process	Pass & Ongoing	
Additional Governance							N/A
Topic Areas		Key Stakeholders	N/A	N/A	In Process	Pass & Ongoing	N/A
		IT Expectations	N/A	N/A	In Process	Pass & Ongoing	
		Progress Reporting	N/A	N/A	In Process	Pass & Ongoing	
			Total				1

Section 03 - Financial Sustainability



Save & Return

Print

Achievement Value (AV) Scorecard DY5, Q4 January 1, 2020 - March 31, 2020 (Payment Bronx Health Access - Domain 1 Organizational AVs

Process Measure	AV Driving	Milestone	Required Due Date	Committed Due Date	Milestone Status	Reviewer Status	AV Awarded
		1. Finalize PPS finance structure, including reporting structure	12/31/2015	N/A	Completed	Pass & Complete	
		2. Perform network financial health current state assessment and develop financial sustainability strategy to address key issues.	3/31/2016	N/A	Completed	Pass & Complete	
Financial							
Stability Update		<ol> <li>Finalize Compliance Plan consistent with New York State Social Services Law 363-d</li> </ol>	12/31/2015	N/A	Completed	Pass & Complete	1
		4. Develop a Value Based Needs Assessment "VNA"	3/31/2017	N/A	Completed	Pass & Complete	
				•			
		Major Risks to Implementation & Risk Mitigation Strategies	N/A	N/A	In Process	Pass & Ongoing	
		Major Dependencies on Organizational Workstreams	N/A	N/A	In Process	Pass & Ongoing	



Pass & Ongoing Roles and Responsibilities N/A N/A In Process Additional Financial N/A Stability N/A Pass & Ongoing Key Stakeholders N/A In Process Topic Areas IT Expectations N/A N/A In Process Pass & Ongoing N/A N/A Progress Reporting Pass & Ongoing In Process Total 1

Achievement Value (AV) Scorecard DY5, Q4 January 1, 2020 - March 31, 2020 (Payment Bronx Health Access - Domain 1 Organizational AVs

		Section 04	- Cultural Compe	tency & Health I	Literacy		
Process Measure	AV Driving	Milestone	Required Due Date	Committed Due Date	Milestone Status	Reviewer Status	AV Awarded
		<ol> <li>Finalize cultural competency / health literacy strategy.</li> </ol>	12/31/2015	N/A	Completed	Pass & Complete	
Cultural Competency /Health Literacy		2. Develop a training strategy focused on addressing the drivers of health disparities (beyond the availability of language- appropriate material).	6/30/2016	N/A	Completed	Pass & Complete	1

Save & Return Print



New York State Department of Health Delivery System Reform Incentive Payment (DSRIP) Program

Achievement Value (AV) Scorecard DY5, Q4 January 1, 2020 - March 31, 2020 (Payment

	Print				Bronx	Health Access - Domain 1 Orga	•
		Major Risks to Implementation & Risk Mitigation Strategies	N/A	N/A	In Process	Pass & Ongoing	
		Major Dependencies on Organizational	N/A	N/A	In Process	Pass & Ongoing	
	•	Workstreams	,	, 			
Additional Cultural		Roles and Responsibilities	N/A	N/A	In Process	Pass & Ongoing	
Competency /Health Literacy		Key Stakeholders	N/A	N/A	In Process	Pass & Ongoing	Ν
Topic Areas							
		IT Expectations	N/A	N/A	In Process	Pass & Ongoing	
		Progress Reporting	N/A	N/A	In Process	Pass & Ongoing	
	-		Total				

		Sec	tion 05 - IT Syster	ns and Processe	S		
Process	AV	Milestone	Required Due	<b>Committed Due</b>	Milestone	Reviewer Status	AV Awarded
Measure	Driving	Whiestone	Date	Date	Status	Neviewei Status	AV Awarueu



S	ave & R	eturn	Achievem	ent Value (AV) S		Q4 January 1, 2020 - March 31, 2	
	Prin				Bronx	Health Access - Domain 1 Orga	inizational AVs
	•	1. Perform current state assessment of IT capabilities across network, identifying any critical gaps, including readiness for data sharing and the implementation of interoperable IT platform(s).	6/30/2016	N/A	Completed	Pass & Complete	
		2. Develop an IT Change Management Strategy.	12/31/2015	N/A	Completed	Pass & Complete	
IT Systems and Processes		3. Develop roadmap to achieving clinical data sharing and interoperable systems across PPS network	6/30/2016	N/A	Completed	Pass & Complete	N/A
		4. Develop a specific plan for engaging attributed members in Qualifying Entities	12/31/2016	N/A	Completed	Pass & Complete	
		5. Develop a data security and confidentiality plan.	N/A	N/A	In Process	Pass & Ongoing	
		Major Risks to Implementation & Risk Mitigation Strategies	N/A	N/A	In Process	Pass & Ongoing	
		Major Dependencies on Organizational Workstreams	N/A	N/A	In Process	Pass & Ongoing	



0

Sa	ave & Re	eturn	Achievement Value (AV) Scorecard DY5, Q4 January 1, 2020 - March 31, 20				
3	Print				Bronx	Health Access - Domain 1 Orgo	anizati
Additional	-						
Additional IT Systems and Processes		Roles and Responsibilities	N/A	N/A	In Process	Pass & Ongoing	 
Topic Areas		Key Stakeholders	N/A	N/A	In Process	Pass & Ongoing	
		Progress Reporting	N/A	N/A	In Process	Pass & Ongoing	

Total

		See	ction 06 - Perform	nance Reporting			
Process Measure	AV Driving	Milestone	Required Due Date	Committed Due Date	Milestone Status	Reviewer Status	AV Awarded
		<ol> <li>Establish reporting structure for PPS- wide performance reporting and communication.</li> </ol>	6/30/2016	3/31/2016	Completed	Pass & Complete	N/A
Performanc e Reporting		2. Develop training program for organizations and individuals throughout the network, focused on clinical quality and performance reporting.	6/30/2016	3/31/2016	In Process	Pass & Ongoing	N/A



	Print				Bronx	Health Access - Domain 1 Orga	inizational AVs
		Major Risks to Implementation & Risk Mitigation Strategies	N/A	N/A	In Process	Pass & Ongoing	
		Major Dependencies on Organizational Workstreams	N/A	N/A	In Process	Pass & Ongoing	
		Roles and Responsibilities	N/A	N/A	In Process	Pass & Ongoing	
Additional Performanc							N/A
e Reporting Topic Areas		Key Stakeholders	N/A	N/A	In Process	Pass & Ongoing	177
		IT Expectations	N/A	N/A	In Process	Pass & Ongoing	
		Progress Reporting	N/A	N/A	In Process	Pass & Ongoing	
			Total				0

Achievement Value (AV) Scorecard DY5, Q4 January 1, 2020 - March 31, 2020 (Payment Bronx Health Access - Domain 1 Organizational AVs

		Sec	tion 07 - Practitio	ner Engagement	t		
Process Measure	AV Driving	Milestone	Required Due Date	Committed Due Date	Milestone Status	Reviewer Status	AV Awarded
		1. Develop Practitioners communication and engagement plan.	12/31/2016	N/A	Completed	Pass & Complete	

Save & Return



New York State Department of Health Delivery System Reform Incentive Payment (DSRIP) Program

Achievement Value (AV) Scorecard DY5, Q4 January 1, 2020 - March 31, 2020 (Payment

Print				Bronx	Health Access - Domain 1 Orgo
-					
	2. Develop training / education plan targeting practioners and other professional groups, designed to educate them about the DSRIP program and your PPS-specific quality improvement agenda.	3/31/2017	N/A	Completed	Pass & Complete
	Major Risks to Implementation & Risk Mitigation Strategies	N/A	N/A	In Process	Pass & Ongoing
	Major Dependencies on Organizational Workstreams	N/A	N/A	In Process	Pass & Ongoing
	Roles and Responsibilities	N/A	N/A	In Process	Pass & Ongoing
	Key Stakeholders	N/A	N/A	In Process	Pass & Ongoing
	IT Expectations	N/A	N/A	In Process	Pass & Ongoing
	Progress Reporting	N/A	N/A	In Process	Pass & Ongoing
		2. Develop training / education plan targeting practioners and other professional groups, designed to educate them about the DSRIP program and your PPS-specific quality improvement agenda.         Major Risks to Implementation & Risk Mitigation Strategies         Major Dependencies on Organizational Workstreams         Roles and Responsibilities         Key Stakeholders         IT Expectations	2. Develop training / education plan targeting practioners and other professional groups, designed to educate them about the DSRIP program and your PPS-specific quality improvement agenda.       3/31/2017         Major Risks to Implementation & Risk Mitigation Strategies       N/A         Major Dependencies on Organizational Workstreams       N/A         Roles and Responsibilities       N/A         Key Stakeholders       N/A         IT Expectations       N/A	2. Develop training / education plan targeting practioners and other professional groups, designed to educate them about the DSRIP program and your PPS-specific quality improvement agenda.       3/31/2017       N/A         Major Risks to Implementation & Risk Mitigation Strategies       N/A       N/A       N/A         Major Dependencies on Organizational Workstreams       N/A       N/A       N/A         Roles and Responsibilities       N/A       N/A         IT Expectations       N/A       N/A	Print         2. Develop training / education plan targeting practioners and other professional groups, designed to educate them about the DSRIP program and your PPS-specific quality improvement agenda.       3/31/2017       N/A       Completed         Major Risks to Implementation & Risk Mitigation Strategies       N/A       N/A       In Process         Major Dependencies on Organizational Workstreams       N/A       N/A       In Process         Roles and Responsibilities       N/A       N/A       In Process         If Expectations       N/A       N/A       In Process

NEW YORK STATE of Health	Medicaid       New York State Depart         Redesign Team       Delivery System Reform Incentive Payment (Incentive Payment)	
Save & Return	Achievement Value (AV) Scorecard DY5, Q4 January 1, 2020 - March 31, 2	
Print	Bronx Health Access - Domain 1 Orga	nizational AVs
	Total	0

Section 08 - Population Health Management							
Process Measure	AV Driving	Milestone	Required Due Date	Committed Due Date	Milestone Status	Reviewer Status	AV A
		<ol> <li>Develop population health management roadmap.</li> </ol>	6/30/2016	N/A	Completed	Pass & Complete	N/A
opulation lealth							
		2. Finalize PPS-wide bed reduction plan.	N/A	N/A	In Process	Pass & Ongoing	N
		Major Risks to Implementation & Risk Mitigation Strategies	N/A	N/A	In Process	Pass & Ongoing	
						1	
		Major Dependencies on Organizational Workstreams	N/A	N/A	In Process	Pass & Ongoing	
A		Roles and Responsibilities	N/A	N/A	In Process	Pass & Ongoing	
Additional Population Health Topic Areas							N
		Key Stakeholders	N/A	N/A	In Process	Pass & Ongoing	,



 Bronx Health Access - Domain 1 Organizational AV

 Print
 IT Expectations
 N/A
 N/A
 In Process
 Pass & Ongoing

 Image: Progress Reporting
 N/A
 N/A
 N/A
 In Process
 Pass & Ongoing

 Image: Progress Reporting
 N/A
 N/A
 N/A
 In Process
 Pass & Ongoing

 Image: Total
 Total
 O
 O
 O
 O

Section 09 - Clinical Integration AV **Required Due Committed Due** Milestone Process Milestone **Reviewer Status** AV Awarded Driving Date Date Status Measure 1. Perform a clinical integration 'needs 6/30/2016 N/A Completed Pass & Complete assessment'. N/A Clinical Integration 2. Develop a Clinical Integration strategy. 6/30/2016 N/A Completed Pass & Complete N/A Major Risks to Implementation & Risk N/A N/A Pass & Ongoing In Process Mitigation Strategies Major Dependencies on Organizational Pass & Ongoing N/A N/A In Process Workstreams Roles and Responsibilities N/A N/A In Process Pass & Ongoing



Save & Return

Achievement Value (AV) Scorecard DY5, Q4 January 1, 2020 - March 31, 2020 (Payment Bronx Health Access - Domain 1 Organizational AVs



S	ave & Re	eturn	Achievem	ent Value (AV) S		24 January 1, 2020 - March 31, 2				
	Print Bronx Health Access - Domain 1 O									
Additional Clinical Integration Topic Areas							N/A			
		Key Stakeholders	N/A	N/A	In Process	Pass & Ongoing	14/5			
		IT Expectations	N/A	N/A	In Process	Pass & Ongoing				
		Progress Reporting	N/A	N/A	In Process	Pass & Ongoing				
			Total				0			





Achievement Value (AV) Scorecard DY5, Q4 January 1, 2020 - March 31, 2020 (Payment Quarter) Bronx Health Access AV Adjustments

AV Adjustment Scoresheet										
	AVs Per	Total	Total AVs	Total AVs Awarded		Adjusted	Net A	Vs Awarded		
Adjustment	Proiect			Projects	Available	Net	Percentage	AUJUSTEU	Net	Percentage AV
		Selected	Available	Awarded	AV	AVS	Awarded	Percentage AV		
Organizational Adjustments (applied to all projects)	5.00	10.00	50.00	50.00	100%	0.00	50.00	100%		
Project Adjustments (applied to one project only)	Various	10.00	128.00	86.33	67%	0.00	86.33	67%		
Total			178.00	136.33	77%	0.00	136.33	77%		

Hide Reviewer Comments

Organizational

Project Adjustments

No AV Adjustments

Please note that there are no AV adjustments for Bronx Health Access in DY2, Q1



Save & Return Print Achievement Value (AV) Scorecard DY5, Q4 January 1, 2020 - March 31, 2020 (Payment Quarter) Bronx Health Access - Project 2.a.i

	Project Snapshot					
<b>Project Domain</b>	System Transformation Projects (Domain 2)					
Project ID 2.a.i						
	Create an Integrated Delivery System focused on					
Project Title	Evidence Based Medicine and Population Health					
	Management					

Payment Snapshot	
DY5, Q4 Payment Available	\$ 449,411
DY5, Q4 Payment Earned	\$ 156,845

	2.a.i Scoresheet									
	Domain	Component	Review Status	AVs Available	Net AVs Awarded	Percentage AV	Domain Funding % (DY5)	Domain Funding % (DY5, Q4)	Payment Available (\$)	Net Payment Earned (\$)
		Domain 1 Organizational	Complete	5.00	5.00	100%				
	Domain 1	Project Implementation Speed	N/A	N/A	N/A	0%	0%	0%	-	-
		Patient Engagement Speed	N/A	N/A	N/A	0%				
	Domain 1 Subtotal			5.00	5.00	100%	0%	0%	-	-
	Domain 2	Domain 2 Pay for Reporting (P4R)	Complete	5.00	5.00	100%	7%	7%	31,459	31,459
	Domain 2	Domain 2 Pay for Performance (P4P	Complete	10.00	3.00	30%	93%	93%	417,952	125,386
Don	nain 2 Subtotal			15.00	8.00	53%	100%	100%	449,411	156,845
		Total	Complete	20.00	13.00	65%	100%	100%	449,411	156,845

Total Project 2.a.i AVs Awarded: 13 out of 20

## Hide Reviewer Comments

	Domain 1 Project Milestones - Project 2.a.i									
AV Driving	Project Requirement and Metric/Deliverable	Required Due Date	Committed Due Date	Milestone Status	Reviewer Status	AVs Awarded				
	Module 1 - Major risks to implementation and mitigation strategies	Ongoing	N/A		Pass & Ongoing	N/A				
	Enter Reviewer Comment									



Save & Return
Print

Achievement Value (AV) Scorecard DY5, Q4 January 1, 2020 - March 31, 2020 (Payment Quarter) Bronx Health Access - Project 2.a.i

Module 2 - Project Implementation Speed	Ongoing	N/A	Completed	Please Select	N/A	
Enter Reviewer Comment						
Total					0.00	

	Domain 1 Project Prescribed N	lilestones - P	roject 2.a.i						
AV Driving	Project Requirement and Metric/Deliverable	Required Due Date	Committed Due Date	Milestone Status	<b>Reviewer Status</b>	AVs Awarded			
•	1. All PPS providers must be included in the Integrated Delivery System. The IDS should include all medical, behavioral, post-acute, long-term care, and community-based service providers within the PPS network; additionally, the IDS structure must include payers and social service organizations, as necessary to support its strategy.	1/31/2016	12/31/2016	Completed	Pass & Complete	N/A			
	Enter Reviewer Comment								
	2. Utilize partnering HH and ACO population health management systems and capabilities to implement the PPS' strategy towards evolving into an IDS.	3/31/2017	3/31/2017	In Process	Pass & Complete	N/A			
	Enter Reviewer Comment								
	3. Ensure patients receive appropriate health care and community support, including medical and behavioral health, post-acute care, long term care and public health services.	3/31/2017	3/31/2017	In Process	Pass & Complete	N/A			
	Enter Reviewer Comment								
	4. Ensure that all PPS safety net providers are actively sharing EHR systems with local health information exchange/RHIO/SHIN-NY and sharing health information among clinical partners, including directed exchange (secure messaging), alerts and patient record look up, by the end of Demonstration Year (DY) 3.	3/31/2018	3/31/2018	Completed	Pass & Complete	N/A			



# Save & Return Print

Achievement Value (AV) Scorecard DY5, Q4 January 1, 2020 - March 31, 2020 (Payment Quarter) Bronx Health Access - Project 2.a.i

	Enter Reviewer Comment							
	5. Ensure that EHR systems used by participating safety net providers meet Meaningful Use and PCMH Level 3 standards and/or APCM by the end of Demonstration Year 3.	3/31/2018	3/31/2018	Completed	Pass & Complete	N/A		
	Enter Revie	wer Commer	nt					
	6. Perform population health management by actively using EHRs and other IT platforms, including use of targeted patient registries, for all participating safety net providers.	12/31/2016	12/31/2016	Completed	Pass & Complete	N/A		
	Enter Revie	wer Commer	nt					
•	7. Achieve 2014 Level 3 PCMH primary care certification and/or meet state-determined criteria for Advanced Primary Care Models for all participating PCPs, expand access to primary care providers, and meet EHR Meaningful Use standards by the end of DY 3.	3/31/2018	3/31/2018	Completed	Fail	N/A		
	Enter Revie	wer Commer	nt					
	8. Contract with Medicaid Managed Care Organizations and other payers, as appropriate, as an integrated system and establish value-based payment arrangements.			In Process	Pass & Ongoing	N/A		
	Enter Reviewer Comment							
	9. Establish monthly meetings with Medicaid MCOs to discuss utilization trends, performance issues, and payment reform.	3/31/2017	3/31/2017	In Process	Pass & Complete	N/A		
	Enter Revie	Reviewer Comment						
	10. Re-enforce the transition towards value-based payment reform by aligning provider compensation to patient outcomes.	3/31/2019	3/31/2019	In Process	Pass & Ongoing	N/A		
	Enter Revie	wer Commer	nt					



Juve & Return	9	Sav	e	&	Re	turr	Ì
---------------	---	-----	---	---	----	------	---

Print

Achievement Value (AV) Scorecard DY5, Q4 January 1, 2020 - March 31, 2020 (Payment Quarter) Bronx Health Access - Project 2.a.i

	11. Engage patients in the integrated delivery system through outreach and navigation activities, leveraging community health workers, peers, and culturally competent community-based organizations, as	3/31/2019	3/31/2019	In Process	Pass & Ongoing	N/A	
	Enter Reviewer Comment						
Total						0.00	

#### Total

Domain 2 Pay for Reporting				
AV Driving	Measure	Reviewer Status	AVs Awarded	
	Medicaid Spending on ER and Inpatient Services ±	Pass & Ongoing	1	
	Enter Reviewer Comment			
	Medicaid spending on Primary Care and community based behavioral health care	Pass & Ongoing	1	
	Enter Reviewer Comment			
	Percent of eligible providers with participating agreements with RHIOs, meeting Meaningful Use criteria and able to participate in bidirectional exchange	Pass & Ongoing	1	
	Enter Reviewer Comment			
	Percent of PCP meeting PCMH (NCQA) or Advance Primary Care (SHIP) standards	Pass & Ongoing	1	
	Enter Reviewer Comment			
	Percent of total Medicaid provider reimbursement received through sub-capitation or other forms of non-FFS reimbursement	Pass & Ongoing	1	
	Enter Reviewer Comment			
	Total		5.00	





Achievement Value (AV) Scorecard DY5, Q4 January 1, 2020 - March 31, 2020 (Payment Quarter) Bronx Health Access - Project 2.a.i

/ Driving Reviewer Status		Domain 2 Pay for Performance		
Adult Access to Preventive or Ambulatory Care - 20 to 44 years       Fail       0         Adult Access to Preventive or Ambulatory Care - 45 to 64 years       Fail       0         Adult Access to Preventive or Ambulatory Care - 65 and older       Enter Reviewer Comment       6         Adult Access to Preventive or Ambulatory Care - 65 and older       Enter Reviewer Comment       0         Adult Access to Preventive or Ambulatory Care - 65 and older       Enter Reviewer Comment       0         Children's Access to Privary Care - 12 to 24 months       Enter Reviewer Comment       0         Children's Access to Primary Care - 25 months to 6 years       Fail       0         Children's Access to Primary Care - 7 to 11 years       Fail       0         Children's Access to Primary Care - 7 to 11 years       Fail       0         Children's Access to Primary Care - 7 to 11 years       Fail       0         Children's Access to Primary Care - 12 to 19 years       Fail       0         Children's Access to Primary Care - 12 to 19 years       Fail       0         Children's Access to Primary Care - 12 to 19 years       Fail       0         Children's Access to Primary Care - 12 to 19 years       Fail       0         Children's Access to Primary Care - 12 to 19 years       Fail       0         Children's Access to Primary Care - 12 to 19 years	AV Driving	Measure	Reviewer Status	Avs
Adult Access to Preventive or Ambulatory Care - 45 to 64 years       Fail       0         Enter Reviewer Comment       Fail       0         Adult Access to Preventive or Ambulatory Care - 65 and older       Fail       0         Adult Access to Preventive or Ambulatory Care - 65 and older       Fail       0         Enter Reviewer Comment       Enter Reviewer Comment       6         CAHPS Measures - Care Coordination with provider up-to-date about care received from other providers       Fail       0         Children's Access to Primary Care - 12 to 24 months       Enter Reviewer Comment       6         Children's Access to Primary Care - 25 months to 6 years       Fail       0         Enter Reviewer Comment       Fail       0         Children's Access to Primary Care - 7 to 11 years       Fail       0         Enter Reviewer Comment       Fail       0         Children's Access to Primary Care - 12 to 19 years       Fail       0         Enter Reviewer Comment       Enter Reviewer Comment       1         Getting Timely Appointments, Care and information (Q6, 8, 10, and 12)       Pass & Ongoing       1         H-CAHPS - Care Transition Metrics       Enter Reviewer Comment       1       1         H-CAHPS - Care Transition Metrics       Enter Reviewer Comment       1       1       0 <td></td> <td>Adult Access to Preventive or Ambulatory Care - 20 to 44 years</td> <td>Fail</td> <td></td>		Adult Access to Preventive or Ambulatory Care - 20 to 44 years	Fail	
Enter Reviewer Comment         Adult Access to Preventive or Ambulatory Care - 65 and older         Enter Reviewer Comment         CAHPS Measures - Care Coordination with provider up-to-date about care received from other providers       Fail       0         Enter Reviewer Comment         Children's Access to Primary Care- 12 to 24 months       Fail       0         Enter Reviewer Comment       Fail       0         Children's Access to Primary Care- 25 months to 6 years       Fail       0         Children's Access to Primary Care- 7 to 11 years       Fail       0         Children's Access to Primary Care- 7 to 11 years       Fail       0         Children's Access to Primary Care- 12 to 19 years       Fail       0         Children's Access to Primary Care- 12 to 19 years       Fail       0         Enter Reviewer Comment       Enter Reviewer Comment       0         Children's Access to Primary Care- 12 to 19 years       Fail       0         Enter Reviewer Comment       1       0       1         H-CAHPS - Care Transition Metrics       Enter Reviewer Comment       1         H-CAHPS - Care Transition Metrics       Enter Reviewer Comment       1         Potentially Avoidable Emergency Room Visits       Fail       0         Enter Reviewer Comment       1		Enter Reviewer Comment		
Adult Access to Preventive or Ambulatory Care - 65 and older       Enter Reviewer Comment         Enter Reviewer Comment       Enter Reviewer Comment         CAHPS Measures - Care Coordination with provider up-to-date about care received from other providers       Fail       0         Enter Reviewer Comment       Enter Reviewer Comment       6         Children's Access to Primary Care- 12 to 24 months       Enter Reviewer Comment       6         Children's Access to Primary Care- 25 months to 6 years       Fail       0         Enter Reviewer Comment       Enter Reviewer Comment       7         Children's Access to Primary Care- 7 to 11 years       Fail       0         Enter Reviewer Comment       6       6       6         Children's Access to Primary Care- 7 to 11 years       Fail       0         Enter Reviewer Comment       6       6       6         Children's Access to Primary Care- 12 to 19 years       Fail       0         Enter Reviewer Comment       1       0       6         H-CAHPS – Care Transition Metrics       Enter Reviewer Comment       1         H-CAHPS – Care Transition Metrics       Enter Reviewer Comment       1         Potentially Avoidable Emergency Room Visits       Enter Reviewer Comment       1         Potentially Avoidable Readmissions       Enter Revi		Adult Access to Preventive or Ambulatory Care - 45 to 64 years	Fail	0
Enter Reviewer Comment         CAHPS Measures - Care Coordination with provider up-to-date about care received from other providers       Fail       O         Enter Reviewer Comment       Fail       O         Enter Reviewer Comment       Fail       O         Children's Access to Primary Care- 12 to 24 months       Enter Reviewer Comment       Fail       O         Children's Access to Primary Care- 25 months to 6 years       Fail       O       Enter Reviewer Comment         Children's Access to Primary Care- 7 to 11 years       Fail       O       Enter Reviewer Comment         Children's Access to Primary Care- 7 to 11 years       Fail       O         Enter Reviewer Comment       Fail       O         Children's Access to Primary Care- 12 to 19 years       Fail       O         Enter Reviewer Comment       Fail       O         Children's Access to Primary Care- 12 to 19 years       Fail       O         Getting Timely Appointments, Care and information (Q6, 8, 10, and 12)       Pass & Ongoing       11         H-CAHPS – Care Transition Metrics       Enter Reviewer Comment       Fail       O         Potentially Avoidable Emergency Room Visits       Enter Reviewer Comment       Fail       O         Potentially Avoidable Readmissions       Enter Reviewer Comment       Poil 90– Composite of all mea		Enter Reviewer Comment		
CAHPS Measures - Care Coordination with provider up-to-date about care received from other providers       Fail       0         Enter Reviewer Comment       Enter Reviewer Comment         Children's Access to Primary Care- 12 to 24 months       Enter Reviewer Comment         Children's Access to Primary Care- 25 months to 6 years       Fail       0         Enter Reviewer Comment       Fail       0         Children's Access to Primary Care- 7 to 11 years       Fail       0         Children's Access to Primary Care- 7 to 11 years       Fail       0         Children's Access to Primary Care- 7 to 11 years       Fail       0         Children's Access to Primary Care- 7 to 11 years       Fail       0         Children's Access to Primary Care- 7 to 11 years       Fail       0         Children's Access to Primary Care- 7 to 11 years       Fail       0         Children's Access to Primary Care- 7 to 11 years       Fail       0         Children's Access to Primary Care- 7 to 11 years       Fail       0         Children's Access to Primary Care- 7 to 11 years       Fail       0         Children's Access to Primary Care- 7 to 11 years       Fail       0         H-CAHPS - Care Transition Metrics       Fail       0         Potentially Avoidable Emergency Room Visits       Fail       0		Adult Access to Preventive or Ambulatory Care - 65 and older	Fail	0
Enter Reviewer Comment         Children's Access to Primary Care- 12 to 24 months         Enter Reviewer Comment         Children's Access to Primary Care- 25 months to 6 years         Fail         Children's Access to Primary Care- 25 months to 6 years         Enter Reviewer Comment         Children's Access to Primary Care- 7 to 11 years         Enter Reviewer Comment         Children's Access to Primary Care- 7 to 11 years         Enter Reviewer Comment         Children's Access to Primary Care- 12 to 19 years         Enter Reviewer Comment         Children's Access to Primary Care- 12 to 19 years         Fail         Children's Access to Primary Care- 12 to 19 years         Fail         Children's Access to Primary Care- 12 to 19 years         Fail       O         Enter Reviewer Comment         Fail       O         Enter Reviewer Comment         H-CAHPS – Care Transition Metrics       Fail         Potentially Avoidable Emergency Room Visits       Fail         Potentially Avoidable Emergency Room Visits       Enter Reviewer Comment         Potentially Avoidable Readmissions       Enter Reviewer Comment         POI 90- Composite of all measures +/-       Pass & Ongoing       1         POI 90- Composite of all measures +				
Children's Access to Primary Care- 12 to 24 months       Enter Reviewer Comment         Children's Access to Primary Care- 25 months to 6 years       Fail       0         Enter Reviewer Comment       Enter Reviewer Comment       0         Children's Access to Primary Care- 7 to 11 years       Fail       0         Children's Access to Primary Care- 7 to 11 years       Fail       0         Children's Access to Primary Care- 7 to 11 years       Fail       0         Children's Access to Primary Care- 7 to 19 years       Fail       0         Children's Access to Primary Care- 12 to 19 years       Fail       0         Children's Access to Primary Care 12 to 19 years       Fail       0         Children's Access to Primary Care and information (Q6, 8, 10, and 12)       Pass & Ongoing       1         Getting Timely Appointments, Care and information (Q6, 8, 10, and 12)       Pass & Ongoing       1         H-CAHPS – Care Transition Metrics       Enter Reviewer Comment       Fail       0         Potentially Avoidable Emergency Room Visits       Fail       0         Potentially Avoidable Readmissions       Enter Reviewer Comment       Fail       0         Potentially Avoidable Readmissions       Enter Reviewer Comment       Fail       0         Potentially Avoidable Readmissions       Enter Reviewer Comment		CAHPS Measures - Care Coordination with provider up-to-date about care received from other providers	Fail	0
Enter Reviewer Comment         Children's Access to Primary Care- 25 months to 6 years       Fail       0         Enter Reviewer Comment       Fail       0         Children's Access to Primary Care- 7 to 11 years       Fail       0         Children's Access to Primary Care- 7 to 11 years       Fail       0         Children's Access to Primary Care- 7 to 11 years       Fail       0         Children's Access to Primary Care- 12 to 19 years       Fail       0         Children's Access to Primary Care - 12 to 19 years       Fail       0         Getting Timely Appointments, Care and information (Q6, 8, 10, and 12)       Pass & Ongoing       1         H-CAHPS - Care Transition Metrics       Enter Reviewer Comment       Fail       0         H-CAHPS - Care Transition Metrics       Enter Reviewer Comment       Fail       0         Potentially Avoidable Emergency Room Visits       Fail       0         Potentially Avoidable Readmissions       Enter Reviewer Comment       Fail       0         Potentially Avoidable Readmissions       Enter Reviewer Comment       Fail       0         Potentially Avoidable Readmissions       Enter Reviewer Comment       Fail       0         POI 90- Composite of all measures +/-       Pass & Ongoing       1         POI 90 - Composite of all measu				
Children's Access to Primary Care- 25 months to 6 years       Fail       0         Enter Reviewer Comment       Fail       0         Children's Access to Primary Care- 7 to 11 years       Fail       0         Enter Reviewer Comment       Fail       0         Children's Access to Primary Care- 12 to 19 years       Fail       0         Children's Access to Primary Care- 12 to 19 years       Fail       0         Getting Timely Appointments, Care and information (Q6, 8, 10, and 12)       Pass & Ongoing       1         Getting Timely Appointments, Care and information (Q6, 8, 10, and 12)       Pass & Ongoing       1         H-CAHPS - Care Transition Metrics       Enter Reviewer Comment       Fail       0         Potentially Avoidable Emergency Room Visits       Enter Reviewer Comment       1       0         Potentially Avoidable Readmissions       Enter Reviewer Comment       1       0         Potentially Avoidable Readmissions       Enter Reviewer Comment       1       0         Poll 90- Composite of all measures +/-       Pass & Ongoing       1         POI 90- Composite of all measures +/-       Fail       0         POI 90- Composite of all measures +/-       Fail       0		Children's Access to Primary Care- 12 to 24 months	Fail	0
Enter Reviewer Comment         Children's Access to Primary Care- 7 to 11 years         Enter Reviewer Comment         Children's Access to Primary Care- 12 to 19 years         Enter Reviewer Comment         Children's Access to Primary Care- 12 to 19 years         Enter Reviewer Comment         Getting Timely Appointments, Care and information (Q6, 8, 10, and 12)         Pass & Ongoing         H-CAHPS - Care Transition Metrics         Enter Reviewer Comment         H-CAHPS - Care Transition Metrics         Enter Reviewer Comment         Potentially Avoidable Emergency Room Visits         Enter Reviewer Comment         Potentially Avoidable Readmissions         Enter Reviewer Comment         Potentially Avoidable Readmissions         Fail       0         Enter Reviewer Comment         PDI 90- Composite of all measures +/-         POI 90- Composite of all measures +/-				
Children's Access to Primary Care- 7 to 11 years       Fail       0         Enter Reviewer Comment       Fail       0         Children's Access to Primary Care- 12 to 19 years       Fail       0         Enter Reviewer Comment       Fail       0         Getting Timely Appointments, Care and information (Q6, 8, 10, and 12)       Pass & Ongoing       1         H-CAHPS - Care Transition Metrics       Enter Reviewer Comment       Fail       0         H-CAHPS - Care Transition Metrics       Enter Reviewer Comment       Fail       0         Potentially Avoidable Emergency Room Visits       Enter Reviewer Comment       Fail       0         Potentially Avoidable Readmissions       Enter Reviewer Comment       Fail       0         Potentially Avoidable Readmissions       Fail       0         Poll 90- Composite of all measures +/-       Pass & Ongoing       1         PQI 90 - Composite of all measures +/-       Fail       0		Children's Access to Primary Care- 25 months to 6 years	Fail	0
Enter Reviewer Comment         Children's Access to Primary Care- 12 to 19 years       Fail       0         Enter Reviewer Comment       Pass & Ongoing       1         Getting Timely Appointments, Care and information (Q6, 8, 10, and 12)       Pass & Ongoing       1         H-CAHPS - Care Transition Metrics       Enter Reviewer Comment       Fail       0         H-CAHPS - Care Transition Metrics       Enter Reviewer Comment       Fail       0         Potentially Avoidable Emergency Room Visits       Enter Reviewer Comment       Fail       0         Potentially Avoidable Readmissions       Enter Reviewer Comment       Fail       0         Potentially Avoidable Readmissions       Enter Reviewer Comment       Fail       0         Potentially Avoidable Readmissions       Pail       0         Potentially Avoidable Readmissions       Pail       0         Poll 90- Composite of all measures +/-       Pass & Ongoing       1         Poll 90- Composite of all measures +/-       Pass Enter Reviewer Comment       Pass & Ongoing       1         Poll 90 - Composite of all measures +/-       Pass & Ongoing       1         Poll 90 - Composite of all measures +/-       Fail       0		Enter Reviewer Comment		
Children's Access to Primary Care-12 to 19 years       Fail       0         Enter Reviewer Comment       1         Getting Timely Appointments, Care and information (Q6, 8, 10, and 12)       Pass & Ongoing       1         H-CAHPS - Care Transition Metrics       Enter Reviewer Comment       7         H-CAHPS - Care Transition Metrics       Fail       0         Potentially Avoidable Emergency Room Visits       Fail       0         Potentially Avoidable Readmissions       Fail       0         Potentially Op - Composite of all measures +/-       Pass & Ongoing       1         Potentially Op - Composite of all measures +/-       Fail       0		Children's Access to Primary Care- 7 to 11 years	Fail	0
Enter Reviewer Comment         Getting Timely Appointments, Care and information (Q6, 8, 10, and 12)         Enter Reviewer Comment         H-CAHPS - Care Transition Metrics         Fail         Potentially Avoidable Emergency Room Visits         Enter Reviewer Comment         Potentially Avoidable Readmissions         Fail         Potentially Avoidable Readmissions         Enter Reviewer Comment         Potentially Avoidable Readmissions         Fail         Potentially Avoidable Readmissions         Potentially Avoidable Readmission		Enter Reviewer Comment		
Getting Timely Appointments, Care and information (Q6, 8, 10, and 12)       Pass & Ongoing       1         Enter Reviewer Comment       Enter Reviewer Comment         H-CAHPS - Care Transition Metrics       Fail       0         Potentially Avoidable Emergency Room Visits       Fail       0         Potentially Avoidable Readmissions       Enter Reviewer Comment       0         Potentially Avoidable Readmissions       Fail       0         Potentially Avoidable Readmissions       Enter Reviewer Comment       1         Pol 90- Composite of all measures +/-       Pass & Ongoing       1         Pol 90- Composite of all measures +/-       Pass & Ongoing       1         Pol 90- Composite of all measures +/-       Fail       0			Fail	0
Enter Reviewer Comment         H-CAHPS - Care Transition Metrics       Enter Reviewer Comment         Potentially Avoidable Emergency Room Visits       Enter Reviewer Comment         Potentially Avoidable Readmissions       Enter Reviewer Comment         PDI 90- Composite of all measures +/-       Pass & Ongoing       1         POI 90 - Composite of all measures +/-       Enter Reviewer Comment       Fail       0         POI 90 - Composite of all measures +/-       Enter Reviewer Comment       Fail       0         POI 90 - Composite of all measures +/-       Enter Reviewer Comment       Fail       0				
H-CAHPS - Care Transition Metrics       Fail       0         Enter Reviewer Comment       Fail       0         Potentially Avoidable Emergency Room Visits       Fail       0         Potentially Avoidable Readmissions       Enter Reviewer Comment       0         Potentially Avoidable Readmissions       Enter Reviewer Comment       0         Potentially Avoidable Readmissions       Enter Reviewer Comment       0         PDI 90- Composite of all measures +/-       Pass & Ongoing       1         PQI 90 - Composite of all measures +/-       Fail       0         PQI 90 - Composite of all measures +/-       Fail       0		Getting Timely Appointments, Care and information (Q6, 8, 10, and 12)	Pass & Ongoing	1
Enter Reviewer Comment         Potentially Avoidable Emergency Room Visits       Enter Reviewer Comment         Potentially Avoidable Readmissions       Enter Reviewer Comment         Potentially Avoidable Readmissions       Fail       0         Potentially Avoidable Readmissions       Enter Reviewer Comment       9         PDI 90- Composite of all measures +/-       Pass & Ongoing       1         PQI 90 - Composite of all measures +/-       Enter Reviewer Comment       Fail       0		Enter Reviewer Comment		
Potentially Avoidable Emergency Room Visits       Fail       0         Enter Reviewer Comment       Fail       0         Potentially Avoidable Readmissions       Fail       0         Potentially Avoidable Readmissions       Enter Reviewer Comment       0         PDI 90- Composite of all measures +/-       Pass & Ongoing       1         PQI 90 - Composite of all measures +/-       Enter Reviewer Comment       1         PQI 90 - Composite of all measures +/-       Fail       0		H-CAHPS – Care Transition Metrics	Fail	0
Enter Reviewer Comment         Potentially Avoidable Readmissions       Fail       0         Enter Reviewer Comment       Fail       0         PDI 90- Composite of all measures +/-       Pass & Ongoing       1         PQI 90 - Composite of all measures +/-       Fail       0         PQI 90 - Composite of all measures +/-       Fail       0				
Potentially Avoidable Readmissions       Fail       0         Enter Reviewer Comment       Enter Reviewer Comment       1         PDI 90- Composite of all measures +/-       Pass & Ongoing       1         PQI 90 - Composite of all measures +/-       Enter Reviewer Comment       1         PQI 90 - Composite of all measures +/-       Fail       0		Potentially Avoidable Emergency Room Visits	Fail	0
Enter Reviewer Comment         PDI 90- Composite of all measures +/-       Pass & Ongoing       1         Enter Reviewer Comment       Fail       0				
PDI 90- Composite of all measures +/- Pass & Ongoing 1 Enter Reviewer Comment PQI 90 - Composite of all measures +/- PQI 90 - Composite of all 90 - Composite of all 90 - Composite of 90		Potentially Avoidable Readmissions	Fail	0
Enter Reviewer Comment         PQI 90 – Composite of all measures +/-       Fail       0		Enter Reviewer Comment		
PQI 90 – Composite of all measures +/- Fail 0		PDI 90– Composite of all measures +/-	Pass & Ongoing	1
		Enter Reviewer Comment		
Enter Reviewer Comment		PQI 90 – Composite of all measures +/-	Fail	0
		Enter Reviewer Comment		

2	NEW YORK STATE of Health Medicaid Redesign Team		New York State Departm n Incentive Payment (DS	
	Save & Return Print	Achievement Value (AV) Scorecard DY5, Q4 January 1, 2020	- March 31, 2020 (Payme Bronx Health Access -	-
	Primary Care - Length of Relationship - Q3		Pass & Ongoing	0.5
		Enter Reviewer Comment		
	Primary Care - Usual Source of Care - Q2		Pass & Ongoing	0.5
		Enter Reviewer Comment		
		Total		3.00



Save & Return Print Achievement Value (AV) Scorecard DY5, Q4 January 1, 2020 - March 31, 2020 (Payment Quarter) Bronx Health Access - Project 2.a.iii

	Project Snapshot	
<b>Project Domain</b>	System Transformation Projects (Domain 2)	DY5, Q4 Paym
Project ID	2.a.iii	DY5, Q4 Paym
	Health Home At-Risk Intervention Program:	
Project Title	Proactive management of higher risk patients not	
	currently eligible for Health Homes through access	

Payment Snapshot	
DY5, Q4 Payment Available	\$ 335,714
DY5, Q4 Payment Earned	\$ 117,164

			2.a.iii Scores	heet								
Domain	Component	Review Status	AVs Available	Net AVs Awarded	Percentage AV	Domain Funding % (DY5)	Domain Funding % (DY5, Q4)	Payment Available (\$)	Net Payment Earned (\$)			
	Domain 1 Organizational	Complete	5.00	5.00	100%	0%	0%					
Domain 1	Project Implementation Speed	N/A	N/A	N/A	0%			0%	-	-		
	Patient Engagement Speed	N/A	N/A	N/A	0%							
	Domain 1 Subtotal		5.00	5.00	100%	0%	0%	-	-			
Domain 2	Domain 2 Pay for Reporting (P4R)	Complete	5.00	5.00	100%	7%	7%	23,500	23,500			
Domain 2	Domain 2 Pay for Performance (P4P)	Complete	10.00	3.00	30%	93%	93%	312,214	93,664			
	Domain 2 Subtotal			8.00	53%	100%	100%	335,714	117,164			
	Total	Complete	20.00	13.00	65%	100%	100%	335,714	117,164			

Total Project 2.a.iii AVs Awarded: 13 out of 20

#### Hide Reviewer Comments

Domain 1 Project Milestones - Project 2.a.iii						
AV Driving	Project Requirement and Metric/Deliverable	Required Due Date	Committed Due Date	Milestone Status	Reviewer Status	AVs Awarded
	Module 1 - Major risks to implementation and mitigation strategies	Ongoing	N/A	Completed	Pass & Ongoing	N/A

Achievement Value (AV) Scorecard DY5, Q4 January 1, 2020 - March 31, 2020 (Payment Quarter) Bronx Health Access - Project 2.a.iii

-	Enter Reviewer Comment						
	Module 2 - Project Implementation Speed	Ongoing	N/A	Completed	Please Select	N/A	
	Enter Reviewer Comment						
	Module 3 - Patient Engagement Speed	Ongoing	N/A	Completed	Please Select	N/A	
	Enter Reviewer Comment						
Total						0.00	

	Domain 1 Project Prescribed Milestones - Project 2.a.iii						
AV Driving	Project Requirement and Metric/Deliverable	Required Due Date	Committed Due Date	Milestone Status	Reviewer Status	AVs Awarded	
	1. Develop a Health Home At-Risk Intervention Program, utilizing participating HHs as well as PCMH/APC PCPs in care coordination within the program.	3/31/2017	3/31/2017	Completed	Pass & Complete	N/A	
	Enter Reviewer Comment						
	2. Ensure all primary care providers participating in the project meet NCQA (2011) accredited Patient Centered Medical Home, Level 3 standards and will achieve NCQA 2014 Level 3 PCMH and/or Advanced Primary Care accreditation by Demonstration Year (DY) 3.	3/31/2018	3/31/2018	Completed	Pass & Complete	N/A	
	Enter Revie	ewer Commer	nt				
	3. Ensure that all participating safety net providers are actively sharing EHR systems with local health information exchange/RHIO/SHIN-NY and sharing health information among clinical partners, including direct exchange (secure messaging), alerts and patient record look up.	9/30/2017	9/30/2017	Completed	Pass & Complete	N/A	

NEW<br/>YORK<br/>STATEDepartment<br/>Of HealthMedicaid<br/>Redesign Team

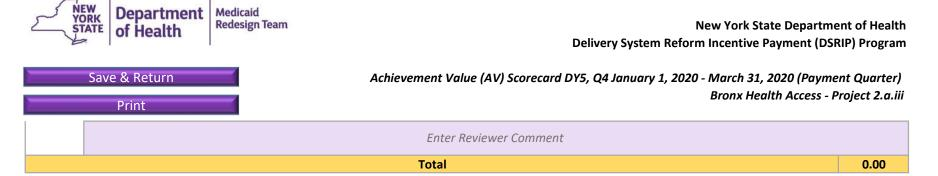
Save & Return

Print



Save & Return Print Achievement Value (AV) Scorecard DY5, Q4 January 1, 2020 - March 31, 2020 (Payment Quarter) Bronx Health Access - Project 2.a.iii

Enter Revie	wer Commen	ot			
4. Ensure that EHR systems used by participating safety net providers meet Meaningful Use and PCMH Level 3 standards and/or APCM.	3/31/2018	3/31/2018	Completed	Pass & Complete	N/A
Enter Revie	wer Commen	nt			
5. Perform population health management by actively using EHRs and other IT platforms, including use of targeted patient registries, for all participating safety net providers.	9/30/2017	9/30/2017	Completed	Pass & Complete	N/A
Enter Revie	wer Commen	it			
6. Develop a comprehensive care management plan for each patient to engage him/her in care and to reduce patient risk factors.	12/31/2016	12/31/2016	Completed	Pass & Complete	N/A
Enter Reviewer Comment					
7. Establish partnerships between primary care providers and the local Health Home for care management services. This plan should clearly delineate roles and responsibilities for both parties.	3/31/2017	3/31/2017	Completed	Pass & Complete	N/A
Enter Reviewer Comment					
8. Establish partnerships between the primary care providers, in concert with the Health Home, with network resources for needed services. Where necessary, the provider will work with local government units (such as SPOAs and public health departments).	3/31/2017	3/31/2017	Completed	Pass & Complete	N/A
Enter Revie	wer Commen	nt			
<ol> <li>9. Implement evidence-based practice guidelines to address risk factor reduction as well as to ensure appropriate management of chronic diseases. Develop educational materials consistent with cultural and linguistic needs of the population.</li> </ol>	3/31/2017	3/31/2017	Completed	Pass & Complete	N/A



	Domain 2 Pay for Reporting					
AV Driving	Measure	<b>Reviewer Status</b>	Avs			
	Medicaid Spending on ER and Inpatient Services ±	Pass & Ongoing	1			
	Enter Reviewer Comment					
	Medicaid spending on Primary Care and community based behavioral health care	Pass & Ongoing	1			
	Enter Reviewer Comment					
	Percent of eligible providers with participating agreements with RHIOs, meeting Meaningful Use criteria and	Pass & Ongoing	1			
	Enter Reviewer Comment					
	Percent of PCP meeting PCMH (NCQA) or Advance Primary Care (SHIP) standards	Pass & Ongoing	1			
	Enter Reviewer Comment					
	Percent of total Medicaid provider reimbursement received through sub-capitation or other forms of non-FFS	Pass & Ongoing	1			
	Enter Reviewer Comment					
	Total		5.00			

	Domain 2 Pay for Performance		
AV Driving	Measure	<b>Reviewer Status</b>	Avs Awardod
	Adult Access to Preventive or Ambulatory Care - 20 to 44 years	Fail	0
	Enter Reviewer Comment		
	Adult Access to Preventive or Ambulatory Care - 45 to 64 years	Fail	0
	Enter Reviewer Comment		
	Adult Access to Preventive or Ambulatory Care - 65 and older	Fail	0
	Enter Reviewer Comment		
	CAHPS Measures - Care Coordination with provider up-to-date about care received from other providers	Fail	0
	Enter Reviewer Comment		
	Children's Access to Primary Care- 12 to 24 months	Fail	0
	Enter Reviewer Comment		



Save & Return

Print

Achievement Value (AV) Scorecard DY5, Q4 January 1, 2020 - March 31, 2020 (Payment Quarter) Bronx Health Access - Project 2.a.iii

	Children's Access to Primary Care- 25 months to 6 years	Fail	0
	Enter Reviewer Comment		
	Children's Access to Primary Care- 7 to 11 years	Fail	0
$\bigcirc$	Enter Reviewer Comment		
	Children's Access to Primary Care- 12 to 19 years	Fail	0
$\bigcirc$	Enter Reviewer Comment		
	Getting Timely Appointments, Care and information (Q6, 8, 10, and 12)	Pass & Ongoing	1
	Enter Reviewer Comment		
	H-CAHPS – Care Transition Metrics	Fail	0
	Enter Reviewer Comment		
	Potentially Avoidable Emergency Room Visits	Fail	0
	Enter Reviewer Comment		
	Potentially Avoidable Readmissions	Fail	0
$\bigcirc$	Enter Reviewer Comment		
	PDI 90– Composite of all measures +/-	Pass & Ongoing	1
	Enter Reviewer Comment		
	PQI 90 – Composite of all measures +/-	Fail	0
	Enter Reviewer Comment		
	Primary Care - Length of Relationship - Q3	Pass & Ongoing	0.5
	Enter Reviewer Comment		
	Primary Care - Usual Source of Care - Q2	Pass & Ongoing	0.5
	Enter Reviewer Comment	5- 0	
	Total		3.00



Save & Return Print Achievement Value (AV) Scorecard DY5, Q4 January 1, 2020 - March 31, 2020 (Payment Quarter) Bronx Health Access - Project 2.b.i

	Project Snapshot	Payment Snapshot	
Project Domain	System Transformation Projects (Domain 2)	DY5, Q4 Payment Available	\$ 275,704
Project ID	2.b.i	DY5, Q4 Payment Earned	\$ 96,221
Project Title	Ambulatory ICUs		

			2.b.i Scores	heet							
Domain	Component	Review Status	AVs Available	Net AVs Awarded	Percentage AV	Domain Funding % (DY5)	Domain Funding % (DY5, Q4)	Payment Available (\$)	Net Payment Earned (\$)		
	Domain 1 Organizational	Complete	5.00	5.00	100%	0%					
Domain 1	Project Implementation Speed	N/A	N/A	N/A	0%		0%	-	-		
	Patient Engagement Speed	N/A	N/A	N/A	0%						
	Domain 1 Subtotal		5.00	5.00	100%	0%	0%	-	-		
Domain 2	Domain 2 Pay for Reporting (P4R)	Complete	5.00	5.00	100%	7%	7%	19,299	19,299		
Domain 2	Domain 2 Pay for Performance (P4P)	Complete	10.00	3.00	30%	93%	93%	256,405	76,921		
	Domain 2 Subtotal		15.00	8.00	53%	100%	100%	275,704	96,221		
	Total	Complete	20.00	13.00	65%	100%	100%	275,704	96,221		

Total Project 2.b.i AVs Awarded: 13 out of 20

Hide Reviewer Comments

Domain 1 Project Milestones - Project 2.b.i						
AV Driving	Project Requirement and Metric/Deliverable	Required Due Date	Committed Due Date	Milestone Status	Reviewer Status	AVs Awarded
	Module 1 - Major risks to implementation and mitigation strategies	Ongoing	N/A	In Process	Pass & Ongoing	N/A

Achievement Value (AV) Scorecard DY5, Q4 January 1, 2020 - March 31, 2020 (Payment Quarter) Bronx Health Access - Project 2.b.i

-	Enter Reviewer Comment						
	Module 2 - Project Implementation Speed	Ongoing	N/A	Completed	Please Select	N/A	
	Enter Reviewer Comment						
	Module 3 - Patient Engagement Speed	Ongoing	N/A	Completed	Please Select	N/A	
	Enter Reviewer Comment						
	Total					0.00	

	Domain 1 Project Prescribed N	1ilestones - P	roject 2.b.i				
AV Driving	Project Requirement and Metric/Deliverable	Required Due Date	Committed Due Date	Milestone Status	Reviewer Status	AVs Awarded	
	1. Ensure Ambulatory ICU is staffed by or has access to a network of providers including medical, behavioral health, nutritional, rehabilitation and other necessary provider specialties that is sufficient to meet the needs of the target population.	3/31/2019	3/31/2019	Completed	Pass & Complete	0.50	
	Enter Reviewer Comment						
	2. Ensure Ambulatory ICU is integrated with all relevant Health Homes in the community.	3/31/2019	3/31/2019	Completed	Pass & Complete	0.50	
	Enter Reviewer Comment						
	3. Use EHRs and other technical platforms to track all patients engaged in the project, including collecting community data and Health Home referrals.	3/31/2017	3/31/2017	Completed	Pass & Complete	N/A	
	Enter Reviewer Comment						

YORK YORK STATE of Health Medicaid Redesign Team

Save & Return

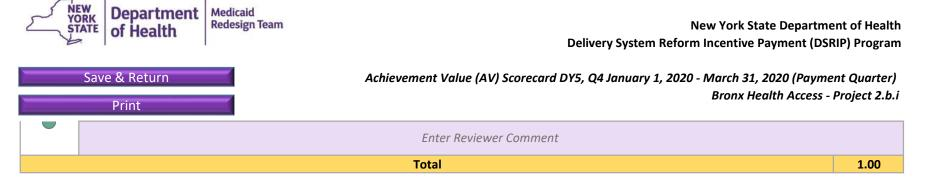
Print



Sav	/e &	Return	
	Pr	int	

Achievement Value (AV) Scorecard DY5, Q4 January 1, 2020 - March 31, 2020 (Payment Quarter) Bronx Health Access - Project 2.b.i

4. Establish care managers co-located at each Ambulatory ICU site.	3/31/2017	3/31/2017	Completed	Pass & Complete	N/A		
Enter Revie	wer Commer	t					
5. Ensure that all safety net project participants are actively sharing EHR systems with local health information exchange/RHIO/SHIN-NY and sharing health information among clinical partners, including Direct exchange (secure messaging), alerts and patient record look up.	3/31/2018	3/31/2018	Completed	Pass & Complete	N/A		
Enter Revie	wer Commen	t					
6. Ensure that EHR systems used by participating providers meet Meaningful Use and PCMH Level 3 standards and/or APCM.	3/31/2018	3/31/2018	Completed	Pass & Complete	N/A		
Enter Revie	wer Commen	t					
7. Implementation of a secure patient portal that supports patient communication and engagement as well as provides assistance for self-management.	12/31/2016	12/31/2016	Completed	Pass & Complete	N/A		
Enter Reviewer Comment							
8. Establish a multi-disciplinary, team-based care review and planning process to ensure that all Ambulatory ICU patients benefit from the input of multiple providers.	3/31/2017	3/31/2017	Completed	Pass & Complete	N/A		
Enter Revie	wer Commen	t					
9. Deploy a provider notification/secure messaging system to alert care managers and Health Homes of important developments in patient care and utilization.	12/31/2016	12/31/2016	Completed	Pass & Complete	N/A		
Enter Reviewer Comment							
10. Use EHRs and other technical platforms to track all patients engaged in the project.	3/31/2017	3/31/2017	Completed	Pass & Complete	N/A		



	Domain 2 Pay for Reporting					
AV Driving	Measure	Reviewer Status	Avs			
	Medicaid Spending on ER and Inpatient Services ±	Pass & Ongoing	1			
	Enter Reviewer Comment					
	Medicaid spending on Primary Care and community based behavioral health care	Pass & Ongoing	1			
	Enter Reviewer Comment					
	Percent of eligible providers with participating agreements with RHIOs, meeting Meaningful Use criteria and	Pass & Ongoing	1			
	Enter Reviewer Comment					
	Percent of PCP meeting PCMH (NCQA) or Advance Primary Care (SHIP) standards	Pass & Ongoing	1			
	Enter Reviewer Comment					
	Percent of total Medicaid provider reimbursement received through sub-capitation or other forms of non-FFS	Pass & Ongoing	1			
	Enter Reviewer Comment					
	Total		5.00			

	Domain 2 Pay for Performance		
AV Driving	Measure	<b>Reviewer Status</b>	Avs
	Adult Access to Preventive or Ambulatory Care - 20 to 44 years	Fail	0
	Enter Reviewer Comment		
	Adult Access to Preventive or Ambulatory Care - 45 to 64 years	Fail	0
	Enter Reviewer Comment		
	Adult Access to Preventive or Ambulatory Care - 65 and older	Fail	0
	Enter Reviewer Comment		-
	CAHPS Measures - Care Coordination with provider up-to-date about care received from other providers	Fail	0
	Enter Reviewer Comment		
	Children's Access to Primary Care- 12 to 24 months	Fail	0
	Enter Reviewer Comment		



Save & Return

Print

Achievement Value (AV) Scorecard DY5, Q4 January 1, 2020 - March 31, 2020 (Payment Quarter) Bronx Health Access - Project 2.b.i

	Children's Access to Primary Care- 25 months to 6 years	Fail	0
	Enter Reviewer Comment		
	Children's Access to Primary Care- 7 to 11 years	Fail	0
	Enter Reviewer Comment	· · · · · · · · · · · · · · · · · · ·	
	Children's Access to Primary Care- 12 to 19 years	Fail	0
	Enter Reviewer Comment		
	Getting Timely Appointments, Care and information (Q6, 8, 10, and 12)	Pass & Ongoing	1
	Enter Reviewer Comment		
	H-CAHPS – Care Transition Metrics	Fail	0
	Enter Reviewer Comment		
	Potentially Avoidable Emergency Room Visits	Fail	0
$\bigcirc$	Enter Reviewer Comment		
	Potentially Avoidable Readmissions	Fail	0
$\bigcirc$	Enter Reviewer Comment		
	PDI 90– Composite of all measures +/-	Pass & Ongoing	1
	Enter Reviewer Comment		
-	PQI 90 – Composite of all measures +/-	Fail	0
	Enter Reviewer Comment		
	Primary Care - Length of Relationship - Q3	Pass & Ongoing	0.5
	Enter Reviewer Comment		
_	Primary Care - Usual Source of Care - Q2	Pass & Ongoing	0.5
$\bigcirc$	Enter Reviewer Comment		0.0
	Total		3.00



Save & Return Print Achievement Value (AV) Scorecard DY5, Q4 January 1, 2020 - March 31, 2020 (Payment Quarter) Bronx Health Access - Project 2.b.iv

	Project Snapshot		Payment Snapshot	
Project Domain	System Transformation Projects (Domain 2)	1	DY5, Q4 Payment Available	\$ 329,565
Project ID	2.b.iv		DY5, Q4 Payment Earned	\$ 115,018
Project Title	Care transitions intervention patients with a care transition plan developed prior to discharge.			

	2.b.iv Scoresheet											
Domain	Component	Review Status	AVs Available	Net AVs Awarded	Percentage AV	Domain Funding % (DY5)	Domain Funding % (DY5, Q4)	Payment Available (\$)	Net Payment Earned (\$)			
	Domain 1 Organizational	Complete	5.00	5.00	100%							
Domain 1	Project Implementation Speed	N/A	N/A	N/A	0%	0%	0%	-	-			
	Patient Engagement Speed	N/A	N/A	N/A	0%							
	Domain 1 Subtotal		5.00	5.00	100%	0%	0%	-	-			
Domain 2	Domain 2 Pay for Reporting (P4R)	Complete	5.00	5.00	100%	7%	7%	23,070	23,070			
Domain 2	Domain 2 Pay for Performance (P4P)	Complete	10.00	3.00	30%	93%	93%	Available (\$)	91,949			
	Domain 2 Subtotal		15.00	8.00	53%	100%	100%	329,565	115,018			
	Total	Complete	20.00	13.00	65%	100%	100%	329,565	115,018			

Total Project 2.b.iv AVs Awarded: 13 out of 20

Domain 1 Project Milestones - Project 2.b.iv									
AV Driving	Driving Project Requirement and Metric/Deliverable		Committed Due Date	Milestone Status	Reviewer Status	AVs Awarded			
	Module 1 - Major risks to implementation and mitigation strategies	Ongoing	N/A	In Process	Pass & Ongoing	N/A			

Achievement Value (AV) Scorecard DY5, Q4 January 1, 2020 - March 31, 2020 (Payment Quarter) Bronx Health Access - Project 2.b.iv

-	Enter Reviewer Comment									
	Module 2 - Project Implementation Speed	Ongoing	N/A	Completed	Please Select	N/A				
	Enter Revie	wer Commen	t							
	Module 3 - Patient Engagement Speed	Ongoing	N/A	Completed	Please Select	N/A				
	Enter Reviewer Comment	t								
	Total					0.00				

	Domain 1 Project Prescribed M	lilestones - Pr	oject 2.b.iv									
AV Driving	Project Requirement and Metric/Deliverable	Required Due Date	Committed Due Date	Milestone Status	Reviewer Status	AVs Awarded						
	<ol> <li>Develop standardized protocols for a Care Transitions Intervention Model with all participating hospitals, partnering with a home care service or other appropriate community agency.</li> </ol>	3/31/2017	3/31/2017	Completed	Pass & Complete	N/A						
	Enter Reviewer Comment											
	<ol> <li>Engage with the Medicaid Managed Care Organizations and Health Homes to develop transition of care protocols that will ensure appropriate post-discharge protocols are followed.</li> </ol>	3/31/2018	3/31/2018	Completed	Pass & Complete	N/A						
	Enter Revie	ewer Commer	nt									
	3. Ensure required social services participate in the project.	3/31/2018	3/31/2018	Completed	Pass & Complete	N/A						
	Enter Reviewer Comment											

NEW YORK STATE Of Health Medicaid Redesign Team

Save & Return

Print



N/A

N/A

N/A

N/A

0.00

#### Save & Return Achievement Value (AV) Scorecard DY5, Q4 January 1, 2020 - March 31, 2020 (Payment Quarter) Bronx Health Access - Project 2.b.iv Print 4. Transition of care protocols will include early notification of planned discharges and the ability of the transition care manager to visit the 3/31/2017 3/31/2017 Pass & Complete Completed patient in the hospital to develop the transition of care services. Enter Reviewer Comment 5. Protocols will include care record transitions with timely updates 3/31/2017 3/31/2017 Completed Pass & Complete provided to the members' providers, particularly primary care provider. Enter Reviewer Comment 3/31/2017 3/31/2017 6. Ensure that a 30-day transition of care period is established. Pass & Complete Completed Enter Reviewer Comment 7. Use EHRs and other technical platforms to track all patients engaged Pass & Complete 3/31/2017 3/31/2017 Completed in the project.

Enter Reviewer Comment Total

	Domain 2 Pay for Reporting							
AV Driving	Measure	<b>Reviewer Status</b>	Avs					
	Medicaid Spending on ER and Inpatient Services ±	Pass & Ongoing	1					
	Enter Reviewer Comment							
	Medicaid spending on Primary Care and community based behavioral health care	Pass & Ongoing	1					
	Enter Reviewer Comment							
	Percent of eligible providers with participating agreements with RHIOs, meeting Meaningful Use criteria and	Pass & Ongoing	1					
	Enter Reviewer Comment							
	Percent of PCP meeting PCMH (NCQA) or Advance Primary Care (SHIP) standards	Pass & Ongoing	1					
	Enter Reviewer Comment							
	Percent of total Medicaid provider reimbursement received through sub-capitation or other forms of non-FFS	Pass & Ongoing	1					

Achievement Value (AV) Scorecard DY5, Q4 January 1, 2020 -	March 31, 2020 (Payment Quarter)
	Bronx Health Access - Project 2.b.iv

Enter Reviewer Comment	
Total	5.00

	Domain 2 Pay for Performance		
AV Driving	Measure	Reviewer Status	AVS
	Adult Access to Preventive or Ambulatory Care - 20 to 44 years	Fail	0
	Enter Reviewer Comment		
	Adult Access to Preventive or Ambulatory Care - 45 to 64 years	Fail	0
	Enter Reviewer Comment	_	
	Adult Access to Preventive or Ambulatory Care - 65 and older	Fail	0
	Enter Reviewer Comment	_	
	CAHPS Measures - Care Coordination with provider up-to-date about care received from other providers	Fail	0
	Enter Reviewer Comment		
	Children's Access to Primary Care- 12 to 24 months	Fail	0
	Enter Reviewer Comment		
	Children's Access to Primary Care- 25 months to 6 years	Fail	0
	Enter Reviewer Comment		
	Children's Access to Primary Care- 7 to 11 years	Fail	0
	Enter Reviewer Comment		
	Children's Access to Primary Care- 12 to 19 years	Fail	0
	Enter Reviewer Comment		
	Getting Timely Appointments, Care and information (Q6, 8, 10, and 12)	Pass & Ongoing	1
	Enter Reviewer Comment		
	H-CAHPS – Care Transition Metrics	Fail	0
	Enter Reviewer Comment		
	Potentially Avoidable Emergency Room Visits	Fail	0
	Enter Reviewer Comment		
	Potentially Avoidable Readmissions	Fail	0
	Enter Reviewer Comment		
	PDI 90– Composite of all measures +/-	Pass & Ongoing	1



Save & Return

Print

New YORK STATEDepartment of HealthMedicaid Redesign TeamNew York State Department of Delivery System Reform Incentive Payment (DSRIP)					
	Save & Return Print	Achievement Value (AV) Scorecard DY5, Q4 January 1, 2020	) - March 31, 2020 (Payme Bronx Health Access - P		
		Enter Reviewer Comment			
	PQI 90 – Composite of all measures +/-		Fail	0	
		Enter Reviewer Comment			
	Primary Care - Length of Relationship - Q3		Pass & Ongoing	0.5	
		Enter Reviewer Comment			
	Primary Care - Usual Source of Care - Q2		Pass & Ongoing	0.5	
		Enter Reviewer Comment			
		Total		3.00	



Save & Return Print Achievement Value (AV) Scorecard DY5, Q4 January 1, 2020 - March 31, 2020 (Payment Quarter) Bronx Health Access - Project 3.a.i


	Project Snapshot	Payment Snapshot	
<b>Project Domain</b>	Clinical Improvement Projects (Domain 3)	DY5, Q4 Payment Available	\$ 283,979
Project ID	3.a.i	DY5, Q4 Payment Earned	\$ 130,630
Project Title	Integration of primary care and behavioral health services		

	3.a.i Scoresheet											
Domain	Component	Review Status	AVs Available	Net AVs Awarded	Percentage AV	Domain Funding % (DY5)	Domain Funding % (DY5, Q4)	Payment Available (\$)	Net Payment Earned (\$)			
	Domain 1 Organizational	Complete	5.00	5.00	100%							
Domain 1	Project Implementation Speed	N/A	N/A	N/A	0%	0%	0% 0%	-	-			
	Patient Engagement Speed	N/A	N/A	N/A	0%							
	Domain 1 Subtotal		5.00	5.00	100%	0%	0%	-	-			
Domain 3	Domain 3 Pay for Reporting (P4R)	Complete	10.00	10.00	100%	10%	10%	Available (\$) - 28,398 255,581	28,398			
Domain 5	Domain 3 Pay for Performance	complete	10.00	4.00	40%	90%	90%		102,232.44			
	Domain 3 Subtotal		20.00	14.00	70%	100%	100%	283,979	130,630			
	Total	Complete	25.00	19.00	76%	100%	100%	283,979	130,630			

Total Project 3.a.i AVs Awarded: 19 out of 25

Domain 1 Project Milestones - Project 3.a.i							
	AV Driving	Project Requirement and Metric/Deliverable	ric/Deliverable Required Committee Due Date Due Date		Reviewer Status		AVs Awarded
		Module 1 - Major risks to implementation and mitigation strategies	Ongoing	N/A	In Process	Pass & Ongoing	N/A

STATE Of Health	Medicaid Redesign Team New York State Department of Health Delivery System Reform Incentive Payment (DSRIP) Program
Save & Return	Achievement Value (AV) Scorecard DY5, Q4 January 1, 2020 - March 31, 2020 (Payment Quarter)
Print	Bronx Health Access - Project 3.a.i
	Enter Reviewer Comment



Achievement Value (AV) Scorecard DY5, Q4 January 1, 2020 - March 31, 2020 (Payment Quarter) Bronx Health Access - Project 3.a.i

Module 2 - Project Implementation Speed	Ongoing	N/A	Completed	Please Select	N/A			
Enter Reviewer Comment								
Module 3 - Patient Engagement Speed	Ongoing	N/A	Completed	Please Select	N/A			
Enter Reviewer Comment								
Total								

	Domain 1 Project Prescribed Milestones - Project 3.a.i Models 1, 2 and 3								
✓ 3.a.i Model 1									
Model	AV Driving	Project Requirement and Metric/Deliverable	Required Committed Due Date Due Date		Milestone Status	Reviewer Status	AVs Awarded		
	1. Co-locate behavioral health services at primary care practice sites. All participating primary care practices must meet 2014 NCQA level 3 PCMH or Advance Primary Care Model standards by DY 3.		3/31/2018	3/31/2018	Completed	Pass & Complete	N/A		
		Enter Reviewer Comment							
		2. Develop collaborative evidence-based standards of care including medication management and care engagement process.	3/31/2017	3/31/2017	Completed	Pass & Complete	N/A		
3.a.i Model 1		Ent	er Reviewer	Comment					
		3. Conduct preventive care screenings, including behavioral health screenings (PHQ-2 or 9 for those screening positive, SBIRT) implemented for all patients to identify unmet needs.	9/30/2017	9/30/2017	Completed	Pass & Complete	N/A		



Save & Return

Print



Save & Return		Achievement Va	Achievement Value (AV) Scorecard DY5, Q4 January 1, 2020 - March 31, 2020 (Payment Quarter)					
Print						Bronx Health Access -	Project 3.a.i	
			Enter Reviewe	Comment				
4. Use EHRs or other technical pla engaged in this project.		4. Use EHRs or other technical platforms to track all patie engaged in this project.	ts 3/31/2017	3/31/2017	Completed	Pass & Complete	N/A	



#### Print Enter Reviewer Comment 9. Implement IMPACT Model at Primary Care Sites. Pass & Complete 9/30/2017 9/30/2017 Completed N/A Enter Reviewer Comment 10. Utilize IMPACT Model collaborative care standards, including developing coordinated evidence-based care 3/31/2017 3/31/2017 Completed Pass & Complete N/A standards and policies and procedures for care engagement. Enter Reviewer Comment 11. Employ a trained Depression Care Manager meeting 3/31/2017 3/31/2017 Completed Pass & Complete N/A requirements of the IMPACT model. Enter Reviewer Comment 12. Designate a Psychiatrist meeting requirements of the 3.a.i Model 3 3/31/2017 3/31/2017 Pass & Complete Completed N/A IMPACT Model. Enter Reviewer Comment Pass & Complete 13. Measure outcomes as required in the IMPACT Model. 3/31/2018 3/31/2018 Completed N/A Enter Reviewer Comment 14. Provide "stepped care" as required by the IMPACT Model. 6/30/2017 6/30/2017 Completed Pass & Complete N/A Enter Reviewer Comment 15. Use EHRs or other technical platforms to track all patients 3/31/2017 3/31/2017 Completed Pass & Complete N/A engaged in this project.

Achievement Value (AV) Scorecard DY5, Q4 January 1, 2020 - March 31, 2020 (Payment Quarter) Bronx Health Access - Project 3.a.i

Save & Return

STATE OF Health Medicaid Redesign Team	New York State Department of Health Delivery System Reform Incentive Payment (DSRIP) Program
Save & Return	Achievement Value (AV) Scorecard DY5, Q4 January 1, 2020 - March 31, 2020 (Payment Quarter)
Print	Bronx Health Access - Project 3.a.i
	Enter Reviewer Comment
	Total 0

	Domain 3 Pay for Reporting		
AV Driving	Measure	Reviewer Status	AVS
	Adherence to Antipsychotic Medications for People with Schizophrenia	Pass & Ongoing	1
	Antidepressant Medication Management - Effective Acute Phase Treatment	Pass & Ongoing	0.5
	Antidepressant Medication Management - Effective Continuation Phase Treatment	Pass & Ongoing	0.5
	Cardiovascular Monitoring for People with Cardiovascular Disease and Schizophrenia	Pass & Ongoing	1
	Diabetes Monitoring for People with Diabetes and Schizophrenia	Pass & Ongoing	1
	Diabetes Screening for People with Schizophrenia or Bipolar Disease who are Using Antipsychotic Medication	Pass & Ongoing	1
	Follow-up after hospitalization for Mental Illness - within 30 days	Pass & Ongoing	0.5



Save & Return
---------------

Print

Achievement Value (AV) Scorecard DY5, Q4 January 1, 2020 - March 31, 2020 (Payment Quarter) Bronx Health Access - Project 3.a.i

Follow-up after hospitalization for Mental Illness - within 7 days	Pass & Ongoing	0.5
Follow-up care for Children Prescribed ADHD Medications - Continuation Phase	Pass & Ongoing	0.5
Follow-up care for Children Prescribed ADHD Medications - Initiation Phase	Pass & Ongoing	0.5
Engagement of Alcohol and Other Drug Dependence Treatment (initiation and 2 visits within 44 days)	Pass & Ongoing	0.5
Initiation of Alcohol and Other Drug Dependence Treatment (1 visit within 14 days)	Pass & Ongoing	0.5
Screening for Clinical Depression and follow-up	Pass & Ongoing	1
Potentially Preventable Emergency Department Visits (for persons with BH diagnosis) $\pm$	Pass & Ongoing	1
Total		10



Save & Return Print

Achievement Value (AV) Scorecard DY5, Q4 January 1, 2020 - March 31, 2020 (Payment Quarter) Bronx Health Access - Project 3.a.i

	Domain 3 Pay for Performance		
AV Driving	Measure	<b>Reviewer Status</b>	Avs
	Adherence to Antipsychotic Medications for People with Schizophrenia	Fail	0
	Antidepressant Medication Management - Effective Acute Phase Treatment	Fail	0
	Acticle and the direction Management of fife stice Constinuation Directory at	<b>5</b> -11	0
	Antidepressant Medication Management - Effective Continuation Phase Treatment	Fail	0
	Cardiovascular Monitoring for People with Cardiovascular Disease and Schizophrenia	Pass & Ongoing	1
	Diabetes Monitoring for People with Diabetes and Schizophrenia	Fail	0
		-	
	Diabetes Screening for People with Schizophrenia or Bipolar Disease who are Using Antipsychotic Medication	Pass & Ongoing	1
	Follow-up after hospitalization for Mental Illness - within 30 days	Pass & Ongoing	0.5
	Follow-up after hospitalization for Mental Illness - within 7 days	Fail	0
		-	
	Follow-up care for Children Prescribed ADHD Medications - Continuation Phase	Pass & Ongoing	0.5
	Follow-up care for Children Prescribed ADHD Medications - Initiation Phase	Fail	0
	Tonow-up care for children rescribed Abrid Medications - initiation rinase	i dii	0
	Engagement of Alcohol and Other Drug Dependence Treatment (initiation and 2 visits within 44 days)	Fail	0
	Initiation of Alcohol and Other Drug Dependence Treatment (1 visit within 14 days)	Fail	0
	Conserve for Christel Depression and follow on		-
	Screening for Clinical Depression and follow-up	Pass & Ongoing	1
	Potentially Preventable Emergency Department Visits (for persons with BH diagnosis) ±	Fail	0
			U U

STATE Department of Health	Medicaid Redesign Team	New York State Departme Delivery System Reform Incentive Payment (DSR	
Save & Return		Achievement Value (AV) Scorecard DY5, Q4 January 1, 2020 - March 31, 2020 (Paymer	
Print		Bronx Health Access - I	Project 3.a.i
		Total	4



Save & Return Print Achievement Value (AV) Scorecard DY5, Q4 January 1, 2020 - March 31, 2020 (Payment Quarter) Bronx Health Access - Project 3.c.i

	Project Snapshot	Payment Snapshot	
Project Domain	Clinical Improvement Projects (Domain 3)	DY5, Q4 Payment Available	\$ 225,247
Project ID	3.c.i	DY5, Q4 Payment Earned	\$ 67,574
Project Title	Evidence-based strategies for disease management in high risk/affected populations. (adult only)		

		3.c.i Scores	heet						
Domain	Component	Review Status	AVs Available	Net AVs Awarded	Percentage AV	Domain Funding % (DY5)	Domain Funding % (DY5, Q4)	Payment Available (\$)	Net Payment Earned (\$)
	Domain 1 Organizational	Complete	5.00	5.00	100%	0%	0%		
Domain 1	Project Implementation Speed	N/A	N/A	N/A	0%			-	-
	Patient Engagement Speed	N/A	N/A	N/A	0%				
	Domain 1 Subtotal		5.00	5.00	100%	0%	0%	-	-
Domain 3	Domain 3 Pay for Reporting (P4R)	Complete	6.00	6.00	100%	10%	10%	22,525	22,525
Domain 5	Domain 3 Pay for Performance (P4P)	complete	6.00	1.33	22%	90%	90%	202,722	45,049
	Domain 2 Subtotal		12.00	7.33	61%	100%	100%	225,247	67,574
	Total	Complete	17.00	12.33	73%	100%	100%	225,247	67,574

Total Project 3.c.i AVs Awarded: 12.33 out of 17

	Domain 1 Project Milestones - Project 3.c.i						
AV Driving	Project Requirement and Metric/Deliverable	Required Due Date	Committed Due Date	Milestone Status	Reviewer Status	AVs Awarded	
	Module 1 - Major risks to implementation and mitigation strategies	Ongoing	N/A	In Process	Pass & Ongoing	N/A	

Achievement Value (AV) Scorecard DY5, Q4 January 1, 2020 - March 31, 2020 (Payment Quarter) Bronx Health Access - Project 3.c.i

Enter Reviewer Comment								
Module 2 - Project Implementation Speed	Ongoing	N/A	Completed	Please Select	N/A			
Enter Reviewer Comment								
Module 3 - Patient Engagement Speed	Ongoing	N/A	Completed	Please Select	N/A			
Enter Reviewer Comment								
Total					0.00			

	Domain 1 Project Prescribed Milestones - P	roject 3.c.i							
AV Driving	Project Requirement and Metric/Deliverable	Committed Due Date	Milestone Status	Reviewer Status	AVs Awarded				
	1. Implement evidence-based best practices for disease management, specific to diabetes, in community and ambulatory care settings.	12/31/2016	Completed	Pass & Complete	N/A				
	Enter Reviewer Commer	Enter Reviewer Comment							
	2. Engage at least 80% of primary care providers within the PPS in the implementation of disease management evidence-based best practices.	3/31/2017	Completed	Pass & Complete	N/A				
	Enter Reviewer Commer	nt							
	3. Develop care coordination teams (including diabetes educators, nursing staff, behavioral health providers, pharmacy, community health workers, and Health Home care managers) to improve health literacy, patient self-efficacy, and patient self-management.	3/31/2017	Completed	Pass & Complete	N/A				
	Enter Reviewer Comment								
	4. Develop "hot spotting" strategies, in concert with Health Homes, to implement programs such as the Stanford Model for chronic diseases in high risk neighborhoods.	3/31/2017	Completed	Pass & Complete	N/A				



Save & Return Print



Save & Return

Print

Achievement Value (AV) Scorecard DY5, Q4 January 1, 2020 - March 31, 2020 (Payment Quarter) Bronx Health Access - Project 3.c.i

Enter Reviewer Comment								
5. Ensure coordination with the Medicaid Managed Care organizations serving the target population.3/31/2018CompletedPass & Complete								
Enter Reviewer Commen	Enter Reviewer Comment							
6. Use EHRs or other technical platforms to track all patients engaged in this project. 3/31/2017 Completed Pass & Complete N/A								
Enter Reviewer Comment								
7. Meet Meaningful Use and PCMH Level 3 standards and/or APCM by the end of Demonstration Year 3 for EHR systems used by participating safety net providers.	3/31/2018	Completed	Pass & Complete	N/A				
Enter Reviewer Comment								
Total				0.00				

	Domain 3 Pay for Reporting		
AV Driving	Measure	Reviewer Status	AVs Awarded
	Comprehensive Diabetes Care: Hemoglobin A1c (HbA1c) Poor Control (>9.0%) ±	Pass & Ongoing	1
	Comprehensive Diabetes screening – All Three Tests (HbA1c, dilated eye exam, nephropathy monitor)	Pass & Ongoing	1
	Flu Shots for Adults Ages 18 – 64	Pass & Ongoing	1



	, ,	, 0
Save & Return         Achievement Value (AV) Scorecard DY5, Q4 January 1, 2020		-
Print	Bronx Health Access -	Project 3.c.i
Health Literacy - Instructions Easy to Understand	Pass & Ongoing	0.3333333
Health Literacy - Describing How to Follow Instructions	Pass & Ongoing	0.3333333
Health Literacy - Explained What to do if Illness Got Worse	Pass & Ongoing	0.3333333
Medical Assistance with Smoking and Tobacco Use Cessation - Advised to Quit	Pass & Ongoing	0.3333333
Medical Assistance with Smoking and Tobacco Use Cessation - Discussed Cessation Medication	Pass & Ongoing	0.3333333
Medical Assistance with Smoking and Tobacco Use Cessation - Discussed Cessation Strategies	Pass & Ongoing	0.3333333
Prevention Quality Indicator # 1 (DM Short term complication) $\pm$	Pass & Ongoing	1
Total		6.00

Domain 3 Pay for Performance



	Print	Bronx Health Access -	Project 3.c.i
AV Driving	Measure	Reviewer Status	AVS
	Medical Assistance with Smoking and Tobacco Use Cessation - Advised to Quit	Fail	0
	Medical Assistance with Smoking and Tobacco Use Cessation - Discussed Cessation Medication	Pass & Ongoing	0.3333333
	Medical Assistance with Smoking and Tobacco Use Cessation - Discussed Cessation Strategies	Fail	0
	Flu Shots for Adults Ages 18 – 64	Pass & Ongoing	1
	Health Literacy - Instructions Easy to Understand	Fail	0
	Health Literacy - Describing How to Follow Instructions	Fail	0
	Health Literacy - Explained What to do if Illness Got Worse	Fail	0
	Prevention Quality Indicator # 1 (DM Short term complication) $\pm$	Fail	0

### Save & Return

Achievement Value (AV) Scorecard DY5, Q4 January 1, 2020 - March 31, 2020 (Payment Quarter) Bronx Health Access - Proiect 3.c.i





Achievement Value (AV) Scorecard DY5, Q4 January 1, 2020 - March 31, 2020 (Payment Quarter) Bronx Health Access - Project 3.c.i

Comprehensive Diabetes screening – All Three Tests (HbA1c, dilated eye exam, nephropathy monitor)	Fail	0
Comprehensive Diabetes Care: Hemoglobin A1c (HbA1c) Poor Control (>9.0%) ±	Fail	0
Total		1.33



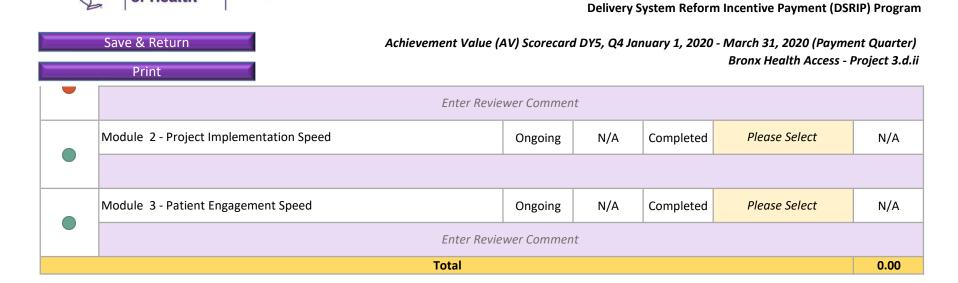
Save & Return Print Achievement Value (AV) Scorecard DY5, Q4 January 1, 2020 - March 31, 2020 (Payment Quarter) Bronx Health Access - Project 3.d.ii

	Project Snapshot		Payment Snapshot	
<b>Project Domain</b>	Clinical Improvement Projects (Domain 3)	1	DY5, Q4 Payment Available	\$ 241,079
Project ID	3.d.ii		DY5, Q4 Payment Earned	\$ 186,836
Project Title	Expansion of asthma home-based self- management program			

	3.d.ii Scoresheet								
Domain	Component	Review Status	AVs Available	Net AVs Awarded	Percentage AV	Domain Funding % (DY5)	Domain Funding % (DY5, Q4)	Payment Available (\$)	Net Payment Earned (\$)
	Domain 1 Organizational	Complete	5.00	5.00	100%		0%	-	
Domain 1	Project Implementation Speed	N/A	N/A	N/A	0%	0%			-
	Patient Engagement Speed	N/A	N/A	N/A	0%				
	Domain 1 Subtotal		5.00	5.00	100%	0%	0%	-	-
Domain 3	Domain 3 Pay for Reporting (P4R)	Complete	4.00	4.00	100%	10%	10%	24,108	24,108
Domain 5	Domain 3 Pay for Performance (P4P)	complete	4.00	3.00	75%	90%	90%	216,971	162,728
	Domain 2 Subtotal		8.00	7.00	88%	100%	100%	241,079	186,836
	Total	Complete	13.00	12.00	92%	100%	100%	241,079	186,836

Total Project 3.d.ii AVs Awarded: 12 out of 13

	Domain 1 Project Milestones - Project 3.d.ii						
AV Driving	Project Requirement and Metric/Deliverable	Required Due Date	Committed Due Date	Milestone Status	Reviewer Status	AVs Awarded	
	Module 1 - Major risks to implementation and mitigation strategies	Ongoing	N/A	In Process	Pass & Ongoing	N/A	



New York State Department of Health

NEW YORK STATE Department of Health

Medicaid Redesign Team

	Domain 1 Project Prescribed Milestones - Project 3.d.ii							
AV Driving	Project Requirement and Metric/Deliverable	Required Due Date	Committed Due Date	Milestone Status	Reviewer Status	AVs Awarded		
	1. Expand asthma home-based self-management program to include home environmental trigger reduction, self-monitoring, medication use, and medical follow-up.	6/30/2017	6/30/2017	Completed	Pass & Complete	N/A		
	Enter Reviewer Comment							
	<ol> <li>Establish procedures to provide, coordinate, or link the client to resources for evidence-based trigger reduction interventions.</li> <li>Specifically, change the patient's indoor environment to reduce exposure</li> </ol>	3/31/2017	3/31/2017	Completed	Pass & Complete	N/A		
	Enter Reviewer Comment							
	<ol><li>Develop and implement evidence-based asthma management guidelines.</li></ol>	3/31/2017	3/31/2017	Completed	Pass & Complete	N/A		
	Enter Revie	wer Commer	nt					



Save & Return Achievement Value (A	AV) Scorecard	d DY5, Q4 Jar	nuary 1, 2020	- March 31, 2020 (Payme Bronx Health Access - I			
Print					-,		
4. Implement training and asthma self-management education services, including basic facts about asthma, proper medication use, identification and avoidance of environmental exposures that worsen asthma, self-monitoring of asthma symptoms and asthma control, and using written asthma action plans.	3/31/2017	3/31/2017	Completed	Pass & Complete	N/A		
Enter Revie	ewer Commer	t					
5. Ensure coordinated care for asthma patients includes social services and support.	12/31/2017	12/31/2017	Completed	Pass & Complete	N/A		
Enter Revie	wer Commer	t					
6. Implement periodic follow-up services, particularly after ED or hospital visit occurs, to provide patients with root cause analysis of what happened and how to avoid future events.	3/31/2017	3/31/2017	Completed	Pass & Complete	N/A		
Enter Revie	ewer Commer	t					
7. Ensure communication, coordination, and continuity of care with Medicaid Managed Care plans, Health Home care managers, primary care providers, and specialty providers.	3/31/2018	3/31/2018	Completed	Pass & Complete	N/A		
Enter Reviewer Comment							
8. Use EHRs or other technical platforms to track all patients engaged in this project.	3/31/2017	3/31/2017	Completed	Pass & Complete	N/A		
Enter Reviewer Comment							
Total					0.00		

Domain 3 Pay for Reporting						
AV Driving	Measure	Reviewer Status	AVs Awarded			



## Save & Return

Print

Achievement Value (AV) Scorecard DY5, Q4 January 1, 2020 - March 31, 2020 (Payment Quarter) Bronx Health Access - Project 3.d.ii

Asthma Medication Ratio (5 – 64 Years)	Pass & Ongoing	1
Medication Management for People with Asthma (5 - 64 years) - 50% of Treatment days covered	Pass & Ongoing	0.5
Medication Management for People with Asthma (5 - 64 years) - 75% of Treatment days covered	Pass & Ongoing	0.5
Pediatric Quality Indicator #14 Pediatric Asthma ±	Pass & Ongoing	1
Prevention Quality Indicator # 15 Younger Adult Asthma ±	Pass & Ongoing	1
Total		4.00

	Domain 3 Pay for Performance		
AV Driving	Measure	<b>Reviewer Status</b>	Avs
	Asthma Medication Ratio (5 – 64 Years)	Pass & Ongoing	1
	Medication Management for People with Asthma (5 - 64 years) - 50% of Treatment days covered	Pass & Ongoing	0.5
	Medication Management for People with Asthma (5 - 64 years) - 75% of Treatment days covered	Pass & Ongoing	0.5
	Pediatric Quality Indicator #14 Pediatric Asthma ±	Pass & Ongoing	0
	Prevention Quality Indicator # 15 Younger Adult Asthma ±	Pass & Ongoing	1
	Total		3.00



Save & Return Print Achievement Value (AV) Scorecard DY5, Q4 January 1, 2020 - March 31, 2020 (Payment Quarter) Bronx Health Access - Project 3.f.i

	Project Snapshot		Payment Snapshot	
<b>Project Domain</b>	Clinical Improvement Projects (Domain 3)	1	DY5, Q4 Payment Available	\$ 248,608
Project ID	3.f.i	1	DY5, Q4 Payment Earned	\$ 159,109
Project Title	Increase support programs for maternal and child health (including high risk pregnancies)			

	3.f.i Scoresheet								
Domain	Component	Review Status	AVs Available	Net AVs Awarded	Percentage AV	Domain Funding % (DY5)	Domain Funding % (DY5, Q4)	Payment Available (\$)	Net Payment Earned (\$)
	Domain 1 Organizational	Complete	5.00	5.00	100%		0%		
Domain 1	Project Implementation Speed	N/A	N/A	N/A	0%	0%		-	-
	Patient Engagement Speed	N/A	N/A	N/A	0%				
	Domain 1 Subtotal		5.00	5.00	100%	0%	0%	-	-
Domain 3	Domain 3 Pay for Reporting (P4R)	Complete	1.00	1.00	100%	10%	10%	24,861	24,861
Domain 5	Domain 3 Pay for Performance	complete	5.00	3.00	60%	90%	90%	223,748	134,249
	Domain 3 Subtotal				67%	100%	100%	248,608	159,109
Total Complete			11.00	9.00	82%	100%	100%	248,608	159,109

Total Project 3.f.i AVs Awarded: 9 out of 11

Domain 1 Project Milestones - Project 3.f.i						
AV Driving	Project Requirement and Metric/Deliverable	Required Due Date	Committed Due Date	Milestone Status	Reviewer Status	AVs Awarded
	Module 1 - Major risks to implementation and mitigation strategies	Ongoing	N/A	In Process	Pass & Ongoing	N/A

Achievement Value (AV) Scorecard DY5, Q4 January 1, 2020 - March 31, 2020 (Payment Quarter) Bronx Health Access - Project 3.f.i

Enter Reviewer Comment						
Module 2 - Project Implementation Speed	Ongoing	N/A	Completed	Please Select	N/A	
Enter Reviewer Comment						
Module 3 - Patient Engagement Speed	Ongoing	N/A	Completed	Please Select	N/A	
Enter Revie	wer Commen	t				
Total					0	

	Domain 1 Project Prescribed Milestones - Project 3.f.i Models 1, 2 and 3									
	✓ 3.f.i Model 1									
Model	AV Driving	Project Requirement and Metric/Deliverable	Project Requirement and Metric/Deliverable         Required         Committed         Milestone         AVs           Due Date         Due Date         Status         Avarded							
		1. Implement an evidence-based home visitation model, such as the Nurse Family Partnership, for pregnant high- risk mothers including high-risk first time mothers.	3/31/2017	3/31/2017	Completed	Pass & Complete	N/A			
		Ent	ter Reviewer	Comment						
		2. Develop a referral system for early identification of women who are or may be at high-risk.	3/31/2017	3/31/2017	Completed	Pass & Complete	N/A			
3.f.i Model 1		Ent	ter Reviewer	Comment						
		3. Establish a quality oversight committee of OB/GYN and primary care providers to monitor quality outcomes and implement new or change activities as appropriate.	3/31/2017	3/31/2017	Completed	Fail	N/A			
		Ent	ter Reviewer	Comment						



Save & Return Print



Save & Return

New York State Department of Health Delivery System Reform Incentive Payment (DSRIP) Program

Achievement Value (AV) Scorecard DY5, Q4 January 1, 2020 - March 31, 2020 (Payment Quarter)

	e a netan		,		,,	Bronx Health Access -			
	Print					Bronk neurin Access	, , oject 0.j		
		4. Use EHRs or other IT platforms to track all patients engaged in this project.	3/31/2017	3/31/2017	Completed	Pass & Complete	N/A		
			Enter Reviewer Comment						
		12. Develop a community nearth worker (CHW) program on the model of the Maternal and Infant Community Health Collaboratives (MICHC) program: access NYSDOH-funded CHW	3/31/2017	3/31/2017	Completed	Pass & Complete	N/A		
			ter Reviewer	Comment					
	•	<ul> <li>13. Employ a Community Health Worker Coordinator responsible for supervision of 4 – 6 community health workers. Duties and qualifications are per NYS DOH criteria.</li> </ul>	3/31/2017	3/31/2017	Completed	Pass & Complete	N/A		
		Enter Reviewer Comment							
		14. Employ qualmed candidates for community realm Workers who meet criteria such as cultural competence, communication, and appropriate experience and training	3/31/2017	3/31/2017	Completed	Pass & Complete	N/A		
.f.i Model 3		Enter Reviewer Comment							
		15. Establish protocols for deployment of CHW.	3/31/2017	3/31/2017	Completed	Pass & Complete	N/A		
		Ent	Enter Reviewer Comment						
		16. Coordinate with the Medicaid Managed Care organizations serving the target population.	3/31/2017	3/31/2017	Completed	Pass & Complete	N/A		
		Ent	ter Reviewer	Comment					
		17. Use EHRs or other IT platforms to track all patients engaged in this project.	3/31/2017	3/31/2017	Completed	Pass & Complete	N/A		
		Ent	ter Reviewer	Comment					
		Total					0		

Achievement Value (AV) Scorecard DY5, Q4 January 1, 2020 - March 31, 2020 (Payment Quarter) Bronx Health Access - Project 3.f.i

	Domain 3 Pay for Reporting		
AV Driving	Measure	Reviewer Status	AVs Awarded
	Early Elective Deliveries ±	Pass & Ongoing	1
	Total		1

Domain 3 Pay for Performance						
AV Driving	Measure	<b>Reviewer Status</b>	AVS			
	Prevention Quality Indicator # 9 Low Birth Weight ±	Pass & Ongoing	1			
	Prenatal and Postpartum Care - Timeliness of Prenatal Care	Pass & Ongoing	0.5			
	Prenatal and Postpartum Care - Postpartum Visits	Pass & Ongoing	0.5			
	Well Care Visits in the first 15 months (5 or more Visits)	Fail	0			
	Childhood Immunization Status (Combination 3 – 4313314)	Pass & Ongoing	1			
	Lead Screening in Children	Fail	0			
	Total		3			

NEW YORK STATE Medicaid Redesign Team Department of Health

Save & Return

Print



Save & Return Print Achievement Value (AV) Scorecard DY5, Q4 January 1, 2020 - March 31, 2020 (Payment Quarter) Bronx Health Access - Project 4.a.iii

	Project Snapshot	
Project Domain	Domain 4: Population-wide Projects: New York's	DY5, Q4
Project ID	4.a.iii	DY5, Q4
Project Title	Strengthen Mental Health and Substance Abuse Infrastructure Across Systems	

	Payment Snapshot	
DY5, Q4 Payment Availabl	2	\$ 172,703
DY5, Q4 Payment Earned		\$ 172,703

	4.a.iii Scoresheet									
Domain	Component	Review Status	AVs Available	Net AVs Awarded	Percentage AV	Domain Funding % (DY5)	Domain Funding % (DY5, Q4)	Payment Available (\$)	Net Payment Earned (\$)	
	Domain 1 Organizational	Complete	5.00	5.00	100%	0%				
Domain 1	Project Implementation Speed	N/A	N/A	N/A	0%		0%	-	-	
	Patient Engagement Speed	N/A	N/A	N/A	0%					
	Domain 1 Subtotal		5.00	5.00	100%	0%	0%	-	-	
Domain 4	Domain 4 Pay for Reporting (P4R)	Complete	11.00	11.00	100%	100%	100%	172,703	172,703	
Domain 4	Domain 4 Pay for Performance (P4P)	N/A	N/A	N/A	N/A	0%	0%	-	-	
	Domain 4 Subtotal			11.00	100%	100%	100%	172,703	172,703	
	Total	Complete	16.00	16.00	100%	100%	100%	172,703	172,703	

Total Project 4.a.iii AVs Awarded: 16 out of 16

	Domain 4 Pay for Performance and Pay for Reporting - Project 4.a.iii (all Milestones are P4R in DY2)						
ł	AV Driving	Measure	Measure Reviewer Status				
		Age-adjusted preventable hospitalizations rate per 10,000 - Aged 18+ years – Ratio of Hispanics to White non- Hispanics	Pass & Ongoing	1			



Save & Return Print 

Achievement Value (AV) Scorecard DY5, Q4 January 1, 2020 - March 31, 2020 (Payment Quarter) Bronx Health Access - Project 4.a.iii

Enter Reviewer Comment		
Age-adjusted suicide death rate per 100,000	Pass & Ongoing	1
Enter Reviewer Comment		
Percentage of adults with health insurance - Aged 18- 64 years	Pass & Ongoing	1
Enter Reviewer Comment		
Percentage of premature death (before age 65 years)	Pass & Ongoing	1
Enter Reviewer Comment		
Percentage of premature death (before age 65 years) – Ratio of Black non-Hispanics to White non-Hispanics	Pass & Ongoing	1
Enter Reviewer Comment		
Percentage of premature death (before age 65 years) – Ratio of Hispanics to White non-Hispanics	Pass & Ongoing	1
Enter Reviewer Comment		
Age-adjusted percentage of adult binge drinking during the past month	Pass & Ongoing	1
Enter Reviewer Comment		
Age-adjusted percentage of adults who have a regular health care provider - Aged 18+ years	Pass & Ongoing	1
Enter Reviewer Comment		



Save & Return       Achievement Value (AV) Scorecard DY5, Q4 January 1, 2020         Print	) - March 31, 2020 (Payme Bronx Health Access - P	
Age-adjusted percentage of adults with poor mental health for 14 or more days in the last month	Pass & Ongoing	1
Enter Reviewer Comment		
Age-adjusted preventable hospitalizations rate per 10,000 - Aged 18+ years	Pass & Ongoing	1
Enter Reviewer Comment		
Age-adjusted preventable hospitalizations rate per 10,000 - Aged 18+ years – Ratio of Black non-Hispanics to White non-Hispanics	Pass & Ongoing	1
Enter Reviewer Comment		
Total		11.00



Save & Return Print Achievement Value (AV) Scorecard DY5, Q4 January 1, 2020 - March 31, 2020 (Payment Quarter) Bronx Health Access - Project 4.c.ii

	Project Snapshot	Payment Snapshot	
<b>Project Domain</b>	Domain 4: Population-wide Projects: New York's	DY5, Q4 Payment Available	\$ 163,986
Project ID	4.c.ii	DY5, Q4 Payment Earned	\$ 163,986
Project Title	Increase early access to, and retention in, HIV care		

		4.c.ii Scores	heet								
Domain	Component	Review Status	AVs Available	Net AVs Awarded	Percentage AV	Domain Funding % (DY5)	Domain Funding % (DY5, Q4)	Payment Available (\$)	Net Payment Earned (\$)		
	Domain 1 Organizational	Complete	5.00	5.00	100%	0%					
Domain 1	Project Implementation Speed	N/A	N/A	N/A	0%		0%	-	-		
	Patient Engagement Speed	N/A	N/A	N/A	0%						
	Domain 1 Subtotal		5.00	5.00	100%	0%	0%	-	-		
Domain 4	Domain 4 Pay for Reporting (P4R)	Complete	11.00	11.00	100%	100%	100%	163,986	163,986		
Domain 4	Domain 4 Pay for Performance (P4P)	N/A	N/A	N/A	N/A	0%	0%	-	-		
	Domain 4 Subtotal			11.00	100%	100%	100%	163,986	163,986		
	Total	Complete	16.00	16.00	100%	100%	100%	163,986	163,986		

Total Project 4.c.ii AVs Awarded: 16 out of 16

	Domain 4 Pay for Performance and Pay for Reporting - Project 4.c.ii (all Milestones are P4R in DY2)					
AV [	Driving	Measure	<b>Reviewer Status</b>	AVs Awarded		
		Age-adjusted preventable hospitalizations rate per 10,000 - Aged 18+ years – Ratio of Hispanics to White non- Hispanics	Pass & Ongoing	1		



Save & Return       Achievement Value (AV) Scorecard DY5, Q4 January 1, 2020         Print	- March 31, 2020 (Payme Bronx Health Access -	
Enter Reviewer Comment		
Newly diagnosed HIV case rate per 100,000	Pass & Ongoing	1
Enter Reviewer Comment	•	
Newly diagnosed HIV case rate per 100,000—Difference in rates (Black and White) of new HIV diagnoses	Pass & Ongoing	1
Enter Reviewer Comment		
Newly diagnosed HIV case rate per 100,000—Difference in rates (Hispanic and White) of new HIV diagnoses	Pass & Ongoing	1
Enter Reviewer Comment		
Percentage of adults with health insurance - Aged 18- 64 years	Pass & Ongoing	1
Enter Reviewer Comment		
Percentage of premature death (before age 65 years)	Pass & Ongoing	1
Enter Reviewer Comment		
Percentage of premature death (before age 65 years) – Ratio of Black non-Hispanics to White non-Hispanics	Pass & Ongoing	1
Enter Reviewer Comment		
Percentage of premature death (before age 65 years) – Ratio of Hispanics to White non-Hispanics	Pass & Ongoing	1
Enter Reviewer Comment		



Save & Return       Achievement Value (AV) Scorecard DY5, Q4 January 1, 2020         Print	) - March 31, 2020 (Payme Bronx Health Access - I	
Age-adjusted percentage of adults who have a regular health care provider - Aged 18+ years	Pass & Ongoing	1
Enter Reviewer Comment		
Age-adjusted preventable hospitalizations rate per 10,000 - Aged 18+ years	Pass & Ongoing	1
Enter Reviewer Comment		
Age-adjusted preventable hospitalizations rate per 10,000 - Aged 18+ years – Ratio of Black non-Hispanics to White non-Hispanics	Pass & Ongoing	1
Enter Reviewer Comment		
Total		11.00