

## Achievement Value (AV) Scorecard Care Compass Network

	General Instructions	
Step	Description/Link	Image
1. Enable Content	Click "Enable Content" at the top of the screen to enable macros.	SECURITY WARNING Macros have been disabled. Enable Content
2. Review AV Scorecard Overview	The AV scorecard Overview is a summary of the report	Click to Access AV Scorecard Overview

	Functionality	
Step	Description/Link	Image
1. Print	All tabs include a print button in the upper left hand corner. The AV Scorecard Overview tab also includes a "Print All" button which will print all relevany reports.	Print All
2. Access Detailed Project Reports and return to AV Scorecard Overview	The AV Scorecard Overview tab is the landing page from which detailed project reports can be viewed. From the AV Scorecard Overview" click the relevant project button to access the project tab. From the project tab click "Save and Return" to access the AV Scorecard Overview	Project Link (click on the purple link below to access each individual project report)  Domant - Granzassonal (All Projects)  All Adjustments (clicking t)  2 a il  2 a ii  2 a iv  2 a v
3. Show or Hide reviewer comments	Each project tab includes a Show/Hide Reviewer Comments button on the left hand side of the screen. Click "Show Reviewer Comments" to show comments and "Hide Reviewer Comments" to hide comments.	Hide Reviewer Comments



**Print Summary** 

Print All

Achievement Value (AV) Scorecard
Care Compass Network

	PPS Information
Quarter	DY1, Q4 January 1, 2016 - March 31, 2016
PPS	Care Compass Network
PPS Number	44

	Achievo	ement Value (	AV) Scorecard	Summary				
		AV I	Data			Payme	nt Data	
Project Link (click on the purple link below to access each individual project report)	AVs Available	AVs Awarded	AV Adjustment	Net AVs Awarded	Payment Available	Payment Earned	High Performance Funds	Total Payment Earned
Domain I Organizational (All Projects)	5.00	5.00	0.00	5.00	Organizati	<del>-</del>	e embedded w payment	ithin each
2.a.i	19.00	19.00	0.00	19.00	\$1,040,200.54	\$1,040,200.54	\$ -	\$1,040,200.54
2.b.iv	20.00	19.00	0.00	19.00	\$770,109.74	\$705,933.93	\$ -	\$705,933.93
2.b.vii	20.00	20.00	0.00	20.00	\$693,055.56	\$693,055.56	\$ -	\$693,055.56
2.c.i	20.00	19.00	0.00	19.00	\$686,349.88	\$629,154.06	\$ -	\$629,154.06
2.d.i	8.00	7.00	0.00	7.00	\$683,111.68	\$626,185.70	\$ -	\$626,185.70
3.a.i	16.00	15.00	0.00	15.00	\$675,604.78	\$619,304.38	\$ -	\$619,304.38
3.a.ii	16.00	15.00	0.00	15.00	\$639,889.50	\$586,565.37	\$ -	\$586,565.37
3.b.i	13.00	12.00	0.00	12.00	\$494,323.69	\$453,130.05	\$ -	\$453,130.05
3.g.i	7.00	6.00	0.00	6.00	\$380,308.50	\$348,616.12	\$ -	\$348,616.12



Print Summary

Print All

Achievement Value (AV) Scorecard
Care Compass Network

4.b.ii	21.00	21.00	0.00	21.00	\$319,148.58	\$319,148.58	\$ -	\$319,148.58
4.a.iii	16.00	16.00	0.00	16.00	\$383,055.98	\$383,055.98	\$ -	\$383,055.9



Save & Return

Print

Achievement Value (AV) Scorecard DY1, Q4 January 1, 2016 - March 31, 2016

Care Compass Network - Domain 1 Organizational AVs

	Domain I Organizati	onal Scoresheet	:			
Domain I Organizational	Review Status	AVs Available	AVs Awarded	Adjustments	Net AVs	AV
Workforce Strategy	Complete	1.00	1.00	0.00	1.00	100%
Section 01 - Budget	Complete	1.00	1.00	0.00	1.00	100%
Section 02 - Governance	Complete	1.00	1.00	0.00	1.00	100%
Section 03 - Financial Sustainability	Complete	1.00	1.00	0.00	1.00	100%
Section 04 - Cultural Competency & Health Literacy	Complete	1.00	1.00	0.00	1.00	100%
Section 05 - IT Systems and Processes	Complete	N/A	N/A	N/A	N/A	N/A
Section 06 - Performance Reporting	Complete	N/A	N/A	N/A	N/A	N/A
Section 07 - Practitioner Engagement	Complete	N/A	N/A	N/A	N/A	N/A
Section 08 - Population Health Management	Complete	N/A	N/A	N/A	N/A	N/A
Section 09 - Clinical Integration	Complete	N/A	N/A	N/A	N/A	N/A
Section 10 - General Project Reporting	Complete	N/A	N/A	N/A	N/A	N/A
Total	Complete	5.00	5.00	0.00	5.00	100%

Net Organizational AVs Awarded: 5 out of 5

### **Hide Reviewer Comments**

			Workforce S	Strategy			
Process Measure	AV Driving	Milestone	Required Due Date	Committed Due Date	Milestone Status	Reviewer Status	AV Awarded
Workforce Strategy Budget Updates							



## Save & Return Print

Achievement Value (AV) Scorecard DY1, Q4 January 1, 2016 - March 31, 2016

Care Compass Network - Domain 1 Organizational AVs

### 1. Define target workforce state (in line Pass & Ongoing N/A 6/30/2016 In Process with DSRIP program's goals) 2. Create a workforce transition roadmap N/A 9/30/2016 Pass & Ongoing In Process for achieving defined target workforce 3. Perform detailed gap analysis between Additional current state assessment of workforce N/A 9/30/2016 Pass & Ongoing In Process Workforce and projected future state Strategy Budget 1 **Updates** 4. Produce a compensation and benefit (non AVanalysis, covering impacts on both driving) retrained and redeployed staff, as well as N/A 6/30/2016 In Process Pass & Ongoing new hires, particularly focusing on full and partial placements Pass & Ongoing 5. Develop training strategy N/A 9/30/2016 In Process Major Risks to Implementation & Risk N/A N/A In Process Pass & Ongoing Mitigation Strategies



### Save & Return

Print

	_						
		Major Dependencies on Organizational Workstreams	N/A	N/A	In Process	Pass & Ongoing	
			I	T			
Additional		Roles and Responsibilities	N/A	N/A	In Process	Pass & Ongoing	
Workforce			I				N/A
Strategy Topic Areas		Key Stakeholders	N/A	N/A	In Process	Pass & Ongoing	
		IT Expectations	N/A	N/A	In Process	Pass & Ongoing	
		Progress Reporting	N/A	N/A	In Process	Pass & Ongoing	
			Total				1

			Section 01	Budget			
Process Measure	AV Driving	Milestone	Required Due Date	Committed Due Date	Milestone Status	Reviewer Status	AV Awarded
		Module 1.1 - PPS Budget Report (Baseline)	Ongoing	12/31/2015	Completed	Pass & Complete	



### Save & Return

	Print				Care Com	pass Network - Domain 1 Orgo	inizational AVs
		Module 1.2 - PPS Budget Report (Quarterly	Ongoing	N/A	In Process	Pass & Ongoing	
Quarterly Project							
Reports, Project		Module 1.3 - PPS Flow of Funds (Baseline)	Ongoing	N/A	Completed	Pass & Complete	1
Budget and Flow of							
Funds		Module 1.4 - PPS Flow of Funds (Quarterly)	Ongoing	N/A	In Process	Pass & Ongoing	
		Quarterly Progress Reports	N/A	N/A	In Process	Pass & Ongoing	
			Total				1

			Section 02 G	overnance			
Process Measure	AV Driving	Milestone	Required Due Date	Committed Due Date	Milestone Status	Reviewer Status	AV Awarded
		1. Finalize governance structure and subcommittee structure	9/30/2015	9/30/2015	Completed	Pass & Complete	
Governance Structure		Establish a clinical governance structure, including clinical quality committees for each DSRIP project	12/31/2015	12/31/2015	Completed	Pass & Complete	



### Save & Return

Print

Updates						
		Finalize bylaws and policies or     Committee Guidelines where applicable	9/30/2015	9/30/2015	Completed	Pass & Complete
Governance Process		Establish governance structure reporting and monitoring processes	12/31/2015	12/31/2015	Completed	Pass & Complete
Jpdate						
	•	5. Finalize community engagement plan, including communications with the public and non-provider organizations (e.g. schools, churches, homeless services,	N/A	12/31/2015	Completed	Pass & Complete
		6. Finalize partnership agreements or contracts with CBOs	N/A	9/30/2016	In Process	Pass & Ongoing
Nalaliai a sa a l						
Additional Governance Milestones (non AV- driving)	•	7. Finalize agency coordination plan aimed at engaging appropriate public sector agencies at state and local levels (e.g. local departments of health and	N/A	12/31/2016	In Process	Pass & Ongoing
arrying)						
-		8. Finalize workforce communication and engagement plan	N/A	9/30/2016	In Process	Pass & Ongoing



### Save & Return

Print

	9. Inclusion of CBOs in PPS Implementation	N/A	6/30/2016	In Process	Pass & Ongoing	
	Major Risks to Implementation & Risk Mitigation Strategies	N/A	N/A	In Process	Pass & Ongoing	
	Major Dependencies on Organizational Workstreams	N/A	N/A	In Process	Pass & Ongoing	
	Roles and Responsibilities	N/A	N/A	In Process	Pass & Ongoing	N/A
Additional Governance -						
Topic Areas	Key Stakeholders	N/A	N/A	In Process	Pass & Ongoing	
	IT Expectations	N/A	N/A	In Process	Pass & Ongoing	
	Progress Reporting	N/A	N/A	In Process	Pass & Ongoing	
		Total				1

### Save & Return

Print

Process Measure	AV Driving	Milestone	Required Due Date	Committed Due Date	Milestone Status	Reviewer Status	AV Awarded
		1. Finalize PPS finance structure, including reporting structure	12/31/2015	9/30/2015	Completed	Pass & Complete	
Financial Stability	•	2. Perform network financial health current state assessment and develop financial sustainability strategy to address key issues.	3/31/2016	3/31/2016	Completed	Pass & Complete	
Update							
		3. Finalize Compliance Plan consistent with New York State Social Services Law 363-d	12/31/2015	12/31/2015	Completed	Pass & Complete	1
							1
PPS Transition	•	4. Develop detailed baseline assessment of revenue linked to value-based payment, preferred compensation modalities for different provider-types	9/30/2016	9/30/2016	In Process	Pass & Ongoing	
to Value							
Based Payment System		5. Finalize a plan towards achieving 90% value-based payments across network by year 5 of the waiver at the latest	3/31/2017	12/31/2016	In Process	Pass & Ongoing	
		6. Put in place Level 1 VBP arrangement for PCMH/APC care and one other care bundle or subpopulation	3/31/2018	3/31/2020	On Hold	Pass & Ongoing	



### Save & Return

Print

	I					
Additional						
PPS Transition to Value		7. Contract 50% of care-costs through Level 1 VBPs, and ≥ 30% of these costs through Level 2 VBPs or higher	3/31/2019	3/31/2020	On Hold	Pass & Ongoing
Based Payment						
System		8. ≥90% of total MCO-PPS payments (in terms of total dollars) captured in at least Level 1 VBPs, and ≥ 70% of total costs	3/31/2020	3/31/2020	On Hold	Pass & Ongoing
		Major Risks to Implementation & Risk Mitigation Strategies	N/A	N/A	In Process	Pass & Ongoing
		Major Dependencies on Organizational Workstreams	N/A	N/A	In Process	Pass & Ongoing
		Roles and Responsibilities	N/A	N/A	In Process	Pass & Ongoing
Additional Financial						
Stability Topic Areas		Key Stakeholders	N/A	N/A	In Process	Pass & Ongoing
		IT Expectations	N/A	N/A	In Process	Pass & Ongoing



### Save & Return

Print				Care Com	pass Network - Domain 1 Orgo
	Progress Reporting	N/A	N/A	In Process	Pass & Ongoing
		Total			

		Section 04	<b>Cultural Compe</b>	tency & Health I	Literacy		
Process Measure	AV Driving	Milestone	Required Due Date	Committed Due Date	Milestone Status	Reviewer Status	AV Awarded
		Finalize cultural competency / health literacy strategy.	12/31/2015	12/31/2015	Completed	Pass & Complete	
Cultural Competency /Health Literacy							
		2. Develop a training strategy focused on addressing the drivers of health disparities (beyond the availability of language-appropriate material).	6/30/2016	6/30/2016	In Process	Pass & Ongoing	1
		Major Risks to Implementation & Risk Mitigation Strategies	N/A	N/A	In Process	Pass & Ongoing	
		Major Dependencies on Organizational Workstreams	N/A	N/A	In Process	Pass & Ongoing	



### Save & Return

Print

### Achievement Value (AV) Scorecard DY1, Q4 January 1, 2016 - March 31, 2016 Care Compass Network - Domain 1 Organizational AVs

N/A

Additional	Roles and Responsibilities	N/A	N/A	In Process	Pass & Ongoing
Cultural Competency					
/Health Literacy	Key Stakeholders	N/A	N/A	In Process	Pass & Ongoing
Topic Areas					
	IT Expectations	N/A	N/A	In Process	Pass & Ongoing
	Progress Reporting	N/A	N/A	In Process	Pass & Ongoing
		Total			

1

	Section 05 IT Systems and Processes										
Process Measure	AV Driving	Milestone	Required Due Date	Committed Due Date	Milestone Status	Reviewer Status	AV Awarded				
•	•	1. Perform current state assessment of IT capabilities across network, identifying any critical gaps, including readiness for data sharing and the implementation of interoperable IT platform(s).	N/A	3/31/2016	In Process	Pass & Ongoing					
		2. Develop an IT Change Management Strategy.	N/A	12/31/2016	In Process	Pass & Ongoing					



### Save & Return

Print

Achievement Value (AV) Scorecard DY1, Q4 January 1, 2016 - March 31, 2016

Care Compass Network - Domain 1 Organizational AVs

#### IT Systems 3. Develop roadmap to achieving clinical and N/A data sharing and interoperable systems N/A Pass & Complete 12/31/2015 Completed Processes across PPS network 4. Develop a specific plan for engaging N/A 12/31/2016 Pass & Ongoing In Process attributed members in Qualifying Entities 5. Develop a data security and 6/30/2016 6/30/2016 In Process Pass & Ongoing confidentiality plan. Major Risks to Implementation & Risk Pass & Ongoing N/A N/A In Process Mitigation Strategies Major Dependencies on Organizational Pass & Ongoing N/A N/A In Process Workstreams Additional **IT Systems** Roles and Responsibilities N/A N/A In Process Pass & Ongoing and N/A Processes **Topic Areas Key Stakeholders** Pass & Ongoing N/A N/A In Process



### Save & Return

Achievement Value (AV) Scorecard DY1, Q4 January 1, 2016 - March 31, 2016

Care Compass Network - Domain 1 Organizational AVs

Print

	Progress Reporting	N/A	N/A	In Process	Pass & Ongoing	
		Total				0

		Sec	ction 06 Perform	nance Reporting					
Process Measure	AV Driving	Milestone	Required Due Date	Committed Due Date	Milestone Status	Reviewer Status	AV Awarded		
		Establish reporting structure for PPS- wide performance reporting and communication.	N/A	12/31/2015	Completed	Pass & Complete	N/A		
Performanc									
e Reporting	•	2. Develop training program for organizations and individuals throughout the network, focused on clinical quality and performance reporting.	N/A	9/30/2016	In Process	Pass & Ongoing	N/A		
		Major Risks to Implementation & Risk Mitigation Strategies	N/A	N/A	In Process	Pass & Ongoing			
		Major Dependencies on Organizational Workstreams	N/A	N/A	In Process	Pass & Ongoing			
		Roles and Responsibilities	N/A	N/A	In Process	Pass & Ongoing			



### Save & Return

Achievement Value (AV) Scorecard DY1, Q4 January 1, 2016 - March 31, 2016

	ave a m	ctarri		Care Compass Network - Domain 1 Organiza					
	Print					Care Con	ipass Network - Domain 1 Orga	nizationai Avs	
Additional Performanc								N/A	
e Reporting Topic Areas		Key Stakeholders		N/A	N/A	In Process	Pass & Ongoing	N/A	
		IT Expectations		N/A	N/A	In Process	Pass & Ongoing		
						I			
		Progress Reporting	5	N/A	N/A	In Process	Pass & Ongoing		
				Total				0	

	Section 07 Practitioner Engagement										
Process Measure	AV Driving	Milestone	Required Due Date	Committed Due Date	Milestone Status	Reviewer Status	AV Awarded				
		1. Develop Practitioners communication and engagement plan.	N/A	12/31/2015	Completed	Pass & Complete					
Practitioner Engagement	•	2. Develop training / education plan targeting practioners and other professional groups, designed to educate them about the DSRIP program and your PPS-specific quality improvement agenda.	N/A	3/31/2016	Completed	Pass & Complete	N/A				



# Save & Return Print

	Major Risks to Implementation & Risk Mitigation Strategies	N/A	N/A	In Process	Pass & Ongoing	
	<u> </u>					
	Major Dependencies on Organizational Workstreams	N/A	N/A	In Process	Pass & Ongoing	
	Roles and Responsibilities	N/A	N/A	In Process	Pass & Ongoing	
Additional Practitioner		I				N/A
Engagement Topic Areas	Key Stakeholders	N/A	N/A	In Process	Pass & Ongoing	
	IT Expectations	N/A	N/A	In Process	Pass & Ongoing	
	Progress Reporting	N/A	N/A	In Process	Pass & Ongoing	
		Total				0

Section 08 Population Health Management									
AV	Milestone	Required Due	Committed Due	Milestone	Poviowor Status	AV Awarded			
Driving	ivillestoffe	Date	Date	Status	Reviewei Status	AV Awarueu			
	, , ,	N/A	6/30/2016	In Process	Pass & Ongoing	N/A			
	Driving	AV Milestone	AV Milestone Required Due Date  1. Develop population health  N/A	AV Driving Milestone Required Due Date Date  1. Develop population health N/A 6/30/2016	AV Driving Milestone Required Due Date Committed Due Status  1. Develop population health N/A 6/30/2016 In Process	AV Driving Milestone Required Due Date Committed Due Date Status Reviewer Status  1. Develop population health N/A 6/30/2016 In Process Pass & Ongoing			



### Save & Return

Print

Population						IV/M
Health	2. Finalize PPS-wide bed reduction plan.	N/A	9/30/2016	In Process	Pass & Ongoing	N/A
						N/A
	Major Risks to Implementation & Risk Mitigation Strategies	N/A	N/A	In Process	Pass & Ongoing	
	Major Dependencies on Organizational Workstreams	N/A	N/A	In Process	Pass & Ongoing	
	Roles and Responsibilities	N/A	N/A	In Process	Pass & Ongoing	
Additional Population						N/A
Health Topic Areas	Key Stakeholders	N/A	N/A	In Process	Pass & Ongoing	IN/A
	IT Expectations	N/A	N/A	In Process	Pass & Ongoing	
	Progress Reporting	N/A	N/A	In Process	Pass & Ongoing	
		Total				0



Save & Return

Print

			Section 09 Clinic	al Integration			
Process Measure	AV Driving	Milestone	Required Due Date	Committed Due Date	Milestone Status	Reviewer Status	AV Awarded
		Perform a clinical integration 'needs assessment'.	N/A	12/31/2015	Completed	Pass & Complete	N/A
Clinical							,
Integration		2. Develop a Clinical Integration strategy.	6/30/2016	9/30/2016	In Process	Pass & Ongoing	N/A
		Major Risks to Implementation & Risk Mitigation Strategies	N/A	N/A	In Process	Pass & Ongoing	
		Major Dependencies on Organizational Workstreams	N/A	N/A	In Process	Pass & Ongoing	
		Roles and Responsibilities	N/A	N/A	In Process	Pass & Ongoing	
Additional Clinical							N/A
Integration Topic Areas		Key Stakeholders	N/A	N/A	In Process	Pass & Ongoing	,
		IT Expectations	N/A	N/A	In Process	Pass & Ongoing	



Save & R	ve & Return  Achievement Value (AV) Scorecard DY1, Q4 January 1, 2016 - Ma				
Prin				Care Con	npass Network - Domain 1 Orga
	Progress Reporting	N/A	N/A	In Process	Pass & Ongoing
	<u>'</u>	Total			




Save & Return

Print

AV Adjustment Scoresheet										
	AVs Per	AV Por Total		Total AVs Awarded		Adjusted	Net A	Net AVs Awarded		
Adjustment	Projects		Total AVs Available	Net	Percentage	Aujusteu AVs	Net	Percentage AV		
	Project	Selected	Available	Awarded	AV	AVS	Awarded	reiteiltage Av		
Organizational Adjustments (applied to all projects)	5.00	11.00	55.00	55.00	100%	0.00	55.00	100%		
Project Adjustments (applied to one project only)	Various	Various 11.00		114.00	94%	0.00	114.00	94%		
Total			176.00	169.00	96%	0.00	169.00	96%		

Hid	e Reviewer Comments	Organizational	Project Adjustments				
	No AV Adjustments						
		Please note that there are no AV adjus	stments for Care Compass Network in DY1, Q4				



NEW YORK STATE of Health Medicaid Redesign Team

Save & Return

Print

Achievement Value (AV) Scorecard DY1, Q4 January 1, 2016 - March 31, 2016 Care Compass Network - Project 2.a.i

	Project Snapshot
<b>Project Domain</b>	System Transformation Projects (Domain 2)
Project ID	2.a.i
Project Title	Create an Integrated Delivery System focused on Evidence Based Medicine and Population Health Management

Payment Snapshot	
Payment Available (DY1)	\$ 5,201,002.69
DY1 Initial Payment	\$ 3,120,601.62
DY1 Q2 Payment Earned	\$ 1,040,200.54
DY1 Payment Not Earned to Date	\$ (0.00)
DY1 Funding Remaining	\$ 1,040,200.54
Funding Available for Distribution DY1Q4	\$ 1,040,200.54

	2.a.i Scoresheet												
Domain	Component	Review Status	AVs Available	Net AVs Awarded	Percentage AV	Domain Funding % (DY1)	Domain Funding % (DY1, Q4)	Payment Available (\$)	Net Payment Earned (\$)				
	Domain 1 Organizational	Complete	5.00	5.00	100%	80%	80%						
Domain 1	Project Implementation Speed	N/A	0.00	0.00	0%			10%	520,100	520,100			
	Patient Engagement Speed	N/A	0.00	0.00	0%								
	Domain 1 Subtotal		5.00	5.00	100%	80%	10%	520,100	520,100				
Domain 2	Domain 2 Pay for Reporting (P4R)	Complete	14.00	14.00	100%	20%	10%	520,100	520,100				
Domain 2	Domain 2 Pay for Performance (P4P)	N/A	N/A	N/A	N/A	0%	0%	-	-				
	Domain 2 Subtotal				100%	20%	10%	520,100	520,100				
	Total	Complete	19.00	19.00	100%	100%	20%	1,040,201	1,040,201				

Total Project 2.a.i AVs Awarded: 19 out of 19

### **Hide Reviewer Comments**

	Domain 1 Project Milestones Project 2.a.i									
A	V Driving	Project Requirement and Metric/Deliverable	Required Due Date	Committed Due Date	Milestone Status	Reviewer Status	AVs Awarded			
		Module 1 - Major risks to implementation and mitigation strategies	Ongoing	N/A	In Process	Pass & Ongoing	N/A			



Save & Return

	Print				Care Compass Network -	Project z.u.i
		1				
Total						0.00
	Domain 1 Project Prescribed	Milestones	Project 2.a.i			
AV Driving	Project Requirement and Metric/Deliverable	Required Due Date	Committed Due Date	Milestone Status	Reviewer Status	AVs Awarded
•	1. All PPS providers must be included in the Integrated Delivery System. The IDS should include all medical, behavioral, post-acute, long-term care, and community-based service providers within the PPS network; additionally, the IDS structure must include payers and social service organizations, as necessary to support its strategy.	9/30/2016	9/30/2016	In Process	Pass & Ongoing	N/A
	2. Utilize partnering HH and ACO population health management systems and capabilities to implement the PPS' strategy towards evolving into an IDS.	3/31/2017	9/30/2015	Completed	Pass & Complete	N/A
	Ensure patients receive appropriate health care and community	I				
	support, including medical and behavioral health, post-acute care, long term care and public health services.	3/31/2017	9/30/2016	Completed	Pass & Complete	N/A



### Save & Return

Print

4. Ensure that all PPS safety net providers are actively sharing EHR systems with local health information exchange/RHIO/SHIN-NY and	
sharing health information among clinical partners, including directed exchange (secure messaging), alerts and patient record look up, by the end of Demonstration Year (DY) 3.	ngoing N/A
5. Ensure that EHR systems used by participating safety net providers meet Meaningful Use and PCMH Level 3 standards and/or APCM by the end of Demonstration Year 3.  Pass & Or	ngoing N/A
6. Perform population health management by actively using EHRs and other IT platforms, including use of targeted patient registries, for all participating safety net providers.  9/30/2016  3/31/2018  In Process  Pass & Or	ngoing N/A
7. Achieve 2014 Level 3 PCMH primary care certification and/or meet state-determined criteria for Advanced Primary Care Models for all participating PCPs, expand access to primary care providers, and meet EHR Meaningful Use standards by the end of DY 3.  Pass & Or	ngoing N/A
8. Contract with Medicaid Managed Care Organizations and other payers, as appropriate, as an integrated system and establish value-based payment arrangements.  9/30/2016 3/31/2018 In Process Pass & Or	ngoing N/A
9. Establish monthly meetings with Medicaid MCOs to discuss utilization trends, performance issues, and payment reform.  3/31/2017 3/31/2017 In Process Pass & Or	ngoing N/A



Save & Return

Print				cure compass necessors	
10. Re-enforce the transition towards value-based payment reform by	9/30/2016	6/30/2019	In Process	Pass & Ongoing	N/A
aligning provider compensation to patient outcomes.	3/30/2010	0/30/2013	1111100033	T doo of Ongoing	11/7
11. Engage patients in the integrated delivery system through outreach and navigation activities, leveraging community health workers, peers,	0/20/2016	C/20/201C	In Dunner	Doss 9 Ongoing	N1 / A
and culturally competent community-based organizations, as	9/30/2016	6/30/2016	In Process	Pass & Ongoing	N/A
Total					0.00

	Domain 2 Pay for Performance and Pay for Reporting Project 2.a.i (all Milestones are P4R in DY1)							
AV Driving	Measure	Reviewer Status	AVs Awarded					
	Adult Access to Preventive or Ambulatory Care - 20 to 44 years	Pass & Ongoing	0.33333333					
	Adult Access to Preventive or Ambulatory Care - 45 to 64 years	Pass & Ongoing	0.33333333					
	Adult Access to Preventive or Ambulatory Care - 65 and older	Pass & Ongoing	0.33333333					
	CAHPS Measures - Care Coordination with provider up-to-date about care received from other providers	Pass & Ongoing	1					



Save & Return
Print

Children's Access to Primary Care- 12 to 24 months	Pass & Ongoing	0.25
Children's Access to Primary Care- 25 months to 6 years	Pass & Ongoing	0.25
Children's Access to Primary Care- 7 to 11 years	Pass & Ongoing	0.25
Children's Access to Primary Care- 12 to 19 years	Pass & Ongoing	0.25
Getting Timely Appointments, Care and information (Q6, 8, 10, and 12)	Pass & Ongoing	0.5
Helpful, Courteous, and Respectful Office Staff (Q24 and 25)	Pass & Ongoing	0.5
H-CAHPS – Care Transition Metrics	Pass & Ongoing	1



### Save & Return


Print

Medicaid Spending on ER and Inpatient Services ±	Pass & Ongoing	1
Medicaid spending on Primary Care and community based behavioral health care	Pass & Ongoing	1
PDI 90– Composite of all measures +/-	Pass & Ongoing	1
Percent of eligible providers with participating agreements with RHIOs, meeting Meaningful Use criteria and able to participate in bidirectional exchange	Pass & Ongoing	1
Percent of PCP meeting PCMH (NCQA) or Advance Primary Care (SHIP) standards	Pass & Ongoing	1
Percent of total Medicaid provider reimbursement received through sub-capitation or other forms of non-FFS reimbursement	Pass & Ongoing	N/A
Potentially Avoidable Emergency Room Visits	Pass & Ongoing	1
Potentially Avoidable Readmissions	Pass & Ongoing	1



Save & Return

Print	cure compuss wetwork -	rroject z.u.i
PQI 90 – Composite of all measures +/-	Pass & Ongoing	1
Primary Care - Length of Relationship - Q3	Pass & Ongoing	0.5
Primary Care - Usual Source of Care - Q2	Pass & Ongoing	0.5
Total		14.00





Save & Return

Print

Achievement Value (AV) Scorecard DY1, Q4 January 1, 2016 - March 31, 2016 Care Compass Network - Project 2.b.iv

Project Snapshot						
<b>Project Domain</b>	System Transformation Projects (Domain 2)					
Project ID	2.b.iv					
Project Title	Care transitions intervention patients with a care transition plan developed prior to discharge.					

Payment Snapshot					
Payment Available (DY1)	\$	3,850,548.71			
DY1 Initial Payment	\$	2,310,329.23			
DY1 Q2 Payment Earned	\$	705,933.93			
DY1 Payment Not Earned to Date	\$	64,175.81			
DY1 Funding Remaining	\$	770,109.74			
Funding Available for Distribution DY1Q4	\$	770,109.74			

			2.b.iv Score	esheet						
Domain	Component	Review Status	AVs Available	Net AVs Awarded	Percentage AV	Domain Funding % (DY1)	Domain Funding % (DY1, Q4)	Payment Available (\$)	Net Payment Earned (\$)	
	Domain 1 Organizational	Complete	5.00	5.00	100%					
Domain 1	Project Implementation Speed	N/A	0.00	0.00	0%	80%	10%	385,055	320,879	
	Patient Engagement Speed	Complete	1.00	0.00	0%					
	Domain 1 Subtotal		6.00	5.00	83%	80%	10%	385,055	320,879	
Domain 2	Domain 2 Pay for Reporting (P4R)	Complete	14.00	14.00	100%	20%	10%	385,055	385,055	
Domain 2	Domain 2 Pay for Performance (P4P)	N/A	N/A	N/A	N/A	0%	0%	-	-	
	Domain 2 Subtotal		14.00	14.00	100%	20%	10%	385,055	385,055	
	Total	Complete	20.00	19.00	95%	100%	20%	770,110	705,934	

Total Project 2.b.iv AVs Awarded: 19 out of 20

### **Hide Reviewer Comments**

Domain 1 Project Milestones Project 2.b.iv							
AV Driving	Project Requirement and Metric/Deliverable	Required Due Date	Committed Due Date	Milestone Status	Reviewer Status	AVs Awarded	
	Module 1 - Major risks to implementation and mitigation strategies	Ongoing	N/A	In Process	Pass & Ongoing	N/A	



Save & Return

Print				Care Compass Network - F	Project 2.b.iv
Module 3 - Patient Engagement Speed	Ongoing	N/A	In Process	Fail	0
The PPS failed to meet at least 80% of its actively engaged commitments for DY1 Q4.					
Total					0.00

	Domain 1 Project Prescribed I	Milestones F	Project 2.b.iv			
AV Driving	Project Requirement and Metric/Deliverable	Required Due Date	Committed Due Date	Milestone Status	Reviewer Status	AVs Awarded
	<ol> <li>Develop standardized protocols for a Care Transitions Intervention Model with all participating hospitals, partnering with a home care service or other appropriate community agency.</li> </ol>	3/31/2017	3/31/2017	In Process	Pass & Ongoing	N/A
•	Engage with the Medicaid Managed Care Organizations and Health Homes to develop transition of care protocols that will ensure appropriate post-discharge protocols are followed.	3/31/2017	6/30/2017	In Process	Pass & Ongoing	N/A
	Ensure required social services participate in the project.	3/31/2017	12/31/2015	Completed	Pass & Complete	N/A
		1				



### Save & Return

Print				Care Compass Network - F	Project 2.b.iv
4. Transition of care protocols will include early notification of planned discharges and the ability of the transition care manager to visit the patient in the hospital to develop the transition of care services.	3/31/2017	3/31/2017	In Process	Pass & Ongoing	N/A
Protocols will include care record transitions with timely updates					
provided to the members' providers, particularly primary care provider.	3/31/2017	6/30/2016	In Process	Pass & Ongoing	N/A
C. Engure that a 20 day transition of care paried is established	2/21/2017	c /20/2016	In Dunana	Dage 9 Ongoing	N1/A
6. Ensure that a 30-day transition of care period is established.	3/31/2017	6/30/2016	In Process	Pass & Ongoing	N/A
7. Use EHRs and other technical platforms to track all patients engaged	2/24/2047	2/24/2047	La Dua a a a	Dage 9 Ongoing	N1/A
in the project.	3/31/2017	3/31/2017	In Process	Pass & Ongoing	N/A
Total					0.00

	Domain 2 Pay for Performance and Pay for Reporting Project 2.b.iv (all Milestones are P4R in DY1)								
AV Driving	Measure	Reviewer Status	AVs Awarded						
	Adult Access to Preventive or Ambulatory Care - 20 to 44 years	Pass & Ongoing	0.33333333						
	Adult Access to Preventive or Ambulatory Care - 45 to 64 years	Pass & Ongoing	0.33333333						



### Save & Return

Achievement Value (AV) Scorecard DY1, Q4 January 1, 2016 - March 31, 2016

Care Compass Network - Project 2.b.iv

### Print

Adult Access to Preventive or Ambulatory Care - 65 and older	Pass & Ongoing	0.33333333
CAHPS Measures - Care Coordination with provider up-to-date about care received from other providers	Pass & Ongoing	1
Children's Access to Primary Care- 12 to 19 years	Pass & Ongoing	0.25
Children's Access to Primary Care- 12 to 24 months	Pass & Ongoing	0.25
Children's Access to Primary Care- 25 months to 6 years	Pass & Ongoing	0.25
Children's Access to Primary Care- 7 to 11 years	Pass & Ongoing	0.25
Getting Timely Appointments, Care and information (Q6, 8, 10, and 12)	Pass & Ongoing	0.5
Helpful, Courteous, and Respectful Office Staff (Q24 and 25)	Pass & Ongoing	0.5



Save & Return
Print

re and community based behavioral health care  Pass & Ongoing  1			
re and community based behavioral health care  Pass & Ongoing 1			
re and community based behavioral health care  Pass & Ongoing 1  Pass & Ongoing 1  Participating agreements with RHIOs, meeting Meaningful Use criteria and able hange  COA) or Advance Primary Care (SHIP) standards  Pass & Ongoing 1  Treimbursement received through sub-capitation or other forms of non-FFS	H-CAHPS – Care Transition Metrics	Pass & Ongoing	1
re and community based behavioral health care  Pass & Ongoing 1  Pass & Ongoing 1  Participating agreements with RHIOs, meeting Meaningful Use criteria and able hange  COA) or Advance Primary Care (SHIP) standards  Pass & Ongoing 1  Treimbursement received through sub-capitation or other forms of non-FFS			
participating agreements with RHIOs, meeting Meaningful Use criteria and able nange  CQA) or Advance Primary Care (SHIP) standards  Pass & Ongoing 1  Treimbursement received through sub-capitation or other forms of non-FFS	Medicaid Spending on ER and Inpatient Services ±	Pass & Ongoing	1
participating agreements with RHIOs, meeting Meaningful Use criteria and able nange  CQA) or Advance Primary Care (SHIP) standards  Pass & Ongoing 1  Treimbursement received through sub-capitation or other forms of non-FFS			
participating agreements with RHIOs, meeting Meaningful Use criteria and able pass & Ongoing 1  CQA) or Advance Primary Care (SHIP) standards Pass & Ongoing 1	Medicaid spending on Primary Care and community based behavioral health care	Pass & Ongoing	1
participating agreements with RHIOs, meeting Meaningful Use criteria and able nange  1  CQA) or Advance Primary Care (SHIP) standards  Pass & Ongoing  1  reimbursement received through sub-capitation or other forms of non-FFS			
CQA) or Advance Primary Care (SHIP) standards  Pass & Ongoing 1  Treimbursement received through sub-capitation or other forms of non-FFS	PDI 90– Composite of all measures +/-	Pass & Ongoing	1
CQA) or Advance Primary Care (SHIP) standards  Pass & Ongoing 1  Treimbursement received through sub-capitation or other forms of non-FFS			
CQA) or Advance Primary Care (SHIP) standards  Pass & Ongoing 1  reimbursement received through sub-capitation or other forms of non-FFS	Percent of eligible providers with participating agreements with RHIOs, meeting Meaningful Use criteria and able to participate in bidirectional exchange	Pass & Ongoing	1
r reimbursement received through sub-capitation or other forms of non-FFS	_ '		
reimbursement received through sub-capitation or other forms of non-FFS  Pass & Ongoing  N/A	Percent of PCP meeting PCMH (NCQA) or Advance Primary Care (SHIP) standards	Pass & Ongoing	1
r reimbursement received through sub-capitation or other forms of non-FFS  Pass & Ongoing  N/A			
	Percent of total Medicaid provider reimbursement received through sub-capitation or other forms of non-FFS reimbursement	Pass & Ongoing	N/A
	reimbursement	T doo & Ongoing	



### Save & Return

## Achievement Value (AV) Scorecard DY1, Q4 January 1, 2016 - March 31, 2016 Care Compass Network - Project 2.b.iv

### Print

	Potentially Avoidable Emergency Room Visits	Pass & Ongoing	1
•	Potentially Avoidable Readmissions	Pass & Ongoing	1
	PQI 90 – Composite of all measures +/-	Pass & Ongoing	1
	Primary Care - Length of Relationship - Q3	Pass & Ongoing	0.5
	Primary Care - Usual Source of Care - Q2	Pass & Ongoing	0.5
	Total		14.00





Save & Return

Print

Achievement Value (AV) Scorecard DY1, Q4 January 1, 2016 - March 31, 2016 Care Compass Network - Project 2.b.vii

Project Snapshot						
<b>Project Domain</b> System Transformation Projects (Domain 2)						
Project ID	2.b.vii					
Project Title	Implementing the INTERACT project (inpatient transfer avoidance program for SNF)					

Payment Snapshot						
Payment Available (DY1)	\$	3,465,277.81				
DY1 Initial Payment	\$	2,079,166.68				
DY1 Q2 Payment Earned	\$	635,300.93				
DY1 Payment Not Earned to Date	\$	57,754.63				
DY1 Funding Remaining	\$	693,055.56				
Funding Available for Distribution DY1Q4	\$	693,055.56				

		2.b.vii Score	esheet							
Domain	Component	Review Status	AVs Available	Net AVs Awarded	Percentage AV	Domain Funding % (DY1)	Domain Funding % (DY1, Q4)	Payment Available (\$)	Net Payment Earned (\$)	
	Domain 1 Organizational	Complete	5.00	5.00	100%					
Domain 1	Project Implementation Speed	N/A	0.00	0.00	0%	80%	80%	10%	346,528	346,528
	Patient Engagement Speed	Complete	1.00	1.00	100%					
	Domain 1 Subtotal		6.00	6.00	100%	80%	10%	346,528	346,528	
Domain 2	Domain 2 Pay for Reporting (P4R)	Complete	14.00	14.00	100%	20%	10%	346,528	346,528	
Domain 2	Domain 2 Pay for Performance (P4P)	N/A	N/A	N/A	N/A	0%	0%	-	-	
	Domain 2 Subtotal		14.00	14.00	100%	20%	10%	346,528	346,528	
	Total	Complete	20.00	20.00	100%	100%	20%	693,056	693,056	

Total Project 2.b.vii AVs Awarded: 20 out of 20

### **Hide Reviewer Comments**

Domain 1 Project Milestones Project 2.b.vii							
	AV Driving Project Requirement and Metric/Deliverable		Required Due Date	Committed Due Date	Milestone Status	Reviewer Status	AVs Awarded
		Module 1 - Major risks to implementation and mitigation strategies	Ongoing	N/A	In Process	Pass & Ongoing	N/A



Save & Return

Print Care Compass Network - Projection						roject 2.b.vii
	Module 3 - Patient Engagement Speed	Ongoing	N/A	In Process	Pass & Ongoing	1
	Total					1.00

	Domain 1 Project Prescribed Milestones Project 2.b.vii					
AV Driving	Project Requirement and Metric/Deliverable	Required Due Date	Committed Due Date	Milestone Status	Reviewer Status	AVs Awarded
	1. Implement INTERACT at each participating SNF, demonstrated by active use of the INTERACT 3.0 toolkit and other resources available at http://interact2.net.	9/30/2016	9/30/2016	In Process	Pass & Ongoing	N/A
	2. Identify a facility champion who will engage other staff and serve as a coach and leader of INTERACT program.	3/31/2017	9/30/2016	In Process	Pass & Ongoing	N/A
	3. Implement care pathways and other clinical tools for monitoring chronically ill patients, with the goal of early identification of potential instability and intervention to avoid hospital transfer.	3/31/2017	9/30/2016	In Process	Pass & Ongoing	N/A
	4. Educate all staff on care pathways and INTERACT principles.	9/30/2016	9/30/2016	In Process	Pass & Ongoing	N/A



Save & Return
Print

5. Implement Advance Care Planning tools to assist residents and families in expressing and documenting their wishes for near end of life and end of life care.	3/31/2017	9/30/2016	In Process	Pass & Ongoing	N/A
6. Create coaching program to facilitate and support implementation.	3/31/2017	6/30/2016	In Process	Pass & Ongoing	N/A
7. Educate patient and family/caretakers, to facilitate participation in planning of care.	3/31/2017	6/30/2016	In Process	Pass & Ongoing	N/A
8. Establish enhanced communication with acute care hospitals, preferably with EHR and HIE connectivity.	9/30/2016	9/30/2016	In Process	Pass & Ongoing	N/A
9. Measure outcomes (including quality assessment/root cause analysis of transfer) in order to identify additional interventions.	9/30/2016	3/31/2016	In Process	Pass & Ongoing	N/A
10. Use EHRs and other technical platforms to track all patients engaged in the project.	3/31/2017	3/31/2016	In Process	Pass & Ongoing	N/A
Total					0.00



Save & Return

Achievement Value (AV) Scorecard DY1, Q4 January 1, 2016 - March 31, 2016

Care Compass Network - Project 2.b.vii

#### Print

AV Driving	Measure	Reviewer Status	AVs Awarded
	Adult Access to Preventive or Ambulatory Care - 20 to 44 years	Pass & Ongoing	0.33333333
	Adult Access to Preventive or Ambulatory Care - 45 to 64 years	Pass & Ongoing	0.33333333
	Adult Access to Preventive or Ambulatory Care - 65 and older	Pass & Ongoing	0.33333333
	CAHPS Measures - Care Coordination with provider up-to-date about care received from other providers	Pass & Ongoing	1
	Children's Access to Primary Care- 12 to 19 years	Pass & Ongoing	0.25
	Children's Access to Primary Care- 12 to 24 months	Pass & Ongoing	0.25
	Children's Access to Primary Care- 25 months to 6 years	Pass & Ongoing	0.25



### Save & Return

Achievement Value (AV) Scorecard DY1, Q4 January 1, 2016 - March 31, 2016

Care Compass Network - Project 2.b.vii


#### Print

Children's Access to Primary Care- 7 to 11 years	Pass & Ongoing	0.25
Getting Timely Appointments, Care and information (Q6, 8, 10, and 12)	Pass & Ongoing	0.5
Helpful, Courteous, and Respectful Office Staff (Q24 and 25)	Pass & Ongoing	0.5
H-CAHPS – Care Transition Metrics	Pass & Ongoing	1
Medicaid Spending on ER and Inpatient Services ±	Pass & Ongoing	1
Medicaid spending on Primary Care and community based behavioral health care	Pass & Ongoing	1
PDI 90– Composite of all measures +/-	Pass & Ongoing	1
Percent of eligible providers with participating agreements with RHIOs, meeting Meaningful Use criteria and able to participate in bidirectional exchange	Pass & Ongoing	1



Save & Return
Print

Percent of PCP meeting PCMH (NCQA) or Advance Primary Care (SHIP) standards	Pass & Ongoing	1
Percent of total Medicaid provider reimbursement received through sub-capitation or other forms of non-FFS reimbursement	Pass & Ongoing	N/A
Potentially Avoidable Emergency Room Visits	Pass & Ongoing	1
Potentially Avoidable Readmissions	Pass & Ongoing	1
PQI 90 – Composite of all measures +/-	Pass & Ongoing	1
Primary Care - Length of Relationship - Q3	Pass & Ongoing	0.5
Primary Care - Usual Source of Care - Q2	Pass & Ongoing	0.5
Total		14.00





Save & Return

Print

Achievement Value (AV) Scorecard DY1, Q4 January 1, 2016 - March 31, 2016 Care Compass Network - Project 2.c.i

Project Snapshot					
<b>Project Domain</b>	System Transformation Projects (Domain 2)				
Project ID	2.c.i				
Project Title	To develop a community based health navigation service to assist patients to access healthcare services efficiently				

Payment Snapshot	
Payment Available (DY1)	\$ 3,431,749.41
DY1 Initial Payment	\$ 2,059,049.65
DY1 Q2 Payment Earned	\$ 686,349.88
DY1 Payment Not Earned to Date	\$ (0.00)
DY1 Funding Remaining	\$ 686,349.88
Funding Available for Distribution DY1Q4	\$ 686,349.88

			2.c.i Score	sheet										
Domain	Component	Review Status	AVs Available	Net AVs Awarded	Percentage AV	Domain Funding % (DY1)	Domain Funding % (DY1, Q4)	Payment Available (\$)	Net Payment Earned (\$)					
	Domain 1 Organizational	Complete	5.00	5.00	100%	80%	80%							
Domain 1	Project Implementation Speed	N/A	0.00	0.00	0%			80% 10%	343,175	285,979				
	Patient Engagement Speed	Complete	1.00	0.00	0%									
	Domain 1 Subtotal		6.00	5.00	83%	80%	10%	343,175	285,979					
Domain 2	Domain 2 Pay for Reporting (P4R)	Complete	14.00	14.00	100%	20%	10%	343,175	343,175					
Domain 2	Domain 2 Pay for Performance (P4P)	N/A	N/A	N/A	N/A	0%	0%	-	-					
	Domain 2 Subtotal			14.00	100%	20%	10%	343,175	343,175					
	Total	Complete	20.00	19.00	95%	100%	20%	686,350	629,154					

Total Project 2.c.i AVs Awarded: 19 out of 20

#### **Hide Reviewer Comments**

Domain 1 Project Milestones Project 2.c.i							
AV Driving	Project Requirement and Metric/Deliverable	Required Due Date	Committed Due Date	Milestone Status	Reviewer Status	AVs Awarded	
	Module 1 - Major risks to implementation and mitigation strategies	Ongoing	N/A	In Process	Pass & Ongoing	N/A	



Save & Return

	Print				Care Compass Network -	Project 2.c.i
	Module 3 - Patient Engagement Speed	Ongoing	N/A	In Process	Fail	0
	The PPS failed to meet at least 80% of its Actively Engaged commitments for DY1 Q4.					
	Total					0.00

	Domain 1 Project Prescribed	Milestones	Project 2.c.i			
AV Driving	Project Requirement and Metric/Deliverable	Required Due Date	Committed Due Date	Milestone Status	Reviewer Status	AVs Awarded
	1. Create community-based health navigation services, with the goal of assisting patients in accessing healthcare services efficiently.	3/31/2016	3/31/2016	In Process	Pass & Ongoing	N/A
•	2. Develop a community care resource guide to assist the community resources and ensure compliance with protocols, under direction from a collaborating program oversight group of medical/behavioral health, community nursing, and social support services providers.	3/31/2017	6/30/2016	In Process	Pass & Ongoing	N/A
	3. Recruit for community navigators, ideally spearheaded by residents in the targeted area to ensure community familiarity.	3/31/2017	3/31/2017	In Process	Pass & Ongoing	N/A
	4. Resource appropriately for the community navigators, evaluating placement and service type.	3/31/2016	3/31/2016	In Process	Pass & Ongoing	N/A



#### Save & Return

Print					
5. Provide community navigators with access to non-clinical resources, such as transportation and housing services.	3/31/2016	12/31/2016	In Process	Pass & Ongoing	N/A
6. Establish case loads and discharge processes to ensure efficiency in the system for community navigators who are following patients longitudinally.	3/31/2017	6/30/2016	In Process	Pass & Ongoing	N/A
7. Market the availability of community-based navigation services.	3/31/2017	12/31/2015	In Process	Pass & Ongoing	N/A
8. Use EHRs and other technical platforms to track all patients engaged in the project.	3/31/2017	3/31/2017	In Process	Pass & Ongoing	N/A
Total					0.00

	Domain 2 Pay for Performance and Pay for Reporting Project 2.c.i (all Milestones are P4R in DY1)							
AV Driving	Measure	Reviewer Status	AVs Awarded					
	Adult Access to Preventive or Ambulatory Care - 20 to 44 years	Pass & Ongoing	0.33333333					
	Adult Access to Preventive or Ambulatory Care - 45 to 64 years	Pass & Ongoing	0.33333333					



Save & Return
Print

· · · · · ·		
Adult Access to Preventive or Ambulatory Care - 65 and older	Pass & Ongoing	0.33333333
CAHPS Measures - Care Coordination with provider up-to-date about care received from other providers	Pass & Ongoing	1
Children's Access to Primary Care- 12 to 19 years	Pass & Ongoing	0.25
Children's Access to Primary Care- 12 to 24 months	Pass & Ongoing	0.25
Children's Access to Primary Care- 25 months to 6 years	Pass & Ongoing	0.25
Children's Access to Primary Care- 7 to 11 years	Pass & Ongoing	0.25
Getting Timely Appointments, Care and information (Q6, 8, 10, and 12)	Pass & Ongoing	0.5



### Save & Return

Achievement Value (AV) Scorecard DY1, Q4 January 1, 2016 - March 31, 2016 Care Compass Network - Project 2.c.i


### Print

Helpful, Courteous, and Respectful Office Staff (Q24 and 25)	Pass & Ongoing	0.5
H-CAHPS – Care Transition Metrics	Pass & Ongoing	1
Medicaid Spending on ER and Inpatient Services ±	Pass & Ongoing	1
Medicaid spending on Primary Care and community based behavioral health care	Pass & Ongoing	1
PDI 90– Composite of all measures +/-	Pass & Ongoing	1
Percent of eligible providers with participating agreements with RHIOs, meeting Meaningful Use criteria and able to participate in bidirectional exchange	Pass & Ongoing	1
Percent of PCP meeting PCMH (NCQA) or Advance Primary Care (SHIP) standards	Pass & Ongoing	1
Percent of total Medicaid provider reimbursement received through sub-capitation or other forms of non-FFS reimbursement	Pass & Ongoing	N/A



### Save & Return

Print Care Compass Network - Proje					
Potentially Avoidable Emergency Room Visits	Pass & Ongoing	1			
Potentially Avoidable Readmissions	Pass & Ongoing	1			
PQI 90 – Composite of all measures +/-	Pass & Ongoing	1			
Primary Care - Length of Relationship - Q3	Pass & Ongoing	0.5			
Primary Care - Usual Source of Care - Q2	Pass & Ongoing	0.5			
Total		14.00			





Save & Return

Print

Achievement Value (AV) Scorecard DY1, Q4 January 1, 2016 - March 31, 2016 Care Compass Network - Project 2.d.i

Project Snapshot						
<b>Project Domain</b>	System Transformation Projects (Domain 2)					
Project ID	2.d.i					
Project Title	Implementation of Patient Activation Activities to Engage, Educate and Integrate the uninsured and low/non-utilizing Medicaid populations into Community Based Care					

Payment Snapshot					
Payment Available (DY1)	\$	3,415,558.38			
DY1 Initial Payment	\$	2,049,335.03			
DY1 Q2 Payment Earned	\$	683,111.68			
DY1 Payment Not Earned to Date	\$	(0.00)			
DY1 Funding Remaining	\$	683,111.68			
Funding Available for Distribution DY1Q4	\$	683,111.68			

	2.d.i Scoresheet									
Domain	Component	Review Status	AVs Available	Net AVs Awarded	Percentage AV	Domain Funding % (DY1)	Domain Funding % (DY1, Q4)	Payment Available (\$)	Net Payment Earned (\$)	
	Domain 1 Organizational	Complete	5.00	5.00	100%					
Domain 1	Project Implementation Speed	N/A	0.00	0.00	0%	80%	10%	341,556	284,630	
	Patient Engagement Speed	Complete	1.00	0.00	0%					
	Domain 1 Subtotal		6.00	5.00	83%	80%	10%	341,556	284,630	
Domain 2	Domain 2 Pay for Reporting (P4R)	Complete	2.00	2.00	100%	20%	10%	341,556	341,556	
Domain 2	Domain 2 Pay for Performance (P4P)	N/A	N/A	N/A	N/A	0%	0%	-	-	
	Domain 2 Subtotal			2.00	100%	20%	10%	341,556	341,556	
	Total	Complete	8.00	7.00	88%	100%	20%	683,112	626,186	

Total Project 2.d.i AVs Awarded: 7 out of 8

### **Hide Reviewer Comments**

Domain 1 Project Milestones Project 2.d.i						
AV <b>Dri</b> ving	Project Requirement and Metric/Deliverable	Required Due Date	Committed Due Date	Milestone Status	Reviewer Status	AVs Awarded



### Save & Return

Print				Care Compass Network -	Project 2.a.i
Module 1 - Major risks to implementation and mitigation strategies	Ongoing	N/A	In Process	Pass & Ongoing	N/A
Module 3 - Patient Engagement Speed	Ongoing	N/A	In Process	Fail	0
The PPS failed to meet at least 80% of its Actively Engaged commitments for DY1 Q4.					
Total					

	Domain 1 Project Prescribed	Milestones	Project 2.d.i			
AV Driving	Project Requirement and Metric/Deliverable	Required Due Date	Committed Due Date	Milestone Status	Reviewer Status	AVs Awarded
•	1. Contract or partner with community-based organizations (CBOs) to engage target populations using PAM® and other patient activation techniques. The PPS must provide oversight and ensure that engagement is sufficient and appropriate.	12/31/2015	12/31/2015	Completed	Pass & Complete	N/A
	2. Establish a PPS-wide training team, comprised of members with training in PAM® and expertise in patient activation and engagement.	3/31/2017	12/31/2015	Completed	Pass & Complete	N/A
	3. Identify UI, NU, and LU "hot spot" areas (e.g., emergency rooms). Contract or partner with CBOs to perform outreach within the identified "hot spot" areas.	3/31/2017	3/31/2016	Completed	Pass & Complete	N/A



Save & Return
Print

	4. Survey the targeted population about healthcare needs in the PPS' region.	3/31/2017	12/31/2015	Completed	Pass & Complete	N/A
	5. Train providers located within "hot spots" on patient activation techniques, such as shared decision-making, measurements of health literacy, and cultural competency.	12/31/2015	12/31/2015	Completed	Pass & Complete	N/A
	6. Obtain list of PCPs assigned to NU and LU enrollees from MCOs.	I				
	Along with the member's MCO and assigned PCP, reconnect beneficiaries to his/her designated PCP (see outcome measurements in	3/31/2017	3/31/2017	In Process	Pass & Ongoing	N/A
•	7. Baseline each beneficiary cohort (per method developed by state) to appropriately identify cohorts using PAM® during the first year of the project and again, at set intervals. Baselines, as well as intervals towards improvement, must be set for each cohort at the beginning of each performance period.	12/31/2015	3/31/2020	On Hold	Pass & Ongoing	N/A
	8. Include beneficiaries in development team to promote preventive care.	3/31/2017	12/31/2015	Completed	Pass & Complete	N/A
	9. Measure PAM® components	12/31/2015	6/30/2016	In Process	Pass & Ongoing	N/A



#### Save & Return

Print

Achievement Value (AV) Scorecard DY1, Q4 January 1, 2016 - March 31, 2016

Care Compass Network - Project 2.d.i

#### 10. Increase the volume of non-emergent (primary, behavioral, dental) 12/31/2015 3/31/2018 Pass & Ongoing In Process N/A care provided to UI, NU, and LU persons. 11. Contract or partner with CBOs to develop a group of community navigators who are trained in connectivity to healthcare coverage, 12/31/2015 12/31/2015 Completed Pass & Complete N/A community healthcare resources (including for primary and preventive services) and patient education. 12. Develop a process for Medicaid recipients and project participants to 3/31/2017 9/30/2015 Completed Pass & Complete N/A report complaints and receive customer service. 13. Train community navigators in patient activation and education, including how to appropriately assist project beneficiaries using the 3/31/2017 9/30/2015 Completed Pass & Complete N/A PAM®. 14. Ensure direct hand-offs to navigators who are prominently placed at "hot spots," partnered CBOs, emergency departments, or community 12/31/2015 9/30/2016 In Process Pass & Ongoing N/A events, so as to facilitate education regarding health insurance coverage, age-appropriate primary and preventive healthcare services and 15. Inform and educate navigators about insurance options and 12/31/2015 6/30/2016 Pass & Ongoing In Process N/A healthcare resources available to UI, NU, and LU populations. 16. Ensure appropriate and timely access for navigators when 12/31/2015 6/30/2016 In Process Pass & Ongoing N/A attempting to establish primary and preventive services for a community



Save & Return

Print				Care Compass Network -	Project 2.d.i
17. Perform population health management by actively using EHRs and other IT platforms, including use of targeted patient registries, to track all patients engaged in the project.	3/31/2017	6/30/2016	In Process	Pass & Ongoing	N/A
Total					0.00

	Domain 2 Pay for Performance and Pay for Reporting Project 2.d.i (all Milestones are P4R in DY1)						
AV Driving	Measure	Reviewer Status	AVs Awarded				
	C&G CAHPS by PPS for uninsured- Getting timely appointments, care, and information	Pass & Ongoing	N/A				
	C&G CAHPS by PPS for uninsured- Patients' rating of the provider (or doctor)	Pass & Ongoing	N/A				
	C&G CAHPS by PPS for uninsured- How well providers (or doctors) communicate with patients	Pass & Ongoing	N/A				
	C&G CAHPS by PPS for uninsured- Helpful, courteous, and respectful office staff	Pass & Ongoing	N/A				
	ED use by uninsured	Pass & Ongoing	1				



Save & Return

Achievement Value (AV) Scorecard DY1, Q4 January 1, 2016 - March 31, 2016

Tomovernent value (717) societa	Care Compass Network -	-
Print	care compass wetwork -	rroject z.u.i
PAM Level	Pass & Ongoing	N/A
Use of primary and preventive care services Percent of attributed Medicaid members with no claims histor primary care and preventive services in measurement year compared to same in baseline year	y for Pass & Ongoing	1
Total		2.00



Save & Return

Print

Achievement Value (AV) Scorecard DY1, Q4 January 1, 2016 - March 31, 2016 Care Compass Network - Project 3.a.i

Project Snapshot							
<b>Project Domain</b>	Clinical Improvement Projects (Domain 3)						
Project ID	3.a.i						
Project Title	Integration of primary care and behavioral health services						

Payment Snapshot						
Payment Available (DY1)	\$	3,378,023.91				
DY1 Initial Payment	\$	2,026,814.35				
DY1 Q2 Payment Earned	\$	675,604.78				
DY1 Payment Not Earned to Date	\$	0.00				
DY1 Funding Remaining	\$	675,604.78				
Funding Available for Distribution DY1Q4	\$	675,604.78				

			3.a.i Score	sheet													
Domain	Component	Review Status	AVs Available	Net AVs Awarded	Percentage AV	Domain Funding % (DY1)	Domain Funding % (DY1, Q4)	Payment Available (\$)	Net Payment Earned (\$)								
	Domain 1 Organizational	Complete	5.00	5.00	100%	80%	80%	80%									
Domain 1	Project Implementation Speed	N/A	0.00	0.00	0%				10%	337,802	281,502						
	Patient Engagement Speed	Complete	1.00	0.00	0%												
	Domain 1 Subtotal		6.00	5.00	83%	80%	10%	337,802	281,502								
Domain 3	Domain 3 Pay for Reporting (P4R)	Complete	10.00	10.00	100%	20%	10%	337,802	337,802								
Domain 5	Domain 3 Pay for Performance N/A		N/A	N/A	N/A	0%	0%	-	-								
	Domain 3 Subtotal				100%	20%	10%	337,802	337,802								
	Total	Complete	16.00	15.00	94%	100%	20%	675,605	619,304								

**Hide Reviewer Comments** 

Total Project 3.a.i AVs Awarded: 15 out of 16

Domain 1 Project Milestones Project 3.a.i								
AV Driving	Project Requirement and Metric/Deliverable	Required Due Date	Committed Due Date	Milestone Status	Reviewer Status	AVs Awarded		
	Module 1 - Major risks to implementation and mitigation strategies	Ongoing	N/A	In Process	Pass & Ongoing	N/A		



Save & Return	

	Print				care compass wetwork -	rroject J.u.i	
	Module 3 - Patient Engagement Speed	Ongoing	N/A	In Process	Fail	0	
	The PPS failed to meet at least 80% of its Actively Engaged commitments for DY1 Q4.						
Total							

		Domain 1 Project Prescribed Milestone	es Project 3.	a.i Models 1,	2 and 3				
	✓ 3.a.i Model 1 ✓ 3.a.i Model 2 ✓ 3.a.i Model 3								
Model	AV Driving	Project Requirement and Metric/Deliverable	Required Due Date	Committed Due Date	Milestone Status	Reviewer Status	AVs Awarded		
	•	Co-locate behavioral health services at primary care practice sites. All participating primary care practices must meet 2014 NCQA level 3 PCMH or Advance Primary Care Model standards by DY 3.	3/31/2018	3/31/2017	In Process	Pass & Ongoing	N/A		
		2. Develop collaborative evidence-based standards of care including medication management and care engagement process.	3/31/2017	12/31/2015	Completed	Pass & Complete	N/A		
3.a.i Model 1									

# Save & Return Print

	3. Conduct preventive care screenings, including behavioral health screenings (PHQ-2 or 9 for those screening positive, SBIRT) implemented for all patients to identify unmet needs.	3/31/2017	3/31/2018	In Process	Pass & Ongoing	N/A
	4. Use EHRs or other technical platforms to track all patients engaged in this project.	3/31/2017	3/31/2017	In Process	Pass & Ongoing	N/A
	5. Co-locate primary care services at behavioral health sites.	3/31/2017	6/30/2017	In Process	Pass & Ongoing	N/A
	6. Develop collaborative evidence-based standards of care including medication management and care engagement process.	3/31/2017	3/31/2017	In Process	Pass & Ongoing	N/A
3.a.i Model 2	7. Conduct preventive care screenings, including behavioral health screenings (PHQ-2 or 9 for those screening positive, SBIRT) implemented for all patients to identify unmet needs.	3/31/2017	6/30/2017	In Process	Pass & Ongoing	N/A
	8. Use EHRs or other technical platforms to track all patients engaged in this project.	3/31/2017	12/31/2016	In Process	Pass & Ongoing	N/A
	9. Implement IMPACT Model at Primary Care Sites.	3/31/2017	3/31/2020	On Hold	Pass & Ongoing	N/A

Save & Return

Print

	•	10. Utilize IMPACT Model collaborative care standards, including developing coordinated evidence-based care standards and policies and procedures for care engagement.	3/31/2017	3/31/2020	On Hold	Pass & Ongoing	N/A
		11. Employ a trained Depression Care Manager meeting requirements of the IMPACT model.	3/31/2017	3/31/2020	On Hold	Pass & Ongoing	N/A
3.a.i Model 3	•	12. Designate a Psychiatrist meeting requirements of the IMPACT Model.	3/31/2017	3/31/2020	On Hold	Pass & Ongoing	N/A
		13. Measure outcomes as required in the IMPACT Model.	3/31/2017	3/31/2020	On Hold	Pass & Ongoing	N/A
		14. Provide "stepped care" as required by the IMPACT Model.	3/31/2017	3/31/2020	On Hold	Pass & Ongoing	N/A
		15. Use EHRs or other technical platforms to track all patients engaged in this project.	3/31/2017	3/31/2020	On Hold	Pass & Ongoing	N/A
		Total					0



Save & Return

Achievement Value (AV) Scorecard DY1, Q4 January 1, 2016 - March 31, 2016 Care Compass Network - Project 3.a.i

#### Print


AV Driving	Meas ure	Reviewer Status	AVs Awarded
	Adherence to Antipsychotic Medications for People with Schizophrenia	Pass & Ongoing	1
	Antidepressant Medication Management - Effective Acute Phase Treatment	Pass & Ongoing	0.5
	Antidepressant Medication Management - Effective Continuation Phase Treatment	Pass & Ongoing	0.5
	Cardiovascular Monitoring for People with Cardiovascular Disease and Schizophrenia	Pass & Ongoing	1
	Diabetes Monitoring for People with Diabetes and Schizophrenia	Pass & Ongoing	1
	Diabetes Screening for People with Schizophrenia or Bipolar Disease who are Using Antipsychotic Medication	Pass & Ongoing	1
	Follow-up after hospitalization for Mental Illness - within 30 days	Pass & Ongoing	0.5



### Save & Return

Print

Total		10
Screening for Clinical Depression and follow-up	Pass & Ongoing	1
Potentially Preventable Emergency Department Visits (for persons with BH diagnosis) ±	Pass & Ongoing	1
Initiation of Alcohol and Other Drug Dependence Treatment (1 visit within 14 days)	Pass & Ongoing	0.5
Engagement of Alcohol and Other Drug Dependence Treatment (initiation and 2 visits within 44 days)	Pass & Ongoing	0.5
Follow-up care for Children Prescribed ADHD Medications - Initiation Phase	Pass & Ongoing	0.5
Follow-up care for Children Prescribed ADHD Medications - Continuation Phase	Pass & Ongoing	0.5
Follow-up after hospitalization for Mental Illness - within 7 days	Pass & Ongoing	0.5





Save & Return

Print

Achievement Value (AV) Scorecard DY1, Q4 January 1, 2016 - March 31, 2016 Care Compass Network - Project 3.a.ii

Project Snapshot							
Project Domain   Clinical Improvement Projects (Domain 3)							
Project ID	3.a.ii						
Project Title	Behavioral health community crisis stabilization services						

Payment Snapshot					
Payment Available (DY1)	\$	3,199,447.50			
DY1 Initial Payment	\$	1,919,668.50			
DY1 Q2 Payment Earned	\$	586,565.37			
DY1 Payment Not Earned to Date	\$	53,324.12			
DY1 Funding Remaining	\$	639,889.50			
Funding Available for Distribution DY1Q4	\$	639,889.50			

	3.a.ii Scoresheet								
Domain	Component	Review Status	AVs Available	Net AVs Awarded	Percentage AV	Domain Funding % (DY1)	Domain Funding % (DY1, Q4)	Payment Available (\$)	Net Payment Earned (\$)
	Domain 1 Organizational	Complete	5.00	5.00	100%	80%		319,945	266,621
Domain 1	Project Implementation Speed	N/A	0.00	0.00	0%		10%		
	Patient Engagement Speed	Complete	1.00	0.00	0%				
	Domain 1 Subtotal		6.00	5.00	83%	80%	10%	319,945	266,621
Domain 3	Domain 3 Pay for Reporting (P4R)	Complete	10.00	10.00	100%	20%	10%	319,945	319,945
Domain 5	Domain 3 Pay for Performance (P4P)	N/A	N/A	N/A	N/A	0%	0%	-	-
	Domain 2 Subtotal			10.00	100%	20%	10%	319,945	319,945
	Total	Complete	16.00	15.00	94%	100%	20%	639,889	586,565

Total Project 3.a.ii AVs Awarded: 15 out of 16

#### **Hide Reviewer Comments**

Domain 1 Project Milestones Project 3.a.ii							
AV Driving	/ Driving Project Requirement and Metric/Deliverable		Committed Due Date	Milestone Status	Reviewer Status	AVs Awarded	
	Module 1 - Major risks to implementation and mitigation strategies	Ongoing	N/A	In Process	Pass & Ongoing	N/A	



Save & Return

Print				Care Compass Network - I	Project 3.a.ii
Module 3 - Patient Engagement Speed	Ongoing	N/A	In Process	Fail	0
The PPS failed to meet at least 80% of its actively engaged commitments for DY1, Q4.					
Total					0.00

	Domain 1 Project Prescribed Milestones Project 3.a.ii						
AV Driving	Project Requirement and Metric/Deliverable	Required Due Date	Committed Due Date	Milestone Status	Reviewer Status	AVs Awarded	
	1. Implement a crisis intervention program that, at a minimum, includes outreach, mobile crisis, and intensive crisis services.	12/31/2016	12/31/2016	In Process	Pass & Ongoing	NA	
	2. Establish clear linkages with Health Homes, ER and hospital services to develop and implement protocols for diversion of patients from emergency room and inpatient services.	12/31/2016	12/31/2017	In Process	Pass & Ongoing	N/A	
	3. Establish agreements with the Medicaid Managed Care organizations serving the affected population to provide coverage for the service array under this project.	12/31/2016	3/31/2019	In Process	Pass & Ongoing	NA	
	4. Develop written treatment protocols with consensus from participating providers and facilities.	3/31/2017	9/30/2016	In Process	Pass & Ongoing	NA	



Save & Return

Print

Achievement Value (AV) Scorecard DY1, Q4 January 1, 2016 - March 31, 2016

Care Compass Network - Project 3.a.ii

#### 5. Include at least one hospital with specialty psychiatric services and crisis-oriented psychiatric services; expansion of access to specialty Pass & Ongoing 3/31/2017 3/31/2017 In Process NA psychiatric and crisis-oriented services. 6. Expand access to observation unit within hospital outpatient or at an off campus crisis residence for stabilization monitoring services (up to 48 | 12/31/2016 | 3/31/2019 Pass & Ongoing In Process NA hours). 7. Deploy mobile crisis team(s) to provide crisis stabilization services 12/31/2016 3/31/2019 In Process Pass & Ongoing NA using evidence-based protocols developed by medical staff. 8. Ensure that all PPS safety net providers have actively connected EHR systems with local health information exchange/RHIO/SHIN-NY and share health information among clinical partners, including direct 3/31/2018 3/31/2018 In Process Pass & Ongoing NA exchange (secure messaging), alerts and patient record look up by the end of Demonstration Year (DY) 3. 9. Establish central triage service with agreements among participating psychiatrists, mental health, behavioral health, and substance abuse 12/31/2016 9/30/2017 Pass & Ongoing In Process NA providers. 10. Ensure quality committee is established for oversight and 3/31/2017 6/30/2016 In Process Pass & Ongoing NA surveillance of compliance with protocols and quality of care.



0.00

#### Save & Return

Achievement Value (AV) Scorecard DY1, Q4 January 1, 2016 - March 31, 2016 Care Compass Network - Project 3.a.ii

_	Print					
	11. Use EHRs or other technical platforms to track all patients engaged in this project.	3/31/2017	3/31/2017	In Process	Pass & Ongoing	NA

Total

	Domain 3 Pay for Performance and Pay for Reporting Project 3.a.ii (all Milestones are P4R	in DY1)	
AV Driving	Measure	Reviewer Status	AVs Awarded
	Adherence to Antipsychotic Medications for People with Schizophrenia	Pass & Ongoing	1
	Antidepressant Medication Management - Effective Acute Phase Treatment	Pass & Ongoing	0.5
	Antidepressant Medication Management - Effective Continuation Phase Treatment	Pass & Ongoing	0.5
	Cardiovascular Monitoring for People with Cardiovascular Disease and Schizophrenia	Pass & Ongoing	1
	Diabetes Monitoring for People with Diabetes and Schizophrenia	Pass & Ongoing	1



### Save & Return

Achievement Value (AV) Scorecard DY1, Q4 January 1, 2016 - March 31, 2016 Care Compass Network - Project 3.a.ii

#### Print

Diabetes Screening for People with Schizophrenia or Bipolar Disease who are Using Antipsychotic Medication	Pass & Ongoing	1
Follow-up after hospitalization for Mental Illness - within 30 days	Pass & Ongoing	0.5
Follow-up after hospitalization for Mental Illness - within 7 days	Pass & Ongoing	0.5
Follow-up care for Children Prescribed ADHD Medications - Continuation Phase	Pass & Ongoing	0.5
Follow-up care for Children Prescribed ADHD Medications - Initiation Phase	Pass & Ongoing	0.5
Engagement of Alcohol and Other Drug Dependence Treatment (initiation and 2 visits within 44 days)	Pass & Ongoing	0.5
Initiation of Alcohol and Other Drug Dependence Treatment (1 visit within 14 days)	Pass & Ongoing	0.5
Potentially Preventable Emergency Department Visits (for persons with BH diagnosis) ±	Pass & Ongoing	1



10.00

Save & Return

Print


Achievement Value (AV) Scorecard DY1, Q4 January 1, 2016 - March 31, 2016

Care Compass Network - Project 3.a.ii

Screening for Clinical Depression and follow-up

Pass & Ongoing 1

Total





Save & Return

Print

Achievement Value (AV) Scorecard DY1, Q4 January 1, 2016 - March 31, 2016 Care Compass Network - Project 3.b.i

Project Snapshot							
Project Domain   Clinical Improvement Projects (Domain 3)							
Project ID	3.b.i						
Project Title	Evidence-based strategies for disease management in high risk/affected populations. (adult only)						

Payment Snapshot					
Payment Available (DY1)	\$	2,471,618.47			
DY1 Initial Payment	\$	1,482,971.08			
DY1 Q2 Payment Earned	\$	494,323.69			
DY1 Payment Not Earned to Date	\$	(0.00)			
DY1 Funding Remaining	\$	494,323.69			
Funding Available for Distribution DY1Q4	\$	494,323.69			

	3.b.i Scoresheet								
Domain	Component	Review Status	AVs Available	Net AVs Awarded	Percentage AV	Domain Funding % (DY1)	Domain Funding % (DY1, Q4)	Payment Available (\$)	Net Payment Earned (\$)
	Domain 1 Organizational	Complete	5.00	5.00	100%	80%	80% 10%	247,162	205,968
Domain 1	Project Implementation Speed	N/A	0.00	0.00	0%				
	Patient Engagement Speed	Complete	1.00	0.00	0%				
	Domain 1 Subtotal		6.00	5.00	83%	80%	10%	247,162	205,968
Domain 3	Domain 3 Pay for Reporting (P4R)	Complete	7.00	7.00	100%	20%	10%	247,162	247,162
Domain 5	Domain 3 Pay for Performance (P4P)	N/A	N/A	N/A	N/A	0%	0%	-	-
	Domain 2 Subtotal			7.00	100%	20%	10%	247,162	247,162
	Total	Complete	13.00	12.00	92%	100%	20%	494,324	453,130

Total Project 3.b.i AVs Awarded: 12 out of 13

#### **Hide Reviewer Comments**

Domain 1 Project Milestones Project 3.b.i							
	AV Driving	Project Requirement and Metric/Deliverable	Required Due Date	Committed Due Date	Milestone Status	Reviewer Status	AVs Awarded
		Module 1 - Major risks to implementation and mitigation strategies	Ongoing	N/A	In Process	Pass & Ongoing	N/A



Save & Return

Print				Care Compass Network -	Project 3.b.i
Module 3 - Patient Engagement Speed	Ongoing	N/A	In Process	Fail	0
The PPS failed to meet at least 80% of its Actively Engaged commitments from DY1, Q4.					
Total					0.00

	Domain 1 Project Prescribed	Milestones	Project 3.b.i			
AV Driving	Project Requirement and Metric/Deliverable	Required Due Date	Committed Due Date	Milestone Status	Reviewer Status	AVs Awarded
•	Implement program to improve management of cardiovascular disease using evidence-based strategies in the ambulatory and community care setting.	3/31/2018	3/31/2018	In Process	Pass & Ongoing	N/A
•	2. Ensure that all PPS safety net providers are actively connected to EHR systems with local health information exchange/RHIO/SHIN-NY and share health information among clinical partners, including direct exchange (secure messaging), alerts and patient record look up, by the	3/31/2018	3/31/2018	In Process	Pass & Ongoing	N/A
	3. Ensure that EHR systems used by participating safety net providers meet Meaningful Use and PCMH Level 3 standards and/or APCM by the end of Demonstration Year 3.	3/31/2018	3/31/2018	In Process	Pass & Ongoing	N/A
	end of Demonstration Tear 3.					



#### Save & Return

Achievement Value (AV) Scorecard DY1, Q4 January 1, 2016 - March 31, 2016

Care Compass Network - Project 3.b.i

#### Print 4. Use EHRs or other technical platforms to track all patients engaged in 3/31/2017 3/31/2017 In Process Pass & Ongoing N/A this project. 5. Use the EHR to prompt providers to complete the 5 A's of tobacco Pass & Ongoing 3/31/2017 3/31/2017 In Process N/A control (Ask, Assess, Advise, Assist, and Arrange). 6. Adopt and follow standardized treatment protocols for hypertension 3/31/2017 9/30/2016 Pass & Ongoing In Process N/A and elevated cholesterol. 7. Develop care coordination teams including use of nursing staff, pharmacists, dieticians and community health workers to address Pass & Ongoing 3/31/2017 3/31/2017 In Process N/A lifestyle changes, medication adherence, health literacy issues, and patient self-efficacy and confidence in self-management. 8. Provide opportunities for follow-up blood pressure checks without a Pass & Ongoing 3/31/2018 9/30/2017 In Process N/A copayment or advanced appointment. 9. Ensure that all staff involved in measuring and recording blood 3/31/2017 9/30/2016 In Process Pass & Ongoing N/A pressure are using correct measurement techniques and equipment. 10. Identify patients who have repeated elevated blood pressure readings in the medical record but do not have a diagnosis of 3/31/2018 9/30/2017 Pass & Ongoing In Process N/A hypertension and schedule them for a hypertension visit.



### Save & Return

Achievement Value (AV) Scorecard DY1, Q4 January 1, 2016 - March 31, 2016 Care Compass Network - Project 3.b.i

# Print 11. 'Prescribe once-daily r

11. 'Prescribe once-daily regimens or fixed-dose combination pills when appropriate.	3/31/2017	3/31/2017	In Process	Pass & Ongoing	N/A
12. Document patient driven self-management goals in the medical record and review with patients at each visit.	3/31/2018	3/31/2018	In Process	Pass & Ongoing	N/A
13. Follow up with referrals to community based programs to document participation and behavioral and health status changes.	3/31/2018	12/31/2017	In Process	Pass & Ongoing	N/A
14. Develop and implement protocols for home blood pressure monitoring with follow up support.	3/31/2017	9/30/2016	In Process	Pass & Ongoing	N/A
15. Generate lists of patients with hypertension who have not had a recent visit and schedule a follow up visit.	3/31/2017	3/31/2017	In Process	Pass & Ongoing	N/A
16. Facilitate referrals to NYS Smoker's Quitline.	3/31/2017	3/31/2017	In Process	Pass & Ongoing	N/A
17. Perform additional actions including "hot spotting" strategies in high risk neighborhoods, linkages to Health Homes for the highest risk	3/31/2018	3/31/2017	In Process	Pass & Ongoing	N/A
18. Adopt strategies from the Million Hearts Campaign.	3/31/2017	3/31/2017	In Process	Pass & Ongoing	N/A



### Save & Return

Print				,	•
19. Form agreements with the Medicaid Managed Care organizations serving the affected population to coordinate services under this project.	3/31/2018	3/31/2017	In Process	Pass & Ongoing	N/A
20. Engage a majority (at least 80%) of primary care providers in this project.	3/31/2017	12/31/2016	In Process	Pass & Ongoing	N/A
Total					0.00

	Domain 3 Pay for Performance and Pay for Reporting Project 3.b.i (all Milestones are P4R in DY1)									
AV Driving	Measure	Reviewer Status	AVs Awarded							
	Aspirin Use	Pass & Ongoing	0.5							
	Discussion of Risks and Benefits of Aspirin Use	Pass & Ongoing	0.5							
	Controlling High Blood Pressure	Pass & Ongoing	1							
	Flu Shots for Adults Ages 18 – 64	Pass & Ongoing	1							



### Save & Return

Achievement Value (AV) Scorecard DY1, Q4 January 1, 2016 - March 31, 2016 Care Compass Network - Project 3.b.i

#### Print

Health Literacy (QHL13, 14, and 16)	Pass & Ongoing	1
Medical Assistance with Smoking and Tobacco Use Cessation - Advised to Quit	Pass & Ongoing	0.33333333
Medical Assistance with Smoking and Tobacco Use Cessation - Discussed Cessation Medication	Pass & Ongoing	0.33333333
Medical Assistance with Smoking and Tobacco Use Cessation - Discussed Cessation Strategies	Pass & Ongoing	0.33333333
Prevention Quality Indicator # 13 (Angina without procedure) ±	Pass & Ongoing	1
Prevention Quality Indicator # 7 (HTN) ±	Pass & Ongoing	1
Total		7.00



NEW YORK STATE Of Health Medicaid Redesign Team

Save & Return

Print

Achievement Value (AV) Scorecard DY1, Q4 January 1, 2016 - March 31, 2016 Care Compass Network - Project 3.g.i

Project Snapshot								
<b>Project Domain</b>	Clinical Improvement Projects (Domain 3)							
Project ID	3.g.i							
Project Title	Integration of palliative care into the PCMH model							

Payment Snapshot								
Payment Available (DY1)	\$	1,901,542.48						
DY1 Initial Payment	\$	1,140,925.49						
DY1 Q2 Payment Earned	\$	348,616.12						
DY1 Payment Not Earned to Date	\$	31,692.37						
DY1 Funding Remaining	\$	380,308.50						
Funding Available for Distribution DY1Q4	\$	380,308.50						

			3.g.i Score	sheet						
Domain	Component	Review Status	AVs Available	Net AVs Awarded	Percentage AV	Domain Funding % (DY1)	Domain Funding % (DY1, Q4)	Payment Available (\$)	Net Payment Earned (\$)	
	Domain 1 Organizational	Complete	5.00	5.00	100%					
Domain 1	Project Implementation Speed	N/A	0.00	0.00	0%	80%	10%	190,154	158,462	
	Patient Engagement Speed	Complete	1.00	0.00	0%	1				
	Domain 1 Subtotal		6.00	5.00	83%	80%	10%	190,154	158,462	
Domain 3	Domain 3 Pay for Reporting (P4R)	Complete	1.00	1.00	100%	20%	10%	190,154	190,154	
Domain 5	Domain 3 Pay for Performance (P4P)	N/A	N/A	N/A	N/A	0%	0%	-	-	
	Domain 2 Subtotal			1.00	100%	20%	10%	190,154	190,154	
	Total	Complete	7.00	6.00	86%	100%	20%	380,308	348,616	

Total Project 3.g.i AVs Awarded: 6 out of 7

#### **Hide Reviewer Comments**

	Domain 1 Project Milest	tones Projec	t 3.g.i			
AV Driving	Project Requirement and Metric/Deliverable	Required Due Date	Committed Due Date	Milestone Status	Reviewer Status	AVs Awarded
	Module 1 - Major risks to implementation and mitigation strategies	Ongoing	N/A	In Process	Pass & Ongoing	N/A



Save & Return

Print				Care Compass Network -	Project 3.g.i
Module 3 - Patient Engagement Speed	Ongoing	N/A	In Process	Fail	0
The PPs failed to meet at least 80% of it	ts actively eng	aged commit	ments for DY	1, Q4.	
Total					0.00


	Domain 1 Project Prescribed Milestones Project 3.g.i							
AV Driving	Project Requirement and Metric/Deliverable	Required Due Date	Committed Due Date	Milestone Status	Reviewer Status	AVs Awarded		
	1. Integrate Palliative Care into appropriate participating PCPs that have, or will have, achieved NCQA PCMH and/or APCM certification.	3/31/2016	3/31/2016	In Process	Pass & Ongoing	N/A		
	Develop partnerships with community and provider resources including Hospice to bring the palliative care supports and services into	3/31/2017	9/30/2016	In Process	Pass & Ongoing	N/A		
	3. Develop and adopt clinical guidelines agreed to by all partners including services and eligibility.	3/31/2017	3/31/2017	In Process	Pass & Ongoing	N/A		
	4. Engage staff in trainings to increase role-appropriate competence in palliative care skills and protocols developed by the PPS.	3/31/2017	3/31/2017	In Process	Pass & Ongoing	N/A		



#### Save & Return

	5. Engage with Medicaid Managed Care to address coverage of services.	3/31/2016	3/31/2019	In Process	Pass & Ongoing	N/A
	6. Use EHRs or other IT platforms to track all patients engaged in this project.	3/31/2017	9/30/2016	In Process	Pass & Ongoing	N/A
Total						0.00

Domain 3 Pay for Performance and Pay for Reporting Project 3.g.i (all Milestones are P4R in DY1)							
AV Driving	Measure	Reviewer Status	AVs Awarded				
	Proxy Palliative Care Measure	Pass & Ongoing	1				
	Total		1.00				



NEW YORK STATE Of Health Medicaid Redesign Team

Save & Return

Print

Achievement Value (AV) Scorecard DY1, Q4 January 1, 2016 - March 31, 2016 Care Compass Network - Project 4.a.iii

Project Snapshot						
<b>Project Domain</b> Domain 4: Population-wide Projects: New York'						
Project ID	4.a.iii					
Project Title	Strengthen Mental Health and Substance Abuse Infrastructure Across Systems					

Payment Snapshot						
Payment Available (DY1)	\$	1,915,279.92				
DY1 Initial Payment	\$	1,149,167.95				
DY1 Q2 Payment Earned	\$	383,055.98				
DY1 Payment Not Earned to Date	\$	0.00				
DY1 Funding Remaining	\$	383,055.98				
Funding Available for Distribution DY1Q4	\$	383,055.98				

	4.a.iii Scoresheet								
Domain	Component	Review Status	AVs Available	Net AVs Awarded	Percentage AV	Domain Funding % (DY1)	Domain Funding % (DY1, Q4)	Payment Available (\$)	Net Payment Earned (\$)
	Domain 1 Organizational	Complete	5.00	5.00	100%				
Domain 1	Project Implementation Speed	N/A	0.00	0.00	0%	80%	10%	191,528	191,528
	Patient Engagement Speed	N/A	0.00	0.00	0%				
	Domain 1 Subtotal		5.00	5.00	100%	80%	10%	191,528	191,528
Domain 4	Domain 4 Pay for Reporting (P4R)	Complete	11.00	11.00	100%	20%	10%	191,528	191,528
Domain 4	Domain 4 Pay for Performance (P4P)	N/A	N/A	N/A	N/A	0%	0%	-	-
	Domain 4 Subtotal			11.00	100%	20%	10%	191,528	191,528
	Total Complete		16.00	16.00	100%	100%	20%	383,056	383,056

Total Project 4.a.iii AVs Awarded: 16 out of 16

#### **Hide Reviewer Comments**

Domain 4 Pay for Performance and Pay for Reporting Project 4.a.iii (all Milestones are P4R in DY1)							
AV Driving	Measure	Reviewer Status	AVs Awarded				
	Age-adjusted preventable hospitalizations rate per 10,000 - Aged 18+ years – Ratio of Hispanics to White non- Hispanics	Pass & Ongoing	1				



Save & Return
Print


Age-adjusted suicide death rate per 100,000	Pass & Ongoing	1
Percentage of adults with health insurance - Aged 18- 64 years	Pass & Ongoing	1
Percentage of premature death (before age 65 years)	Pass & Ongoing	1
Percentage of premature death (before age 65 years) – Ratio of Black non-Hispanics to White non-Hispanics	Pass & Ongoing	1
Percentage of premature death (before age 65 years) – Ratio of Hispanics to White non-Hispanics	Pass & Ongoing	1
Age-adjusted percentage of adult binge drinking during the past month	Pass & Ongoing	1
Age-adjusted percentage of adults who have a regular health care provider - Aged 18+ years	Pass & Ongoing	1



### Save & Return

Achievement Value (AV) Scorecard DY1, Q4 January 1, 2016 - March 31, 2016 Care Compass Network - Project 4.a.iii

Print	Care Compass Network - F	roject 4.a.ııı
Age-adjusted percentage of adults with poor mental health for 14 or more days in the last month	Pass & Ongoing	1
Age-adjusted preventable hospitalizations rate per 10,000 - Aged 18+ years	Pass & Ongoing	1
Age-adjusted preventable hospitalizations rate per 10,000 - Aged 18+ years – Ratio of Black non-Hispanics to White non-Hispanics	Pass & Ongoing	1
Total		11.00



NEW YORK STATE Of Health Medicaid Redesign Team

Save & Return

Print

Achievement Value (AV) Scorecard DY1, Q4 January 1, 2016 - March 31, 2016 Care Compass Network - Project 4.b.ii

Project Snapshot						
<b>Project Domain</b>	Domain 4: Population-wide Projects: New York's					
Project ID	4.b.ii					
Project Title	Increase Access to High Quality Chronic Disease Preventive Care and Management in Both Clinical and Community Settings					

Payment Snapshot						
Payment Available (DY1)	\$	1,595,742.92				
DY1 Initial Payment	\$	957,445.75				
DY1 Q2 Payment Earned	\$	319,148.58				
DY1 Payment Not Earned to Date	\$	(0.00)				
DY1 Funding Remaining	\$	319,148.58				
Funding Available for Distribution DY1Q4	\$	319,148.58				

4.b.ii Scoresheet									
Domain	Component	Review Status	AVs Available	Net AVs Awarded	Percentage AV	Domain Funding % (DY1)	Domain Funding % (DY1, Q4)	Payment Available (\$)	Net Payment Earned (\$)
	Domain 1 Organizational	Complete	5.00	5.00	100%	80%	10%	159,574	159,574
Domain 1	Project Implementation Speed	N/A	0.00	0.00	0%				
	Patient Engagement Speed	N/A	0.00	0.00	0%				
	Domain 1 Subtotal			5.00	100%	80%	10%	159,574	159,574
Domain 4	Domain 4 Pay for Reporting (P4R)	Complete	16.00	16.00	100%	20%	10%	159,574	159,574
	Domain 4 Pay for Performance (P4P)	N/A	N/A	N/A	N/A	0%	0%	-	-
	Domain 4 Subtotal			16.00	100%	20%	10%	159,574	159,574
Total Complete		21.00	21.00	100%	100%	20%	319,149	319,149	

Total Project 4.b.ii AVs Awarded: 21 out of 21

#### **Hide Reviewer Comments**

Domain 4 Pay for Performance and Pay for Reporting Project 4.b.ii (all Milestones are P4R in DY1)					
AV Driving	Measure	Reviewer Status	AVs Awarded		
	Age-adjusted preventable hospitalizations rate per 10,000 - Aged 18+ years – Ratio of Hispanics to White non- Hispanics	Pass & Ongoing	1		



Save & Return
Print

	Asthma emergency department visit rate per 10,000	Pass & Ongoing	1
•	Asthma emergency department visit rate per 10,000 - Aged 0-4 years	Pass & Ongoing	1
	Percentage of adults who are obese	Pass & Ongoing	1
	Percentage of adults who receive a colorectal cancer screening based on the most recent guidelines - Aged 50-75 years	Pass & Ongoing	1
	Percentage of adults with health insurance - Aged 18- 64 years	Pass & Ongoing	1
	Percentage of children and adolescents who are obese	Pass & Ongoing	1
	Percentage of premature death (before age 65 years)	Pass & Ongoing	1



### Save & Return

Print

Percentage of premature death (before age 65 years) – Ratio of Black non-Hispanics to White non-Hispanics	Pass & Ongoing	1
Percentage of premature death (before age 65 years) – Ratio of Hispanics to White non-Hispanics	Pass & Ongoing	1
Age-adjusted heart attack hospitalization rate per 10,000	Pass & Ongoing	1
Rate of hospitalizations for short-term complications of diabetes per 10,000 – Aged 18+ years	Pass & Ongoing	1
Rate of hospitalizations for short-term complications of diabetes per 10,000 - Aged 6- 17 years	Pass & Ongoing	1
Age-adjusted percentage of adults who have a regular health care provider - Aged 18+ years	Pass & Ongoing	1
Age-adjusted preventable hospitalizations rate per 10,000 - Aged 18+ years	Pass & Ongoing	1
Age-adjusted preventable hospitalizations rate per 10,000 - Aged 18+ years – Ratio of Black non-Hispanics to White non-Hispanics	Pass & Ongoing	1
		1



Save & Return

Achievement Value (AV) Scorecard DY1, Q4 January 1, 2016 - March 31, 2016 Care Compass Network - Project 4.b.ii

Print

Total 16.00