

Achievement Value (AV) Scorecard North Country Initiative - Samaritan

	General Instructions									
Step	Description/Link	Image								
1. Enable Content	Click "Enable Content" at the top of the screen to enable macros.	SECURITY WARNING Macros have been disabled. Enable Content								
2. Review AV Scorecard Overview	The AV scorecard Overview is a summary of the report	Click to Access AV Scorecard Overview								

	Functionality			
Step	Description/Link	Image		
1. Print	All tabs include a print button in the upper left hand corner. The AV Scorecard Overview tab also includes a "Print All" button which will print all relevany reports.	Print All		
Access Detailed Project Reports and return to AV Scorecard Overview	The AV Scorecard Overview tab is the landing page from which detailed project reports can be viewed. From the AV Scorecard Overview" click the relevant project button to access the project tab. From the project tab click "Save and Return" to access the AV Scorecard Overview	Project Link (Glick on the purple flink below to access each lookshads project report) Domain 1- Organizational [All Projects] All Adjustments (Jollinnin) 2 a 1 2 a 11 2 a 10 2 a 10 2 a 10 2 a 10		
3. Show or Hide reviewer comments	Each project tab includes a Show/Hide Reviewer Comments button on the left hand side of the screen. Click "Show Reviewer Comments" to show comments and "Hide Reviewer Comments" to hide comments.	Hide Reviewer Comments		



Achievement Value (AV) Scorecard
North Country Initiative - Samaritan

Print Summary

Print All

	PPS Information					
Quarter	DY1, Q4 January 1, 2016 - March 31, 2016					
PPS	North Country Initiative - Samaritan					
PPS Number	45					

	Achievement Value (AV) Scorecard Summary											
		AV I	Data			Payme	nt Data					
Project Link (click on the purple link below to access each individual project report)	AVs Available	AVs Awarded	AV Adjustment	Net AVs Awarded	Payment Available	Payment Earned	High Performance Funds	Total Payment Earned				
Domain I - Organizational (All Projects)	5.00	5.00	0.00	5.00	Organizational funds are embedded within ea project's payment							
2.a.i	19.00	19.00	0.00	19.00	\$333,848.98	\$333,848.98	\$ -	\$333,848.98				
2.a.ii	20.00	20.00	0.00	20.00	\$226,719.32	\$226,719.32	\$ -	\$226,719.32				
2.a.iv	19.00	19.00	0.00	19.00	\$344,530.82	\$344,530.82	\$ -	\$344,530.82				
2.b.iv	20.00	20.00	0.00	20.00	\$253,039.50	\$253,039.50	\$ -	\$253,039.50				
2.d.i	8.00	8.00	0.00	8.00	\$219,230.60	\$219,230.60	\$ -	\$219,230.60				
3.a.i	16.00	16.00	0.00	16.00	\$225,156.12	\$225,156.12	\$ -	\$225,156.12				
3.b.i	13.00	13.00	0.00	13.00	\$166,029.82	\$166,029.82	\$ -	\$166,029.82				
3.c.i	12.00	12.00	0.00	12.00	\$167,284.41	\$167,284.41	\$ -	\$167,284.41				
3.c.ii	12.00	12.00	0.00	12.00	\$165,885.21	\$165,885.21	\$ -	\$165,885.21				



Print Summary

Print All

Achievement Value (AV) Scorecard North Country Initiative - Samaritan

4.a.iii	16.00	16.00	0.00	16.00	\$127,604.01	\$127,604.01	\$ -	\$127,604.01
4.b.ii	21.00	21.00	0.00	21.00	\$108,463.41	\$108,463.41	\$ -	\$108,463.41
AV Adjustments (Column F)								
Total	176.00	176.00	0.00	176.00	\$2,337,792	\$2,337,792	\$ -	\$2,337,792



NEW YORK STATE Of Health Medicaid Redesign Team

Save & Return

Print

Achievement Value (AV) Scorecard DY1, Q4 January 1, 2016 - March 31, 2016 North Country Initiative - Samaritan - Domain 1 Organizational AVs

Domain I Organizational Scoresheet										
Domain I Organizational	Review Status	AVs Available	AVs Awarded	Adjustments	Net AVs	AV				
Workforce Strategy	Complete	1.00	1.00	0.00	1.00	100%				
Section 01 - Budget	Complete	1.00	1.00	0.00	1.00	100%				
Section 02 - Governance	Complete	1.00	1.00	0.00	1.00	100%				
Section 03 - Financial Sustainability	Complete	1.00	1.00	0.00	1.00	100%				
Section 04 - Cultural Competency & Health Literacy	Complete	1.00	1.00	0.00	1.00	100%				
Section 05 - IT Systems and Processes	Complete	N/A	N/A	N/A	N/A	N/A				
Section 06 - Performance Reporting	Complete	N/A	N/A	N/A	N/A	N/A				
Section 07 - Practitioner Engagement	Complete	N/A	N/A	N/A	N/A	N/A				
Section 08 - Population Health Management	Complete	N/A	N/A	N/A	N/A	N/A				
Section 09 - Clinical Integration	Complete	N/A	N/A	N/A	N/A	N/A				
Section 10 - General Project Reporting	Complete	N/A	N/A	N/A	N/A	N/A				
Total	Complete	5.00	5.00	0.00	5.00	100%				

Net Organizational AVs Awarded: 5 out of 5

Hide Reviewer Comments

	Workforce Strategy								
Process Measure	AV Driving	Milestone	Required Due Date	Committed Due Date	Milestone Status	Reviewer Status	AV Awarded		
		Workforce Strategy Budget Updates	6/30/2016	3/31/2016	In Process	Pass & Ongoing			
Workforce Strategy Budget Updates		Workforce Impact Analysis and Updates	9/30/2016	6/30/2016	In Process	Pass & Ongoing			



Save & Return Print

		New Hire Employment Analysis and Updates	9/30/2016	6/30/2016	In Process	Pass & Ongoing	
	•	Define target workforce state (in line with DSRIP program's goals)	N/A	6/30/2016	Completed	Pass & Complete	
	•	Create a workforce transition roadmap for achieving defined target workforce	N/A	3/31/2016	Completed	Pass & Complete	
Additional Workforce Strategy	•	Perform detailed gap analysis between current state assessment of workforce and projected future state	N/A	9/30/2016	In Process	Pass & Ongoing	
udget Ipdates non AV- riving)	•	4. Produce a compensation and benefit analysis, covering impacts on both retrained and redeployed staff, as well as new hires, particularly focusing on full and partial placements	N/A	6/30/2016	In Process	Pass & Ongoing	1
	•	5. Develop training strategy	N/A	9/30/2016	In Process	Pass & Ongoing	
		Major Risks to Implementation & Risk Mitigation Strategies	N/A	N/A	In Process	Pass & Ongoing	



Save & Return

	Prin				•	_	
		Major Dependencies on Organizational Workstreams	N/A	N/A	In Process	Pass & Ongoing	
ditional	•	Roles and Responsibilities	N/A	N/A	In Process	Pass & Ongoing	
orkforce rategy pic Areas	•	Key Stakeholders	N/A	N/A	In Process	Pass & Ongoing	N/A
	•	IT Expectations	N/A	N/A	In Process	Pass & Ongoing	
	•	Progress Reporting	N/A	N/A	In Process	Pass & Ongoing	
		1	Total				1

	Section 01 - Budget									
Process Measure	AV Driving	Milestone	Required Due Date	Committed Due Date	Milestone Status	Reviewer Status	AV Awarded			
		Module 1.1 - PPS Budget Report (Baseline)	Ongoing	N/A	Completed	Pass & Complete				

Save & Return

Print

	- 1 11110					
		Module 1.2 - PPS Budget Report (Quarterly	Ongoing	N/A	In Process	Pass & Ongoing
Quarterly						
Project Reports,		Module 1.3 - PPS Flow of Funds (Baseline)	Ongoing	N/A	Completed	Pass & Complete
Sudget and						
Flow of Funds		Module 1.4 - PPS Flow of Funds (Quarterly)	Ongoing	N/A	In Process	Pass & Ongoing
		Quarterly Progress Reports	N/A	N/A	In Process	Pass & Ongoing
			Total			

	Section 02 - Governance								
Process Measure	AV Driving	Milestone	Required Due Date	Committed Due Date	Milestone Status	Reviewer Status	AV Awarded		
		1. Finalize governance structure and subcommittee structure	9/30/2015	9/30/2015	Completed	Pass & Complete			



Save & Return Print

Governance Structure Updates	•	Establish a clinical governance structure, including clinical quality committees for each DSRIP project	12/31/2015	12/31/2015	Completed	Pass & Complete	
- Spattes	•	3. Finalize bylaws and policies or Committee Guidelines where applicable	9/30/2015	9/30/2015	Completed	Pass & Complete	1
Governance Process Update	•	Establish governance structure reporting and monitoring processes	12/31/2015	12/31/2015	Completed	Pass & Complete	
	•	5. Finalize community engagement plan, including communications with the public and non-provider organizations (e.g. schools, churches, homeless services,	N/A	12/31/2015	Completed	Pass & Complete	
_		6. Finalize partnership agreements or contracts with CBOs	N/A	3/31/2016	Completed	Pass & Complete	
Additional - Governance Milestones (non AV-	•	7. Finalize agency coordination plan aimed at engaging appropriate public sector agencies at state and local levels (e.g. local departments of health and	N/A	6/30/2016	In Process	Pass & Ongoing	N/A
driving)		Finalize workforce communication and engagement plan	N/A	6/30/2016	Completed	Pass & Complete	



Save & Return Print

	9. Inclusion of CBOs in PPS Implementation	N/A	6/30/2016	In Process	Pass & Ongoing	
	Major Risks to Implementation & Risk Mitigation Strategies	N/A	N/A	In Process	Pass & Ongoing	
	Major Dependencies on Organizational Workstreams	N/A	N/A	In Process	Pass & Ongoing	
	Roles and Responsibilities	N/A	N/A	In Process	Pass & Ongoing	
dditional Sovernance						
opic Areas	Key Stakeholders	N/A	N/A	In Process	Pass & Ongoing	N/A
	IT Expectations	N/A	N/A	In Process	Pass & Ongoing	
	Progress Reporting	N/A	N/A	In Process	Pass & Ongoing	
		Total				



Print

Process	AV		Required Due	Committed Due	Milestone		
Measure	Driving	Milestone	Date	Date	Status	Reviewer Status	AV Awarde
Financial Stability Update	•	1. Finalize PPS finance structure, including reporting structure	12/31/2015	12/31/2015	Completed	Pass & Complete	
	•	2. Perform network financial health current state assessment and develop financial sustainability strategy to address key issues.	3/31/2016	3/31/2016	Completed	Pass & Complete	
	•	3. Finalize Compliance Plan consistent with New York State Social Services Law 363-d	12/31/2015	12/31/2015	Completed	Pass & Complete	1
PPS Transition to Value Based Payment System		4. Develop detailed baseline assessment of revenue linked to value-based payment, preferred compensation modalities for different provider-types	9/30/2016	3/31/2016	In Process	Pass & Ongoing	
		5. Finalize a plan towards achieving 90% value-based payments across network by year 5 of the waiver at the latest	12/31/2016	12/31/2016	In Process	Pass & Ongoing	



Print

I	6. Put in place Level 1 VBP arrangement					
	for PCMH/APC care and one other care	TBD	N/A	N/A	N/A	
	bundle or subpopulation		,	,	,	
dditional						
PS	7. Contract 50% of care-costs through					
ransition	Level 1 VBPs, and ≥ 30% of these costs	TBD	N/A	N/A	N/A	
Value	through Level 2 VBPs or higher					N/A
ased ayment						
ystem	8. ≥90% of total MCO-PPS payments (in					
	terms of total dollars) captured in at least	TBD	N/A	N/A	N/A	
	Level 1 VBPs, and ≥ 70% of total costs					
	Major Risks to Implementation & Risk Mitigation Strategies	N/A	N/A	In Process	Pass & Ongoing	
	Mitigation Strategies					
	Major Dependencies on Organizational	N/A	N/A	In Process	Pass & Ongoing	
	Workstreams	IN/A	IN/A	III Process	Pass & Oligoling	
	Roles and Responsibilities	N/A	N/A	In Process	Pass & Ongoing	
dditional						
ability	Key Stakeholders	N/A	N/A	In Process	Pass & Ongoing	N/A



Achievement Value (AV) Scorecard DY1, Q4 January 1, 2016 - March 31, 2016 North Country Initiative - Samaritan - Domain 1 Organizational AVs

Pri	nt		North	Country Initiati	ve - Samaritan - Domain 1 Orga
	IT Expectations	N/A	N/A	In Process	Pass & Ongoing
	Progress Reporting	N/A	N/A	In Process	Pass & Ongoing

Total 1

		Section 04	- Cultural Compe	tency & Health I	iteracy		
Process Measure	AV Driving	Milestone	Required Due Date	Committed Due Date	Milestone Status	Reviewer Status	AV Awarded
		Finalize cultural competency / health literacy strategy.	12/31/2015	12/31/2015	Completed	Pass & Complete	
Cultural Competency /Health Literacy							
		2. Develop a training strategy focused on addressing the drivers of health disparities (beyond the availability of language-appropriate material).	6/30/2016	6/30/2016	Completed	Pass & Complete	1
		Major Risks to Implementation & Risk Mitigation Strategies	N/A	N/A	In Process	Pass & Ongoing	
		Major Dependencies on Organizational Workstreams	N/A	N/A	In Process	Pass & Ongoing	



Print

<i>,</i>	PIIII						
Additional Cultural Competency /Health Literacy Topic Areas		Roles and Responsibilities	N/A	N/A	In Process	Pass & Ongoing	
							N/A
		Key Stakeholders	N/A	N/A	In Process	Pass & Ongoing	N/A
	•	IT Expectations	N/A	N/A	In Process	Pass & Ongoing	
		Progress Reporting	N/A	N/A	In Process	Pass & Ongoing	
			Total				1

	Section 05 - IT Systems and Processes									
Process Measure	AV Driving	Milestone	Required Due Date	Committed Due Date	Milestone Status	Reviewer Status	AV Awarded			
	•	1. Perform current state assessment of IT capabilities across network, identifying any critical gaps, including readiness for data sharing and the implementation of interoperable IT platform(s).	N/A	3/31/2016	Completed	Pass & Complete				
		2. Develop an IT Change Management Strategy.	N/A	3/31/2016	Completed	Pass & Complete				



Print

IT Customes						
IT Systems and Processes	•	3. Develop roadmap to achieving clinical data sharing and interoperable systems across PPS network	N/A	3/31/2016	Completed	Pass & Complete
		4. Develop a specific plan for engaging attributed members in Qualifying Entities	N/A	6/30/2016	In Process	Pass & Ongoing
		5. Develop a data security and confidentiality plan.	N/A	3/31/2016	In Process	Pass & Ongoing
		Major Risks to Implementation & Risk Mitigation Strategies	N/A	N/A	In Process	Pass & Ongoing
		Major Dependencies on Organizational Workstreams	N/A	N/A	In Process	Pass & Ongoing
Additional						
IT Systems		Roles and Responsibilities	N/A	N/A	In Process	Pass & Ongoing
Processes Topic Areas						
Topic Aleas		Key Stakeholders	N/A	N/A	In Process	Pass & Ongoing



Save	& Returr	

Print				•		
	Progress Reporting	N/A	N/A	In Process	Pass & Ongoing	
		Total				ı

	Section 06 - Performance Reporting								
Process Measure	AV Driving	Milestone	Required Due Date	Committed Due Date	Milestone Status	Reviewer Status	AV Awarded		
	•	Establish reporting structure for PPS-wide performance reporting and communication.	N/A	3/31/2016	Completed	Pass & Complete	N/A		
Performanc e Reporting	•	2. Develop training program for organizations and individuals throughout the network, focused on clinical quality and performance reporting.	N/A	9/30/2016	In Process	Pass & Ongoing	N/A		
		Major Risks to Implementation & Risk Mitigation Strategies	N/A	N/A	In Process	Pass & Ongoing			
		Major Dependencies on Organizational Workstreams	N/A	N/A	In Process	Pass & Ongoing			
		Roles and Responsibilities	N/A	N/A	In Process	Pass & Ongoing			



	Print			North	Country Initiation	ve - Samaritan - Domain 1 Orga	ınizational AVs
Additional Performanc							N1/A
e Reporting Topic Areas		Key Stakeholders	N/A	N/A	In Process	Pass & Ongoing	N/A
		IT Expectations	N/A	N/A	In Process	Pass & Ongoing	
		Progress Reporting	N/A	N/A	In Process	Pass & Ongoing	
			Total				0

		Sec	tion 07 - Practitio	ner Engagement	t		
Process Measure	AV Driving	Milestone	Required Due Date	Committed Due Date	Milestone Status	Reviewer Status	AV Awarded
		1. Develop Practitioners communication and engagement plan.	N/A	12/31/2015	Completed	Pass & Complete	
Practitioner	•	Develop training / education plan targeting practioners and other					N/A
Engagement		professional groups, designed to educate them about the DSRIP program and your PPS-specific quality improvement agenda.	N/A	12/31/2015	Completed	Pass & Complete	



Save & Return Print

	Major Risks to Implementation & Risk Mitigation Strategies	N/A	N/A	In Process	Pass & Ongoing	
'						
	Major Dependencies on Organizational Workstreams	N/A	N/A	In Process	Pass & Ongoing	
'						
	Roles and Responsibilities	N/A	N/A	In Process	Pass & Ongoing	
dditional actitioner						N1 / A
ngagement opic Areas	Key Stakeholders	N/A	N/A	In Process	Pass & Ongoing	N/A
'						
	IT Expectations	N/A	N/A	In Process	Pass & Ongoing	
'						
	Progress Reporting	N/A	N/A	In Process	Pass & Ongoing	
'						
		Total				0


Section 08 - Population Health Management								
Process	AV	Milestone	Required Due	Committed Due	Milestone	Reviewer Status	AN/ Asserted	
Measure	Driving	ivillestone	Date	Date	Status	Reviewer Status	AV Awarded	
		Develop population health management roadmap.	N/A	6/30/2016	In Process	Pass & Ongoing	N/A	



Save & Return

Print

Population							IN/M
Health		2. Finalize PPS-wide bed reduction plan.	N/A	3/31/2017	In Process	Pass & Ongoing	N/A
							IV/A
		Major Risks to Implementation & Risk Mitigation Strategies	N/A	N/A	In Process	Pass & Ongoing	
		Major Dependencies on Organizational Workstreams	N/A	N/A	In Process	Pass & Ongoing	
		Roles and Responsibilities	N/A	N/A	In Process	Pass & Ongoing	
Additional Population							N/A
Health Topic Areas	•	Key Stakeholders	N/A	N/A	In Process	Pass & Ongoing	N/A
		IT Expectations	N/A	N/A	In Process	Pass & Ongoing	
		Progress Reporting	N/A	N/A	In Process	Pass & Ongoing	
			Total				0



NEW YORK STATE Of Health Medicaid Redesign Team

Save & Return

Print

			Section 09 - Clinic	al Integration			
Process Measure	AV Driving	Milestone	Required Due Date	Committed Due Date	Milestone Status	Reviewer Status	AV Awarded
		1. Perform a clinical integration 'needs assessment'.	N/A	12/31/2015	Completed	Pass & Complete	N/A
Clinical							IN/A
Integration		2. Develop a Clinical Integration strategy.	N/A	3/31/2016	Completed	Pass & Complete	N/A
							IN/A
		Major Risks to Implementation & Risk Mitigation Strategies	N/A	N/A	In Process	Pass & Ongoing	
	•	Major Dependencies on Organizational Workstreams	N/A	N/A	In Process	Pass & Ongoing	
		Roles and Responsibilities	N/A	N/A	In Process	Pass & Ongoing	
Additional Clinical							N/A
Integration Topic Areas		Key Stakeholders	N/A	N/A	In Process	Pass & Ongoing	14/7
		IT Expectations	N/A	N/A	In Process	Pass & Ongoing	



Print North Country Initiative - Samaritan - Domain 1 Organ Progress Reporting N/A N/A In Process Pass & Ongoing	Print	Save & Return			Achievement Value (AV) Scorecard DY1, Q4 January 1, 2016 - M				
		Print			North	Country Initiati	ve - Samaritan - Domain 1 Orgo		
Progress Reporting N/A N/A In Process Pass & Ongoing	Progress Reporting N/A N/A In Process Pass & Ongoing	_							
			Progress Reporting	N/A	N/A	In Process	Pass & Ongoing		



Save & Return

Print

Achievement Value (AV) Scorecard DY1, Q4 January 1, 2016 - March 31, 2016

North Country Initiative - Samaritan AV Adjustments

AV Adjustment Scoresheet									
	AVs Per	Total	Total AVs	Total AVs	Awarded	Adjusted	Net A	Vs Awarded	
Adjustment	Project	Projects	Available	Net	Percentage	Aujusteu AVs	Net	Dorcontago AV	
	Project	Selected	Available	Awarded	AV	AVS	Awarded	Percentage AV	
Organizational Adjustments (applied to all projects)	5.00	11.00	55.00	55.00	100%	0.00	55.00	100%	
Project Adjustments (applied to one project only)	Various	11.00	121.00	121.00	100%	0.00	121.00	100%	
Total			176.00	176.00	100%	0.00	176.00	100%	

Hide Reviewer Comments

Organizational

Project Adjustments

No AV Adjustments

Please note that there are no AV adjustments for North Country Initiative - Samaritan in DY1, Q4



Print

Achievement Value (AV) Scorecard DY1, Q4 January 1, 2016 - March 31, 2016 North Country Initiative - Samaritan - Project 2.a.i

	Project Snapshot
Project Domain	System Transformation Projects (Domain 2)
Project ID	2.a.i
Project Title	Create an Integrated Delivery System focused on Evidence Based Medicine and Population Health Management

Payment Snapshot							
Payment Available (DY1)	\$	1,669,244.89					
DY1 Initial Payment	\$	1,001,546.93					
DY1 Q2 Payment Earned	\$	333,848.98					
DY1 Payment Not Earned to Date	\$	(0.00)					
DY1 Funding Remaining	\$	333,848.98					
Funding Available for Distribution DY1Q4	\$	333,848.98					

			2.a.i Score	sheet					
Domain	Component	Review Status	AVs Available	Net AVs Awarded	Percentage AV	Domain Funding % (DY1)	Domain Funding % (DY1, Q4)	Payment Available (\$)	Net Payment Earned (\$)
	Domain 1 Organizational								
Domain 1	Project Implementation Speed	N/A	0.00	0.00	0%	80%	10%	166,924	166,924
	Patient Engagement Speed	N/A	0.00	0.00	0%				
	Domain 1 Subtotal			5.00	100%	80%	10%	166,924	166,924
Domain 2	Domain 2 Pay for Reporting (P4R)	Complete	14.00	14.00	100%	20%	10%	166,924	166,924
Domain 2	Domain 2 Pay for Performance (P4P)	N/A	N/A	N/A	N/A	0%	0%	-	-
Domain 2 Subtotal			14.00	14.00	100%	20%	10%	166,924	166,924
	Total	Complete	19.00	19.00	100%	100%	20%	333,849	333,849

Total Project 2.a.i AVs Awarded: 19 out of 19

Hide Reviewer Comments

	Domain 1 Project Milestones - Project 2.a.i							
AV Driving	Project Requirement and Metric/Deliverable	Required Due Date	Committed Due Date	Milestone Status	Reviewer Status	AVs Awarded		
	Module 1 - Major risks to implementation and mitigation strategies	Ongoing	N/A	In Process	Pass & Ongoing	N/A		



Save & Return

	Print			North Coun	try initiative - Samaritan -	Project 2.a.i
•						
Total						0.00
	Domain 1 Project Prescribed	Milostopos	Droject 2 a i			
AV Driving		Required Due Date	Committed Due Date	Milestone Status	Reviewer Status	AVs Awarded
•	1. All PPS providers must be included in the Integrated Delivery System. The IDS should include all medical, behavioral, post-acute, long-term care, and community-based service providers within the PPS network; additionally, the IDS structure must include payers and social service organizations, as necessary to support its strategy.	3/31/2018	3/31/2018	In Process	Pass & Ongoing	N/A
•	Utilize partnering HH and ACO population health management systems and capabilities to implement the PPS' strategy towards evolving into an IDS.	3/31/2017	3/31/2017	In Process	Pass & Ongoing	N/A
	3. Ensure patients receive appropriate health care and community support, including medical and behavioral health, post-acute care, long term care and public health services.	3/31/2017	3/31/2017	In Process	Pass & Ongoing	N/A
	cerm care and pashe nearth services.					



Print

•	4. Ensure that all PPS safety net providers are actively sharing EHR systems with local health information exchange/RHIO/SHIN-NY and sharing health information among clinical partners, including directed exchange (secure messaging), alerts and patient record look up, by the end of Demonstration Year (DY) 3.	3/31/2018	3/31/2018	In Process	Pass & Ongoing	N/A
	5. Ensure that EHR systems used by participating safety net providers meet Meaningful Use and PCMH Level 3 standards and/or APCM by the end of Demonstration Year 3.	3/31/2018	3/31/2018	In Process	Pass & Ongoing	N/A
	end of Demonstration real 3.					
	6. Perform population health management by actively using EHRs and other IT platforms, including use of targeted patient registries, for all participating safety net providers.	3/31/2018	3/31/2018	In Process	Pass & Ongoing	N/A
•	7. Achieve 2014 Level 3 PCMH primary care certification and/or meet state-determined criteria for Advanced Primary Care Models for all participating PCPs, expand access to primary care providers, and meet EHR Meaningful Use standards by the end of DY 3.	3/31/2018	3/31/2018	In Process	Pass & Ongoing	N/A
	8. Contract with Medicaid Managed Care Organizations and other payers, as appropriate, as an integrated system and establish value-based payment arrangements.	3/31/2018	3/31/2018	In Process	Pass & Ongoing	N/A
	9. Establish monthly meetings with Medicaid MCOs to discuss utilization trends, performance issues, and payment reform.	3/31/2017	3/31/2017	In Process	Pass & Ongoing	N/A
	utilization trends, performance issues, and payment reform.					



Print			North Count	try Initiative - Samaritan -	Project 2.a.i
10. Re-enforce the transition towards value-based payment reform by aligning provider compensation to patient outcomes.	3/31/2018	3/31/2018	In Process	Pass & Ongoing	N/A
11. Engage patients in the integrated delivery system through outreach and navigation activities, leveraging community health workers, peers,	3/31/2018	3/31/2018	In Process	Pass & Ongoing	N/A
and culturally competent community-based organizations, as					
Total					0.00

	Domain 2 Pay for Performance and Pay for Reporting - Project 2.a.i (all Milestones are P4R in DY1)						
AV Driving	Measure	Reviewer Status	AVs Awarded				
	Adult Access to Preventive or Ambulatory Care - 20 to 44 years	Pass & Ongoing	0.3333333				
	Adult Access to Preventive or Ambulatory Care - 45 to 64 years	Pass & Ongoing	0.3333333				
	Adult Access to Preventive or Ambulatory Care - 65 and older	Pass & Ongoing	0.3333333				
	CAHPS Measures - Care Coordination with provider up-to-date about care received from other providers	Pass & Ongoing	1				
	Children's Access to Primary Care- 12 to 24 months	Pass & Ongoing	0.25				



Save & Return Print

Children's Access to Primary Care- 25 months to 6 years	Pass & Ongoing	0.25
Children's Access to Primary Care- 7 to 11 years	Pass & Ongoing	0.25
Children's Access to Primary Care- 12 to 19 years	Pass & Ongoing	0.25
Getting Timely Appointments, Care and information (Q6, 8, 10, and 12)	Pass & Ongoing	0.5
Helpful, Courteous, and Respectful Office Staff (Q24 and 25)	Pass & Ongoing	0.5
H-CAHPS – Care Transition Metrics	Pass & Ongoing	1
Medicaid Spending on ER and Inpatient Services ±	Pass & Ongoing	1
Medicaid spending on Primary Care and community based behavioral health care	Pass & Ongoing	1



Save & Return
Print

PDI 90– Composite of all measures +/-	Pass & Ongoing	1
Percent of eligible providers with participating agreements with RHIOs, meeting Meaningful Use criteria and able to participate in bidirectional exchange	Pass & Ongoing	1
Percent of PCP meeting PCMH (NCQA) or Advance Primary Care (SHIP) standards	Pass & Ongoing	1
Percent of total Medicaid provider reimbursement received through sub-capitation or other forms of non-FFS reimbursement	Pass & Ongoing	NA
Potentially Avoidable Emergency Room Visits	Pass & Ongoing	1
Potentially Avoidable Readmissions	Pass & Ongoing	1
PQI 90 – Composite of all measures +/-	Pass & Ongoing	1
Primary Care - Length of Relationship - Q3	Pass & Ongoing	0.5



Save & Return

Print

Primary Care - Usual Source of Care - Q2	Pass & Ongoing	0.5
Total		14.00



Delivery System Reform Incentive Payment (DSRIP) Program

Achievement Value (AV) Scorecard DY1, Q4 January 1, 2016 - March 31, 2016 North Country Initiative - Samaritan - Project 2.a.ii

Department Medicaid Redesign Team

Save & Return

Print

Project Snapshot					
Project Domain	System Transformation Projects (Domain 2)				
Project ID	2.a.ii				
Project Title	Increase Certification of Primary Care Practitioners with PCMH Certification and/or Advanced Primary Care Models (as developed under the New York State Health Innovation Plan (SHIP))				

Payment Snapshot					
Payment Available (DY1)	\$	1,133,596.60			
DY1 Initial Payment	\$	680,157.96			
DY1 Q2 Payment Earned	\$	226,719.32			
DY1 Payment Not Earned to Date	\$	(0.00)			
DY1 Funding Remaining	\$	226,719.32			
Funding Available for Distribution DY1Q4	\$	226,719.32			

	2.a.ii Scoresheet													
Domain	Component	Review Status	AVs Available	Net AVs Awarded	Percentage AV	Domain Funding % (DY1)	Domain Funding % (DY1, Q4)	Payment Available (\$)	Net Payment Earned (\$)					
	Domain 1 Organizational	Complete	5.00	5.00	100%	80%								
Domain 1	Project Implementation Speed	N/A	0.00	0.00	0%		10%	113,360	113,360					
	Patient Engagement Speed	Complete	1.00	1.00	100%									
	Domain 1 Subtotal		6.00	6.00	100%	80%	10%	113,360	113,360					
Domain 2	Domain 2 Pay for Reporting (P4R)	Complete	14.00	14.00	100%	20%	10%	113,360	113,360					
Domain 2	Domain 2 Pay for Performance (P4P	N/A	N/A	N/A	N/A	0%	0%	-	-					
	Domain 2 Subtotal			14.00	100%	20%	10%	113,360	113,360					
	Total	Complete	20.00	20.00	100%	100%	20%	226,719	226,719					

Total Project 2.a.ii AVs Awarded: 20 out of 20

Hide Reviewer Comments

Domain 1 Project Milestones - Project 2.a.ii								
AV Debring	Project Requirement and Metric/Deliverable	Required	Committed	Milestone	Reviewer Status	AVs Awarded		
AV Dri ving	Project Requirement and Metric/Deliverable	Due Date	Due Date	Status	neviewei Status	Avs Awarueu		



Save & Return

Print			North Count	ry initiative - Samaritan - I	Project 2.a.ii	
Module 1 - Major risks to implementation and mitigation strategies	Ongoing	N/A	In Process	Pass & Ongoing	N/A	
Module 3 - Patient Engagement Speed	Ongoing	N/A	In Process	Pass & Ongoing	1	
Total						

	Domain 1 Project Prescribed	Milestones - I	Project 2.a.ii			
AV Driving	Project Requirement and Metric/Deliverable	Required Due Date	Committed Due Date	Milestone Status	Reviewer Status	AVs Awarded
	 Ensure that all participating PCPs in the PPS meet NCQA 2014 Level 3 PCMH accreditation and/or meet state-determined criteria for Advanced Primary Care Models by the end of DSRIP Year 3. 	3/31/2018	3/31/2018	In Process	Pass & Ongoing	N/A
	2. Identify a physician champion with knowledge of PCMH/APCM implementation for each primary care practice included in the project.	3/31/2017	3/31/2017	In Process	Pass & Ongoing	N/A
	3. Identify care coordinators at each primary care site who are responsible for care connectivity, internally, as well as connectivity to care managers at other primary care practices.	3/31/2017	3/31/2017	In Process	Pass & Ongoing	N/A



Print

•	4. Ensure all PPS safety net providers are actively sharing EHR systems with local health information exchange/RHIO/SHIN-NY and sharing health information among clinical partners, including direct exchange (secure messaging), alerts and patient record look up by the end of Demonstration Year (DY) 3.	3/31/2018	3/31/2018	In Process	Pass & Ongoing	N/A
•	5. Ensure that EHR systems used by participating safety net providers meet Meaningful Use and PCMH Level 3 standards and/or APCM by the end of Demonstration Year 3.	3/31/2018	3/31/2018	In Process	Pass & Ongoing	N/A
	6. Perform population health management by actively using EHRs and other IT platforms, including use of targeted patient registries, for all participating safety net providers.	3/31/2018	3/31/2018	In Process	Pass & Ongoing	N/A
	7. Ensure that all staff are trained on PCMH or Advanced Primary Care models, including evidence-based preventive and chronic disease management.	3/31/2018	3/31/2018	In Process	Pass & Ongoing	N/A
	8. Implement preventive care screening protocols including behavioral health screenings (PHQ-2 or 9 for those screening positive, SBIRT) for all patients to identify unmet needs. A process is developed for assuring referral to appropriate care in a timely manner.	3/31/2017	3/31/2017	In Process	Pass & Ongoing	N/A
	9. Implement open access scheduling in all primary care practices.	3/31/2018	3/31/2018	In Process	Pass & Ongoing	N/A



Save & Return

Achievement Value (AV) Scorecard DY1, Q4 January 1, 2016 - March 31, 2016 North Country Initiative - Samaritan - Project 2.a.ii

Print


Total	0.00

	Domain 2 Pay for Performance and Pay for Reporting - Project 2.a.ii (all Milestones are P4R	in DY1)	
AV Driving	Measure	Reviewer Status	AVs Awarded
	Adult Access to Preventive or Ambulatory Care - 20 to 44 years	Pass & Ongoing	0.3333333
	Adult Access to Preventive or Ambulatory Care - 45 to 64 years	Pass & Ongoing	0.3333333
	Adult Access to Preventive or Ambulatory Care - 65 and older	Pass & Ongoing	0.3333333
	CAHPS Measures - Care Coordination with provider up-to-date about care received from other providers	Pass & Ongoing	1
	Children's Access to Primary Care- 12 to 19 years	Pass & Ongoing	0.25
	Children's Access to Primary Care- 12 to 24 months	Pass & Ongoing	0.25



Save & Return Print

Children's Access to Primary Care- 25 months to 6 years	Pass & Ongoing	0.25
Children's Access to Primary Care- 7 to 11 years	Pass & Ongoing	0.25
Getting Timely Appointments, Care and information (Q6, 8, 10, and 12)	Pass & Ongoing	0.5
Helpful, Courteous, and Respectful Office Staff (Q24 and 25)	Pass & Ongoing	0.5
H-CAHPS – Care Transition Metrics	Pass & Ongoing	1
Medicaid Spending on ER and Inpatient Services ±	Pass & Ongoing	1
Medicaid spending on Primary Care and community based behavioral health care	Pass & Ongoing	1
PDI 90— Composite of all measures +/-	Pass & Ongoing	1



Print

Achievement Value (AV) Scorecard DY1, Q4 January 1, 2016 - March 31, 2016 North Country Initiative - Samaritan - Project 2.a.ii

0.5

Percent of eligible providers with participating agreements with RHIOs, meeting Meaningful Use criteria and Pass & Ongoing 1 able to participate in bidirectional exchange Percent of PCP meeting PCMH (NCQA) or Advance Primary Care (SHIP) standards Pass & Ongoing 1 Percent of total Medicaid provider reimbursement received through sub-capitation or other forms of non-FFS Pass & Ongoing NA reimbursement Pass & Ongoing Potentially Avoidable Emergency Room Visits 1 Potentially Avoidable Readmissions Pass & Ongoing 1 PQI 90 – Composite of all measures +/-Pass & Ongoing 1 Primary Care - Length of Relationship - Q3 Pass & Ongoing



Save & Return

Achievement Value (AV) Scorecard DY1, Q4 January 1, 2016 - March 31, 2016 North Country Initiative - Samaritan - Project 2.a.ii

Print

•	Primary Care - Usual Source of Care - Q2	Pass & Ongoing	0.5
	Total		14.00



Print

Achievement Value (AV) Scorecard DY1, Q4 January 1, 2016 - March 31, 2016

North Country Initiative - Samaritan - Project 2.a.iv

	Project Snapshot								
Project Domain	System Transformation Projects (Domain 2)								
Project ID	Project ID 2.a.iv								
Project Title	Create a medical village using existing hospital infrastructure								

Payment Snapshot						
Payment Available (DY1)	\$	1,722,654.10				
DY1 Initial Payment	\$	1,033,592.46				
DY1 Q2 Payment Earned	\$	344,530.82				
DY1 Payment Not Earned to Date	\$	0.00				
DY1 Funding Remaining	\$	344,530.82				
Funding Available for Distribution DY1Q4	\$	344,530.82				

	2.a.iv Scoresheet								
Domain	Component	Review Status	AVs Available	Net AVs Awarded	Percentage AV	Domain Funding % (DY1)	Domain Funding % (DY1, Q4)	Payment Available (\$)	Net Payment Earned (\$)
	Domain 1 Organizational	Complete	5.00	5.00	100%	80%	10%	172,265	172,265
Domain 1	Project Implementation Speed	N/A	0.00	0.00	0%				
	Patient Engagement Speed	Complete	0.00	0.00	0%				
	Domain 1 Subtotal		5.00	5.00	100%	80%	10%	172,265	172,265
Domain 2	Domain 2 Pay for Reporting (P4R)	Complete	14.00	14.00	100%	20%	10%	172,265	172,265
Domain 2	Domain 2 Pay for Performance (P4P	N/A	N/A	N/A	N/A	0%	0%	-	-
	Domain 2 Subtotal		14.00	14.00	100%	20%	10%	172,265	172,265
	Total	Complete	19.00	19.00	100%	100%	20%	344,531	344,531

Total Project 2.a.iv AVs Awarded: 19 out of 19

Hide Reviewer Comments

	Domain 1 Project Milestones - Project 2.a.iv								
AV	Driving	Project Requirement and Metric/Deliverable	Required Due Date	Committed Due Date	Milestone Status	Reviewer Status	AVs Awarded		
		Module 1 - Major risks to implementation and mitigation strategies	Ongoing	N/A	In Process	Pass & Ongoing	N/A		



Save & Return

Print			North Counti	ry Initiative - Samaritan - I	Project 2.a.iv
Module 3 - Patient Engagement Speed	Ongoing	N/A	Not Started	Pass & Ongoing	N/A
Total					0.00

	Domain 1 Project Prescribed Milestones - Project 2.a.iv						
AV Driving	Project Requirement and Metric/Deliverable	Required Due Date	Committed Due Date	Milestone Status	Reviewer Status	AVs Awarded	
	1. Convert outdated or unneeded hospital capacity into an outpatient services center, stand-alone emergency department/urgent care center or other healthcare-related purpose.	3/31/2018	3/31/2018	In Process	Pass & Ongoing	N/A	
	Provide a detailed timeline documenting the specifics of bed						
	reduction and rationale. Specified bed reduction proposed in the project must include active or "staffed" beds.	3/31/2017	3/31/2017	In Process	Pass & Ongoing	N/A	
	3. Ensure that all participating PCPs meet NCQA 2014 Level 3 PCMH accreditation and/or meet state-determined criteria for Advanced Primary Care Models by the end of DSRIP Year 3.	3/31/2018	3/31/2018	In Process	Pass & Ongoing	N/A	



Print

•	4. Ensure that all safety net providers participating in Medical Villages are actively sharing EHR systems with local health information exchange/RHIO/SHIN-NY and sharing health information among clinical partners, including direct exchange (secure messaging), alerts and patient record look up.	3/31/2018	3/31/2018	In Process	Pass & Ongoing	N/A
	5. Use EHRs and other technical platforms to track all patients engaged in the project.	3/31/2017	3/31/2017	In Process	Pass & Ongoing	N/A
	6. Ensure that EHR systems used in Medical Villages meet Meaningful	3/31/2018	3/31/2018	In Process	Pass & Ongoing	N/A
•	Use Stage 2	37337333	3,23,2323			.,,
•	7. Ensure that services which migrate to a different setting or location (clinic, hospitals, etc.) are supported by the comprehensive community needs assessment.	3/31/2017	3/31/2017	In Process	Pass & Ongoing	N/A
						0.00
	Total					0.00

	Domain 2 Pay for Performance and Pay for Reporting - Project 2.a.iv (all Milestones are P4R in DY1)								
AV Driving	Measure	Reviewer Status	AVs Awarded						
	Adult Access to Preventive or Ambulatory Care - 20 to 44 years	Pass & Ongoing	0.3333333						
	Adult Access to Preventive or Ambulatory Care - 45 to 64 years	Pass & Ongoing	0.3333333						



Save & Return

Print

Adult Access to Preventive or Ambulatory Care - 65 and older	Pass & Ongoing	0.3333333
CAHPS Measures - Care Coordination with provider up-to-date about care received from other providers	Pass & Ongoing	1
Children's Access to Primary Care- 12 to 19 years	Pass & Ongoing	0.25
Children's Access to Primary Care- 12 to 24 months	Pass & Ongoing	0.25
Children's Access to Primary Care- 25 months to 6 years	Pass & Ongoing	0.25
Children's Access to Primary Care- 7 to 11 years	Pass & Ongoing	0.25
Getting Timely Appointments, Care and information (Q6, 8, 10, and 12)	Pass & Ongoing	0.5



Save & Return

Print

Helpful, Courteous, and Respectful Office Staff (Q24 and 25)	Pass & Ongoing	0.5
H-CAHPS – Care Transition Metrics	Pass & Ongoing	1
Medicaid Spending on ER and Inpatient Services ±	Pass & Ongoing	1
Medicaid spending on Primary Care and community based behavioral health care	Pass & Ongoing	1
PDI 90– Composite of all measures +/-	Pass & Ongoing	1
Percent of eligible providers with participating agreements with RHIOs, meeting Meaningful Use criteria and able to participate in bidirectional exchange	Pass & Ongoing	1
Percent of PCP meeting PCMH (NCQA) or Advance Primary Care (SHIP) standards	Pass & Ongoing	1
Percent of total Medicaid provider reimbursement received through sub-capitation or other forms of non-FFS reimbursement	Pass & Ongoing	NA
	H-CAHPS – Care Transition Metrics Medicaid Spending on ER and Inpatient Services ± Medicaid spending on Primary Care and community based behavioral health care PDI 90– Composite of all measures +/- Percent of eligible providers with participating agreements with RHIOs, meeting Meaningful Use criteria and able to participate in bidirectional exchange Percent of PCP meeting PCMH (NCQA) or Advance Primary Care (SHIP) standards	H-CAHPS – Care Transition Metrics Pass & Ongoing Medicaid Spending on ER and Inpatient Services ± Pass & Ongoing Medicaid spending on Primary Care and community based behavioral health care Pass & Ongoing PDI 90– Composite of all measures +/- Pass & Ongoing Percent of eligible providers with participating agreements with RHIOs, meeting Meaningful Use criteria and able to participate in bidirectional exchange Percent of PCP meeting PCMH (NCQA) or Advance Primary Care (SHIP) standards Pass & Ongoing Percent of total Medicaid provider reimbursement received through sub-capitation or other forms of non-FFS Pass & Ongoing



Save & Return

Print

Potentially Avoidable Emergency Room Visits	Pass & Ongoing	1
Potentially Avoidable Readmissions	Pass & Ongoing	1
PQI 90 – Composite of all measures +/-	Pass & Ongoing	1
Primary Care - Length of Relationship - Q3	Pass & Ongoing	0.5
Primary Care - Usual Source of Care - Q2	Pass & Ongoing	0.5
Total		14.00



Print

Achievement Value (AV) Scorecard DY1, Q4 January 1, 2016 - March 31, 2016

North Country Initiative - Samaritan - Project 2.b.iv

	Project Snapshot					
Project Domain	System Transformation Projects (Domain 2)					
Project ID 2.b.iv						
Project Title	Care transitions intervention patients with a care transition plan developed prior to discharge.					

Payment Snapshot					
Payment Available (DY1)	\$	1,265,197.52			
DY1 Initial Payment	\$	759,118.51			
DY1 Q2 Payment Earned	\$	253,039.50			
DY1 Payment Not Earned to Date	\$	(0.00)			
DY1 Funding Remaining	\$	253,039.50			
Funding Available for Distribution DY1Q4	\$	253,039.50			

			2.b.iv Score	esheet																
Domain	Component	Review Status	AVs Available	Net AVs Awarded	Percentage AV	Domain Funding % (DY1)	Domain Funding % DY1, Q4)	Payment Available (\$)	Net Payment Earned (\$)											
	Domain 1 Organizational	Complete	5.00	5.00	100%	80%														
Domain 1	Project Implementation Speed	N/A	0.00	0.00	0%		80% 10%	126,520	126,520											
	Patient Engagement Speed	Complete	1.00	1.00	100%															
	Domain 1 Subtotal		6.00	6.00	100%	80%	10%	126,520	126,520											
Domain 2	Domain 2 Pay for Reporting (P4R)	Complete	14.00	14.00	100%	20%	10%	126,520	126,520											
Domain 2	Domain 2 Pay for Performance (P4P	N/A	N/A	N/A	N/A	0%	0%	-	-											
	Domain 2 Subtotal		14.00	14.00	100%	20%	10%	126,520	126,520											
	Total	Complete	20.00	20.00	100%	100%	20%	253,040	253,040											

Total Project 2.b.iv AVs Awarded: 20 out of 20

Hide Reviewer Comments

Domain 1 Project Milestones - Project 2.b.iv							
AV Driving	Driving Project Requirement and Metric/Deliverable		Committed Due Date	Milestone Status	Reviewer Status	AVs Awarded	
	Module 1 - Major risks to implementation and mitigation strategies	Ongoing	N/A	In Process	Pass & Ongoing	N/A	



Save & Return

Print			North Counti	ry Initiative - Samaritan - P	roject 2.b.iv
Module 3 - Patient Engagement Speed	Ongoing	N/A	In Process	Pass & Ongoing	1
Total					1.00

	Domain 1 Project Prescribed Milestones - Project 2.b.iv					
AV Driving	Project Requirement and Metric/Deliverable	Required Due Date	Committed Due Date	Milestone Status	Reviewer Status	AVs Awarded
	 Develop standardized protocols for a Care Transitions Intervention Model with all participating hospitals, partnering with a home care service or other appropriate community agency. 	3/31/2017	3/31/2017	In Process	Pass & Ongoing	N/A
	2. Engage with the Medicaid Managed Care Organizations and Health Homes to develop transition of care protocols that will ensure appropriate post-discharge protocols are followed.	3/31/2018	3/31/2018	In Process	Pass & Ongoing	N/A
	3. Ensure required social services participate in the project.	3/31/2018	3/31/2018	In Process	Pass & Ongoing	N/A



Print

	4. Transition of care protocols will include early notification of planned discharges and the ability of the transition care manager to visit the patient in the hospital to develop the transition of care services.	3/31/2017	3/31/2017	In Process	Pass & Ongoing	N/A
	5. Protocols will include care record transitions with timely updates provided to the members' providers, particularly primary care provider.	3/31/2017	3/31/2017	In Process	Pass & Ongoing	N/A
	6. Ensure that a 30-day transition of care period is established.	3/31/2017	3/31/2017	In Process	Pass & Ongoing	N/A
	7. Use EHRs and other technical platforms to track all patients engaged in the project.	3/31/2017	3/31/2017	In Process	Pass & Ongoing	N/A
Total 0.0						

	Domain 2 Pay for Performance and Pay for Reporting - Project 2.b.iv (all Milestones are P4R in DY1)								
AV Driving	Measure	Reviewer Status	AVs Awarded						
	Adult Access to Preventive or Ambulatory Care - 20 to 44 years	Pass & Ongoing	0.3333333						
	Adult Access to Preventive or Ambulatory Care - 45 to 64 years	Pass & Ongoing	0.3333333						



Save & Return
Print

Adult Access to Preventive or Ambulatory Care - 65 and older	Pass & Ongoing	0.3333333
CAHPS Measures - Care Coordination with provider up-to-date about care received from other providers	Pass & Ongoing	1
Children's Access to Primary Care- 12 to 19 years	Pass & Ongoing	0.25
Children's Access to Primary Care- 12 to 24 months	Pass & Ongoing	0.25
Children's Access to Primary Care- 25 months to 6 years	Pass & Ongoing	0.25
Children's Access to Primary Care- 7 to 11 years	Pass & Ongoing	0.25
Getting Timely Appointments, Care and information (Q6, 8, 10, and 12)	Pass & Ongoing	0.5
Helpful, Courteous, and Respectful Office Staff (Q24 and 25)	Pass & Ongoing	0.5



Save & Return
Print

H-CAHPS – Care Transition Metrics	Pass & Ongoing	1
Medicaid Spending on ER and Inpatient Services ±	Pass & Ongoing	1
Medicaid spending on Primary Care and community based behavioral health care	Pass & Ongoing	1
PDI 90– Composite of all measures +/-	Pass & Ongoing	1
Percent of eligible providers with participating agreements with RHIOs, meeting Meaningful Use criteria and able to participate in bidirectional exchange	Pass & Ongoing	1
Percent of PCP meeting PCMH (NCQA) or Advance Primary Care (SHIP) standards	Pass & Ongoing	1
Percent of total Medicaid provider reimbursement received through sub-capitation or other forms of non-FFS reimbursement	Pass & Ongoing	NA



Save & Return

Print		
Potentially Avoidable Emergency Room Visits	Pass & Ongoing	1
Potentially Avoidable Readmissions	Pass & Ongoing	1
PQI 90 – Composite of all measures +/-	Pass & Ongoing	1
Primary Care - Length of Relationship - Q3	Pass & Ongoing	0.5
Primary Care - Usual Source of Care - Q2	Pass & Ongoing	0.5
Total		14.00



Print

Achievement Value (AV) Scorecard DY1, Q4 January 1, 2016 - March 31, 2016 North Country Initiative - Samaritan - Project 2.d.i

Project Snapshot						
Project Domain	System Transformation Projects (Domain 2)					
Project ID	2.d.i					
Project Title	Implementation of Patient Activation Activities to Engage, Educate and Integrate the uninsured and low/non-utilizing Medicaid populations into Community Based Care					

Payment Snapshot					
Payment Available (DY1)	\$	1,096,153.01			
DY1 Initial Payment	\$	657,691.81			
DY1 Q2 Payment Earned	\$	219,230.60			
DY1 Payment Not Earned to Date	\$	(0.00)			
DY1 Funding Remaining	\$	219,230.60			
Funding Available for Distribution DY1Q4	\$	219,230.60			

2.d.i Scoresheet											
Domain	Component	Review Status	AVs Available	Net AVs Awarded	Percentage AV	Domain Funding % (DY1)	Domain Funding % (DY1, Q4)	Payment Available (\$)	Net Payment Earned (\$)		
	Domain 1 Organizational	Complete	5.00	5.00	100%						
Domain 1	Project Implementation Speed	N/A	0.00	0.00	0%	80%	80%	80% 109	10%	109,615	109,615
	Patient Engagement Speed	Complete	1.00	1.00	100%						
	Domain 1 Subtotal		6.00	6.00	100%	80%	10%	109,615	109,615		
Domain 2	Domain 2 Pay for Reporting (P4R)	Complete	2.00	2.00	100%	20%	10%	109,615	109,615		
Domain 2	Domain 2 Pay for Performance (P4P	N/A	N/A	N/A	N/A	0%	0%	-	-		
Domain 2 Subtotal		2.00	2.00	100%	20%	10%	109,615	109,615			
	Total	Complete	8.00	8.00	100%	100%	20%	219,231	219,231		

Total Project 2.d.i AVs Awarded: 8 out of 8

Hide Reviewer Comments

	Domain 1 Project Milestones - Project 2.d.i							
,	V Driving Project Requirement and Metric/Deliverable		Required Due Date	Committed Due Date	Milestone Status	Reviewer Status	AVs Awarded	
		Module 1 - Major risks to implementation and mitigation strategies	Ongoing	N/A	In Process	Pass & Ongoing	N/A	



Save & Return

Print Print Projection						
Module 3 - Patient Engagement Speed	Ongoing	N/A	In Process	Pass & Ongoing	1	
Total					1.00	

	Domain 1 Project Prescribed	Milestones - I	Project 2.d.i			
AV Driving	Project Requirement and Metric/Deliverable	Required Due Date	Committed Due Date	Milestone Status	Reviewer Status	AVs Awarded
•	1. Contract or partner with community-based organizations (CBOs) to engage target populations using PAM® and other patient activation techniques. The PPS must provide oversight and ensure that engagement is sufficient and appropriate.	3/31/2018	3/31/2018	In Process	Pass & Ongoing	N/A
	Establish a PPS-wide training team, comprised of members with	3/31/2017	3/31/2017	In Process	Pass & Ongoing	N/A
	training in PAM® and expertise in patient activation and engagement.	2,32,231	2,32,232,		00	
•	3. Identify UI, NU, and LU "hot spot" areas (e.g., emergency rooms). Contract or partner with CBOs to perform outreach within the identified "hot spot" areas.	3/31/2017	3/31/2017	In Process	Pass & Ongoing	N/A




NEW YORK STATE of Health Medicaid Redesign Team

Save & Return

Print

	<u> </u>					
	4. Survey the targeted population about healthcare needs in the PPS' region.	3/31/2017	3/31/2017	In Process	Pass & Ongoing	N/A
	5. Train providers located within "hot spots" on patient activation techniques, such as shared decision-making, measurements of health	3/31/2018	3/31/2018	In Process	Pass & Ongoing	N/A
	literacy, and cultural competency.					
	6. Obtain list of PCPs assigned to NU and LU enrollees from MCOs. Along with the member's MCO and assigned PCP, reconnect beneficiaries to his/her designated PCP (see outcome measurements in	3/31/2017	3/31/2017	In Process	Pass & Ongoing	N/A
•	7. Baseline each beneficiary cohort (per method developed by state) to appropriately identify cohorts using PAM® during the first year of the project and again, at set intervals. Baselines, as well as intervals towards improvement, must be set for each cohort at the beginning of each performance period.	3/31/2018	3/31/2018	In Process	Pass & Ongoing	N/A
	8. Include beneficiaries in development team to promote preventive care.	3/31/2017	3/31/2017	In Process	Pass & Ongoing	N/A
			•			
	9. Measure PAM® components	3/31/2018	3/31/2018	In Process	Pass & Ongoing	N/A
	10. Increase the volume of non-emergent (primary, behavioral, dental) care provided to UI, NU, and LU persons.	3/31/2018	3/31/2018	In Process	Pass & Ongoing	N/A





Print

•	11. Contract or partner with CBOs to develop a group of community navigators who are trained in connectivity to healthcare coverage, community healthcare resources (including for primary and preventive services) and patient education.	3/31/2018	3/31/2018	In Process	Pass & Ongoing	N/A
	12. Develop a process for Medicaid recipients and project participants to report complaints and receive customer service.	3/31/2017	3/31/2017	In Process	Pass & Ongoing	N/A
	13. Train community navigators in patient activation and education, including how to appropriately assist project beneficiaries using the PAM®.	3/31/2017	3/31/2017	In Process	Pass & Ongoing	N/A
•	14. Ensure direct hand-offs to navigators who are prominently placed at "hot spots," partnered CBOs, emergency departments, or community events, so as to facilitate education regarding health insurance coverage, age-appropriate primary and preventive healthcare services	3/31/2018	3/31/2018	In Process	Pass & Ongoing	N/A
	15. Inform and educate navigators about insurance options and healthcare resources available to UI, NU, and LU populations.	3/31/2018	3/31/2018	In Process	Pass & Ongoing	N/A
	16. Ensure appropriate and timely access for navigators when attempting to establish primary and preventive services for a	3/31/2018	3/31/2018	In Process	Pass & Ongoing	N/A



Save & Return Print


17. Perform population health management by actively using EHRs and other IT platforms, including use of targeted patient registries, to track all patients engaged in the project.	3/31/2017	3/31/2017	In Process	Pass & Ongoing	N/A
Total					0.00

	Domain 2 Pay for Performance and Pay for Reporting - Project 2.d.i (all Milestones are P4R in DY1)							
AV Driving	Measure	Reviewer Status	AVs Awarded					
	C&G CAHPS by PPS for uninsured- Getting timely appointments, care, and information	Pass & Ongoing	NA					
	C&G CAHPS by PPS for uninsured- Patients' rating of the provider (or doctor)	Pass & Ongoing	NA					
	C&G CAHPS by PPS for uninsured- How well providers (or doctors) communicate with patients	Pass & Ongoing	NA					
	C&G CAHPS by PPS for uninsured- Helpful, courteous, and respectful office staff	Pass & Ongoing	NA					
	ED use by uninsured	Pass & Ongoing	1					



Save & Return

Print		
PAM Level	Pass & Ongoing	NA
Use of primary and preventive care services Percent of attributed Medicaid members with no claims history for primary care and preventive services in measurement year compared to same in baseline year	Pass & Ongoing	1
Total		2.00



NEW YORK STATE of Health Medicaid Redesign Team

Save & Return

Print

Achievement Value (AV) Scorecard DY1, Q4 January 1, 2016 - March 31, 2016 North Country Initiative - Samaritan - Project 3.a.i

Project Snapshot						
Project Domain	Clinical Improvement Projects (Domain 3)					
Project ID	3.a.i					
Project Title	Integration of primary care and behavioral health services					

Payment Snapshot	
Payment Available (DY1)	\$ 1,125,780.60
DY1 Initial Payment	\$ 675,468.36
DY1 Q2 Payment Earned	\$ 225,156.12
DY1 Payment Not Earned to Date	\$ 0.00
DY1 Funding Remaining	\$ 225,156.12
Funding Available for Distribution DY1Q4	\$ 225,156.12

	3.a.i Scoresheet									
Domain	Domain Component		AVs Available	Net AVs Awarded	Percentage AV	Domain Funding % (DY1)	Domain Funding % (DY1, Q4)	Payment Available (\$)	Net Payment Earned (\$)	
	Domain 1 Organizational	Complete	5.00	5.00	100%		80% 10%	112,578	112,578	
Domain 1	Project Implementation Speed	N/A	0.00	0.00	0%	80%				
	Patient Engagement Speed	Complete	1.00	1.00	100%					
	Domain 1 Subtotal		6.00	6.00	100%	80%	10%	112,578	112,578	
Domain 3	Domain 3 Pay for Reporting (P4R)	Complete	10.00	10.00	100%	20%	10%	112,578	112,578	
Domain 5	Domain 3 Pay for Performance	N/A	N/A	N/A	N/A	0%	0%	-	-	
	Domain 3 Subtotal			10.00	100%	20%	10%	112,578	112,578	
Total Complete			16.00	16.00	100%	100%	20%	225,156	225,156	

Hide Reviewer Comments

Total Project 3.a.i AVs Awarded: 16 out of 16

	Domain 1 Project Milestones - Project 3.a.i							
AV Driving	Project Requirement and Metric/Deliverable	Required Due Date	Committed Due Date	Milestone Status	Reviewer Status	AVs Awarded		
	Module 1 - Major risks to implementation and mitigation strategies	Ongoing	N/A	In Process	Pass & Ongoing	N/A		



Save & Return			Achievemen	t Value (AV) S		l, Q4 January 1, 2016 - Ma	
	Print				North Coun	try Initiative - Samaritan -	Project 3.a
_							
	Module 3 - Patient Engager	nent Speed	Ongoing	N/A	In Process	Pass & Ongoing	1
					I		
		Total					1

	Domain 1 Project Prescribed Milestones - Project 3.a.i Models 1, 2 and 3									
	✓ 3.a.i Model 1 ✓ 3.a.i Model 2 ✓ 3.a.i Model 3									
Model	AV Driving	Project Requirement and Metric/Deliverable	Reviewer Status	AVs Awarded						
	•	Co-locate behavioral health services at primary care practice sites. All participating primary care practices must meet 2014 NCQA level 3 PCMH or Advance Primary Care Model standards by DY 3.	3/31/2018	3/31/2018	In Process	Pass & Ongoing	N/A			
		Develop collaborative evidence-based standards of care including medication management and care engagement process.	3/31/2017	3/31/2017	In Process	Pass & Ongoing	N/A			
3.a.i Model 1										



	Print				North Coun	try Initiative - Samaritan -	Project 3.a.i
	•	3. Conduct preventive care screenings, including behavioral health screenings (PHQ-2 or 9 for those screening positive, SBIRT) implemented for all patients to identify unmet needs.	3/31/2018	3/31/2018	In Process	Pass & Ongoing	N/A
		Use EHRs or other technical platforms to track all patients	. (2. (2.2.2	- / /		2 20 :	
		engaged in this project.	3/31/2017	3/31/2017	In Process	Pass & Ongoing	N/A
		5. Co-locate primary care services at behavioral health sites.	3/31/2018	3/31/2018	In Process	Pass & Ongoing	N/A
		Develop collaborative evidence-based standards of care including medication management and care engagement	3/31/2017	3/31/2017	In Process	Pass & Ongoing	N/A
		process.					
3.a.i Model 2		7. Conduct preventive care screenings, including behavioral health screenings (PHQ-2 or 9 for those screening positive, SBIRT) implemented for all patients to identify unmet needs.	3/31/2018	3/31/2018	In Process	Pass & Ongoing	N/A
		8. Use EHRs or other technical platforms to track all patients engaged in this project.	3/31/2017	3/31/2017	In Process	Pass & Ongoing	N/A
		9. Implement IMPACT Model at Primary Care Sites.	3/31/2018	3/31/2018	In Process	Pass & Ongoing	N/A

Save & Return

Print

/	Print						
	•	10. Utilize IMPACT Model collaborative care standards, including developing coordinated evidence-based care standards and policies and procedures for care engagement.	3/31/2017	3/31/2017	In Process	Pass & Ongoing	N/A
		11. Employ a trained Depression Care Manager meeting requirements of the IMPACT model.	3/31/2017	3/31/2017	In Process	Pass & Ongoing	N/A
3.a.i Model 3		12. Designate a Psychiatrist meeting requirements of the IMPACT Model.	3/31/2017	3/31/2017	In Process	Pass & Ongoing	N/A
		13. Measure outcomes as required in the IMPACT Model.	3/31/2018	3/31/2018	In Process	Pass & Ongoing	N/A
		14. Provide "stepped care" as required by the IMPACT Model.	3/31/2018	3/31/2018	In Process	Pass & Ongoing	N/A
		15. Use EHRs or other technical platforms to track all patients engaged in this project.	3/31/2017	3/31/2017	In Process	Pass & Ongoing	N/A
		Total					0



Save & Return

Achievement Value (AV) Scorecard DY1, Q4 January 1, 2016 - March 31, 2016 North Country Initiative - Samaritan - Project 3.a.i

Print

AV Driving	Meas ure	Reviewer Status	AVs Awarded
	Adherence to Antipsychotic Medications for People with Schizophrenia	Pass & Ongoing	1
	Antidepressant Medication Management - Effective Acute Phase Treatment	Pass & Ongoing	0.5
	Antidepressant Medication Management - Effective Continuation Phase Treatment	Pass & Ongoing	0.5
	Cardiovascular Monitoring for People with Cardiovascular Disease and Schizophrenia	Pass & Ongoing	1
	Diabetes Monitoring for People with Diabetes and Schizophrenia	Pass & Ongoing	1
	Diabetes Screening for People with Schizophrenia or Bipolar Disease who are Using Antipsychotic Medication	Pass & Ongoing	1
	Follow-up after hospitalization for Mental Illness - within 30 days	Pass & Ongoing	0.5



Screening for Clinical Depression and follow-up

New York State Department of Health Delivery System Reform Incentive Payment (DSRIP) Program

Pass & Ongoing

1

10


Save & Return

Print

Achievement Value (AV) Scorecard DY1, Q4 January 1, 2016 - March 31, 2016 North Country Initiative - Samaritan - Project 3.a.i

Follow-up after hospitalization for Mental Illness - within 7 days Pass & Ongoing 0.5 Follow-up care for Children Prescribed ADHD Medications - Continuation Phase Pass & Ongoing 0.5 Pass & Ongoing Follow-up care for Children Prescribed ADHD Medications - Initiation Phase 0.5 Pass & Ongoing Engagement of Alcohol and Other Drug Dependence Treatment (initiation and 2 visits within 44 days) 0.5 Initiation of Alcohol and Other Drug Dependence Treatment (1 visit within 14 days) Pass & Ongoing 0.5 Potentially Preventable Emergency Department Visits (for persons with BH diagnosis) ± Pass & Ongoing 1

Total



NEW YORK STATE of Health Medicaid Redesign Team

Save & Return

Print

Achievement Value (AV) Scorecard DY1, Q4 January 1, 2016 - March 31, 2016 North Country Initiative - Samaritan - Project 3.b.i

	Project Snapshot						
Project Domain Clinical Improvement Projects (Domain 3)							
Project ID 3.b.i							
Project Title	Evidence-based strategies for disease management in high risk/affected populations. (adult only)						

Payment Snapshot						
Payment Available (DY1)	\$	830,149.11				
DY1 Initial Payment	\$	498,089.46				
DY1 Q2 Payment Earned	\$	166,029.82				
DY1 Payment Not Earned to Date	\$	0.00				
DY1 Funding Remaining	\$	166,029.82				
Funding Available for Distribution DY1Q4	\$	166,029.82				

			3.b.i Score	sheet										
Domain	Component	Review Status	AVs Available	Net AVs Awarded	Percentage AV	Domain Funding % (DY1)	Domain Funding % (DY1, Q4)	Payment Available (\$)	Net Payment Earned (\$)					
	Domain 1 Organizational	Complete	5.00	5.00	100%	80%								00.045
Domain 1	Project Implementation Speed	N/A	0.00	0.00	0%		10%	83,015	83,015					
	Patient Engagement Speed	Complete	1.00	1.00	100%									
	Domain 1 Subtotal		6.00	6.00	100%	80%	10%	83,015	83,015					
Domain 3	Domain 3 Pay for Reporting (P4R)	Complete	7.00	7.00	100%	20%	10%	83,015	83,015					
Domain 5	Domain 3 Pay for Performance (P4P	N/A	N/A	N/A	N/A	0%	0%	-	-					
	Domain 2 Subtotal			7.00	100%	20%	10%	83,015	83,015					
	Total	Complete	13.00	13.00	100%	100%	20%	166,030	166,030					

Total Project 3.b.i AVs Awarded: 13 out of 13

Hide Reviewer Comments


	Domain 1 Project Milestones - Project 3.b.i								
AV Driving	Project Requirement and Metric/Deliverable	Required Due Date	Committed Due Date	Milestone Status	Reviewer Status	AVs Awarded			
	Module 1 - Major risks to implementation and mitigation strategies	Ongoing	N/A	In Process	Pass & Ongoing	N/A			



Save & Return

Print			North Coun	try Initiative - Samaritan -	Project 3.b.i
Module 3 - Patient Engagement Speed	Ongoing	N/A	In Process	Pass & Ongoing	1
Total					1.00

	Domain 1 Project Prescribed	Milestones - I	Project 3.b.i			
AV Driving	Project Requirement and Metric/Deliverable	Required Due Date	Committed Due Date	Milestone Status	Reviewer Status	AVs Awarded
	Implement program to improve management of cardiovascular disease using evidence-based strategies in the ambulatory and community care setting.	3/31/2018	3/31/2018	In Process	Pass & Ongoing	N/A
•	2. Ensure that all PPS safety net providers are actively connected to EHR systems with local health information exchange/RHIO/SHIN-NY and share health information among clinical partners, including direct exchange (secure messaging), alerts and patient record look up, by the	3/31/2018	3/31/2018	In Process	Pass & Ongoing	N/A
	3. Ensure that EHR systems used by participating safety net providers meet Meaningful Use and PCMH Level 3 standards and/or APCM by the end of Demonstration Year 3.	3/31/2018	3/31/2018	In Process	Pass & Ongoing	N/A





Print

4. Use EHRs or other technical platforms to track all patients engaged in	2/24/2017	2/24/2017	In Dunana	Dass & Ongoing	N1 / A
this project.	3/31/2017	3/31/2017	In Process	Pass & Ongoing	N/A
5. Use the EHR to prompt providers to complete the 5 A's of tobacco	3/31/2017	3/31/2017	In Process	Pass & Ongoing	N/A
control (Ask, Assess, Advise, Assist, and Arrange).					
6. Adopt and follow standardized treatment protocols for hypertension	l	l			
and elevated cholesterol.	3/31/2017	3/31/2017	In Process	Pass & Ongoing	N/A
7. Develop care coordination teams including use of nursing staff, pharmacists, dieticians and community health workers to address					
lifestyle changes, medication adherence, health literacy issues, and	3/31/2017	3/31/2017	In Process	Pass & Ongoing	N/A
patient self-efficacy and confidence in self-management.					
8. Provide opportunities for follow-up blood pressure checks without a copayment or advanced appointment.	3/31/2018	3/31/2018	In Process	Pass & Ongoing	N/A
город — Серентин — Сер Серентин — Серентин	ı	ı			
9. Ensure that all staff involved in measuring and recording blood	3/31/2017	3/31/2017	In Process	Pass & Ongoing	N/A
pressure are using correct measurement techniques and equipment.	3/31/2017	3/31/201/	1111100033	. 455 6. 611,6511.6	.,,,,
10. Identify patients who have repeated elevated blood pressure	0/04/00:5	2/24/20:5			
readings in the medical record but do not have a diagnosis of hypertension and schedule them for a hypertension visit.	3/31/2018	3/31/2018	In Process	Pass & Ongoing	N/A
Type cension and senedule them for a type tension visit.					



Save & Return

Print

Print					
11. 'Prescribe once-daily regimens or fixed-dose combination pills when appropriate.	3/31/2017	3/31/2017	In Process	Pass & Ongoing	N/A
12. Document patient driven self-management goals in the medical record and review with patients at each visit.	3/31/2018	3/31/2018	In Process	Pass & Ongoing	N/A
13. Follow up with referrals to community based programs to document participation and behavioral and health status changes.	3/31/2018	3/31/2018	In Process	Pass & Ongoing	N/A
14. Develop and implement protocols for home blood pressure monitoring with follow up support.	3/31/2017	3/31/2017	In Process	Pass & Ongoing	N/A
15. Generate lists of patients with hypertension who have not had a recent visit and schedule a follow up visit.	3/31/2017	3/31/2017	In Process	Pass & Ongoing	N/A
16. Facilitate referrals to NYS Smoker's Quitline.	3/31/2017	3/31/2017	In Process	Pass & Ongoing	N/A
17. Perform additional actions including "hot spotting" strategies in high risk neighborhoods, linkages to Health Homes for the highest risk	3/31/2018	3/31/2018	In Process	Pass & Ongoing	N/A
18. Adopt strategies from the Million Hearts Campaign.	3/31/2017	3/31/2017	In Process	Pass & Ongoing	N/A



riiit					
19. Form agreements with the Medicaid Managed Care organizations serving the affected population to coordinate services under this	3/31/2018	3/31/2018	In Process	Pass & Ongoing	N/A
20. Engage a majority (at least 80%) of primary care providers in this project.	3/31/2017	3/31/2017	In Process	Pass & Ongoing	N/A
Total					0.00

	Domain 3 Pay for Performance and Pay for Reporting - Project 3.b.i (all Milestones are P4R in DY1)							
AV Driving	Measure	Reviewer Status	AVs Awarded					
	Aspirin Use	Pass & Ongoing	0.5					
	Discussion of Risks and Benefits of Aspirin Use	Pass & Ongoing	0.5					
	Controlling High Blood Pressure	Pass & Ongoing	1					
	Flu Shots for Adults Ages 18 – 64	Pass & Ongoing	1					



Save & Return

Print North Coun	try Initiative - Samaritan -	Project 3.b.i
Health Literacy (QHL13, 14, and 16)	Pass & Ongoing	1
Medical Assistance with Smoking and Tobacco Use Cessation - Advised to Quit	Pass & Ongoing	0.3333333
Medical Assistance with Smoking and Tobacco Use Cessation - Discussed Cessation Medication	Pass & Ongoing	0.3333333
Medical Assistance with Smoking and Tobacco Use Cessation - Discussed Cessation Strategies	Pass & Ongoing	0.3333333
Prevention Quality Indicator # 13 (Angina without procedure) ±	Pass & Ongoing	1
Prevention Quality Indicator # 7 (HTN) ±	Pass & Ongoing	1
Total		7.00



Print

Achievement Value (AV) Scorecard DY1, Q4 January 1, 2016 - March 31, 2016

North Country Initiative - Samaritan - Project 3.c.i

Project Snapshot				
Project Domain	Clinical Improvement Projects (Domain 3)			
Project ID	3.c.i			
Project Title	Evidence-based strategies for disease management in high risk/affected populations. (adult only)			

Payment Snapshot				
Payment Available (DY1)	\$	836,422.06		
DY1 Initial Payment	\$	501,853.23		
DY1 Q2 Payment Earned		167284.4116		
DY1 Payment Not Earned to Date	\$	(0.00)		
DY1 Funding Remaining	\$	167,284.41		
Funding Available for Distribution DY1Q4	\$	167,284.41		

	3.c.i Scoresheet								
Domain	Component	Review Status	AVs Available	Net AVs Awarded	Percentage AV	Domain Funding % (DY1)	Domain Funding % (DY1, Q4)	Payment Available (\$)	Net Payment Earned (\$)
	Domain 1 Organizational	Complete	5.00	5.00	100%		80% 10%	83,642	83,642
Domain 1	Project Implementation Speed	N/A	0.00	0.00	0%	80%			
	Patient Engagement Speed	Complete	1.00	1.00	100%				
	Domain 1 Subtotal		6.00	6.00	100%	80%	10%	83,642	83,642
Domain 3	Domain 3 Pay for Reporting (P4R)	Complete	6.00	6.00	100%	20%	10%	83,642	83,642
Domain 3	Domain 3 Pay for Performance (P4P	N/A	N/A	N/A	N/A	0%	0%	-	-
	Domain 2 Subtotal			6.00	100%	20%	10%	83,642	83,642
	Total	Complete	12.00	12.00	100%	100%	20%	167,284	167,284

Total Project 3.c.i AVs Awarded: 12 out of 12

Hide Reviewer Comments


I	Domain 1 Project Milestones - Project 3.c.i						
	AV Driving Project Requirement and Metric/Deliverable		Required Due Date	Committed Due Date	Milestone Status	Reviewer Status	AVs Awarded
		Module 1 - Major risks to implementation and mitigation strategies	Ongoing	N/A	In Process	Pass & Ongoing	N/A



Save & Return

Print			North Coun	try initiative - Samaritan -	Project 3.c.i
Module 3 - Patient Engagement Speed	Ongoing	N/A	In Process	Pass & Ongoing	1
Total					1.00

	Domain 1 Project Prescribed Milestones - Project 3.c.i						
AV Driving	Project Requirement and Metric/Deliverable	Committed Due Date	Milestone Status	Reviewer Status	AVs Awarded		
	1. Implement evidence-based best practices for disease management, specific to diabetes, in community and ambulatory care settings.	3/31/2018	In Process	Pass & Ongoing	N/A		
	2. Engage at least 80% of primary care providers within the PPS in the implementation of disease management evidence-based best practices.	3/31/2017	In Process	Pass & Ongoing	N/A		
	3. Develop care coordination teams (including diabetes educators, nursing staff, behavioral health providers, pharmacy, community health workers, and Health Home care managers) to	3/31/2017	In Process	Pass & Ongoing	NI/A		
	improve health literacy, patient self-efficacy, and patient self-management.	3/31/2017	in Process	rass & Oligoling	N/A		
	4. Develop "hot spotting" strategies, in concert with Health Homes, to implement programs such as the Stanford Model for chronic diseases in high risk neighborhoods.	3/31/2017	In Process	Pass & Ongoing	N/A		





Print

5. Ensure coordination with the Medicaid Managed Care organizations serving the target population.	3/31/2018	In Process	Pass & Ongoing	N/A
6. Use EHRs or other technical platforms to track all patients engaged in this project.	3/31/2017	In Process	Pass & Ongoing	N/A
7. Meet Meaningful Use and PCMH Level 3 standards and/or APCM by the end of Demonstration Year 3 for EHR systems used by participating safety net providers.	3/31/2018	In Process	Pass & Ongoing	N/A
Total				0.00


	Domain 3 Pay for Performance and Pay for Reporting - Project 3.c.i (all Milestones are P4R in DY1)					
AV Driving	Measure	Reviewer Status	AVs Awarded			
	Comprehensive Diabetes Care: Hemoglobin A1c (HbA1c) Poor Control (>9.0%) ±	Pass & Ongoing	1			
•	Comprehensive Diabetes screening – All Four Tests (HbA1c, lipid profile, dilated eye exam, nephropathy monitor)	Pass & Ongoing	1			
•	Flu Shots for Adults Ages 18 – 64	Pass & Ongoing	1			



Save & Return

Print

Health Literacy (QHL13, 14, and 16)	Pass & Ongoing	1
Medical Assistance with Smoking and Tobacco Use Cessation - Advised to Quit	Pass & Ongoing	0.3333333
Medical Assistance with Smoking and Tobacco Use Cessation - Discussed Cessation Medication	Pass & Ongoing	0.3333333
Medical Assistance with Smoking and Tobacco Use Cessation - Discussed Cessation Strategies	Pass & Ongoing	0.3333333
Prevention Quality Indicator # 1 (DM Short term complication) ±	Pass & Ongoing	1
Total		6.00



NEW YORK STATE of Health Medicaid Redesign Team

Save & Return

Print

Achievement Value (AV) Scorecard DY1, Q4 January 1, 2016 - March 31, 2016 North Country Initiative - Samaritan - Project 3.c.ii

	Project Snapshot					
Project Domain Clinical Improvement Projects (Domain 3)						
Project ID 3.c.ii						
Project Title	Implementation of evidence-based strategies in the community to address chronic disease-primary and secondary prevention strategies (adult only).					

Payment Snapshot				
Payment Available (DY1)	\$	829,426.05		
DY1 Initial Payment	\$	497,655.63		
DY1 Q2 Payment Earned	\$	165,885.21		
DY1 Payment Not Earned to Date	\$	(0.00)		
DY1 Funding Remaining	\$	165,885.21		
Funding Available for Distribution DY1Q4	\$	165,885.21		

Domain	Component	Review Status	AVs Available	Net AVs Awarded	Percentage AV	Domain Funding % (DY1)	Domain Funding % (DY1, Q4)	Payment Available (\$)	Net Payment Earned (\$)	
	Domain 1 Organizational	Complete	5.00	5.00	100%	80%				
Domain 1	Project Implementation Speed	N/A	0.00	0.00	0%		10%	82,943	82,943	
	Patient Engagement Speed	Complete	1.00	1.00	100%					
	Domain 1 Subtotal		6.00	6.00	100%	80%	10%	82,943	82,943	
Domain 3	Domain 3 Pay for Reporting (P4R)	Complete	6.00	6.00	100%	20%	10%	82,943	82,943	
Domain 5	Domain 3 Pay for Performance (P4P	N/A	N/A	N/A	N/A	0%	0%	-	-	
	Domain 2 Subtotal Total Complete		6.00	6.00	100%	20%	10%	82,943	82,943	
			12.00	12.00	100%	100%	20%	165,885	165,885	

Total Project 3.c.ii AVs Awarded: 12 out of 12

Hide Reviewer Comments

I		Domain 1 Project Milestones - Project 3.c.ii							
	AV Driving	Project Requirement and Metric/Deliverable		Committed Due Date	Milestone Status	Reviewer Status	AVs Awarded		
		Module 1 - Major risks to implementation and mitigation strategies	Ongoing	N/A	In Process	Pass & Ongoing	N/A		



Save & Return

Print North Country Initiative - Samaritan - Project						
Module 3 - Patient Engagement Speed	Ongoing	N/A	In Process	Pass & Ongoing	1	
Total					1.00	

Domain 1 Project Prescribed Milestones - Project 3.c.ii						
AV Driving	Project Requirement and Metric/Deliverable	Required Due Date	Committed Due Date	Milestone Status	Reviewer Status	AVs Awarded
	1. Implement Center for Disease Control (CDC)-recognized National Diabetes Prevention Programs (NDPP) and/or create partnerships with community sites to refer patients to CDC-recognized programs.	3/31/2018	3/31/2018	In Process	Pass & Ongoing	N/A
	Use EHRs or other technical platforms to track all patients engaged in					
	this project.	3/31/2017	3/31/2017	In Process	Pass & Ongoing	N/A
	3. Identify high-risk patients (including those at risk for onset of diabetes or with pre-diabetes) and establish referral process to institutional or community NDPP delivery sites.	3/31/2017	3/31/2017	In Process	Pass & Ongoing	N/A
	4. Ensure collaboration with PCPs and program sites to monitor progress and provide ongoing recommendations.	3/31/2018	3/31/2018	In Process	Pass & Ongoing	N/A




Print			North Count	ry Initiative - Samaritan - I	Project 3.c.ii
5. Establish lifestyle modification programs including diet, tobacco use, and exercise and medication compliance.	3/31/2017	3/31/2017	In Process	Pass & Ongoing	N/A
6. Ensure coordination with Medicaid Managed Care organizations and Health Homes for eligible/involved patients. providers.	3/31/2018	3/31/2018	In Process	Pass & Ongoing	N/A
Total					0.00

	Domain 3 Pay for Performance and Pay for Reporting - Project 3.c.ii (all Milestones are P4R in DY1)							
AV Driving	Measure	Reviewer Status	AVs Awarded					
	Comprehensive Diabetes Care: Hemoglobin A1c (HbA1c) Poor Control (>9.0%) ±	Pass & Ongoing	1					
•	Comprehensive Diabetes screening – All Four Tests (HbA1c, lipid profile, dilated eye exam, nephropathy monitor)	Pass & Ongoing	1					
•	Flu Shots for Adults Ages 18 – 64	Pass & Ongoing	1					
	Health Literacy (QHL13, 14, and 16)	Pass & Ongoing	1					



Save & Return

Print North Coun	try Initiative - Samaritan -	Project 3.c.ii
Medical Assistance with Smoking and Tobacco Use Cessation - Advised to Quit	Pass & Ongoing	0.3333333
Medical Assistance with Smoking and Tobacco Use Cessation - Discussed Cessation Medication	Pass & Ongoing	0.3333333
Medical Assistance with Smoking and Tobacco Use Cessation - Discussed Cessation Strategies	Pass & Ongoing	0.3333333
Prevention Quality Indicator # 1 (DM Short term complication) ±	Pass & Ongoing	1
Total		6.00



NEW YORK STATE of Health Medicaid Redesign Team

Save & Return

Print

Achievement Value (AV) Scorecard DY1, Q4 January 1, 2016 - March 31, 2016

North Country Initiative - Samaritan - Project 4.a.iii

	Project Snapshot						
Project Domain	Domain 4: Population-wide Projects: New York's						
Project ID	4.a.iii						
Project Title	Strengthen Mental Health and Substance Abuse Infrastructure Across Systems						

Payment Snapshot	
Payment Available (DY1)	\$ 638,020.04
DY1 Initial Payment	\$ 382,812.02
DY1 Q2 Payment Earned	\$ 127,604.01
DY1 Payment Not Earned to Date	\$ (0.00)
DY1 Funding Remaining	\$ 127,604.01
Funding Available for Distribution DY1Q4	\$ 127,604.01

Domain	Component	Review Status	AVs Available	Net AVs Awarded	Percentage AV	Domain Funding % (DY1)	Domain Funding % (DY1, Q4)	Payment Available (\$)	Net Payment Earned (\$)	
	Domain 1 Organizational	Complete	5.00	5.00	100%	80%				
Domain 1	Project Implementation Speed	N/A	0.00	0.00	0%		10%	63,802	63,802	
	Patient Engagement Speed	N/A	0.00	0.00	0%					
	Domain 1 Subtotal		5.00	5.00	100%	80%	10%	63,802	63,802	
Domain 4	Domain 4 Pay for Reporting (P4R)	Complete	11.00	11.00	100%	20%	10%	63,802	63,802	
Domain 4	Domain 4 Pay for Performance (P4P	N/A	N/A	N/A	N/A	0%	0%	-	-	
Domain 4 Subtotal Total Complete			11.00	11.00	100%	20%	10%	63,802	63,802	
			16.00	16.00	100%	100%	20%	127,604	127,604	

Total Project 4.a.iii AVs Awarded: 16 out of 16

Hide Reviewer Comments

	Domain 4 Pay for Performance and Pay for Reporting - Project 4.a.iii (all Milestones are P4R in DY1)						
,	AV Driving	Measure	Measure Reviewer Status AVs				
		Age-adjusted preventable hospitalizations rate per 10,000 - Aged 18+ years – Ratio of Hispanics to White non- Hispanics	Pass & Ongoing	1			



Save & Return
Print


Age-adjusted suicide death rate per 100,000	Pass & Ongoing	1
Percentage of adults with health insurance - Aged 18- 64 years	Pass & Ongoing	1
Percentage of premature death (before age 65 years)	Pass & Ongoing	1
Percentage of premature death (before age 65 years) – Ratio of Black non-Hispanics to White non-Hispanics	Pass & Ongoing	1
Percentage of premature death (before age 65 years) – Ratio of Hispanics to White non-Hispanics	Pass & Ongoing	1
Age-adjusted percentage of adult binge drinking during the past month	Pass & Ongoing	1
Age-adjusted percentage of adults who have a regular health care provider - Aged 18+ years	Pass & Ongoing	1



Save & Return

Print

	Age-adjusted percentage of adults with poor mental health for 14 or more days in the last month	Pass & Ongoing	1	
	Age-adjusted preventable hospitalizations rate per 10,000 - Aged 18+ years	Pass & Ongoing	1	
	Age-adjusted preventable hospitalizations rate per 10,000 - Aged 18+ years – Ratio of Black non-Hispanics to White non-Hispanics	Pass & Ongoing	1	
Total				



NEW YORK STATE Of Health Medicaid Redesign Team

Save & Return

Print

Achievement Value (AV) Scorecard DY1, Q4 January 1, 2016 - March 31, 2016 North Country Initiative - Samaritan - Project 4.b.ii

Project Snapshot					
Project Domain	Domain 4: Population-wide Projects: New York's				
Project ID	4.b.ii				
Project Title	Increase Access to High Quality Chronic Disease Preventive Care and Management in Both Clinical and Community Settings				

Payment Snapshot				
Payment Available (DY1)	\$	542,317.03		
DY1 Initial Payment	\$	325,390.22		
DY1 Q2 Payment Earned	\$	108,463.41		
DY1 Payment Not Earned to Date	\$	0.00		
DY1 Funding Remaining	\$	108,463.41		
Funding Available for Distribution DY1Q4	\$	108,463.41		

	4.b.ii Scoresheet											
Domain	Component	Review Status	AVs Available	Net AVs Awarded	Percentage AV	Domain Funding % (DY1)	Domain Funding % (DY1, Q4)	Payment Available (\$)	Net Payment Earned (\$)			
	Domain 1 Organizational	Complete	5.00	5.00	100%	80%						
Domain 1	Project Implementation Speed	N/A	0.00	0.00	0%		10%	54,232	54,232			
	Patient Engagement Speed	N/A	0.00	0.00	0%							
	Domain 1 Subtotal			5.00	100%	80%	10%	54,232	54,232			
Domain 4	Domain 4 Pay for Reporting (P4R)	Complete	16.00	16.00	100%	20%	10%	54,232	54,232			
Domain 4	Domain 4 Pay for Performance (P4P	N/A	N/A	N/A	N/A	0%	0%	-	-			
	Domain 4 Subtotal			16.00	100%	20%	10%	54,232	54,232			
Total Complete		21.00	21.00	100%	100%	20%	108,463	108,463				

Total Project 4.b.ii AVs Awarded: 21 out of 21

Hide Reviewer Comments

	Domain 4 Pay for Performance and Pay for Reporting - Project 4.b.ii (all Milestones are P4R in DY1)						
AV Driving	Measure	Reviewer Status	AVs Awarded				
	Age-adjusted preventable hospitalizations rate per 10,000 - Aged 18+ years – Ratio of Hispanics to White non-Hispanics	Pass & Ongoing	1				



Save & Return

Print North Country Initiative - Samaritan - Proje				
Asthma emergency department visit rate per 10,000	Pass & Ongoing	1		
Asthma emergency department visit rate per 10,000 - Aged 0-4 years	Pass & Ongoing	1		
Percentage of adults who are obese	Pass & Ongoing	1		
Percentage of adults who receive a colorectal cancer screening based on the most recent guidelines - Aged 50-75 years	Pass & Ongoing	1		
Percentage of adults with health insurance - Aged 18- 64 years	Pass & Ongoing	1		
Percentage of children and adolescents who are obese	Pass & Ongoing	1		
Percentage of premature death (before age 65 years)	Pass & Ongoing	1		



Save & Return

White non-Hispanics

Print

Print		
Percentage of premature death (before age 65 years) – Ratio of Black non-Hispanics to White non-Hispanics	Pass & Ongoing	1
Percentage of premature death (before age 65 years) – Ratio of Hispanics to White non-Hispanics	Pass & Ongoing	1
Age-adjusted heart attack hospitalization rate per 10,000	Pass & Ongoing	1
Rate of hospitalizations for short-term complications of diabetes per 10,000 – Aged 18+ years	Pass & Ongoing	1
Rate of hospitalizations for short-term complications of diabetes per 10,000 - Aged 6- 17 years	Pass & Ongoing	1
Age-adjusted percentage of adults who have a regular health care provider - Aged 18+ years	Pass & Ongoing	1
Age-adjusted preventable hospitalizations rate per 10,000 - Aged 18+ years	Pass & Ongoing	1
Age-adjusted preventable hospitalizations rate per 10,000 - Aged 18+ years – Ratio of Black non-Hispanics to White non-Hispanics	Pass & Ongoing	1



Save & Return

Achievement Value (AV) Scorecard DY1, Q4 January 1, 2016 - March 31, 2016 North Country Initiative - Samaritan - Project 4.b.ii

Print

Total 16.00