

#### Achievement Value (AV) Scorecard North Country Initiative - Samaritan

	General Instructions							
Step	Description/Link	Image						
1. Enable Content	Click "Enable Content" at the top of the screen to enable macros.	SECURITY WARNING Macros have been disabled.     Enable Content						
2. Review AV Scorecard Overview	The AV scorecard Overview is a summary of the report	Click to Access AV Scorecard Overview						

	Functionality	
Step	Description/Link	Image
1. Print	All tabs include a print button in the upper left hand corner. The AV Scorecard Overview tab also includes a "Print All" button which will print all relevany reports.	Print All
Access Detailed Project Reports and return to AV Scorecard Overview	The AV Scorecard Overview tab is the landing page from which detailed project reports can be viewed. From the AV Scorecard Overview" click the relevant project button to access the project tab. From the project tab click "Save and Return" to access the AV Scorecard Overview	Project Link (click on the purple link below to access each below/dust project report)  Domain I: Organizational [All Projects]  AV Adjustments (column f)  2.31  2.41  2.41  2.41  2.41  2.44  2.44
3. Show or Hide reviewer comments	Each project tab includes a Show/Hide Reviewer Comments button on the left hand side of the screen. Click "Show Reviewer Comments" to show comments and "Hide Reviewer Comments" to hide comments.	Hide Reviewer Comments



**Print Summary** 

Print All

Achievement Value (AV) Scorecard North Country Initiative - Samaritan

	PPS Information					
Quarter	DY3, Q2 July 1, 2017 - September 30, 2017 (Payment Quarter)					
PPS	North Country Initiative - Samaritan					
PPS Number	45					

4	Achievement Value (AV) Scorecard Summary										
Project Link (click on the purple link below to access		AV [	Data		Payme	ent Data					
each individual project report)	AVs Available	AVs Awarded	AV Adjustment	Net AVs Awarded	DY3, Q2 Payment Available	DY3, Q2 Payment Earned					
Domain I Organizational (All Projects)	5.00	5.00	0.00	5.00		nds are embedded oject's payment					
2.a.i	20.00	20.00	0.00	20.00	\$ 726,851	\$ 726,851					
2.a.ii	21.00	21.00	0.00	21.00	\$ 493,610	\$ 493,610					
2.a.iv	21.00	21.00	0.00	21.00	\$ 750,107	\$ 750,107					
2.b.iv	22.00	22.00	0.00	22.00	\$ 550,914	\$ 550,914					
2.d.i	10.00	10.00	0.00	10.00	\$ 477,305	\$ 477,305					
3.a.i	15.00	11.00	0.00	11.00	\$ 980,413	\$ 700,295					
3.b.i	14.00	14.00	0.00	14.00	\$ 722,955	\$ 722,955					
3.c.i	12.00	12.00	0.00	12.00	\$ 728,418	\$ 728,418					
3.c.ii	12.00	12.00	0.00	12.00	\$ 722,325	\$ 722,325					



Print Summary Print All						(AV) Scorecard ive - Samaritan
4.a.iii	16.00	16.00	0.00	16.00	\$ 555,635	\$ 555,635
4.b.ii	22.00	22.00	0.00	22.00	\$ 472,290	\$ 472,290
AV Adjustments (Column F)						
Total	185.00	181.00	0.00	181.00	\$ 7,180,823	\$ 6,900,705





Print

Achievement Value (AV) Scorecard DY3, Q2 July 1, 2017 - September 30, 2017 (Payment North Country Initiative - Samaritan - Domain 1 Organizational AVs

Do	main I Organizati	onal Scoresheet				
Domain I Organizational	Review Status	AVs Available	AVs Awarded	Adjustments	Net AVs	AV
Workforce Strategy	Complete	1.00	1.00	0.00	1.00	100%
Section 01 - Budget	Complete	1.00	1.00	0.00	1.00	100%
Section 02 - Governance	Complete	1.00	1.00	0.00	1.00	100%
Section 03 - Financial Sustainability	Complete	1.00	1.00	0.00	1.00	100%
Section 04 - Cultural Competency & Health Literacy	Complete	1.00	1.00	0.00	1.00	100%
Section 05 - IT Systems and Processes	Complete	N/A	N/A	N/A	N/A	N/A
Section 06 - Performance Reporting	Complete	N/A	N/A	N/A	N/A	N/A
Section 07 - Practitioner Engagement	Complete	N/A	N/A	N/A	N/A	N/A
Section 08 - Population Health Management	Complete	N/A	N/A	N/A	N/A	N/A
Section 09 - Clinical Integration	Complete	N/A	N/A	N/A	N/A	N/A
Section 10 - General Project Reporting	Complete	N/A	N/A	N/A	N/A	N/A
Total	Complete	5.00	5.00	0.00	5.00	100%

Net Organizational AVs Awarded: 5 out of 5

#### **Hide Reviewer Comments**

			Workforce S	Strategy			
Process Measure	AV Driving	Milestone	Required Due Date	Committed Due Date	Milestone Status	Reviewer Status	AV Awaı
Workforce Strategy Budget Updates		Workforce Strategy Spending (Baseline)	Ongoing	N/A	Completed	Pass & Complete	



Print

Jpdates non AV- analysis, covering impacts on both		Prin					
with DSRIP program's goals)  2. Create a workforce transition roadmap for achieving defined target workforce  3. Perform detailed gap analysis between current state assessment of workforce and projected future state  4. Produce a compensation and benefit analysis, covering impacts on both							
dditional Vorkforce trategy udget updates non AV-riving)  for achieving defined target workforce  3. Perform detailed gap analysis between current state assessment of workforce and projected future state  4. Produce a compensation and benefit analysis, covering impacts on both		•		N/A	N/A	In Process	Pass & Ongoing
current state assessment of workforce and projected future state  current state assessment of workforce and projected future state  description AV-  riving Available Available Average and projected future state  current state assessment of workforce N/A N/A In Process Pass & Ongoing Available Average		•		N/A	N/A	In Process	Pass & Ongoing
Budget  Updates A. Produce a compensation and benefit analysis, covering impacts on both	Vorkforce	•	current state assessment of workforce	N/A	N/A	In Process	Pass & Ongoing
	Budget Updates (non AV-driving)		·	6/30/2016	N/A	Completed	Pass & Complete
			5. Develop training strategy	6/30/2016	N/A	Completed	Pass & Complete
5. Develop training strategy 6/30/2016 N/A Completed Pass & Complete			Major Risks to Implementation & Risk Mitigation Strategies	N/A	N/A	In Process	Pass & Ongoing



	PIIII						
		Major Dependencies on Organizational Workstreams	N/A	N/A	In Process	Pass & Ongoing	
A daliki a a al		Roles and Responsibilities	N/A	N/A	In Process	Pass & Ongoing	
Additional Workforce Strategy Topic Areas			ı	I			N/A
		Key Stakeholders	N/A	N/A	In Process	Pass & Ongoing	
		IT Expectations	N/A	N/A	In Process	Pass & Ongoing	
			ı	I			
		Progress Reporting	N/A	N/A	In Process	Pass & Ongoing	
			Total				1

			Section 01	Budget			
Process Measure	AV Driving	Milestone	Required Due Date	Committed Due Date	Milestone Status	Reviewer Status	AV Awarded
		Module 1.1 - PPS Budget Report (Baseline)	Ongoing	N/A	Completed	Pass & Complete	



	Print			North	Country Initiati	ve - Samaritan - Domain 1 Orgo
		Module 1.2 - PPS Budget Report (Quarte	rly Ongoing	N/A	In Process	Pass & Ongoing
Quarterly Project						
Reports, Project Budget and Flow of		Module 1.3 - PPS Flow of Funds (Baseline	e) Ongoing	N/A	Completed	Pass & Complete
Funds		Module 1.4 - PPS Flow of Funds (Quarter	rly) Ongoing	N/A	In Process	Pass & Ongoing
		Quarterly Progress Reports	N/A	N/A	In Process	Pass & Ongoing
			Total			

			Section 02 G	overnance			
Process Measure	AV Driving	Milestone	Required Due Date	Committed Due Date	Milestone Status	Reviewer Status	AV Awarded
		1. Finalize governance structure and subcommittee structure	9/30/2015	N/A	Completed	Pass & Complete	
		2. Establish a clinical governance					
Governance		structure, including clinical quality	12/31/2015	N/A	Completed	Pass & Complete	
Structure		committees for each DSRIP project					



3. Finalize bylaws and policies or Committee Guidelines where applicable  4. Establish governance structure reporting and monitoring processes  4. Establish governance structure reporting and monitoring processes  5. Finalize community engagement plan, including communications with the public and non-provider organizations (e.g. schools, churches, homeless services,  6. Finalize partnership agreements or contracts with CBOs  7. Finalize agency coordination plan aimed at engaging appropriate public sector agencies at state and local levels (e.g. local departments of health and	Updates						
Pass & Complete reporting and monitoring processes  12/31/2015 N/A Completed  Pass & Complete				9/30/2015	N/A	Completed	Pass & Complete
reporting and monitoring processes  Jodate  5. Finalize community engagement plan, including communications with the public and non-provider organizations (e.g. schools, churches, homeless services,  6. Finalize partnership agreements or contracts with CBOs  7. Finalize agency coordination plan aimed at engaging appropriate public sector agencies at state and local levels (e.g. local departments of health and)  6/30/2016  N/A  Completed  Pass & Complete							
5. Finalize community engagement plan, including communications with the public and non-provider organizations (e.g. schools, churches, homeless services,  6. Finalize partnership agreements or contracts with CBOs  7. Finalize agency coordination plan aimed at engaging appropriate public sector agencies at state and local levels (e.g. local departments of health and				12/31/2015	N/A	Completed	Pass & Complete
including communications with the public and non-provider organizations (e.g. schools, churches, homeless services,  6. Finalize partnership agreements or contracts with CBOs  7. Finalize agency coordination plan aimed at engaging appropriate public sector agencies at state and local levels (e.g. local departments of health and form)  6/30/2016  N/A  Completed  Pass & Complete							
Additional Governance Milestones non AV-driving)  7. Finalize agency coordination plan aimed at engaging appropriate public sector agencies at state and local levels (e.g. local departments of health and significant plan aimed at engaging appropriate public sector agencies at state and local levels (e.g. local departments of health and significant plan aimed at engaging appropriate public sector agencies at state and local levels (e.g. local departments of health and significant plan aimed at engaging appropriate public sector agencies at state and local levels (e.g. local departments of health and significant plan aimed at engaging appropriate public sector agencies at state and local levels (e.g. local departments of health and significant plan aimed at engaging appropriate public sector agencies at state and local levels (e.g. local departments of health and significant plan aimed at engaging appropriate public sector agencies at state and local levels (e.g. local departments of health and significant plan aimed at engaging appropriate public sector agencies at state and local levels (e.g. local departments of health and significant plan aimed at engaging appropriate public sector agencies at state and local levels (e.g. local departments of health and significant plan aimed at engaging appropriate public sector agencies at state and local levels (e.g. local departments of health and significant plan aimed at engaging appropriate plan aimed at engaging approp		•	including communications with the public and non-provider organizations (e.g.	12/31/2015	N/A	Completed	Pass & Complete
Additional Governance Milestones Inon AV-driving)  7. Finalize agency coordination plan aimed at engaging appropriate public sector agencies at state and local levels (e.g. local departments of health and formula in the state of the state and local levels (e.g. local departments of health and formula in the state of the state and local levels (e.g. local departments of health and formula in the state of t							
7. Finalize agency coordination plan aimed at engaging appropriate public sector agencies at state and local levels (e.g. local departments of health and				3/31/2016	N/A	Completed	Pass & Complete
7. Finalize agency coordination plan aimed at engaging appropriate public sector agencies at state and local levels (e.g. local departments of health and	A dditional						
	Governance Milestones (non AV-	•	aimed at engaging appropriate public sector agencies at state and local levels	6/30/2016	N/A	Completed	Pass & Complete
O. Finaliza would are a promovinisation and	uriving)						
engagement plan  3/31/2016  N/A  Completed  Pass & Complete			8. Finalize workforce communication and engagement plan	3/31/2016	N/A	Completed	Pass & Complete



Print

	9. Inclusion of CBOs in PPS Implementation	6/30/2016	N/A	Completed	Pass & Complete	
	Major Risks to Implementation & Risk Mitigation Strategies	N/A	N/A	In Process	Pass & Ongoing	
	Major Dependencies on Organizational Workstreams	N/A	N/A	In Process	Pass & Ongoing	
	Roles and Responsibilities	N/A	N/A	In Process	Pass & Ongoing	
Additional Governance -						N/A
Topic Areas	Key Stakeholders	N/A	N/A	In Process	Pass & Ongoing	NA
	IT Expectations	N/A	N/A	In Process	Pass & Ongoing	
	Progress Reporting	N/A	N/A	In Process	Pass & Ongoing	
		Total				1



Print

Process Measure	AV Driving	Milestone	Required Due Date	Committed Due Date	Milestone Status	Reviewer Status	AV Awarded
		1. Finalize PPS finance structure, including reporting structure	12/31/2015	N/A	Completed	Pass & Complete	
		2. Perform network financial health current state assessment and develop financial sustainability strategy to address key issues.	3/31/2016	N/A	Completed	Pass & Complete	
Financial							
Stability Update		3. Finalize Compliance Plan consistent with New York State Social Services Law 363-d	12/31/2015	N/A	Completed	Pass & Complete	1
		4. Develop a Value Based Needs Assessment "VNA"	3/31/2017	N/A	Completed	Pass & Complete	
		Major Risks to Implementation & Risk Mitigation Strategies	N/A	N/A	In Process	Pass & Ongoing	
		Major Dependencies on Organizational Workstreams	N/A	N/A	In Process	Pass & Ongoing	



£	Print				,	-	
		Roles and Responsibilities	N/A	N/A	In Process	Pass & Ongoing	
Additional Financial							N/A
Stability Topic Areas		Key Stakeholders	N/A	N/A	In Process	Pass & Ongoing	N/A
		IT Expectations	N/A	N/A	In Process	Pass & Ongoing	
		Progress Reporting	N/A	N/A	In Process	Pass & Ongoing	
			Total				1

		Section 04	<b>Cultural Compe</b>	tency & Health	Literacy		
Process Measure	AV Driving	Milestone	Required Due Date	Committed Due Date	Milestone Status	Reviewer Status	AV Awarded
		1. Finalize cultural competency / health literacy strategy.	12/31/2015	N/A	Completed	Pass & Complete	
Cultural Competency /Health Literacy	•	2. Develop a training strategy focused on addressing the drivers of health disparities (beyond the availability of language-appropriate material).	3/31/2016	N/A	Completed	Pass & Complete	1



	Prin	t		North	Country Initiati	ve - Samaritan - Domain 1 Orga	nizational AV
		Major Risks to Implementation & Risk Mitigation Strategies	N/A	N/A	In Process	Pass & Ongoing	
		Major Dependencies on Organizational Workstreams	N/A	N/A	In Process	Pass & Ongoing	
Additional		Roles and Responsibilities	N/A	N/A	In Process	Pass & Ongoing	
Cultural Competency							N/A
/Health Literacy		Key Stakeholders	N/A	N/A	In Process	Pass & Ongoing	,
Topic Areas			ı				
		IT Expectations	N/A	N/A	In Process	Pass & Ongoing	
			I				
		Progress Reporting	N/A	N/A	In Process	Pass & Ongoing	
			Total				1

	Section 05 IT Systems and Processes								
Process	AV	Milestone	Required Due	<b>Committed Due</b>	Milestone	Reviewer Status	AV Awarded		
Measure	Driving	ivillestone	Date	Date	Status	neviewel Status	Av Awarded		



Print

	•	1. Perform current state assessment of IT capabilities across network, identifying any critical gaps, including readiness for data sharing and the implementation of interoperable IT platform(s).	9/30/2016	N/A	Complete	Pass & Complete	
		Develop an IT Change Management	12/31/2016	N/A	Complete	Pass & Complete	
IT Systems		Strategy.					
and Processes		3. Develop roadmap to achieving clinical data sharing and interoperable systems across PPS network	3/31/2016	N/A	Complete	Pass & Complete	N/A
		4. Develop a specific plan for engaging attributed members in Qualifying Entities	6/30/2016	N/A	Complete	Pass & Complete	
		5. Develop a data security and confidentiality plan.	N/A	N/A	In Process	Pass & Ongoing	
		Major Risks to Implementation & Risk Mitigation Strategies	N/A	N/A	In Process	Pass & Ongoing	
		Major Dependencies on Organizational Workstreams	N/A	N/A	In Process	Pass & Ongoing	



	Print			NOILII	Country Initiativ	re - Samaritan - Domain 1 Orga	inizational Avs
Additional							
IT Systems		Roles and Responsibilities	N/A	N/A	In Process	Pass & Ongoing	N/A
Processes Topic Areas							19/75
Topic Areas		Key Stakeholders	N/A	N/A	In Process	Pass & Ongoing	
		Progress Reporting	N/A	N/A	In Process	Pass & Ongoing	
			Total				0

		Sec	ction 06 Perform	nance Reporting			
Process Measure	AV Driving	Milestone	Required Due Date	Committed Due Date	Milestone Status	Reviewer Status	AV Awarded
		Establish reporting structure for PPS-wide performance reporting and communication.	3/31/2016	N/A	Completed	Pass & Complete	N/A
Performanc e Reporting		2. Develop training program for organizations and individuals throughout the network, focused on clinical quality and performance reporting.	N/A	N/A	In Process	Pass & Ongoing	N/A



	Progress Reporting	N/A	N/A	In Process	Pass & Ongoing	
	IT Expectations	N/A	N/A	In Process	Pass & Ongoing	
·						
e Reporting Topic Areas	Key Stakeholders	N/A	N/A	In Process	Pass & Ongoing	N/A
Additional Performanc						N1/A
	Roles and Responsibilities	N/A	N/A	In Process	Pass & Ongoing	
	Major Dependencies on Organizational Workstreams	N/A	N/A	In Process	Pass & Ongoing	
	Major Risks to Implementation & Risk Mitigation Strategies	N/A	N/A	In Process	Pass & Ongoing	

Section 07 Practitioner Engagement									
Process Measure	AV Driving	Milestone	Required Due Date	Committed Due Date	Milestone Status	Reviewer Status	AV Awarded		
		1. Develop Practitioners communication and engagement plan.	12/31/2015	N/A	Complete	Pass & Complete			



Print

Practitioner Engagement	•	2. Develop training / education plan targeting practioners and other professional groups, designed to educate them about the DSRIP program and your PPS-specific quality improvement agenda.	12/31/2015	N/A	Complete	Pass & Complete	N//
	•	Major Risks to Implementation & Risk Mitigation Strategies	N/A	N/A	In Process	Pass & Ongoing	
_ _ Additional	•	Major Dependencies on Organizational Workstreams	N/A	N/A	In Process	Pass & Ongoing	
	•	Roles and Responsibilities	N/A	N/A	In Process	Pass & Ongoing	
Practitioner Engagement Opic Areas	•	Key Stakeholders	N/A	N/A	In Process	Pass & Ongoing	N/
-		IT Expectations	N/A	N/A	In Process	Pass & Ongoing	
_		Progress Reporting	N/A	N/A	In Process	Pass & Ongoing	

Save & Return

Print

Achievement Value (AV) Scorecard DY3, Q2 July 1, 2017 - September 30, 2017 (Payment North Country Initiative - Samaritan - Domain 1 Organizational AVs

Total 0

		Section	08 Population	Health Managem	nent		
Process Measure	AV Driving	Milestone	Required Due Date	Committed Due Date	Milestone Status	Reviewer Status	AV Awarded
		Develop population health management roadmap.	6/30/2016	N/A	Complete	Pass & Complete	N/A
Population							IN/A
Health		2. Finalize PPS-wide bed reduction plan.	12/31/2016	N/A	Complete	Pass & Complete	N/A
		Major Risks to Implementation & Risk Mitigation Strategies	N/A	N/A	In Process	Pass & Ongoing	
		Major Dependencies on Organizational Workstreams	N/A	N/A	In Process	Pass & Ongoing	
		Roles and Responsibilities	N/A	N/A	In Process	Pass & Ongoing	
Additional Population							N/A
Health Topic Areas		Key Stakeholders	N/A	N/A	In Process	Pass & Ongoing	,



	Print			North Country Initiative - Samaritan - Domain 1 Organization				
	•	IT Expectations	N/A	N/A	In Process	Pass & Ongoing		
		Progress Reporting	N/A	N/A	In Process	Pass & Ongoing		
Total							0	

			Section 09 Clinic	al Integration			
Process Measure	AV Driving	Milestone	Required Due Date	Committed Due Date	Milestone Status	Reviewer Status	AV Awarded
		1. Perform a clinical integration 'needs assessment'.	12/31/2016	N/A	Completed	Pass & Complete	N/A
Clinical Integration							N/A
		2. Develop a Clinical Integration strategy.	3/31/2016	N/A	Completed	Pass & Complete	N/A
		Major Risks to Implementation & Risk Mitigation Strategies	N/A	N/A	In Process	Pass & Ongoing	
		Major Dependencies on Organizational Workstreams	N/A	N/A	In Process	Pass & Ongoing	
		Roles and Responsibilities	N/A	N/A	In Process	Pass & Ongoing	



### Save & Return

	Print			North	Country Initiati	ve - Samaritan - Domain 1 Orgo	inizational AVs	
Additional Clinical Integration Topic Areas							N/A	
		Key Stakeholders	N/A	N/A	In Process	Pass & Ongoing	14/7	
		IT Expectations	N/A	N/A	In Process	Pass & Ongoing		
							,	
		Progress Reporting	N/A	N/A	In Process	Pass & Ongoing		
	Total							



Save & Return

Print

AV Adjustment Scoresheet								
	AVs Per	Total	Total AVs	Total AVs	Awarded	Adjusted	Net A	AVs Awarded
Adjustment	Project	Projects		Net	Percentage		Net	Percentage AV
	Project	Selected	Available	Awarded	AV	AVS	Awarded	Percentage Av
Organizational Adjustments (applied to all projects)	5.00	11.00	55.00	55.00	100%	0.00	55.00	100%
Project Adjustments (applied to one project only)	Various	11.00	130.00	126.00	97%	0.00	126.00	97%
Total				181.00	98%	0.00	181.00	98%

Hide Reviewer Comments	Organizational	Project Adjustments
		ljustments nts for North Country Initiative - Samaritan in DY2, Q1



Print

Achievement Value (AV) Scorecard DY3, Q2 July 1, 2017 - September 30, 2017 (Payment Quarter)

North Country Initiative - Samaritan - Project 2.a.i

	Project Snapshot							
<b>Project Domain</b>	System Transformation Projects (Domain 2)							
Project ID 2.a.i								
	Create an Integrated Delivery System focused on							
Project Title	Evidence Based Medicine and Population Health							
	Management							

Payment Snapshot	
DY3, Q2 Payment Available	\$ 726,851
DY3, Q2 Payment Earned	\$ 726,851

	2.a.i Scoresheet								
Domain	Component	Review Status	AVs Available	Net AVs Awarded	Percentage AV	Domain Funding % (DY3)	Domain Funding % (DY3, Q2)	Payment Available (\$)	Net Payment Earned (\$)
	Domain 1 Organizational	Complete	5.00	5.00	100%				
Domain 1	Project Implementation Speed	N/A	0.00	0.00	0%	40%	80%	581,481	581,481
	Patient Engagement Speed	N/A	0.00	0.00	0%				
	Domain 1 Subtotal		5.00	5.00	100%	40%	80%	581,481	581,481
Domain 2	Domain 2 Pay for Reporting (P4R)	Complete	15.00	15.00	100%	10%	20%	145,370	145,370
Domain 2	Domain 2 Pay for Performance (P4P	N/A	N/A	N/A	N/A	50%	0%	-	-
	Domain 2 Subtotal			15.00	100%	60%	20%	145,370	145,370
	Total	Complete	20.00	20.00	100%	100%	100%	726,851	726,851

Total Project 2.a.i AVs Awarded: 20 out of 20

#### Hide Reviewer Comments

	Domain 1 Project Milestones Project 2.a.i									
AV Driving	Project Requirement and Metric/Deliverable	Required Due Date	Committed Due Date	Milestone Status	Reviewer Status	AVs Awarded				
	Module 1 - Major risks to implementation and mitigation strategies	Ongoing	N/A		Pass & Ongoing	N/A				
	Enter Reviewer Comment									



Module 2 - Project Implementation Speed	Ongoing	N/A	In Process	Pass & Ongoing	0.00		
Enter Reviewer Comment							
Total							

	Domain 1 Project Prescribed N	lilestones P	roject 2.a.i						
AV Driving	Project Requirement and Metric/Deliverable	Required Due Date	Committed Due Date	Milestone Status	Reviewer Status	AVs Awarded			
	1. All PPS providers must be included in the Integrated Delivery System. The IDS should include all medical, behavioral, post-acute, long-term care, and community-based service providers within the PPS network; additionally, the IDS structure must include payers and social service organizations, as necessary to support its strategy.			In Process	Pass & Ongoing	N/A			
	Enter Reviewer Comment								
	2. Utilize partnering HH and ACO population health management systems and capabilities to implement the PPS' strategy towards evolving into an IDS.	3/31/2017	3/31/2017	In Process	Pass & Complete	N/A			
	Enter Reviewer Comment								
	3. Ensure patients receive appropriate health care and community support, including medical and behavioral health, post-acute care, long term care and public health services.	3/31/2017	3/31/2017	In Process	Pass & Complete	N/A			
	Enter Reviewer Comment								
	4. Ensure that all PPS safety net providers are actively sharing EHR systems with local health information exchange/RHIO/SHIN-NY and sharing health information among clinical partners, including directed exchange (secure messaging), alerts and patient record look up, by the end of Demonstration Year (DY) 3.			In Process	Pass & Ongoing	N/A			



	Enter Reviewer Comment						
	5. Ensure that EHR systems used by participating safety net providers meet Meaningful Use and PCMH Level 3 standards and/or APCM by the end of Demonstration Year 3.			In Process	Pass & Ongoing	N/A	
	Enter Revie	wer Commen	nt				
	6. Perform population health management by actively using EHRs and other IT platforms, including use of targeted patient registries, for all participating safety net providers.			In Process	Pass & Ongoing	N/A	
	Enter Revie	wer Commen	nt				
•	7. Achieve 2014 Level 3 PCMH primary care certification and/or meet state-determined criteria for Advanced Primary Care Models for all participating PCPs, expand access to primary care providers, and meet EHR Meaningful Use standards by the end of DY 3.			In Process	Pass & Ongoing	N/A	
	Enter Revie	wer Commen	nt				
	8. Contract with Medicaid Managed Care Organizations and other payers, as appropriate, as an integrated system and establish value-based payment arrangements.			In Process	Pass & Ongoing	N/A	
	Enter Revie	wer Commen	nt				
	9. Establish monthly meetings with Medicaid MCOs to discuss utilization trends, performance issues, and payment reform.	3/31/2017	3/31/2017	In Process	Pass & Complete	N/A	
Enter Reviewer Comment							
	10. Re-enforce the transition towards value-based payment reform by aligning provider compensation to patient outcomes.			In Process	Pass & Ongoing	N/A	
	Enter Reviewer Comment						



	11. Engage patients in the integrated delivery system through outreach and navigation activities, leveraging community health workers, peers, and culturally competent community-based organizations, as		In Process	Pass & Ongoing	N/A	
	Enter Reviewer Comment					
Total						

	Domain 2 Pay for Performance and Pay for Reporting Project 2.a.i		
AV Driving	Measure	Reviewer Status	AVs Awarded
	Adult Access to Preventive or Ambulatory Care - 20 to 44 years	Pass & Ongoing	0.3333333
	Enter Reviewer Comment		
	Adult Access to Preventive or Ambulatory Care - 45 to 64 years	Pass & Ongoing	0.3333333
	Enter Reviewer Comment		
	Adult Access to Preventive or Ambulatory Care - 65 and older	Pass & Ongoing	0.3333333
	Enter Reviewer Comment		
	CAHPS Measures - Care Coordination with provider up-to-date about care received from other providers	Pass & Ongoing	1
	Enter Reviewer Comment		
	Children's Access to Primary Care- 12 to 24 months	Pass & Ongoing	0.25
	Enter Reviewer Comment		



Children's Access to Primary Care- 25 months to 6 years	Pass & Ongoing	0.25
Enter Reviewer Comment		
Children's Access to Primary Care- 7 to 11 years	Pass & Ongoing	0.25
Enter Reviewer Comment		
Children's Access to Primary Care- 12 to 19 years	Pass & Ongoing	0.25
Enter Reviewer Comment		
Getting Timely Appointments, Care and information (Q6, 8, 10, and 12)	Pass & Ongoing	0.5
Enter Reviewer Comment		
Helpful, Courteous, and Respectful Office Staff (Q24 and 25)	Pass & Ongoing	0.5
Enter Reviewer Comment		
H-CAHPS – Care Transition Metrics	Pass & Ongoing	1
Enter Reviewer Comment		
Medicaid Spending on ER and Inpatient Services ±	Pass & Ongoing	1
Enter Reviewer Comment		
Medicaid spending on Primary Care and community based behavioral health care	Pass & Ongoing	1



Enter Reviewer Comment		
PDI 90– Composite of all measures +/-	Pass & Ongoing	1
Enter Reviewer Comment		
Percent of eligible providers with participating agreements with RHIOs, meeting Meaningful Use criteria and able to participate in bidirectional exchange	Pass & Ongoing	1
Enter Reviewer Comment		
Percent of PCP meeting PCMH (NCQA) or Advance Primary Care (SHIP) standards	Pass & Ongoing	1
Enter Reviewer Comment		
Percent of total Medicaid provider reimbursement received through sub-capitation or other forms of non-FFS reimbursement	Pass & Ongoing	1
Enter Reviewer Comment		
Potentially Avoidable Emergency Room Visits	Pass & Ongoing	1
Enter Reviewer Comment		
Potentially Avoidable Readmissions	Pass & Ongoing	1
Enter Reviewer Comment		
PQI 90 – Composite of all measures +/-	Pass & Ongoing	1
Enter Reviewer Comment		



#### Save & Return

Achievement Value (AV) Scorecard DY3, Q2 July 1, 2017 - September 30, 2017 (Payment Quarter)

North Country Initiative - Samaritan - Project 2.a.i

#### Print

	Primary Care - Length of Relationship - Q3	Pass & Ongoing	0.5	
	Enter Reviewer Comment			
	Primary Care - Usual Source of Care - Q2	Pass & Ongoing	0.5	
	Enter Reviewer Comment			
Total				



Print

Achievement Value (AV) Scorecard DY3, Q2 July 1, 2017 - September 30, 2017 (Payment Quarter)

North Country Initiative - Samaritan - Project 2.a.ii

Project Snapshot					
<b>Project Domain</b>	System Transformation Projects (Domain 2)				
Project ID	2.a.ii				
Project Title	Increase Certification of Primary Care Practitioners with PCMH Certification and/or Advanced Primary Care Models (as developed under the New York				

Payment Snapshot	
DY3, Q2 Payment Available	\$ 493,610
DY3, Q2 Payment Earned	\$ 493,610

	2.a.ii Scoresheet								
Domain	Component	Review Status	AVs Available	Net AVs Awarded	Percentage AV	Domain Funding % (DY3)	Domain Funding % (DY3, Q2)	Payment Available (\$)	Net Payment Earned (\$)
	Domain 1 Organizational	Complete	5.00	5.00	100%			394,888	
Domain 1	Project Implementation Speed	N/A	0.00	0.00	0%	40%	80%		394,888
	Patient Engagement Speed	Complete	1.00	1.00	100%				
	Domain 1 Subtotal		6.00	6.00	100%	40%	80%	394,888	394,888
Domain 2	Domain 2 Pay for Reporting (P4R)	Complete	15.00	15.00	100%	10%	20%	98,722	98,722
Domain 2	Domain 2 Pay for Performance (P4P)	N/A	N/A	N/A	N/A	50%	0%	-	-
	Domain 2 Subtotal			15.00	100%	60%	20%	98,722	98,722
	Total Complete		21.00	21.00	100%	100%	100%	493,610	493,610

Total Project 2.a.ii AVs Awarded: 21 out of 21


#### **Hide Reviewer Comments**

	Domain 1 Project Milestones Project 2.a.ii							
AV Driving	Project Requirement and Metric/Deliverable		Committed Due Date	Milestone Status	Reviewer Status	AVs Awarded		
	Module 1 - Major risks to implementation and mitigation strategies	Ongoing	N/A	In Process	Pass & Ongoing	N/A		



Print				,	. 0,000		
Enter Reviewer Comment							
Module 2 - Project Implementation Speed	Ongoing	N/A	In Process	Pass & Ongoing	0.00		
Enter Reviewer Comment							
Module 3 - Patient Engagement Speed	Ongoing	N/A	In Process	Pass & Ongoing	1		
Enter Reviewer Comment							
Total							

	Domain 1 Project Prescribed Milestones Project 2.a.ii						
AV Driving	Project Requirement and Metric/Deliverable	Required Due Date	Committed Due Date	Milestone Status	Reviewer Status	AVs Awarded	
	1. Ensure that all participating PCPs in the PPS meet NCQA 2014 Level 3						
	PCMH accreditation and/or meet state-determined criteria for Advanced			In Process	Pass & Ongoing	N/A	
	Primary Care Models by the end of DSRIP Year 3.						
	Enter Reviewer Comment						
	2. Identify a physician champion with knowledge of PCMH/APCM	3/31/2017	3/31/2017	Completed	Pass & Complete	N/A	
	implementation for each primary care practice included in the project.	3/31/2017	3/31/2017	Completed	rass & complete	IN/A	
	Enter Reviewer Comment						
	3. Identify care coordinators at each primary care site who are						
	responsible for care connectivity, internally, as well as connectivity to	3/31/2017	3/31/2017	Completed	Pass & Complete	N/A	
	care managers at other primary care practices.						
	Enter Reviewer Comment						






Print

Achievement Value (AV) Scorecard DY3, Q2 July 1, 2017 - September 30, 2017 (Payment Quarter)

North Country Initiative - Samaritan - Project 2.a.ii

#### 4. Ensure all PPS safety net providers are actively sharing EHR systems with local health information exchange/RHIO/SHIN-NY and sharing health information among clinical partners, including direct exchange (secure Pass & Ongoing N/A In Process messaging), alerts and patient record look up by the end of Demonstration Year (DY) 3. Enter Reviewer Comment 5. Ensure that EHR systems used by participating safety net providers meet Meaningful Use and PCMH Level 3 standards and/or APCM by the In Process Pass & Ongoing N/A end of Demonstration Year 3. Enter Reviewer Comment 6. Perform population health management by actively using EHRs and other IT platforms, including use of targeted patient registries, for all Pass & Ongoing In Process N/A participating safety net providers. **Enter Reviewer Comment** 7. Ensure that all staff are trained on PCMH or Advanced Primary Care models, including evidence-based preventive and chronic disease In Process Pass & Ongoing N/A management. Enter Reviewer Comment 8. Implement preventive care screening protocols including behavioral health screenings (PHQ-2 or 9 for those screening positive, SBIRT) for all 3/31/2017 3/31/2017 Completed Pass & Complete N/A patients to identify unmet needs. A process is developed for assuring referral to appropriate care in a timely manner. Enter Reviewer Comment 9. Implement open access scheduling in all primary care practices. Pass & Ongoing N/A In Process






Achievement Value (AV) Scorecard DY3, Q2 July 1, 2017 - September 30, 2017 (Payment Quarter)

North Country Initiative - Samaritan - Project 2.a.ii

Print

Enter Reviewer Comment	
Total	0.00

	Domain 2 Pay for Performance and Pay for Reporting Project 2.a.ii						
AV Driving	Measure	Reviewer Status	AVs Awarded				
	Adult Access to Preventive or Ambulatory Care - 20 to 44 years	Pass & Ongoing	0.3333333				
	Enter Reviewer Comment						
	Adult Access to Preventive or Ambulatory Care - 45 to 64 years	Pass & Ongoing	0.3333333				
	Enter Reviewer Comment						
	Adult Access to Preventive or Ambulatory Care - 65 and older	Pass & Ongoing	0.3333333				
	Enter Reviewer Comment						
	CAHPS Measures - Care Coordination with provider up-to-date about care received from other providers	Pass & Ongoing	1				
	Enter Reviewer Comment						
	Children's Access to Primary Care- 12 to 19 years	Pass & Ongoing	0.25				
	Enter Reviewer Comment						
	Children's Access to Primary Care- 12 to 24 months	Pass & Ongoing	0.25				
	Enter Reviewer Comment						



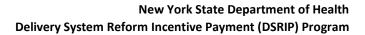


Print

Achievement Value (AV) Scorecard DY3, Q2 July 1, 2017 - September 30, 2017 (Payment Quarter)

North Country Initiative - Samaritan - Project 2.a.ii

#### Pass & Ongoing Children's Access to Primary Care- 25 months to 6 years 0.25 Enter Reviewer Comment Children's Access to Primary Care- 7 to 11 years Pass & Ongoing 0.25 Enter Reviewer Comment Getting Timely Appointments, Care and information (Q6, 8, 10, and 12) Pass & Ongoing 0.5 Enter Reviewer Comment Helpful, Courteous, and Respectful Office Staff (Q24 and 25) Pass & Ongoing 0.5 Enter Reviewer Comment H-CAHPS – Care Transition Metrics Pass & Ongoing 1 Enter Reviewer Comment Medicaid Spending on ER and Inpatient Services ± Pass & Ongoing 1 Enter Reviewer Comment Medicaid spending on Primary Care and community based behavioral health care Pass & Ongoing 1 **Enter Reviewer Comment** PDI 90- Composite of all measures +/-Pass & Ongoing 1





Enter Reviewer Comment		
Percent of eligible providers with participating agreements with RHIOs, meeting Meaningful Use criteria and able to participate in bidirectional exchange	Pass & Ongoing	1
Enter Reviewer Comment		
Percent of PCP meeting PCMH (NCQA) or Advance Primary Care (SHIP) standards	Pass & Ongoing	1
Percent of total Medicaid provider reimbursement received through sub-capitation or other forms of non-FFS reimbursement	Pass & Ongoing	1
Enter Reviewer Comment		
Potentially Avoidable Emergency Room Visits	Pass & Ongoing	1
Enter Reviewer Comment		
Potentially Avoidable Readmissions	Pass & Ongoing	1
Enter Reviewer Comment		
PQI 90 – Composite of all measures +/-	Pass & Ongoing	1
Enter Reviewer Comment		
Primary Care - Length of Relationship - Q3	Pass & Ongoing	0.5
Enter Reviewer Comment		



Save & Return

Achievement Value (AV) Scorecard DY3, Q2 July 1, 2017 - September 30, 2017 (Payment Quarter)

North Country Initiative - Samaritan - Project 2.a.ii

Print

Primary Care - Usual Source of Care - Q2	Pass & Ongoing	0.5
Enter Reviewer Comment		
Total		15.00



Print

Achievement Value (AV) Scorecard DY3, Q2 July 1, 2017 - September 30, 2017 (Payment Quarter)

North Country Initiative - Samaritan - Project 2.a.iv

	Project Snapshot					
<b>Project Domain</b>	System Transformation Projects (Domain 2)					
Project ID	2.a.iv					
Project Title	Create a medical village using existing hospital infrastructure					

Payment Snapshot	
DY3, Q2 Payment Available	\$ 750,107
DY3, Q2 Payment Earned	\$ 750,107

	2.a.iv Scoresheet								
Domain	Component	Review Status	AVs Available	Net AVs Awarded	Percentage AV	Domain Funding % (DY3)	Domain Funding % (DY3, Q2)	Payment Available (\$)	Net Payment Earned (\$)
	Domain 1 Organizational	Complete	5.00	5.00	100%				
Domain 1	Project Implementation Speed	N/A	0.00	0.00	0%	40%	80%	600,086	600,086
	Patient Engagement Speed	Complete	1.00	1.00	100%				
	Domain 1 Subtotal		6.00	6.00	100%	40%	80%	600,086	600,086
Domain 2	Domain 2 Pay for Reporting (P4R)	Complete	15.00	15.00	100%	10%	20%	150,021	150,021
Domain 2	Domain 2 Pay for Performance (P4P)	N/A	N/A	N/A	N/A	50%	0%	-	-
Domain 2 Subtotal		15.00	15.00	100%	60%	20%	150,021	150,021	
	Total	Complete	21.00	21.00	100%	100%	100%	750,107	750,107

Total Project 2.a.iv AVs Awarded: 21 out of 21

#### **Hide Reviewer Comments**

Domain 1 Project Milestones Project 2.a.iv						
AV Driving Project Requirement and Metric/Deliverable		Required Due Date	Committed Due Date	Milestone Status	Reviewer Status	AVs Awarded
	Module 1 - Major risks to implementation and mitigation strategies	Ongoing	N/A	In Process	Pass & Ongoing	N/A




Print				, minative Gamanian i		
Enter Reviewer Comment						
Module 2 - Project Implementation Speed	Ongoing	N/A	In Process	Pass & Ongoing	0.00	
Enter Reviewer Comment						
Module 3 - Patient Engagement Speed	Ongoing	N/A	In Process	Pass & Ongoing	1	
Enter Reviewer Comment						
Total					1.00	

	Domain 1 Project Prescribed Milestones Project 2.a.iv						
AV Driving	Project Requirement and Metric/Deliverable	Required Due Date	Committed Due Date	Milestone Status	Reviewer Status	AVs Awarded	
	1. Convert outdated or unneeded hospital capacity into an outpatient services center, stand-alone emergency department/urgent care center or other healthcare-related purpose.			In Process	Pass & Ongoing	N/A	
	Enter Revie	ewer Commer	nt				
	2. Provide a detailed timeline documenting the specifics of bed reduction and rationale. Specified bed reduction proposed in the project must include active or "staffed" beds.	3/31/2017	3/31/2017	Completed	Pass & Complete	N/A	
	Enter Reviewer Comment						
	3. Ensure that all participating PCPs meet NCQA 2014 Level 3 PCMH accreditation and/or meet state-determined criteria for Advanced Primary Care Models by the end of DSRIP Year 3.			In Process	Pass & Ongoing	N/A	
	Enter Reviewer Comment						



	Print		,	North Country	y Initiative - Samaritan - P	roject 2.a.iv	
•	4. Ensure that all safety net providers participating in Medical Villages are actively sharing EHR systems with local health information exchange/RHIO/SHIN-NY and sharing health information among clinical partners, including direct exchange (secure messaging), alerts and patient record look up.			In Process	Pass & Ongoing	N/A	
	Enter Revie	wer Commen	nt				
	5. Use EHRs and other technical platforms to track all patients engaged in the project.	3/31/2017	3/31/2017	Completed	Pass & Complete	N/A	
	Enter Reviewer Comment						
	6. Ensure that EHR systems used in Medical Villages meet Meaningful Use Stage 2			In Process	Pass & Ongoing	N/A	
	Enter Reviewer Comment						
	7. Ensure that services which migrate to a different setting or location (clinic, hospitals, etc.) are supported by the comprehensive community needs assessment.	3/31/2017	3/31/2017	Completed	Pass & Complete	N/A	
	Enter Reviewer Comment						
	Total					0.00	


	Domain 2 Pay for Performance and Pay for Reporting Project 2.a.iv						
AV Driving	Measure	Reviewer Status	AVs Awarded				
	Adult Access to Preventive or Ambulatory Care - 20 to 44 years	Pass & Ongoing	0.3333333				
	Enter Reviewer Comment						
	Adult Access to Preventive or Ambulatory Care - 45 to 64 years	Pass & Ongoing	0.3333333				





Print

-	Print		
	Enter Reviewer Comment		
	Adult Access to Preventive or Ambulatory Care - 65 and older	Pass & Ongoing	0.3333333
	Enter Reviewer Comment		
	CAHPS Measures - Care Coordination with provider up-to-date about care received from other providers	Pass & Ongoing	1
	Enter Reviewer Comment		
	Children's Access to Primary Care- 12 to 19 years	Pass & Ongoing	0.25
	Enter Reviewer Comment		
	Children's Access to Primary Care- 12 to 24 months	Pass & Ongoing	0.25
	Enter Reviewer Comment		
	Children's Access to Primary Care- 25 months to 6 years	Pass & Ongoing	0.25
	Enter Reviewer Comment		
	Children's Access to Primary Care- 7 to 11 years	Pass & Ongoing	0.25
	Enter Reviewer Comment		
	Getting Timely Appointments, Care and information (Q6, 8, 10, and 12)	Pass & Ongoing	0.5
	Enter Reviewer Comment		





Print

Helpful, Courteous, and Respectful Office Staff (Q24 and 25)	Pass & Ongoing	0.5
Enter Reviewer Comment		
H-CAHPS – Care Transition Metrics	Pass & Ongoing	1
Enter Reviewer Comment		
Medicaid Spending on ER and Inpatient Services ±	Pass & Ongoing	1
Enter Reviewer Comment		
Medicaid spending on Primary Care and community based behavioral health care	Pass & Ongoing	1
Enter Reviewer Comment		
PDI 90– Composite of all measures +/-	Pass & Ongoing	1
Enter Reviewer Comment		
Percent of eligible providers with participating agreements with RHIOs, meeting Meaningful Use criteria and able to participate in bidirectional exchange	Pass & Ongoing	1
Enter Reviewer Comment		
Percent of PCP meeting PCMH (NCQA) or Advance Primary Care (SHIP) standards	Pass & Ongoing	1
Enter Reviewer Comment		
Percent of total Medicaid provider reimbursement received through sub-capitation or other forms of non-FFS reimbursement	Pass & Ongoing	1
		-



Save & Return

Print North Country Initiative - Samaritan - Project 2.0						
Enter Reviewer Comment						
Potentially Avoidable Emergency Room Visits	Pass & Ongoing	1				
Enter Reviewer Comment						
Potentially Avoidable Readmissions	Pass & Ongoing	1				
Enter Reviewer Comment						
PQI 90 – Composite of all measures +/-	Pass & Ongoing	1				
Enter Reviewer Comment						
Primary Care - Length of Relationship - Q3	Pass & Ongoing	0.5				
Enter Reviewer Comment						
Primary Care - Usual Source of Care - Q2	Pass & Ongoing	0.5				
Enter Reviewer Comment						
Total		15.00				



Print

Achievement Value (AV) Scorecard DY3, Q2 July 1, 2017 - September 30, 2017 (Payment Quarter)

North Country Initiative - Samaritan - Project 2.b.iv

Project Snapshot						
<b>Project Domain</b>	System Transformation Projects (Domain 2)					
Project ID	2.b.iv					
Project Title	Care transitions intervention patients with a care transition plan developed prior to discharge.					

Payment Snapshot	
DY3, Q2 Payment Available	\$ 550,914
DY3, Q2 Payment Earned	\$ 550,914

			2.b.iv Scores	heet															
Domain	Component	Review Status	AVs Available	Net AVs Awarded	Percentage AV	Domain Funding % (DY3)	Domain Funding % (DY3, Q2)	Payment Available (\$)	Net Payment Earned (\$)										
	Domain 1 Organizational	Complete	5.00	5.00	100%	40%	40%												
Domain 1	Project Implementation Speed	Complete	1.00	1.00	100%			80%	440,731	440,731									
	Patient Engagement Speed	Complete	1.00	1.00	100%														
	Domain 1 Subtotal		7.00	7.00	100%	40%	80%	440,731	440,731										
Domain 2	Domain 2 Pay for Reporting (P4R)	Complete	15.00	15.00	100%	10%	20%	110,183	110,183										
Domain 2	Domain 2 Pay for Performance (P4P)	N/A	N/A	N/A	N/A	50%	0%	-	-										
	Domain 2 Subtotal		15.00	15.00	100%	60%	20%	110,183	110,183										
	Total	Complete	22.00	22.00	100%	100%	100%	550,914	550,914										

Total Project 2.b.iv AVs Awarded: 22 out of 22

### **Hide Reviewer Comments**

Domain 1 Project Milestones Project 2.b.iv								
AV Driving	Project Requirement and Metric/Deliverable		Committed Due Date	Milestone Status	Reviewer Status	AVs Awarded		
	Module 1 - Major risks to implementation and mitigation strategies	Ongoing	N/A	In Process	Pass & Ongoing	N/A		



Print		r	worth Country	initiative - Samaritan - P	roject 2.b.iv		
Enter Reviewer Comment							
Module 2 - Project Implementation Speed	3/31/2017	3/31/2017	Completed	Pass & Complete	1.00		
Enter Reviewer Comment							
Module 3 - Patient Engagement Speed	Ongoing	N/A	In Process	Pass & Ongoing	1		
Enter Reviewer Comment							
Total							

	Domain 1 Project Prescribed M	ilestones Pr	oject 2.b.iv				
AV Driving	Project Requirement and Metric/Deliverable	Required Due Date	Committed Due Date	Milestone Status	Reviewer Status	AVs Awarded	
	<ol> <li>Develop standardized protocols for a Care Transitions Intervention Model with all participating hospitals, partnering with a home care service or other appropriate community agency.</li> </ol>	3/31/2017	3/31/2017	Completed	Pass & Complete	N/A	
	Enter Reviewer Comment						
	2. Engage with the Medicaid Managed Care Organizations and Health Homes to develop transition of care protocols that will ensure appropriate post-discharge protocols are followed.	9/30/2017	9/30/2017	Completed	Pass & Complete	0.50	
	Enter Reviewer Comment						
	3. Ensure required social services participate in the project.	9/30/2017	9/30/2017	Completed	Pass & Complete	0.50	
	Enter Reviewer Comment						



# Save & Return Print

	4. Transition of care protocols will include early notification of planned discharges and the ability of the transition care manager to visit the patient in the hospital to develop the transition of care services.	3/31/2017	3/31/2017	Completed	Pass & Complete	N/A
	Enter Revie	ewer Commen	nt			
	5. Protocols will include care record transitions with timely updates provided to the members' providers, particularly primary care provider.	3/31/2017	3/31/2017	Completed	Pass & Complete	N/A
	Enter Reviewer Comment					
	6. Ensure that a 30-day transition of care period is established.	3/31/2017	3/31/2017	Completed	Pass & Complete	N/A
	Enter Reviewer Comment					
	7. Use EHRs and other technical platforms to track all patients engaged in the project.	3/31/2017	3/31/2017	Completed	Pass & Complete	N/A
	Enter Reviewer Comment					
Total						1.00

Domain 2 Pay for Performance and Pay for Reporting Project 2.b.iv					
AV Driving	Measure	Reviewer Status	AVs Awarded		
	Adult Access to Preventive or Ambulatory Care - 20 to 44 years	Pass & Ongoing	0.3333333		
	Enter Reviewer Comment				
	Adult Access to Preventive or Ambulatory Care - 45 to 64 years	Pass & Ongoing	0.3333333		
	Enter Reviewer Comment				



Print

Adult Access to Preventive or Ambulatory Care - 65 and older	Pass & Ongoing	0.3333333
Enter Reviewer Comment		
CAHPS Measures - Care Coordination with provider up-to-date about care received from other providers	Pass & Ongoing	1
Enter Reviewer Comment		
Children's Access to Primary Care- 12 to 19 years	Pass & Ongoing	0.25
Enter Reviewer Comment		
Children's Access to Primary Care- 12 to 24 months	Pass & Ongoing	0.25
Enter Reviewer Comment		
Children's Access to Primary Care- 25 months to 6 years	Pass & Ongoing	0.25
Enter Reviewer Comment		
Children's Access to Primary Care- 7 to 11 years	Pass & Ongoing	0.25
Enter Reviewer Comment		
Getting Timely Appointments, Care and information (Q6, 8, 10, and 12)	Pass & Ongoing	0.5
Enter Reviewer Comment		
Helpful, Courteous, and Respectful Office Staff (Q24 and 25)	Pass & Ongoing	0.5



Print	, miliative - Samaritan - r	roject zibiit
Enter Reviewer Comment		
H-CAHPS – Care Transition Metrics	Pass & Ongoing	1
Enter Reviewer Comment		
Medicaid Spending on ER and Inpatient Services ±	Pass & Ongoing	1
Enter Reviewer Comment		
Medicaid spending on Primary Care and community based behavioral health care	Pass & Ongoing	1
Enter Reviewer Comment		
PDI 90– Composite of all measures +/-	Pass & Ongoing	1
Enter Reviewer Comment		
Percent of eligible providers with participating agreements with RHIOs, meeting Meaningful Use criteria and able to participate in bidirectional exchange	Pass & Ongoing	1
Enter Reviewer Comment		
Percent of PCP meeting PCMH (NCQA) or Advance Primary Care (SHIP) standards	Pass & Ongoing	1
Enter Reviewer Comment		
Percent of total Medicaid provider reimbursement received through sub-capitation or other forms of non-FFS reimbursement	Pass & Ongoing	1
Enter Reviewer Comment		



### Save & Return

Print North Country Initiative - Samaritan - Project 2.b.i					
Potentially Avoidable Emergency Room Visits	Pass & Ongoing	1			
Enter Reviewer Comment					
Potentially Avoidable Readmissions	Pass & Ongoing	1			
Enter Reviewer Comment					
PQI 90 – Composite of all measures +/-	Pass & Ongoing	1			
Enter Reviewer Comment					
Primary Care - Length of Relationship - Q3	Pass & Ongoing	0.5			
Enter Reviewer Comment					
Primary Care - Usual Source of Care - Q2	Pass & Ongoing	0.5			
Enter Reviewer Comment					
Total		15.00			



Print

Achievement Value (AV) Scorecard DY3, Q2 July 1, 2017 - September 30, 2017 (Payment Quarter)

North Country Initiative - Samaritan - Project 2.d.i

	Project Snapshot						
<b>Project Domain</b>	System Transformation Projects (Domain 2)						
Project ID 2.d.i							
	Implementation of Patient Activation Activities to						
<b>Project Title</b>	Engage, Educate and Integrate the uninsured and						
	low/non-utilizing Medicaid populations into						

Payment Snapshot	
DY3, Q2 Payment Available	\$ 477,305
DY3, Q2 Payment Earned	\$ 477,305

		heet									
Domain	Component	Review Status	AVs Available	Net AVs Awarded	Percentage AV	Domain Funding % (DY3)	Domain Funding % (DY3, Q2)	Payment Available (\$)	Net Payment Earned (\$)		
	Domain 1 Organizational	Complete	5.00	5.00	100%	40%					
Domain 1	Project Implementation Speed	N/A	0.00	0.00	0%		80%	381,844	381,844		
	Patient Engagement Speed	Complete	1.00	1.00	100%						
	Domain 1 Subtotal		6.00	6.00	100%	40%	80%	381,844	381,844		
Domain 2	Domain 2 Pay for Reporting (P4R)	Complete	4.00	4.00	100%	10%	20%	95,461	95,461		
Domain 2	Domain 2 Pay for Performance (P4P)	N/A	N/A	N/A	N/A	50%	0%	-	-		
	Domain 2 Subtotal			4.00	100%	60%	20%	95,461	95,461		
	Total	Complete	10.00	10.00	100%	100%	100%	477,305	477,305		

Total Project 2.d.i AVs Awarded: 10 out of 10

### **Hide Reviewer Comments**

I	Domain 1 Project Milestones Project 2.d.i						
	AV Driving	Project Requirement and Metric/Deliverable	Required Due Date	Committed Due Date	Milestone Status	Reviewer Status	AVs Awarded
		Module 1 - Major risks to implementation and mitigation strategies	Ongoing	N/A	In Process	Pass & Ongoing	N/A



Print			Troitin Counti	y initiative Samantan		
Enter Reviewer Comment						
Module 2 - Project Implementation Speed	Ongoing	N/A	Completed	Pass & Ongoing	0.00	
Module 3 - Patient Engagement Speed	Ongoing	N/A	In Process	Pass & Ongoing	1	
Enter Reviewer Comment						
Total					1.00	

	Domain 1 Project Prescribed M	lilestones P	roject 2.d.i				
AV Driving	Project Requirement and Metric/Deliverable	Required Due Date	Committed Due Date	Milestone Status	Reviewer Status	AVs Awarded	
	1. Contract or partner with community-based organizations (CBOs) to engage target populations using PAM® and other patient activation techniques. The PPS must provide oversight and ensure that engagement is sufficient and appropriate.			In Process	Pass & Ongoing	N/A	
	Enter Reviewer Comment						
	2. Establish a PPS-wide training team, comprised of members with training in PAM® and expertise in patient activation and engagement.	3/31/2017	3/31/2017	Completed	Pass & Complete	N/A	
	Enter Reviewer Comment						
•	3. Identify UI, NU, and LU "hot spot" areas (e.g., emergency rooms). Contract or partner with CBOs to perform outreach within the identified "hot spot" areas.	3/31/2017	3/31/2017	Completed	Pass & Complete	N/A	
	Enter Reviewer Comment						




Achievement Value (AV) Scorecard DY3, Q2 July 1, 2017 - September 30, 2017 (Payment Quarter)

North Country Initiative - Samaritan - Project 2.d.i

### Print

	4. Survey the targeted population about healthcare needs in the PPS' region.	3/31/2017	3/31/2017	Completed	Pass & Complete	N/A	
	Enter Revie	t					
	5. Train providers located within "hot spots" on patient activation techniques, such as shared decision-making, measurements of health			In Process	Pass & Ongoing	N/A	
	literacy, and cultural competency.			1111100033	1 ass & ongoing	IN/A	
	Enter Revie	wer Commer	t				
	6. Obtain list of PCPs assigned to NU and LU enrollees from MCOs. Along with the member's MCO and assigned PCP, reconnect beneficiaries to	3/31/2017	3/31/2017	Completed	Pass & Complete	N/A	
	his/her designated PCP (see outcome measurements in #10).	3/31/2017	3/31/2017	Completed	Pass & Complete	IN/A	
	Enter Revie	wer Commer	t				
	7. Baseline each beneficiary cohort (per method developed by state) to						
	appropriately identify cohorts using PAM® during the first year of the project and again, at set intervals. Baselines, as well as intervals towards			In Process	Pass & Ongoing	N/A	
	improvement, must be set for each cohort at the beginning of each performance period.						
	Enter Reviewer Comment						
	8. Include beneficiaries in development team to promote preventive care.	3/31/2017	3/31/2017	Completed	Pass & Complete	N/A	
	Enter Reviewer Comment						
	9. Measure PAM® components			In Process	Pass & Ongoing	N/A	
	Enter Revie	wer Commer	t				
_	10. Increase the volume of non-emergent (primary, behavioral, dental) care provided to UI, NU, and LU persons.			In Process	Pass & Ongoing	N/A	
	Table 1 and	1					





Print

-	Print						
	Enter Revie	wer Commen	nt				
	11. Contract or partner with CBOs to develop a group of community navigators who are trained in connectivity to healthcare coverage, community healthcare resources (including for primary and preventive services) and patient education.			In Process	Pass & Ongoing	N/A	
	Enter Revie	wer Commen	nt				
	12. Develop a process for Medicaid recipients and project participants to report complaints and receive customer service.	3/31/2017	3/31/2017	Completed	Pass & Complete	N/A	
	Enter Revie	wer Commer	nt				
	13. Train community navigators in patient activation and education, including how to appropriately assist project beneficiaries using the PAM®.	3/31/2017	3/31/2017	Completed	Pass & Complete	N/A	
	Enter Reviewer Comment						
	14. Ensure direct hand-offs to navigators who are prominently placed at "hot spots," partnered CBOs, emergency departments, or community events, so as to facilitate education regarding health insurance coverage, age-appropriate primary and preventive healthcare services and			In Process	Pass & Ongoing	N/A	
	Enter Reviewer Comment						
	15. Inform and educate navigators about insurance options and healthcare resources available to UI, NU, and LU populations.			In Process	Pass & Ongoing	N/A	
	Enter Reviewer Comment						
	16. Ensure appropriate and timely access for navigators when attempting to establish primary and preventive services for a community member.			In Process	Pass & Ongoing	N/A	
	Enter Reviewer Comment						

0.00



### Save & Return

Print

Achievement Value (AV) Scorecard DY3, Q2 July 1, 2017 - September 30, 2017 (Payment Quarter)

North Country Initiative - Samaritan - Project 2.d.i

17. Perform population health management by actively using EHRs and other IT platforms, including use of targeted patient registries, to track all patients engaged in the project.	3/31/2017	3/31/2017	Completed	Pass & Complete	N/A		
Enter Reviewer Comment							

Total

	Domain 2 Pay for Performance and Pay for Reporting Project 2.d.i (all Milestones are P4R	in DY2)	
AV Driving	Measure	Reviewer Status	AVs Awarded
	C&G CAHPS by PPS for uninsured- Getting timely appointments, care, and information	Pass & Ongoing	0.25
	Enter Reviewer Comment		
	C&G CAHPS by PPS for uninsured- Patients' rating of the provider (or doctor)	Pass & Ongoing	0.25
	Enter Reviewer Comment		
	C&G CAHPS by PPS for uninsured- How well providers (or doctors) communicate with patients	Pass & Ongoing	0.25
	Enter Reviewer Comment		
	C&G CAHPS by PPS for uninsured- Helpful, courteous, and respectful office staff	Pass & Ongoing	0.25
	Enter Reviewer Comment		
	ED use by uninsured	Pass & Ongoing	1
	Enter Reviewer Comment		



Save & Return

Print	.,	
PAM Level	Pass & Ongoing	1
Enter Reviewer Comment		
Use of primary and preventive care services Percent of attributed Medicaid members with no claims history for primary care and preventive services in measurement year compared to same in baseline year	Pass & Ongoing	1
Enter Reviewer Comment		
Total		4.00



Print

Achievement Value (AV) Scorecard DY3, Q2 July 1, 2017 - September 30, 2017 (Payment Quarter)

North Country Initiative - Samaritan - Project 3.a.i

	Project Snapshot								
<b>Project Domain</b>	Clinical Improvement Projects (Domain 3)								
Project ID	3.a.i								
Project Title	Integration of primary care and behavioral health services								

Payment Snapshot	
DY3, Q2 Payment Available	\$ 980,413
DY3, Q2 Payment Earned	\$ 700,295

	3.a.i Scoresheet								
Domain	Component	Review Status	AVs Available	Net AVs Awarded	Percentage AV	Domain Funding % (DY3)	Domain Funding % (DY3, Q2)	Payment Available (\$)	Net Payment Earned (\$)
	Domain 1 Organizational	Complete	5.00	5.00	100%		6 40%		
Domain 1	Project Implementation Speed	N/A	0.00	0.00	0%	40%		392,165	392,165
	Patient Engagement Speed	Complete	1.00	1.00	100%				
	Domain 1 Subtotal		6.00	6.00	100%	40%	40%	392,165	392,165
Domain 3	Domain 3 Pay for Reporting (P4R)	Complete	2.00	2.00	100%	10%	10%	98,041	98,041
Domain 5	Domain 3 Pay for Performance		7.00	3.00	43%	50%	50%	490,206	210,088
	Domain 3 Subtotal			5.00	56%	60%	60%	588,248	308,130
	Total Comp			11.00	73%	100%	100%	980,413	700,295

Total Project 3.a.i AVs Awarded: 11 out of 15

### **Hide Reviewer Comments**

	Domain 1 Project Milestones Project 3.a.i									
AV Driving	Project Requirement and Metric/Deliverable	Required Due Date	Committed Due Date	Milestone Status	Reviewer Status	AVs Awarded				
	Module 1 - Major risks to implementation and mitigation strategies	Ongoing	N/A	In Process	Pass & Ongoing	N/A				

Save & Return

Print			North Count	ry mitiative - Samaritan -	rioject 3.u.i			
Enter Reviewer Comment								
Module 2 - Project Implementation Speed	Ongoing	N/A	In Process	Pass & Ongoing	0.00			
Enter Revie	ewer Commen	t						
Module 3 - Patient Engagement Speed	Ongoing	N/A	In Process	Pass & Ongoing	1			
Enter Reviewer Comment								
Total								


	Domain 1 Project Prescribed Milestones Project 3.a.i Models 1, 2 and 3								
		✓ 3.a.i Model 1 ✓ 3.a.i	Model 2	✓ 3.a.i Model	3				
Model	AV Driving	Project Requirement and Metric/Deliverable	Required Due Date	Committed Due Date	Milestone Status	Reviewer Status	AVs Awarded		
	•	1. Co-locate behavioral health services at primary care practice sites. All participating primary care practices must meet 2014 NCQA level 3 PCMH or Advance Primary Care Model standards by DY 3.			In Process	Pass & Ongoing	N/A		
		Ent	ter Reviewer	Comment					
		Develop collaborative evidence-based standards of care including medication management and care engagement process.	3/31/2017	3/31/2017	Completed	Pass & Complete	N/A		
3.a.i Model 1		Ent	er Reviewer	Comment					



	Print				North Count	ry Initiative - Samaritan -	Project 3.a.i		
		3. Conduct preventive care screenings, including behavioral health screenings (PHQ-2 or 9 for those screening positive, SBIRT) implemented for all patients to identify unmet needs.			In Process	Pass & Ongoing	N/A		
		En	ter Reviewer	Comment					
		4. Use EHRs or other technical platforms to track all patients engaged in this project.	3/31/2017	3/31/2017	Completed	Pass & Complete	N/A		
		En	ter Reviewer	Comment					
		5. Co-locate primary care services at behavioral health sites.			In Process	Pass & Ongoing	N/A		
		Enter Reviewer Comment							
		6. Develop collaborative evidence-based standards of care including medication management and care engagement process.	3/31/2017	3/31/2017	Completed	Pass & Complete	N/A		
		Enter Reviewer Comment							
3.a.i Model 2		7. Conduct preventive care screenings, including behavioral health screenings (PHQ-2 or 9 for those screening positive, SBIRT) implemented for all patients to identify unmet needs.			In Process	Pass & Ongoing	N/A		
		En	ter Reviewer	Comment					
		8. Use EHRs or other technical platforms to track all patients engaged in this project.	3/31/2017	3/31/2017	Completed	Pass & Complete	N/A		
		En	ter Reviewer	Comment					
		9. Implement IMPACT Model at Primary Care Sites.			In Process	Pass & Ongoing	N/A		



	Print					•	•			
		Enter Reviewer Comment								
	•	10. Utilize IMPACT Model collaborative care standards, including developing coordinated evidence-based care standards and policies and procedures for care engagement.	3/31/2017	3/31/2017	Completed	Pass & Complete	N/A			
		En	ter Reviewer	Comment						
		11. Employ a trained Depression Care Manager meeting requirements of the IMPACT model.	3/31/2017	3/31/2017	Completed	Pass & Complete	N/A			
		En	ter Reviewer	Comment						
3.a.i Model 3		12. Designate a Psychiatrist meeting requirements of the IMPACT Model.	3/31/2017	3/31/2017	Completed	Pass & Complete	N/A			
		Enter Reviewer Comment								
		13. Measure outcomes as required in the IMPACT Model.			In Process	Pass & Ongoing	N/A			
		Enter Reviewer Comment								
		14. Provide "stepped care" as required by the IMPACT Model.			In Process	Pass & Ongoing	N/A			
		Enter Reviewer Comment								
		15. Use EHRs or other technical platforms to track all patients engaged in this project.	3/31/2017	3/31/2017	Completed	Pass & Complete	N/A			
		En	ter Reviewer	Comment						
		Total					0			






Achievement Value (AV) Scorecard DY3, Q2 July 1, 2017 - September 30, 2017 (Payment Quarter)

North Country Initiative - Samaritan - Project 3.a.i

Print

AV Driving	Measure	Reviewer Status	AVs Awarded
	Adherence to Antipsychotic Medications for People with Schizophrenia	Pass & Ongoing	1
	P4P Measure DY3Q2		
	Antidepressant Medication Management - Effective Acute Phase Treatment	Fail	0
	P4P Measure DY3Q2		
	Antidepressant Medication Management - Effective Continuation Phase Treatment	Fail	0
	P4P Measure DY3Q2		
	Cardiovascular Monitoring for People with Cardiovascular Disease and Schizophrenia	N/A	N/A
	P4P Measure DY3Q2		
	Diabetes Monitoring for People with Diabetes and Schizophrenia	Pass & Ongoing	1
	P4P Measure DY3Q2		
	Diabetes Screening for People with Schizophrenia or Bipolar Disease who are Using Antipsychotic Medication	Pass & Ongoing	1
	P4P Measure DY3Q2		
	Follow-up after hospitalization for Mental Illness - within 30 days	Fail	0
	P4P Measure DY3Q2		





Achievement Value (AV) Scorecard DY3, Q2 July 1, 2017 - September 30, 2017 (Payment Quarter)

North Country Initiative - Samaritan - Project 3.a.i

### Print Follow-up after hospitalization for Mental Illness - within 7 days Fail 0 P4P Measure DY3Q2 Follow-up care for Children Prescribed ADHD Medications - Continuation Phase Pass & Ongoing 0.5 P4R Measure DY3Q2 Follow-up care for Children Prescribed ADHD Medications - Initiation Phase Pass & Ongoing 0.5 P4R Measure DY3Q2 Engagement of Alcohol and Other Drug Dependence Treatment (initiation and 2 visits within 44 days) Fail 0 P4P Measure DY3Q2 Initiation of Alcohol and Other Drug Dependence Treatment (1 visit within 14 days) Fail 0 P4P Measure DY3Q2 Potentially Preventable Emergency Department Visits (for persons with BH diagnosis) ± Fail 0 P4P Measure DY3Q2 Screening for Clinical Depression and follow-up Pass & Ongoing 1 P4R Measure DY3Q2 Total 5.00



Print

Achievement Value (AV) Scorecard DY3, Q2 July 1, 2017 - September 30, 2017 (Payment Quarter)

North Country Initiative - Samaritan - Project 3.b.i

Project Snapshot						
<b>Project Domain</b>	Clinical Improvement Projects (Domain 3)					
Project ID	3.b.i					
Project Title	Evidence-based strategies for disease management in high risk/affected populations. (adult only)					

Payment Snapshot	
DY3, Q2 Payment Available	\$ 722,955
DY3, Q2 Payment Earned	\$ 722,955

	3								
Domain	Component	Review Status	AVs Available	Net AVs Awarded	Percentage AV	Domain Funding % (DY3)	Domain Funding % (DY3, Q2)	Payment Available (\$)	Net Payment Earned (\$)
	Domain 1 Organizational	Complete	5.00	5.00	100%				
Domain 1	Project Implementation Speed	N/A	0.00	0.00	0%	40%	40%	289,182	289,182
	Patient Engagement Speed	Complete	1.00	1.00	100%				
	Domain 1 Subtotal		6.00	6.00	100%	40%	40%	289,182	289,182
Domain 3	Domain 3 Pay for Reporting (P4R)	Complete	8.00	8.00	100%	10%	60%	433,773	433,773
Domain 5	Domain 3 Pay for Performance (P4P)		0.00	0.00	N/A	50%	0%	-	-
	Domain 3 Subtotal			8.00	100%	60%	60%	433,773	433,773
	Total Complete		14.00	14.00	100%	100%	100%	722,955	722,955

Total Project 3.b.i AVs Awarded: 14 out of 14

### **Hide Reviewer Comments**

	Domain 1 Project Milestones Project 3.b.i					
AV Driving	Project Requirement and Metric/Deliverable	Required Due Date	Committed Due Date	Milestone Status	Reviewer Status	AVs Awarded
	Module 1 - Major risks to implementation and mitigation strategies	Ongoing	N/A	In Process	Pass & Ongoing	N/A



Print			Worth Count	ry mitiative - Samaritan -	r roject 3.b.i	
Enter Reviewer Comment						
Module 2 - Project Implementation Speed	Ongoing	N/A	In Process	Pass & Ongoing	0.00	
Enter Reviewer Comment						
Module 3 - Patient Engagement Speed	Ongoing	N/A	In Process	Pass & Ongoing	1	
Enter Reviewer Comment						
Total Control of the					1.00	

	Domain 1 Project Prescribed Milestones Project 3.b.i					
AV Driving	Project Requirement and Metric/Deliverable	Required Due Date	Committed Due Date	Milestone Status	Reviewer Status	AVs Awarded
	Implement program to improve management of cardiovascular disease using evidence-based strategies in the ambulatory and community care setting.			In Process	Pass & Ongoing	N/A
	Enter Revie	wer Commer	nt			
	2. Ensure that all PPS safety net providers are actively connected to EHR systems with local health information exchange/RHIO/SHIN-NY and share health information among clinical partners, including direct exchange (secure messaging), alerts and patient record look up, by the end of DY 3.			In Process	Pass & Ongoing	N/A
	Enter Reviewer Comment					
	3. Ensure that EHR systems used by participating safety net providers meet Meaningful Use and PCMH Level 3 standards and/or APCM by the end of Demonstration Year 3.			In Process	Pass & Ongoing	N/A
	Enter Reviewer Comment					



Print			North Count	ry Initiative - Samaritan -	Project 3.b.i	
4. Use EHRs or other technical platforms to track all patients engaged in this project.	3/31/2017	3/31/2017	Completed	Pass & Complete	N/A	
Enter Revie	wer Commen	nt				
5. Use the EHR to prompt providers to complete the 5 A's of tobacco control (Ask, Assess, Advise, Assist, and Arrange).			In Process	Pass & Ongoing	N/A	
Enter Revie	wer Commen	rt				
6. Adopt and follow standardized treatment protocols for hypertension and elevated cholesterol.	3/31/2017	3/31/2017	Completed	Pass & Complete	N/A	
Enter Revie	wer Commen	rt				
7. Develop care coordination teams including use of nursing staff, pharmacists, dieticians and community health workers to address lifestyle changes, medication adherence, health literacy issues, and patient self-efficacy and confidence in self-management.	3/31/2017	3/31/2017	Completed	Pass & Complete	N/A	
Enter Reviewer Comment						
8. Provide opportunities for follow-up blood pressure checks without a copayment or advanced appointment.			In Process	Pass & Ongoing	N/A	
Enter Reviewer Comment						
9. Ensure that all staff involved in measuring and recording blood pressure are using correct measurement techniques and equipment.	3/31/2017	3/31/2017	Completed	Pass & Complete	N/A	
Enter Reviewer Comment						
10. Identify patients who have repeated elevated blood pressure readings in the medical record but do not have a diagnosis of hypertension and schedule them for a hypertension visit.			In Process	Pass & Ongoing	N/A	
Enter Reviewer Comment						



Print

11. 'Prescribe once-daily regimens or fixed-dose combination pills when appropriate.	3/31/2017	3/31/2017	Completed	Pass & Complete	N/A
Enter Revie	ewer Commen	nt			
12. Document patient driven self-management goals in the medical record and review with patients at each visit.			In Process	Pass & Ongoing	N/A
Enter Revie	wer Commen	rt			
13. Follow up with referrals to community based programs to document participation and behavioral and health status changes.			In Process	Pass & Ongoing	N/A
Enter Reviewer Comment					
14. Develop and implement protocols for home blood pressure monitoring with follow up support.	3/31/2017	3/31/2017	Completed	Pass & Complete	N/A
Enter Reviewer Comment					
15. Generate lists of patients with hypertension who have not had a recent visit and schedule a follow up visit.	3/31/2017	3/31/2017	Completed	Pass & Complete	N/A
Enter Reviewer Comment					
16. Facilitate referrals to NYS Smoker's Quitline.	3/31/2017	3/31/2017	Completed	Pass & Complete	N/A
Enter Reviewer Comment					
17. Perform additional actions including "hot spotting" strategies in high risk neighborhoods, linkages to Health Homes for the highest risk			In Process	Pass & Ongoing	N/A
Enter Reviewer Comment					
18. Adopt strategies from the Million Hearts Campaign.	3/31/2017	3/31/2017	Completed	Pass & Complete	N/A



Print					
Enter Reviewer Comment					
19. Form agreements with the Medicaid Managed Care organizations			Dans & Ourseline		N1 / A
serving the affected population to coordinate services under this project.			In Process	Pass & Ongoing	N/A
Enter Reviewer Comment					
20. Engage a majority (at least 80%) of primary care providers in this	2/21/2017	3/31/2017	Completed	Pass & Complete	NI /A
project.	3/31/2017	3/31/2017	Completed	Pass & Complete	N/A
Enter Reviewer Comment					
Total					0.00

	Domain 3 Pay for Performance and Pay for Reporting				
AV Driving	Measure	Reviewer Status	AVs Awarded		
	Aspirin Use	Pass & Ongoing	0.5		
P4R Measure DY3Q2					
	Discussion of Risks and Benefits of Aspirin Use	Pass & Ongoing	0.5		
	P4R Measure DY3Q2				
	Controlling High Blood Pressure	Pass & Ongoing	1		
	P4R Measure DY3Q2				
	Flu Shots for Adults Ages 18 – 64	Pass & Ongoing	1		
	P4R Measure DY3Q2				



Print

Time		
Health Literacy (QHL13, 14, and 16)	Pass & Ongoing	1
P4R Measure DY3Q2		
Medical Assistance with Smoking and Tobacco Use Cessation - Advised to Quit	Pass & Ongoing	0.3333333
P4R Measure DY3Q2		
Medical Assistance with Smoking and Tobacco Use Cessation - Discussed Cessation Medication	Pass & Ongoing	0.3333333
P4R Measure DY3Q2		
Medical Assistance with Smoking and Tobacco Use Cessation - Discussed Cessation Strategies	Pass & Ongoing	0.3333333
P4R Measure DY3Q2		
Statin Therapy for Patients with Cardiovascular Disease - Received Statin Therapy	Pass & Ongoing	0.5
P4R Measure DY3Q2		
Statin Therapy for Patients with Cardiovascular Disease - Statin Adherence 80%	Pass & Ongoing	0.5
P4R Measure DY3Q2		
Prevention Quality Indicator # 8 (Heart Failure) ±	Pass & Ongoing	1
P4R Measure in DY3Q2		
Prevention Quality Indicator # 7 (HTN) ±	Pass & Ongoing	1



Save & Return

Achievement Value (AV) Scorecard DY3, Q2 July 1, 2017 - September 30, 2017 (Payment Quarter)

North Country Initiative - Samaritan - Project 3.b.i

Print

P4R Measure DY3Q2

Total

North Country Initiative - Samaritan - Project 3.b.i

8.00



Print

Achievement Value (AV) Scorecard DY3, Q2 July 1, 2017 - September 30, 2017 (Payment Quarter)

North Country Initiative - Samaritan - Project 3.c.i

Project Snapshot					
Project Domain   Clinical Improvement Projects (Domain 3)					
Project ID	3.c.i				
Project Title	Evidence-based strategies for disease management in high risk/affected populations. (adult only)				

Payment Snapshot	
DY3, Q2 Payment Available	\$ 728,418
DY3, Q2 Payment Earned	\$ 728,418

Domain	Component	Review Status	AVs Available	Net AVs Awarded	Percentage AV	Domain Funding % (DY3)	Domain Funding % (DY3, Q2)	Payment Available (\$)	Net Payment Earned (\$)	
	Domain 1 Organizational	Complete	5.00	5.00	100%					
Domain 1	Project Implementation Speed	N/A	0.00	0.00	0%	40%	40%	40%	291,367	291,367
	Patient Engagement Speed	Complete	1.00	1.00	100%					
	Domain 1 Subtotal		6.00	6.00	100%	40%	40%	291,367	291,367	
Domain 3	Domain 3 Pay for Reporting (P4R)	Complete	6.00	6.00	100%	10%	60%	437,051	437,051	
Domain 5	Domain 3 Pay for Performance (P4P)	Complete	0.00	0.00	N/A	50%	0%	-	-	
	Domain 2 Subtotal		6.00	6.00	100%	60%	60%	437,051	437,051	
	Total	Complete	12.00	12.00	100%	100%	100%	728,418	728,418	

Total Project 3.c.i AVs Awarded: 12 out of 12

### **Hide Reviewer Comments**

I		Domain 1 Project Milestones Project 3.c.i								
	AV Driving	Project Requirement and Metric/Deliverable	Required Due Date	Committed Due Date	Milestone Status	Reviewer Status	AVs Awarded			
		Module 1 - Major risks to implementation and mitigation strategies	Ongoing	N/A	In Process	Pass & Ongoing	N/A			



1	Print								
	Enter Reviewer Comment								
	Module 2 - Project Implementation Speed	Ongoing	N/A	In Process	Pass & Ongoing	0.00			
	Enter Reviewer Comment								
	Module 3 - Patient Engagement Speed	Ongoing	N/A	In Process	Pass & Ongoing	1			
	Enter Revie	ewer Commen	t						
	Total								

	Domain 1 Project Prescribed Milestones Project 3.c.i									
AV Driving	ng Project Requirement and Metric/Deliverable Committed Due Date Status			Reviewer Status	AVs Awarded					
	1. Implement evidence-based best practices for disease management, specific to diabetes, in community and ambulatory care settings.			Pass & Ongoing	N/A					
	Enter Reviewer Commer	Enter Reviewer Comment								
	2. Engage at least 80% of primary care providers within the PPS in the implementation of disease management evidence-based best practices.	3/31/2017	Completed	Pass & Complete	N/A					
	Enter Reviewer Comment									
	3. Develop care coordination teams (including diabetes educators, nursing staff, behavioral health providers, pharmacy, community health workers, and Health Home care managers) to improve health literacy, patient self-efficacy, and patient self-management.	3/31/2017	Completed	Pass & Complete	N/A					
	Enter Reviewer Commer	nt								
	4. Develop "hot spotting" strategies, in concert with Health Homes, to implement programs such as the Stanford Model for chronic diseases in high risk neighborhoods.	3/31/2017	Completed	Pass & Complete	N/A					



Print

Enter Reviewer Comment							
5. Ensure coordination with the Medicaid Managed Care organizations serving the target population.	anizations serving the target Pass & Ongoing						
Enter Reviewer Commer	nt						
6. Use EHRs or other technical platforms to track all patients engaged in this project.	3/31/2017	Completed	Pass & Complete	N/A			
Enter Reviewer Comment							
7. Meet Meaningful Use and PCMH Level 3 standards and/or APCM by the end of Demonstration Year 3 for EHR systems used by participating safety net providers.			Pass & Ongoing	N/A			
Enter Reviewer Comment							
Total				0.00			

	Domain 3 Pay for Performance and Pay for Reporting								
AV Driving	Measure	Reviewer Status	AVs Awarded						
	Comprehensive Diabetes Care: Hemoglobin A1c (HbA1c) Poor Control (>9.0%) ±	Pass & Ongoing	1						
	P4R Measure in DY3Q2								
	Comprehensive Diabetes screening – All Four Tests (HbA1c, lipid profile, dilated eye exam, nephropathy monitor)	Pass & Ongoing	1						
	P4R Measure in DY3Q2								
	Flu Shots for Adults Ages 18 – 64	Pass & Ongoing	1						
	P4R Measure in DY3Q2								

#### Save & Return

Achievement Value (AV) Scorecard DY3, Q2 July 1, 2017 - September 30, 2017 (Payment Quarter)

North Country Initiative - Samaritan - Project 3.c.i

### Print Health Literacy (QHL13, 14, and 16) Pass & Ongoing 1 P4R Measure in DY3Q2 Medical Assistance with Smoking and Tobacco Use Cessation - Advised to Quit Pass & Ongoing 0.3333333 P4R Measure in DY3Q2 Medical Assistance with Smoking and Tobacco Use Cessation - Discussed Cessation Medication Pass & Ongoing 0.3333333 P4R Measure in DY3Q2 Medical Assistance with Smoking and Tobacco Use Cessation - Discussed Cessation Strategies Pass & Ongoing 0.3333333 P4R Measure in DY3Q2 Prevention Quality Indicator # 1 (DM Short term complication) ± Pass & Ongoing 1 P4R Measure in DY3Q2 Total 6.00



Print

Achievement Value (AV) Scorecard DY3, Q2 July 1, 2017 - September 30, 2017 (Payment Quarter)

North Country Initiative - Samaritan - Project 3.c.ii

	Project Snapshot								
<b>Project Domain</b>	Clinical Improvement Projects (Domain 3)								
Project ID 3.c.ii									
	Implementation of evidence-based strategies in								
Project Title	the community to address chronic disease-primary								
	and secondary prevention strategies (adult only).								

Payment Snapshot	
DY3, Q2 Payment Available	\$ 722,325
DY3, Q2 Payment Earned	\$ 722,325

	3.c.ii Scoresheet									
Domain	Component	Review Status	AVs Available	Net AVs Awarded	Percentage AV	Domain Funding % (DY3)	Domain Funding % (DY3, Q2)	Payment Available (\$)	Net Payment Earned (\$)	
	Domain 1 Organizational	Complete	5.00	5.00	100%	40%	40%	40%	288,930	288,930
Domain 1	Project Implementation Speed	N/A	0.00	0.00	0%					
	Patient Engagement Speed	Complete	1.00	1.00	100%					
	Domain 1 Subtotal		6.00	6.00	100%	40%	40%	288,930	288,930	
Domain 3	Domain 3 Pay for Reporting (P4R)	Complete	6.00	6.00	100%	10%	60%	433,395	433,395	
Domain 5	Domain 3 Pay for Performance (P4P)	Complete	0.00	0.00	N/A	50%	0%	-	-	
Domain 3 Subtotal			6.00	6.00	100%	60%	60%	433,395	433,395	
	Total	Complete	12.00	12.00	100%	100%	100%	722,325	722,325	

Total Project 3.c.ii AVs Awarded: 12 out of 12

### **Hide Reviewer Comments**

I		Domain 1 Project Milestones Project 3.c.ii								
	AV Driving	Project Requirement and Metric/Deliverable	Required Due Date	Committed Due Date	Milestone Status	Reviewer Status	AVs Awarded			
		Module 1 - Major risks to implementation and mitigation strategies	Ongoing	N/A	In Process	Pass & Ongoing	N/A			



Print			North Count	y mitiative - Samantan - I	rioject 3.c.n				
Enter Reviewer Comment									
Module 2 - Project Implementation Speed	9/30/2016	9/30/2017	Completed	Pass & Ongoing	0.00				
Enter Reviewer Comment									
Module 3 - Patient Engagement Speed	Ongoing	N/A	In Process	Pass & Ongoing	1				
Enter Revie	ewer Commen	t							
Total					1.00				

	Domain 1 Project Prescribed Milestones Project 3.c.ii							
AV Driving	Project Requirement and Metric/Deliverable	Required Due Date	Committed Due Date	Milestone Status	Reviewer Status	AVs Awarded		
	1. Implement Center for Disease Control (CDC)-recognized National Diabetes Prevention Programs (NDPP) and/or create partnerships with community sites to refer patients to CDC-recognized programs.	9/30/2016	9/30/2016	Completed	Pass & Complete	N/A		
	Enter Reviewer Comment							
	2. Use EHRs or other technical platforms to track all patients engaged in this project.	9/30/2016	9/30/2016	Completed	Pass & Complete	N/A		
	Enter Reviewer Comment							
	3. Identify high-risk patients (including those at risk for onset of diabetes or with pre-diabetes) and establish referral process to institutional or community NDPP delivery sites.	9/30/2016	9/30/2016	Completed	Pass & Complete	N/A		
	Enter Reviewer Comment							
	4. Ensure collaboration with PCPs and program sites to monitor progress and provide ongoing recommendations.	9/30/2016	9/30/2016	Completed	Pass & Complete	N/A		



	Print			North Counti	y Initiative - Samaritan - I	Project 3.c.ii
	Enter Reviewer Comment					
	5. Establish lifestyle modification programs including diet, tobacco use, and exercise and medication compliance.	9/30/2016	9/30/2016	Completed	Pass & Complete	N/A
	Enter Reviewer Comment					
	6. Ensure coordination with Medicaid Managed Care organizations and Health Homes for eligible/involved patients. providers.	9/30/2016	9/30/2016	Completed	Pass & Complete	N/A
Enter Reviewer Comment						
	Total					0.00

	Domain 3 Pay for Performance and Pay for Reporting						
AV Driving	Measure	Reviewer Status	AVs Awarded				
	Comprehensive Diabetes Care: Hemoglobin A1c (HbA1c) Poor Control (>9.0%) ±	Pass & Ongoing	1				
	P4R Measure in DY3Q2						
	Comprehensive Diabetes screening – All Four Tests (HbA1c, lipid profile, dilated eye exam, nephropathy monitor)	Pass & Ongoing	1				
	P4R Measure in DY3Q2						
	Flu Shots for Adults Ages 18 – 64	Pass & Ongoing	1				
	P4R Measure in DY3Q2						
	Health Literacy (QHL13, 14, and 16)	Pass & Ongoing	1				
	P4R Measure in DY3Q2		_				



Save & Return

	Print North Counti	ry Initiative - Samaritan -	Project 3.c.ii			
	Medical Assistance with Smoking and Tobacco Use Cessation - Advised to Quit	Pass & Ongoing	0.3333333			
	P4R Measure in DY3Q2					
	Medical Assistance with Smoking and Tobacco Use Cessation - Discussed Cessation Medication	Pass & Ongoing	0.3333333			
	P4R Measure in DY3Q2					
	Medical Assistance with Smoking and Tobacco Use Cessation - Discussed Cessation Strategies	Pass & Ongoing	0.3333333			
	P4R Measure in DY3Q2					
	Prevention Quality Indicator # 1 (DM Short term complication) ±	Pass & Ongoing	1			
P4R Measure in DY3Q2						
	Total					



Print

Achievement Value (AV) Scorecard DY3, Q2 July 1, 2017 - September 30, 2017 (Payment Quarter)

North Country Initiative - Samaritan - Project 4.a.iii

	Project Snapshot						
<b>Project Domain</b> Domain 4: Population-wide Projects: New York's							
Project ID 4.a.iii							
Project Title	Strengthen Mental Health and Substance Abuse Infrastructure Across Systems						


Payment Snapshot	
DY3, Q2 Payment Available	\$ 555,635
DY3, Q2 Payment Earned	\$ 555,635

	4.a.iii Scoresheet																													
Domain	Component	Review Status	AVs Available	Net AVs Awarded	Percentage AV	Domain Funding % (DY3)	Domain Funding % (DY3, Q2)	Payment Available (\$)	Net Payment Earned (\$)																					
	Domain 1 Organizational	Complete	5.00	5.00	100%	40%	40%	40% 40%																						
Domain 1	Project Implementation Speed	N/A	0.00	0.00	0%				40%	40%	40%	40%	40%	40%	40%	40%	40%	40% 40	40%	40%	40%	40%	40%	40%	40%	40%	40%	40%	222,254	222,254
	Patient Engagement Speed	N/A	0.00	0.00	0%																									
	Domain 1 Subtotal		5.00	5.00	100%	40%	40%	222,254	222,254																					
Domain 4	Domain 4 Pay for Reporting (P4R)	Complete	11.00	11.00	100%	60%	60%	333,381	333,381																					
Domain 4	Domain 4 Pay for Performance (P4P)	N/A	N/A	N/A	N/A	0%	0%	-	-																					
	Domain 4 Subtotal		11.00	11.00	100%	60%	60%	333,381	333,381																					
	Total	Complete	16.00	16.00	100%	100%	100%	555,635	555,635																					

Total Project 4.a.iii AVs Awarded: 16 out of 16

### **Hide Reviewer Comments**

Domain 4 Pay for Performance and Pay for Reporting Project 4.a.iii (all Milestones are P4R in DY2)						
AV Driving	Measure	Reviewer Status	AVs Awarded			
	Age-adjusted preventable hospitalizations rate per 10,000 - Aged 18+ years – Ratio of Hispanics to White non- Hispanics	Pass & Ongoing	1			





Print

fine and the second	Print		
	Enter Reviewer Comment		
	Age-adjusted suicide death rate per 100,000	Pass & Ongoing	1
	Enter Reviewer Comment		
	Percentage of adults with health insurance - Aged 18- 64 years	Pass & Ongoing	1
	Enter Reviewer Comment		
	Percentage of premature death (before age 65 years)	Pass & Ongoing	1
	Enter Reviewer Comment		
	Percentage of premature death (before age 65 years) – Ratio of Black non-Hispanics to White non-Hispanics	Pass & Ongoing	1
	Enter Reviewer Comment		
	Percentage of premature death (before age 65 years) – Ratio of Hispanics to White non-Hispanics	Pass & Ongoing	1
	Enter Reviewer Comment		
	Age-adjusted percentage of adult binge drinking during the past month	Pass & Ongoing	1
	Enter Reviewer Comment		
	Age-adjusted percentage of adults who have a regular health care provider - Aged 18+ years	Pass & Ongoing	1
	Enter Reviewer Comment		



Save & Return

Achievement Value (AV) Scorecard DY3, Q2 July 1, 2017 - September 30, 2017 (Payment Quarter)

North Country Initiative - Samaritan - Project 4.a.iii

### Print

Age-adjusted percentage of adults with poor mental health for 14 or more days in the last month	Pass & Ongoing	1			
Enter Reviewer Comment					
Age-adjusted preventable hospitalizations rate per 10,000 - Aged 18+ years	Pass & Ongoing	1			
Enter Reviewer Comment					
Age-adjusted preventable hospitalizations rate per 10,000 - Aged 18+ years – Ratio of Black non-Hispanics to White non-Hispanics	Pass & Ongoing	1			
Enter Reviewer Comment					
Total		11.00			



Print

Achievement Value (AV) Scorecard DY3, Q2 July 1, 2017 - September 30, 2017 (Payment Quarter)

North Country Initiative - Samaritan - Project 4.b.ii

Project Snapshot				
<b>Project Domain</b> Domain 4: Population-wide Projects: New York's				
Project ID 4.b.ii				
	Increase Access to High Quality Chronic Disease			
Project Title Preventive Care and Management in Both Clini				
	and Community Settings			


Payment Snapshot	
DY3, Q2 Payment Available	\$ 472,290
DY3, Q2 Payment Earned	\$ 472,290

4.b.ii Scoresheet									
Domain	Component	Review Status	AVs Available	Net AVs Awarded	Percentage AV	Domain Funding % (DY3)	Domain Funding % (DY3, Q2)	Payment Available (\$)	Net Payment Earned (\$)
	Domain 1 Organizational	Complete	5.00	5.00	100%	40%	40%	188,916	188,916
Domain 1	Project Implementation Speed	N/A	0.00	0.00	0%				
	Patient Engagement Speed	N/A	0.00	0.00	0%				
Domain 1 Subtotal			5.00	5.00	100%	40%	40%	188,916	188,916
Domain 4	Domain 4 Pay for Reporting (P4R)	Complete	17.00	17.00	100%	60%	60%	283,374	283,374
	Domain 4 Pay for Performance (P4P)	N/A	N/A	N/A	N/A	0%	0%	-	-
Domain 4 Subtotal			17.00	17.00	100%	60%	60%	283,374	283,374
Total Complete		22.00	22.00	100%	100%	100%	472,290	472,290	

Total Project 4.b.ii AVs Awarded: 22 out of 22


### **Hide Reviewer Comments**

Domain 4 Pay for Performance and Pay for Reporting					
AV Driving	Measure	Reviewer Status	AVs Awarded		
	Percentage of premature death (before age 65 years)	Pass & Ongoing	1		





	Print North Country	ry Initiative - Samaritan - I	Project 4.b.ii			
	Enter Reviewer Comment					
	Percentage of premature death (before age 65 years) – Ratio of Black non-Hispanics to White non-Hispanics	Pass & Ongoing	1			
	Enter Reviewer Comment					
	Percentage of premature death (before age 65 years) – Ratio of Hispanics to White non-Hispanics	Pass & Ongoing	1			
	Enter Reviewer Comment					
	Age-adjusted preventable hospitalizations rate per 10,000 - Aged 18+ years	Pass & Ongoing	1			
	Enter Reviewer Comment					
	Age-adjusted preventable hospitalizations rate per 10,000 - Aged 18+ years – Ratio of Black non-Hispanics to White non-Hispanics	Pass & Ongoing	1			
	Enter Reviewer Comment					
	Age-adjusted preventable hospitalizations rate per 10,000 - Aged 18+ years – Ratio of Hispanics to White non-Hispanics	Pass & Ongoing	1			
	Enter Reviewer Comment					
	Percentage of adults with health insurance - Aged 18- 64 years	Pass & Ongoing	1			
	Enter Reviewer Comment					
	Age-adjusted percentage of adults who have a regular health care provider - Aged 18+ years	Pass & Ongoing	1			
	Enter Reviewer Comment					





Achievement Value (AV) Scorecard DY3, Q2 July 1, 2017 - September 30, 2017 (Payment Quarter)

North Country Initiative - Samaritan - Project 4.b.ii

### Print Pass & Ongoing Percentage of adults who are obese 1 Enter Reviewer Comment Percentage of children and adolescents who are obese Pass & Ongoing 1 Enter Reviewer Comment Percentage of cigarette smoking among adults Pass & Ongoing 1 Enter Reviewer Comment Percentage of adults who receive a colorectal cancer screening based on the most recent guidelines - Aged 50-Pass & Ongoing 1 75 years Enter Reviewer Comment Asthma emergency department visit rate per 10,000 Pass & Ongoing 1 Enter Reviewer Comment Asthma emergency department visit rate per 10,000 - Aged 0-4 years Pass & Ongoing 1 Enter Reviewer Comment Age-adjusted heart attack hospitalization rate per 10,000 Pass & Ongoing 1 Enter Reviewer Comment Rate of hospitalizations for short-term complications of diabetes per 10,000 - Aged 6- 17 years Pass & Ongoing 1



Save & Return

	Print	,				
	Enter Reviewer Comment					
	Rate of hospitalizations for short-term complications of diabetes per 10,000 – Aged 18+ years	Pass & Ongoing	1			
	Enter Reviewer Comment					
Total			17.00			