

Achievement Value (AV) Scorecard Community Care of Brooklyn

	General Instructions	
Step	Description/Link	Image
1. Enable Content	Click "Enable Content" at the top of the screen to enable macros.	SECURITY WARNING Macros have been disabled. Enable Content
2. Review AV Scorecard Overview	The AV scorecard Overview is a summary of the report	Click to Access AV Scorecard Overview

	Functionality	
Step	Description/Link	Image
1. Print	All tabs include a print button in the upper left hand corner. The AV Scorecard Overview tab also includes a "Print All" button which will print all relevany reports.	Print All
Access Detailed Project Reports and return to AV Scorecard Overview	The AV Scorecard Overview tab is the landing page from which detailed project reports can be viewed. From the AV Scorecard Overview" click the relevant project button to access the project tab. From the project tab click "Save and Return" to access the AV Scorecard Overview	Project Link (click on the purple flink below to access each biodividual project report) Domain 1- Organizations (All Projects) AV Adjustments (column 1) 2 a 1 2 a 18 2 a 18 2 a 19 2 a 19 2 a 19 2 a 19
3. Show or Hide reviewer comments	Each project tab includes a Show/Hide Reviewer Comments button on the left hand side of the screen. Click "Show Reviewer Comments" to show comments and "Hide Reviewer Comments" to hide comments.	Hide Reviewer Comments



Print Summary

Print All


Achievement Value (AV) Scorecard
Community Care of Brooklyn

	PPS Information
Quarter	DY3, Q4 January 1, 2018 - March 31, 2018 (Payment Quarter)
PPS	Community Care of Brooklyn
PPS Number	33

4	Achievement Value (AV) Scorecard Summary										
Project Link (click on the purple link below to access		AV [Data		Payme	ent Data					
each individual project report)	AVs Available	AVs Awarded	AV Adjustment	Net AVs Awarded	DY3, Q4 Payment Available	DY3, Q4 Payment Earned					
Domain I Organizational (All Projects)	5.00	5.00	0.00	5.00	_	nds are embedded oject's payment					
2.a.i	29.00	22.69	0.00	22.69	\$ 7,616,501	\$ 3,654,107					
2.a.iii	30.00	23.63	0.00	23.63	\$ 5,970,159	\$ 2,856,674					
2.b.iii	29.00	22.83	0.00	22.83	\$ 5,430,103	\$ 2,639,633					
2.b.iv	29.00	22.83	0.00	22.83	\$ 5,384,209	\$ 2,617,324					
3.a.i	17.00	10.93	0.00	10.93	\$ 3,295,362	\$ 2,054,978					
3.b.i	15.00	14.90	0.00	14.90	\$ 2,445,806	\$ 2,431,830					
3.d.ii	12.00	10.00	0.00	10.00	\$ 2,649,525	\$ 1,810,509					
3.g.i	12.00	12.00	0.00	12.00	\$ 2,823,956	\$ 2,823,956					
4.a.iii	16.00	16.00	0.00	16.00	\$ 1,878,959	\$ 1,878,959					



Print Summary Print All					A		(AV) Scorecard are of Brooklyn
4.c.ii	16.00	16.00	0.00	16.00	\$	1,810,080	\$ 1,810,080
AV Adjustments (Column F)							
Total	205.00	171.82	0.00	171.82	\$	39,304,660	\$ 24,578,050





Print

Do	main I Organizati	onal Scoresheet				
Domain I Organizational	Review Status	AVs Available	AVs Awarded	Adjustments	Net AVs	AV Percentage
Workforce Strategy	Complete	1.00	1.00	0.00	1.00	100%
Section 01 - Budget	Complete	1.00	1.00	0.00	1.00	100%
Section 02 - Governance	Complete	1.00	1.00	0.00	1.00	100%
Section 03 - Financial Sustainability	Complete	1.00	1.00	0.00	1.00	100%
Section 04 - Cultural Competency & Health Literacy	Complete	1.00	1.00	0.00	1.00	100%
Section 05 - IT Systems and Processes	Complete	N/A	N/A	N/A	N/A	N/A
Section 06 - Performance Reporting	Complete	N/A	N/A	N/A	N/A	N/A
Section 07 - Practitioner Engagement	Complete	N/A	N/A	N/A	N/A	N/A
Section 08 - Population Health Management	Complete	N/A	N/A	N/A	N/A	N/A
Section 09 - Clinical Integration	Complete	N/A	N/A	N/A	N/A	N/A
Section 10 - General Project Reporting	Complete	N/A	N/A	N/A	N/A	N/A

	Workforce Strategy							
	•							
Workforce Strategy Budget Updates		Workforce Strategy Spending (Baseline)	Ongoing	N/A	Completed			



	Define target workforce state (in line with DSRIP program's goals)	N/A	N/A	In Process	Pass & Ongoing
	Create a workforce transition roadmap for achieving defined target workforce	N/A	N/A	In Process	Pass & Ongoing
dditional Vorkforce trategy	3. Perform detailed gap analysis between current state assessment of workforce and projected future state	N/A	N/A	In Process	Pass & Ongoing
Budget					
pdates non AV- riving)	4. Produce a compensation and benefit analysis, covering impacts on both retrained and redeployed staff, as well as new hires, particularly focusing on full and partial placements	6/30/2016	N/A	Completed	Pass & Complete
	5. Develop training strategy	9/30/2016	N/A	Completed	Pass & Complete
	Major Risks to Implementation & Risk Mitigation Strategies	N/A	N/A	In Process	Pass & Ongoing



		Major Dependencies on Organizational Workstreams	N/A	N/A	In Process	
Additional		Roles and Responsibilities	N/A	N/A	In Process	
Workforce Strategy Topic Areas		Key Stakeholders	N/A	N/A	In Process	N/A
		IT Expectations	N/A	N/A	In Process	
		Dragrass Danasting	NI/A	N/A	In Dragge	
	•	Progress Reporting	N/A	N/A	In Process	
			Total			1

			Section 01 -	Budget			
Process Measure	AV Driving	Milestone	Required Due Date	Committed Due Date	Milestone Status	Reviewer Status	AV Awarded
		Module 1.1 - PPS Budget Report (Baseline)	Ongoing	N/A	Completed	Pass & Complete	
		Module 1.2 - PPS Budget Report (Quarterly	Ongoing	N/A	In Process	Pass & Ongoing	



Save & Return Achievement Value (AV) Scorecard DY3, Q4 January 1, 2018 - March 31, 2018 (Payment Community Care of Brooklyn - Domain 1 Organizational AVs Print Quarterly Project Reports, Module 1.3 - PPS Flow of Funds (Baseline) Ongoing N/A Completed Project 1 **Budget** and Flow of N/A Quarterly Progress Reports N/A In Process

	Section 02 - Governance					
		Finalize governance structure and sub- committee structure	9/30/2015	N/A	Completed	
Governance Structure		Establish a clinical governance structure, including clinical quality committees for each DSRIP project	12/31/2015	N/A	Completed	
Updates						
		3. Finalize bylaws and policies or Committee Guidelines where applicable	9/30/2015	N/A	Completed	

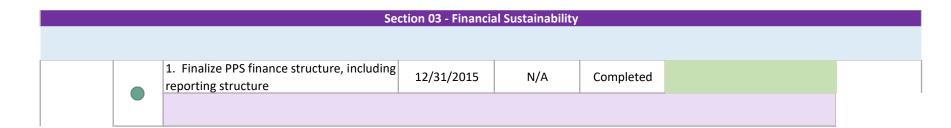


Governance		Establish governance structure reporting and monitoring processes	12/31/2015	N/A	Completed	Pass & Complete	
Jpdate							
	•	5. Finalize community engagement plan, including communications with the public and non-provider organizations (e.g. schools, churches, homeless services,	N/A	N/A	Completed	Pass & Complete	
		6. Finalize partnership agreements or contracts with CBOs	N/A	N/A	Completed	Pass & Complete	
Additional -							
Nilestones	•	7. Finalize agency coordination plan aimed at engaging appropriate public sector agencies at state and local levels (e.g. local departments of health and	N/A	N/A	Completed	Pass & Complete	N/A
riving)							
		8. Finalize workforce communication and engagement plan	N/A	N/A	In Process	Pass & Ongoing	
		9. Inclusion of CBOs in PPS Implementation	N/A	N/A	Completed	Pass & Complete	
		Major Risks to Implementation & Risk Mitigation Strategies	N/A	N/A	In Process	Pass & Ongoing	



Print

_		Major Dependencies on Organizational Workstreams	N/A	N/A	In Process	
	•	Roles and Responsibilities	N/A	N/A	In Process	
Additional Governance -						
Topic Areas	•	Key Stakeholders	N/A	N/A	In Process	111/7
		IT Expectations	N/A	N/A	In Process	
•		Progress Reporting	N/A	N/A	In Process	





Print

	2. Perform network financial health current state assessment and develop financial sustainability strategy to address key issues.	3/31/2016	N/A	Completed	Pass & Complete
Financial					
Stability Update	3. Finalize Compliance Plan consistent with New York State Social Services Law 363-d	12/31/2015	N/A	Completed	Pass & Complete
	4. Develop a Value Based Needs Assessment "VNA"	3/31/2017	N/A	Completed	Pass & Complete
	Major Risks to Implementation & Risk Mitigation Strategies	N/A	N/A	In Process	Pass & Ongoing
	Major Dependencies on Organizational Workstreams	N/A	N/A	In Process	Pass & Ongoing
	Roles and Responsibilities	N/A	N/A	In Process	Pass & Ongoing
Additional Financial					
Stability Topic Areas	Key Stakeholders	N/A	N/A	In Process	Pass & Ongoing
				-	



PHIIIL					
	IT Expectations	N/A	N/A	In Process	Pass & Ongoing
	Progress Reporting	N/A	N/A	In Process	Pass & Ongoing
		Total			

		Section 04	- Cultural Compe	tency & Health	Literacy		
Process Measure	AV Driving	Milestone	Required Due Date	Committed Due Date	Milestone Status	Reviewer Status	AV Awarded
		Finalize cultural competency / health literacy strategy.	12/31/2015	N/A	Completed	Pass & Complete	
Cultural	Cultural						
Competency /Health Literacy		2. Develop a training strategy focused on addressing the drivers of health disparities (beyond the availability of language-appropriate material).	6/30/2016	N/A	Completed	Pass & Complete	1
		Major Risks to Implementation & Risk Mitigation Strategies	N/A	N/A	In Process	Pass & Ongoing	
		Major Dependencies on Organizational Workstreams	N/A	N/A	In Process	Pass & Ongoing	



						T
Additional Cultural Competency /Health Literacy		Roles and Responsibilities	N/A	N/A	In Process	
	•	Key Stakeholders	N/A	N/A	In Process	111/7
Topic Areas						
		IT Expectations	N/A	N/A	In Process	
		Progress Reporting	N/A	N/A	In Process	

	Sect	tion 05 - IT Systen	ns and Processe	S	
	Perform current state assessment of IT				
•	capabilities across network, identifying any critical gaps, including readiness for data sharing and the implementation of interoperable IT platform(s).	3/31/2017	N/A	Complete	
	Develop an IT Change Management Strategy.	N/A	N/A	In Process	



Print

IT Sustana	,				
IT Systems and Processes	 Develop roadmap to achieving clinical data sharing and interoperable systems across PPS network 	N/A	N/A	In Process	Pass & Ongoing
	 Develop a specific plan for engaging attributed members in Qualifying Entities 	3/31/2017	N/A	Complete	Pass & Complete
	5. Develop a data security and confidentiality plan.	6/30/2016	N/A	Complete	Pass & Complete
	'				
	Major Risks to Implementation & Risk Mitigation Strategies	N/A	N/A	In Process	Pass & Ongoing
	Major Dependencies on Organizational Workstreams	N/A	N/A	In Process	Pass & Ongoing
Additional IT Systems and	Roles and Responsibilities	N/A	N/A	In Process	Pass & Ongoing
Processes Topic Areas					
	Key Stakeholders	N/A	N/A	In Process	Pass & Ongoing
	,				

Save & Return

	Progress Reporting	N/A	N/A	In Process	Pass & Ongoing	
Total						

		Sec	ction 06 - Perforn	nance Reporting			
Process Measure	AV Driving	Milestone	Required Due Date	Committed Due Date	Milestone Status	Reviewer Status	AV Awarded
	•	Establish reporting structure for PPS-wide performance reporting and communication.	9/30/2016	N/A	Completed	Pass & Complete	N/A
Performanc e Reporting	•	2. Develop training program for organizations and individuals throughout the network, focused on clinical quality and performance reporting.	N/A	N/A	In Process	Pass & Ongoing	N/A
		Major Risks to Implementation & Risk Mitigation Strategies	N/A	N/A	In Process	Pass & Ongoing	
		Major Dependencies on Organizational Workstreams	N/A	N/A	In Process	Pass & Ongoing	
		Roles and Responsibilities	N/A	N/A	In Process	Pass & Ongoing	

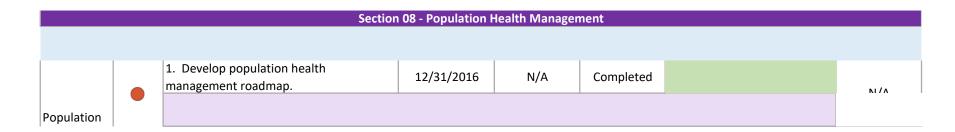


	Print				Community Co	are of Brooklyn - Domain 1 Orgo	anizational AV
Additional Performanc							N/A
e Reporting Topic Areas		Key Stakeholders	N/A	N/A	In Process	Pass & Ongoing	IN/A
		IT Expectations	N/A	N/A	In Process	Pass & Ongoing	
		Progress Reporting	N/A	N/A	In Process	Pass & Ongoing	
			Total				0

		Sec	tion 07 - Practitio	ner Engagement	:		
Process Measure	AV Driving	Milestone	Required Due Date	Committed Due Date	Milestone Status	Reviewer Status	AV Awarded
	•	1. Develop Practitioners communication and engagement plan.	9/30/2016	N/A	Completed	Pass & Complete	
Practitioner Engagement	•	2. Develop training / education plan targeting practioners and other professional groups, designed to educate them about the DSRIP program and your PPS-specific quality improvement agenda.	12/31/2016	N/A	Completed	Pass & Complete	N/A
		113 specific quality improvement agenda.					
		Major Risks to Implementation & Risk Mitigation Strategies	N/A	N/A	In Process	Pass & Ongoing	



Additional						
	•	Major Dependencies on Organizational Workstreams	N/A	N/A	In Process	
			ı			
		Roles and Responsibilities	N/A	N/A	In Process	
actitioner gagement			I			
pic Areas		Key Stakeholders	N/A	N/A	In Process	
_						
		IT Expectations	N/A	N/A	In Process	
	•	Progress Reporting	N/A	N/A	In Process	
		1 Togicss Neporting	IV/A	IV/A	III FIOCESS	



Save & Return Print

Health	2. Finalize PPS-wide bed reduction plan.	N/A	N/A	In Process	
					KIZA
	Major Risks to Implementation & Risk Mitigation Strategies	N/A	N/A	In Process	
					19/7
	Major Dependencies on Organizational Workstreams	N/A	N/A	In Process	
	Roles and Responsibilities	N/A	N/A	In Process	
Additional Population					
Health Topic Areas	Key Stakeholders	N/A	N/A	In Process	19/75
	IT Expectations	N/A	N/A	In Process	
	Progress Reporting	N/A	N/A	In Process	



Process Measure	AV Driving	Milestone	Required Due Date	Committed Due Date	Milestone Status	Reviewer Status	AV Awarded
		1. Perform a clinical integration 'needs assessment'.	N/A	N/A	In Process	Pass & Ongoing	NI/A
Clinical							
Integration		2. Develop a Clinical Integration strategy.	N/A	N/A	In Process	Pass & Ongoing	NI/A
							NI/A
		Major Risks to Implementation & Risk Mitigation Strategies	N/A	N/A	In Process	Pass & Ongoing	
		Major Dependencies on Organizational Workstreams	N/A	N/A	In Process	Pass & Ongoing	
		Roles and Responsibilities	N/A	N/A	In Process	Pass & Ongoing	
Additional Clinical							19/0
Integration Topic Areas		Key Stakeholders	N/A	N/A	In Process	Pass & Ongoing	1,7.1
		IT Expectations	N/A	N/A	In Process	Pass & Ongoing	
		Progress Reporting	N/A	N/A	In Process	Pass & Ongoing	



	Save & Return	Achievement Value (AV) Scorecard DY3, Q4 January 1, 2018 - March 31,		
•	Print	Community Care of Brooklyn - Domain 1 Orgo	ınizational AVs	
ı		Total	0	



Save & Return

Print

Achievement Value (AV) Scorecard DY3, Q4 January 1, 2018 - March 31, 2018 (Payment Quarter)

Community Care of Brooklyn AV Adjustments

AV Adjustment Scoresheet								
	AVs Per	Total	Total AVs	Total AV	Awarded	Adjusted	Net AVs Awarded	
Adjustment	Project	Projects	Available	Net	Percentage	Aujusteu AVs	Net	Percentage AV
	Project	Selected	Available	Awarded	AV	AVS	Awarded	
Organizational Adjustments (applied to all projects)	5.00	10.00	50.00	50.00	100%	0.00	50.00	100%
Project Adjustments (applied to one project only)	Various	10.00	155.00	121.82	79%	0.00	121.82	79%
Total			205.00	171.82	84%	0.00	171.82	84%

Hide Reviewer Comments

□ Organizational

☐ Project Adjustments

No AV Adjustments



Please note that there are no AV adjustments for Community Care of Brooklyn in DY2, Q1



Print

Achievement Value (AV) Scorecard DY3, Q4 January 1, 2018 - March 31, 2018 (Payment Quarter)

Community Care of Brooklyn - Project 2.a.i

Project Snapshot	Payment Snapshot					
	DY3, Q4 Payment Available	\$	7,616,501			
	DY3, Q4 Payment Earned	\$	3,654,107			

			2.a.i Scores	heet					
Domain	Component	Review Status	AVs Available	Net AVs Awarded	Percentage AV	Domain Funding % (DY3)	Domain Funding % (DY3, Q4)	Payment Available (\$)	Net Payment Earned (\$)
	Domain 1 Organizational	Complete	5.00	5.00	100%				
Domain 1	Project Implementation Speed	Complete	1.00	0.86	86%	40%	27%	2,031,067	1,982,708
	Patient Engagement Speed	N/A	0.00	0.00	0%				
	Domain 1 Subtotal		6.00	5.86	98%	40%	27%	2,031,067	1,982,708
Domain 2	Domain 2 Pay for Reporting (P4R)	Complete	15.00	15.00	100%	10%	7%	507,767	507,767
Domain 2	Domain 2 Pay for Performance (P4P	Complete	8.00	1.83	23%	50%	67%	5,077,667	1,163,632
	Domain 2 Subtotal			16.83	73%	60%	73%	5,585,434	1,671,399
	Total	Complete	29.00	22.69	78%	100%	100%	7,616,501	3,654,107

Total Project 2.a.i AVs Awarded: 22.69 out of 29

Hide Reviewer Comments

	Domain 1 Project Milestones Project 2.a.i					
AV Driving	Project Requirement and Metric/Deliverable	Required Due Date	Committed Due Date	Milestone Status	Reviewer Status	AVs Awarded
	Module 1 - Major risks to implementation and mitigation strategies	Ongoing	N/A		Pass & Ongoing	N/A
	Enter Revie	wer Commer	nt			



Module 2 - Project Implementation Speed	Ongoing	N/A	In Process	Pass & Ongoing	0.86
Enter Revie	wer Commen	nt			
Total					0.86

	Domain 1 Project Prescribed M	lilestones P	roject 2.a.i				
AV Driving	Project Requirement and Metric/Deliverable	Required Due Date	Committed Due Date	Milestone Status	Reviewer Status	AVs Awarded	
•	1. All PPS providers must be included in the Integrated Delivery System. The IDS should include all medical, behavioral, post-acute, long-term care, and community-based service providers within the PPS network; additionally, the IDS structure must include payers and social service organizations, as necessary to support its strategy.	3/31/2018	3/31/2018	Completed	Pass & Complete	0.14	
	Enter Revie	wer Commer	nt				
	2. Utilize partnering HH and ACO population health management systems and capabilities to implement the PPS' strategy towards evolving into an IDS.	3/31/2017	3/31/2017	In Process	Pass & Complete	N/A	
	Enter Reviewer Comment						
	3. Ensure patients receive appropriate health care and community support, including medical and behavioral health, post-acute care, long term care and public health services.	3/31/2017	3/31/2017	In Process	Pass & Complete	N/A	
	Enter Revie	wer Commer	nt				
•	4. Ensure that all PPS safety net providers are actively sharing EHR systems with local health information exchange/RHIO/SHIN-NY and sharing health information among clinical partners, including directed exchange (secure messaging), alerts and patient record look up, by the end of Demonstration Year (DY) 3.	3/31/2018	3/31/2018	Completed	Pass & Complete		



Enter Revie	wer Commer	nt				
5. Ensure that EHR systems used by participating safety net providers meet Meaningful Use and PCMH Level 3 standards and/or APCM by the end of Demonstration Year 3.	3/31/2018	3/31/2018	Completed	Pass & Complete	0.14	
Enter Revie	wer Commer	nt				
6. Perform population health management by actively using EHRs and other IT platforms, including use of targeted patient registries, for all participating safety net providers.	3/31/2018	3/31/2018	Completed	Pass & Complete	0.14	
Enter Revie	wer Commer	nt		ed Fail		
7. Achieve 2014 Level 3 PCMH primary care certification and/or meet state-determined criteria for Advanced Primary Care Models for all participating PCPs, expand access to primary care providers, and meet EHR Meaningful Use standards by the end of DY 3.	3/31/2018	3/31/2018	Completed	Fail	0.00	
Enter Revie	wer Commer	nt		d Fail		
8. Contract with Medicaid Managed Care Organizations and other payers, as appropriate, as an integrated system and establish value-based payment arrangements.			In Process	Pass & Ongoing	N/A	
Enter Revie	wer Commer	nt				
9. Establish monthly meetings with Medicaid MCOs to discuss utilization trends, performance issues, and payment reform.	3/31/2017	3/31/2017	In Process	Pass & Complete	N/A	
Enter Reviewer Comment						
10. Re-enforce the transition towards value-based payment reform by aligning provider compensation to patient outcomes.	3/31/2018	3/31/2018	Completed	Pass & Complete	0.14	
Enter Reviewer Comment						



Save & Return Print

	Print				
	11. Engage patients in the integrated delivery system through outreach and navigation activities, leveraging community health workers, peers,	3/31/2018	3/31/2018	Completed	0.14
	and culturally competent community-based organizations, as	-, - ,	-, - ,		
ı	Domain 2 Pay for Repor	ting - Project	2.a.i		
	l				
	Adult Access to Preventive or Ambulatory Care - 20 to 44 years				0.3333333
					0.3333333
					0.3333333
					1
					0.25
					3.23
_					



Print	Community Care of Brooklyn -	Project 2.a.i
Enter Reviewer Comment		
	Pass & Ongoing	0.25
Enter Reviewer Comment		
	Pass & Ongoing	0.25
Enter Reviewer Comment		
	Pass & Ongoing	1
Enter Reviewer Comment		
	Pass & Ongoing	1
Enter Reviewer Comment		
	Pass & Ongoing	1
Enter Reviewer Comment		
	Pass & Ongoing	1
Enter Reviewer Comment		
PDI 90– Composite of all measures +/-	Pass & Ongoing	1
Enter Reviewer Comment		
Percent of eligible providers with participating agreements with RHIOs, meeting Meaningful Use criteria a able to participate in bidirectional exchange	nd Pass & Ongoing	



15.00

Save & Return Achievement Value (AV) Scorecard DY3, Q4 January 1, 2018 - March 31, 2018 (Payment Quarter) Community Care of Brooklyn - Project 2.a.i Print Enter Reviewer Comment Pass & Ongoing 1 Enter Reviewer Comment Pass & Ongoing 0.5 Enter Reviewer Comment Pass & Ongoing 0.5 Enter Reviewer Comment

Total



Save & Return

Print	munity Care of Brooklyn - Project 2.a.i
Domain 2 Pay for Performance - Project 2.a.i	
Adult Access to Preventive or Ambulatory Care - 20 to 44 years	0
	0
	0.3333333
	0
	U
	0.25
	0
	0
	0.25
	0
	0
	0
	0
	0
	0.5
	0.5



Print

Achievement Value (AV) Scorecard DY3, Q4 January 1, 2018 - March 31, 2018 (Payment Quarter)

Community Care of Brooklyn - Project 2.a.iii

	Project Snapshot				
Project Domain	System Transformation Projects (Domain 2)				
Project ID 2.a.iii					
	Health Home At-Risk Intervention Program:				
Project Title	Proactive management of higher risk patients not				
	currently eligible for Health Homes through access				

Payment Snapshot	
DY3, Q4 Payment Available	\$ 5,970,159
DY3, Q4 Payment Earned	\$ 2,856,674

	2.a.iii Scoresheet								
Domain	Component	Review Status	AVs Available	Net AVs Awarded	Percentage AV	Domain Funding % (DY3)	Domain Funding % (DY3, Q4)	Payment Available (\$)	Net Payment Earned (\$)
	Domain 1 Organizational	Complete	5.00	5.00	100%	40%		1,592,042	1,546,555
Domain 1	Project Implementation Speed	Complete	1.00	0.80	80%		27%		
	Patient Engagement Speed	Complete	1.00	1.00	100%				
	Domain 1 Subtotal		7.00	6.80	97%	40%	27%	1,592,042	1,546,555
Domain 2	Domain 2 Pay for Reporting (P4R)	Complete	15.00	15.00	100%	10%	7%	398,011	398,011
Domain 2	Domain 2 Pay for Performance (P4P)	Complete	8.00	1.83	23%	50%	67%	3,980,106	912,108
	Domain 2 Subtotal			16.83	73%	60%	73%	4,378,116	1,310,118
	Total	Complete	30.00	23.63	79%	100%	100%	5,970,159	2,856,674

Total Project 2.a.iii AVs Awarded: 23.63 out of 30

Hide Reviewer Comments

	Domain 1 Project Milestones Project 2.a.iii							
AV Driving	Project Requirement and Metric/Deliverable	Required Due Date	Committed Due Date	Milestone Status	Reviewer Status	AVs Awarded		
	Module 1 - Major risks to implementation and mitigation strategies	Ongoing	N/A	Completed	Pass & Ongoing	N/A		
	Enter Reviewer Comment							



PIIIIL PIIIIL						
	Module 2 - Project Implementation Speed	Ongoing	N/A	Completed	Pass & Ongoing	0.80
	Enter Reviewer Comment					
					Pass & Ongoing	1
	Enter Revie	ewer Commen	nt			
	Total					1.80

	Domain 1 Project Prescribed M	ilestones - Pr	oject 2.a.iii				
AV Driving	Project Requirement and Metric/Deliverable	Required Due Date	Committed Due Date	Milestone Status	Reviewer Status	AVs Awarded	
	Develop a Health Home At-Risk Intervention Program, utilizing participating HHs as well as PCMH/APC PCPs in care coordination within the program.	3/31/2017	3/31/2017	Completed	Pass & Complete	N/A	
	Enter Reviewer Comment						
•	2. Ensure all primary care providers participating in the project meet NCQA (2011) accredited Patient Centered Medical Home, Level 3 standards and will achieve NCQA 2014 Level 3 PCMH and/or Advanced Primary Care accreditation by Demonstration Year (DY) 3.	3/31/2018	3/31/2018	Completed	Fail	0.00	
	Enter Reviewer Comment						
•	3. Ensure that all participating safety net providers are actively sharing EHR systems with local health information exchange/RHIO/SHIN-NY and sharing health information among clinical partners, including direct exchange (secure messaging), alerts and patient record look up.	3/31/2018	3/31/2018	Completed	Pass & Complete	0.20	
	Enter Reviewer Comment						



Print

	11111						
	4. Ensure that EHR systems used by participating safety net providers meet Meaningful Use and PCMH Level 3 standards and/or APCM.	3/31/2018	3/31/2018	Completed	Pass & Complete	0.20	
	Enter Revie	ewer Commer	nt				
	5. Perform population health management by actively using EHRs and other IT platforms, including use of targeted patient registries, for all participating safety net providers.	3/31/2018	3/31/2018	Completed	Pass & Complete	0.20	
	Enter Revie	ewer Commer	nt				
	6. Develop a comprehensive care management plan for each patient to engage him/her in care and to reduce patient risk factors.	3/31/2018	3/31/2018	Completed	Pass & Complete	0.20	
	Enter Revie	ewer Commer	nt				
	7. Establish partnerships between primary care providers and the local Health Home for care management services. This plan should clearly delineate roles and responsibilities for both parties.	3/31/2017	3/31/2017	Completed	Pass & Complete	N/A	
	Enter Reviewer Comment						
•	8. Establish partnerships between the primary care providers, in concert with the Health Home, with network resources for needed services. Where necessary, the provider will work with local government units (such as SPOAs and public health departments).	3/31/2017	3/31/2017	Completed	Pass & Complete	N/A	
	Enter Reviewer Comment						
	9. Implement evidence-based practice guidelines to address risk factor reduction as well as to ensure appropriate management of chronic diseases. Develop educational materials consistent with cultural and linguistic needs of the population.	3/31/2017	3/31/2017	Completed	Pass & Complete	N/A	
	Enter Reviewer Comment						
	Total					0.80	

Save & Return

Print	пипіту Саге ој вгоокіуп - Ргојест 2.а.ш
Domain 2 Pay for Reporting Project 2.a.iii	
Adult Access to Preventive or Ambulatory Care - 20 to 44 years	0.3333333
	0.3333333
	0.3333333
	1
	0.25
	0.25
	0.25



Save & Return

Print		
Children's Access to Primary Care- 12 to 19 years	Pass & Ongoing	0.25
Enter Reviewer Comment		
	Pass & Ongoing	1
Enter Reviewer Comment		
	Pass & Ongoing	1
Enter Reviewer Comment		
	Pass & Ongoing	1
Enter Reviewer Comment		
	Pass & Ongoing	1
Enter Reviewer Comment		
PDI 90– Composite of all measures +/-	Pass & Ongoing	1
Enter Reviewer Comment		
Percent of eligible providers with participating agreements with RHIOs, meeting Meaningful Use criteria and able to participate in bidirectional exchange	Pass & Ongoing	1
Enter Reviewer Comment		
	Pass & Ongoing	1
Enter Reviewer Comment		



Save & Return Achievement Value (AV) Scorecard DY3, Q4 January 1, 2018 Comm	- March 31, 2018 (Payme unity Care of Brooklyn - P			
Percent of total Medicaid provider reimbursement received through sub-capitation or other forms of non-FFS reimbursement		1		
		1		
		1		
		1		
		0.5		
		0.5		
		0.5		
Domain 2 Pay for Performance Project 2.a.iii				
Adult Access to Preventive or Ambulatory Care - 20 to 44 years		0		

Save & Return

Print

	Adult Access to Preventive or Ambulatory Care - 45 to 64 years	Fail	0
	Enter Reviewer Comment		
		Pass & Ongoing	0.3333333
	Enter Reviewer Comment		
		Fail	0
	Enter Reviewer Comment		
		Pass & Ongoing	0.25
	Enter Reviewer Comment		
		Fail	0
	Enter Reviewer Comment		
		Fail	0
	Enter Reviewer Comment		
_		Pass & Ongoing	0.25
	Enter Reviewer Comment		
_		Fail	0
	Enter Reviewer Comment		
_		Fail	0
	Enter Reviewer Comment		
_		Fail	0
	Enter Reviewer Comment		
		Fail	0
	Enter Reviewer Comment		
_		Pass & Ongoing	0.5
	Enter Reviewer Comment		
_		Pass & Ongoing	0.5
	Enter Reviewer Comment		
	Total		1.83



Achievement Value (AV) Scorecard DY3, Q4 January 1, 2018 - March 31, 2018 (Payment Quarter)

Community Care of Brooklyn - Project 2.b.iii

Project Snapshot					

Payment Snapshot	
DY3, Q4 Payment Available	\$ 5,430,103
DY3, Q4 Payment Earned	\$ 2,639,633

	2.b.iii Scoresheet								
Domain	Component	Review Status	AVs Available	Net AVs Awarded	Percentage AV	Domain Funding % (DY3)	Domain Funding % (DY3, Q4)	Payment Available (\$)	Net Payment Earned (\$)
	Domain 1 Organizational	Complete	5.00	5.00	100%	40%	27%	1,448,027	1,448,027
Domain 1	Project Implementation Speed	N/A	0.00	0.00	0%				
	Patient Engagement Speed	Complete	1.00	1.00	100%				
	Domain 1 Subtotal		6.00	6.00	100%	40%	27%	1,448,027	1,448,027
Domain 2	Domain 2 Pay for Reporting (P4R)	Complete	15.00	15.00	100%	10%	7%	362,007	362,007
Domain 2	Domain 2 Pay for Performance (P4P)	Complete	8.00	1.83	23%	50%	67%	3,620,069	829,599
	Domain 2 Subtotal		23.00	16.83	73%	60%	73%	3,982,075	1,191,606
Total Complete		29.00	22.83	79%	100%	100%	5,430,103	2,639,633	

Total Project 2.b.iii AVs Awarded: 22.83 out of 29

Hide Reviewer Comments

Domain 1 Project Milestones Project 2.b.iii							
AV Driving	Project Requirement and Metric/Deliverable	Required Due Date	Committed Due Date	Milestone Status	Reviewer Status	AVs Awarded	
	Module 1 - Major risks to implementation and mitigation strategies	Ongoing	N/A	In Process	Pass & Ongoing	N/A	
	Enter Reviewer Comment						



Save & Return

Print							
	Module 2 - Project Implementation Speed	3/31/2017	3/31/2017	Completed	Pass & Ongoing	0.00	
	Enter Reviewer Comment						
					Pass & Ongoing	1	
	Enter Reviewer Comment						
	Total					1.00	

	Domain 1 Project Prescribed Milestones - Project 2.b.iii							
AV Driving	Project Requirement and Metric/Deliverable	Required Due Date	Committed Due Date	Milestone Status	Reviewer Status	AVs Awarded		
	1. Establish ED care triage program for at-risk populations	3/31/2017	3/31/2017	Completed	Pass & Complete	N/A		
	Enter Reviewer Comment							
•	 Participating EDs will establish partnerships to community primary care providers with an emphasis on those that are PCMHs and have open access scheduling. Achieve NCQA 2014 Level 3 Medical Home standards or NYS Advanced Primary Care Model standards by the end of DSRIP Year 3. Develop process and procedures to establish connectivity between the emergency department and community primary care providers. 	3/31/2017	3/31/2017	Completed	Pass & Complete	N/A		
	Enter Reviewer Comment							



Print			Comm	unity Care of Brooklyn - P	roject 2.b.iii
3. For patients presenting with minor illnesses who do not have a primary care provider: a. Patient navigators will assist the presenting patient to receive an immediate appointment with a primary care provider, after required medical screening examination, to validate a non-emergency need. b. Patient navigator will assist the patient with identifying and accessing needed community support resources. c. Patient navigator will assist the member in receiving a timely appointment with that provider's office (for patients with a primary care	3/31/2017	3/31/2017	Completed	Pass & Complete	N/A
Enter Revie	wer Commen	t			
4. Established protocols allowing ED and first responders - under supervision of the ED practitioners - to transport patients with non-acute disorders to alternate care sites including the PCMH to receive more appropriate level of care. (This requirement is optional.)	3/31/2017	3/31/2017	Completed		N/A
					N/A

Domain 2 Pay for Reporting Project 2.b.iii					
AV Driving	Measure	Reviewer Status	AVs Awarded		
	Adult Access to Preventive or Ambulatory Care - 20 to 44 years		0.3333333		
	Enter Reviewer Comment				



)- -	Save & Return Print	Achievement Value (AV) Scorecard DY3, Q4 January 1, 2018 Comn	3 - March 31, 2018 (Paym nunity Care of Brooklyn -	
		Enter Reviewer Comment		
			Pass & Ongoing	0.3333333
		Enter Reviewer Comment		
			Pass & Ongoing	1
		Enter Reviewer Comment	_	
			Pass & Ongoing	0.25
		Enter Reviewer Comment		
			Pass & Ongoing	0.25
		Enter Reviewer Comment		
			Pass & Ongoing	0.25
		Enter Reviewer Comment		
			Pass & Ongoing	0.25
		Enter Reviewer Comment		
			Pass & Ongoing	1
		Enter Reviewer Comment		
			Pass & Ongoing	



Save & Return Achievement Value (AV) Scorecard DY3, Q4 January 1, 2018 - March 31, 2018 (Payment Quarter) Community Care of Brooklyn - Project 2.b.iii Print Enter Reviewer Comment Pass & Ongoing 1 Enter Reviewer Comment Pass & Ongoing 1 Enter Reviewer Comment PDI 90- Composite of all measures +/-Pass & Ongoing 1 Enter Reviewer Comment Percent of eligible providers with participating agreements with RHIOs, meeting Meaningful Use criteria and able Pass & Ongoing 1 to participate in bidirectional exchange Enter Reviewer Comment Pass & Ongoing 1 Enter Reviewer Comment Pass & Ongoing 1 Enter Reviewer Comment Pass & Ongoing 1 Enter Reviewer Comment Pass & Ongoing

Save & Return Print	Achievement Value (AV) Scorecard DY3, Q4 January 1, 2018 - March 31, 2018 (Paymer Community Care of Brooklyn - Pa	
		1
		0.5
		0.5

	Domain 2 Pay for Performance Project 2.b.iii	
	Adult Access to Preventive or Ambulatory Care - 20 to 44 years	0
		0
. —		0.3333333
		0
		0.25



Save & Return Achievement Value (AV) Scorecard DY3, Q4 January 1, 2		
Print	ommunity Care of Brooklyn - P	roject 2.b.iii
Enter Reviewer Comment		
	Fail	0
Enter Reviewer Comment		
	Pass & Ongoing	0.25
Enter Reviewer Comment		
	Fail	0
Enter Reviewer Comment		
	Fail	0
Enter Reviewer Comment		
	Fail	0
Enter Reviewer Comment		
	Fail	0
Enter Reviewer Comment		
	Pass & Ongoing	0.5
Enter Reviewer Comment		
	Pass & Ongoing	0.5
Enter Reviewer Comment		
Total		1.83



Save & Return

Print

Achievement Value (AV) Scorecard DY3, Q4 January 1, 2018 - March 31, 2018 (Payment Quarter)

Community Care of Brooklyn - Project 2.b.iv

Project Snapshot				

Payment Snapshot	
DY3, Q4 Payment Available	\$ 5,384,209
DY3, Q4 Payment Earned	\$ 2,617,324

	2.b.iv Scoresheet								
Domain	Component	Review Status	AVs Available	Net AVs Awarded	Percentage AV	Domain Funding % (DY3)	Domain Funding % (DY3, Q4)	Payment Available (\$)	Net Payment Earned (\$)
	Domain 1 Organizational	Complete	5.00	5.00	100%		0% 27%	1,435,789	1,435,789
Domain 1	Project Implementation Speed	N/A	0.00	0.00	0%	40%			
	Patient Engagement Speed	Complete	1.00	1.00	100%				
	Domain 1 Subtotal		6.00	6.00	100%	40%	27%	1,435,789	1,435,789
Domain 2	Domain 2 Pay for Reporting (P4R)	Complete	15.00	15.00	100%	10%	7%	358,947	358,947
Domain 2	Domain 2 Pay for Performance (P4P)	Complete	8.00	1.83	23%	50%	67%	3,589,473	822,587
	Domain 2 Subtotal			16.83	73%	60%	73%	3,948,420	1,181,535
	Total Complete		29.00	22.83	79%	100%	100%	5,384,209	2,617,324

Total Project 2.b.iv AVs Awarded: 22.83 out of 29

Hide Reviewer Comments

	Domain 1 Project Milestones Project 2.b.iv							
AV Driving	Project Requirement and Metric/Deliverable	Required Due Date	Committed Due Date	Milestone Status	Reviewer Status	AVs Awarded		
	Module 1 - Major risks to implementation and mitigation strategies	Ongoing	N/A	In Process	Pass & Ongoing	N/A		
	Enter Reviewer Comment							



Print							
	Module 2 - Project Implementation Speed	3/31/2017	3/31/2017	Completed	Pass & Complete	0.00	
	Enter Reviewer Comment						
					Pass & Ongoing	1	
	Enter Reviewer Comment						
	Total					1.00	


	Domain 1 Project Prescribed Milestones - Project 2.b.iv						
AV Driving	Project Requirement and Metric/Deliverable	Required Due Date	Committed Due Date	Milestone Status	Reviewer Status	AVs Awarded	
	1. Develop standardized protocols for a Care Transitions Intervention						
	Model with all participating hospitals, partnering with a home care	3/31/2017	3/31/2017	Completed	Pass & Complete	N/A	
	service or other appropriate community agency.						
	Enter Revie	wer Commen	nt				
	2. Engage with the Medicaid Managed Care Organizations and Health						
	Homes to develop transition of care protocols that will ensure	3/31/2017	3/31/2017	Completed	Pass & Complete	N/A	
	appropriate post-discharge protocols are followed.						
	Enter Revie	wer Commen	nt				
	3. Ensure required social services participate in the project.	3/31/2017	3/31/2017	Completed	Pass & Complete	N/A	
	Enter Reviewer Comment						
	4. Transition of care protocols will include early notification of planned						
	discharges and the ability of the transition care manager to visit the	3/31/2017	3/31/2017	Completed	Pass & Complete		
	patient in the hospital to develop the transition of care services.						



	Save & Return Print Achievement Value (A	AV) Scorecard	d DY3, Q4 Jar	-	B - March 31, 2018 (Paym nunity Care of Brooklyn -	-
	Enter Revie	ewer Commer	t			
	5. Protocols will include care record transitions with timely updates provided to the members' providers, particularly primary care provider.	3/31/2017	3/31/2017	Completed		N/A
_						N/A
						N/A
	Domain 2 Pay for Report	ing Project	2.b.iv			
	Adult Access to Preventive or Ambulatory Care - 20 to 44 years					0.3333333
·						0.3333333
						0.3333333



E	Print		
	CAHPS Measures - Care Coordination with provider up-to-date about care received from other providers	Pass & Ongoing	1
	Enter Reviewer Comment		
		Pass & Ongoing	0.25
	Enter Reviewer Comment		
		Pass & Ongoing	0.25
	Enter Reviewer Comment		
		Pass & Ongoing	0.25
	Enter Reviewer Comment		
		Pass & Ongoing	0.25
	Enter Reviewer Comment		
		Pass & Ongoing	1
	Enter Reviewer Comment		
		Pass & Ongoing	1
	Enter Reviewer Comment		
		Pass & Ongoing	1
	Enter Reviewer Comment		





E	Print		
	Medicaid spending on Primary Care and community based behavioral health care	Pass & Ongoing	1
	Enter Reviewer Comment		
	PDI 90– Composite of all measures +/-	Pass & Ongoing	1
	Enter Reviewer Comment		
	Percent of eligible providers with participating agreements with RHIOs, meeting Meaningful Use criteria and able to participate in bidirectional exchange	Pass & Ongoing	1
	Enter Reviewer Comment		
		Pass & Ongoing	1
	Enter Reviewer Comment		
		Pass & Ongoing	1
	Enter Reviewer Comment		
		Pass & Ongoing	1
	Enter Reviewer Comment		
		Pass & Ongoing	1
	Enter Reviewer Comment		
		Pass & Ongoing	1
	Enter Reviewer Comment		

15.00

Save & Return Achievement Value (AV) Scorecard DY3, Q4 January 1, 2018 - March 31, 2018 (Payment Quarter) Community Care of Brooklyn - Project 2.b.iv Primary Care - Length of Relationship - Q3 Pass & Ongoing 0.5 Enter Reviewer Comment Pass & Ongoing 0.5

Total

	Domain 2 Pay for Performance Project 2.b.iv		
AV Driving	Measure	Reviewer Status	Avardad
		Fail	
	Enter Reviewer Comment		
		Fail	
	Enter Reviewer Comment		
		Pass & Ongoing	
	Enter Reviewer Comment		
		Fail	
	Enter Reviewer Comment		
		Pass & Ongoing	
	Enter Reviewer Comment		
		Fail	
	Enter Reviewer Comment		_
		Fail	
	Enter Reviewer Comment		
		Pass & Ongoing	
	Enter Reviewer Comment		
		Fail	



Sa	ve & Return Achievement Value (AV) Scorecard DY3, Q4 January 1, 20		
11111	Print	nmunity Care of Brooklyn - F	Project 2.b.iv
	Enter Reviewer Comment		
		Fail	0
	Enter Reviewer Comment		
		Fail	0
	Enter Reviewer Comment		
		Fail	0
	Enter Reviewer Comment		
		Pass & Ongoing	0.5
	Enter Reviewer Comment		
		Pass & Ongoing	0.5
	Enter Reviewer Comment		
	Total		1.83



Print

Achievement Value (AV) Scorecard DY3, Q4 January 1, 2018 - March 31, 2018 (Payment Quarter)

Community Care of Brooklyn - Project 3.a.i

Payment Snapshot	
DY3, Q4 Payment Available	\$ 3,295,362
DY3, Q4 Payment Earned	\$ 2,054,978

	3.a.i Scoresheet										
Domain	Domain Component		AVs Available	Net AVs Awarded	Percentage AV	Domain Funding % (DY3)	Domain Funding % (DY3, Q4)	Payment Available (\$)	Net Payment Earned (\$)		
	Domain 1 Organizational	Complete	5.00	5.00	100%	40%					
Domain 1	Project Implementation Speed	Complete	1.00	0.43	43%		40%	1,318,145	1,210,541		
	Patient Engagement Speed	Complete	1.00	1.00	100%						
	Domain 1 Subtotal		7.00	6.43	92%	40%	40%	1,318,145	1,210,541		
Domain 3	Domain 3 Pay for Reporting (P4R)	Complete	2.00	2.00	100%	10%	10%	329,536	329,536		
Domain 5	Domain 3 Pay for Performance	Complete	8.00	2.50	31%	50%	50%	1,647,681	514,900		
	Domain 3 Subtotal			4.50	45%	60%	60%	1,977,217	844,437		
Total Complete			17.00	10.93	64%	100%	100%	3,295,362	2,054,978		

Total Project 3.a.i AVs Awarded: 10.9285714285714 out of 17

Hide Reviewer Comments

Domain 1 Project Milestones Project 3.a.i								
AV Driving	Project Requirement and Metric/Deliverable	Required Due Date	Committed Due Date	Milestone Status	Reviewer Status	AVs Awarded		
	Module 1 - Major risks to implementation and mitigation strategies	Ongoing	N/A	In Process	Pass & Ongoing	N/A		
	Enter Reviewer Comment							



Save & Return Print

	Module 2 - Project Implementation Speed	Ongoing	N/A	In Process	Pass & Ongoing	0.43		
	Enter Reviewer Comment							
	Module 3 - Patient Engagement Speed	Ongoing	N/A	In Process	Pass & Ongoing	1		
	Enter Reviewer Comment							
Total								

	Domain 1 Project Prescribed Milestones - Project 3.a.i Models 1, 2 and 3								
☑ 3.a.i Model 1 ☑ 3.a.i Model 2 ☑ 3.a.i Model 3									
Model	AV Driving	Project Requirement and Metric/Deliverable	Required Due Date	Committed Due Date	Milestone Status	Reviewer Status	AVs Awarded		
		 Co-locate behavioral health services at primary care practice sites. All participating primary care practices must meet 2014 NCQA level 3 PCMH or Advance Primary Care Model standards by DY 3. 	3/31/2018	3/31/2018	Completed	Fail	0		
		Enter Reviewer Comment							
	•	Develop collaborative evidence-based standards of care including medication management and care engagement process.	3/31/2017	3/31/2017	Completed	Pass & Complete	N/A		
3.a.i Model 1		Enter Reviewer Comment							
		3. Conduct preventive care screenings, including behavioral health screenings (PHQ-2 or 9 for those screening positive, SBIRT) implemented for all patients to identify unmet needs.	3/31/2018	3/31/2018	Completed	Fail	0		
		Ent	er Reviewer	Comment					



	Print				Comi	numity cure of Brooklym -	rioject s.u.i	
		4. Use EHRs or other technical platforms to track all patients engaged in this project.	3/31/2017	3/31/2017	Completed	Pass & Complete	N/A	
		En	ter Reviewer	Comment				
						Pass & Complete	0.14285714	
		En	ter Reviewer	Comment				
		6. Develop collaborative evidence-based standards of care including medication management and care engagement process.	3/31/2017	3/31/2017	Completed	Pass & Complete	N/A	
		Enter Reviewer Comment						
3.a.i Model 2	•	7. Conduct preventive care screenings, including behavioral health screenings (PHQ-2 or 9 for those screening positive, SBIRT) implemented for all patients to identify unmet needs.	3/31/2018	3/31/2018	Completed	Fail	0	
		En	ter Reviewer	Comment				
						Pass & Complete	N/A	
		En	ter Reviewer	Comment				
		9. Implement IMPACT Model at Primary Care Sites.	3/31/2018	3/31/2018	Completed	Pass & Complete	0.14285714	
		Enter Reviewer Comment						
		10. Utilize IMPACT Model collaborative care standards, including developing coordinated evidence-based care standards and policies and procedures for care engagement.	3/31/2017	3/31/2017	Completed	Pass & Complete		



Save & Return Print		Achievement Value	(AV) Scorecard	d DY3, Q4 Jar		- March 31, 2018 (Payme munity Care of Brooklyn -	
	•	11. Employ a trained Depression Care Manager meeting requirements of the IMPACT model.	3/31/2017	3/31/2017	Completed		N/A
I							N/A
1							0
I							0.14285714
							N/A
		Domain 3 Pay for Performan	ice and Pay for	Reporting			
	Follow-up care	for Children Prescribed ADHD Medications - Continuation	n Phase				0.5



Save & Return Print

Time			
Follow-up care for Children Prescribed ADHD Medications - Initiation Phase	Pass & Ongoing	0.5	
P4R Measure DY3Q4			
	Pass & Ongoing	1	
P4R Measure DY3Q4			
Total			

	Domain 3 Pay for Performance and Pay for Repor	ting	
AV Driving	Meas ure	Reviewer Status	AVs Awarded
		Fail	
	P4P Measure DY3Q4		
		Pass & Ongoing	
	P4P Measure DY3Q4		
		Fail	
	P4P Measure DY3Q4		
		Fail	
	P4P Measure DY3Q4		
		Fail	
	P4P Measure DY3Q4		
		Pass & Ongoing	
	P4P Measure DY3Q4		
		Pass & Ongoing	
	P4P Measure DY3Q4		
		Pass & Ongoing	
	P4P Measure DY3Q4		
		Fail	
	P4P Measure DY3Q4		



Save & Return	Achievement Value (AV) Scorecard DY3, Q4 January 1, 2018 - March 31, 2018 (Payment Quarter)
Print	Community Care of Brooklyn - Project 3.a.i

Initiation of Alcohol and Other Drug Dependence Treatment (1 visit within 14 days)		0
P4P Measure DY3Q4		
	Fail	0
P4P Measure DY3Q4		
Total		2.5



Print

Achievement Value (AV) Scorecard DY3, Q4 January 1, 2018 - March 31, 2018 (Payment Quarter)

Community Care of Brooklyn - Project 3.b.i

Project Snapshot					
Project Domain	Clinical Improvement Projects (Domain 3)				
Project ID	3.b.i				
Project Title	Evidence-based strategies for disease management in high risk/affected populations. (adult only)				

Payment Snapshot	
DY3, Q4 Payment Available	\$ 2,445,806
DY3, Q4 Payment Earned	\$ 2,431,830

		3.b.i Scores	heet						
Domain	Component	Review Status	AVs Available	Net AVs Awarded	Percentage AV	Domain Funding % (DY3)	Domain Funding % (DY3, Q4)	Payment Available (\$)	Net Payment Earned (\$)
	Domain 1 Organizational	Complete	5.00	5.00	100%	40%	40%	978,322	964,346
Domain 1	Project Implementation Speed	Complete	1.00	0.90	90%				
	Patient Engagement Speed	Complete	1.00	1.00	100%				
	Domain 1 Subtotal		7.00	6.90	99%	40%	40%	978,322	964,346
Domain 3	Domain 3 Pay for Reporting (P4R)	Complete	8.00	8.00	100%	10%	60%	1,467,484	1,467,484
Domain 5	Domain 3 Pay for Performance (P4P)		0.00	0.00	N/A	50%	0%	-	-
Domain 2 Subtotal			8.00	8.00	100%	60%	60%	1,467,484	1,467,484
Total Complete		15.00	14.90	99%	100%	100%	2,445,806	2,431,830	

Total Project 3.b.i AVs Awarded: 14.9 out of 15

Hide Reviewer Comments

	Domain 1 Project Milestones Project 3.b.i							
AV Driving	Project Requirement and Metric/Deliverable		Committed Milestone		Reviewer Status	AVs		
			Due Date	Status		Awarded		
	Module 1 - Major risks to implementation and mitigation strategies	Ongoing	N/A	In Process	Pass & Ongoing	N/A		
	Enter Reviewer Comment							



Save & Return Print

	Module 2 - Project Implementation Speed	Ongoing	N/A	In Process	Pass & Ongoing	0.90
	Enter Reviewer Comment					
					Pass & Ongoing	1
	Enter Reviewer Comment					
Total					1.90	

	Domain 1 Project Prescribed Milestones - Project 3.b.i							
AV Driving	Project Requirement and Metric/Deliverable	Required Due Date	Committed Due Date	Milestone Status	Reviewer Status	AVs Awarded		
	1. Implement program to improve management of cardiovascular disease using evidence-based strategies in the ambulatory and community care setting.	3/31/2018	3/31/2018	Completed	Pass & Complete	0.10		
	Enter Revie	wer Commer	nt					
	2. Ensure that all PPS safety net providers are actively connected to EHR systems with local health information exchange/RHIO/SHIN-NY and share health information among clinical partners, including direct exchange (secure messaging), alerts and patient record look up, by the end of DY 3.	3/31/2018	3/31/2018	Completed	Pass & Complete	0.10		
	Enter Reviewer Comment							
	3. Ensure that EHR systems used by participating safety net providers meet Meaningful Use and PCMH Level 3 standards and/or APCM by the end of Demonstration Year 3.	3/31/2018	3/31/2018	Completed	Fail	0.00		
	Enter Revie							
		Pass & Complete						



	Print					•	
	Enter Revie	wer Commen	nt				
	5. Use the EHR to prompt providers to complete the 5 A's of tobacco control (Ask, Assess, Advise, Assist, and Arrange).	3/31/2018	3/31/2018	Completed	Pass & Complete	0.10	
	Enter Revie	wer Commen	nt				
	6. Adopt and follow standardized treatment protocols for hypertension and elevated cholesterol.	3/31/2017	3/31/2017	Completed	Pass & Complete	N/A	
	Enter Revie	wer Commen	nt				
•	7. Develop care coordination teams including use of nursing staff, pharmacists, dieticians and community health workers to address lifestyle changes, medication adherence, health literacy issues, and patient self-efficacy and confidence in self-management.	3/31/2017	3/31/2017	Completed	Pass & Complete	N/A	
	Enter Reviewer Comment						
	8. Provide opportunities for follow-up blood pressure checks without a copayment or advanced appointment.	3/31/2018	3/31/2018	Completed	Pass & Complete	0.10	
	Enter Reviewer Comment						
	9. Ensure that all staff involved in measuring and recording blood pressure are using correct measurement techniques and equipment.	3/31/2017	3/31/2017	Completed	Pass & Complete	N/A	
	Enter Reviewer Comment						
	10. Identify patients who have repeated elevated blood pressure readings in the medical record but do not have a diagnosis of hypertension and schedule them for a hypertension visit.	3/31/2018	3/31/2018	Completed	Pass & Complete	0.10	
	Enter Reviewer Comment						
					Pass & Complete		



Print

Print							
Enter Revie	wer Commer	nt					
12. Document patient driven self-management goals in the medical record and review with patients at each visit.	3/31/2018	3/31/2018	Completed	Pass & Complete	0.10		
Enter Revie	wer Commer	nt					
13. Follow up with referrals to community based programs to document participation and behavioral and health status changes.	3/31/2018	3/31/2018	Completed	Pass & Complete	0.10		
Enter Revie	Enter Reviewer Comment						
14. Develop and implement protocols for home blood pressure monitoring with follow up support.	3/31/2017	3/31/2017	Completed	Pass & Complete	N/A		
Enter Revie	wer Commer	nt					
15. Generate lists of patients with hypertension who have not had a recent visit and schedule a follow up visit.	3/31/2017	3/31/2017	Completed	Pass & Complete	N/A		
Enter Reviewer Comment							
16. Facilitate referrals to NYS Smoker's Quitline.	3/31/2017	3/31/2017	Completed	Pass & Complete	N/A		
Enter Reviewer Comment							
17. Perform additional actions including "hot spotting" strategies in high risk neighborhoods, linkages to Health Homes for the highest risk	3/31/2018	3/31/2018	Completed	Pass & Complete	0.10		
Enter Revie	wer Commer	nt					
18. Adopt strategies from the Million Hearts Campaign.	3/31/2017	3/31/2017	Completed	Pass & Ongoing	N/A		
Enter Reviewer Comment							
19. Form agreements with the Medicaid Managed Care organizations serving the affected population to coordinate services under this project.	3/31/2018	3/31/2018	Completed	Pass & Complete			



Save & Return Achi	evement Value (AV) Scorecard DY3, Q4 January 1, 2018 Com	3 - March 31, 2018 (Payment munity Care of Brooklyn - Pr	
			N/A
Domain 3 Pay	for Performance and Pay for Reporting		
Aspirin Use			0.5
			0.5
			1
			1
			1



Save & Return

Print	minumey care of brooklyin	,
Medical Assistance with Smoking and Tobacco Use Cessation - Advised to Quit	Pass & Ongoing	0.3333333
P4R Measure DY3Q4		
	Pass & Ongoing	0.3333333
P4R Measure DY3Q4		
	Pass & Ongoing	0.3333333
P4R Measure DY3Q4		
	Pass & Ongoing	0.5
P4R Measure DY3Q4		
	Pass & Ongoing	0.5
P4R Measure DY3Q4		
	Pass & Ongoing	1
P4R Measure in DY3Q4		
	Pass & Ongoing	1
P4R Measure DY3Q4		
Total		8.00



Save & Return
Print

Achievement Value (AV) Scorecard DY3, Q4 January 1, 2018 - March 31, 2018 (Payment Quarter)

Community Care of Brooklyn - Project 3.d.ii

Payment Snapshot	
DY3, Q4 Payment Available	\$ 2,649,525
DY3, Q4 Payment Earned	\$ 1,810,509

	3.d.ii Scoresheet										
Domain	Component	Review Status	AVs Available	Net AVs Awarded	Percentage AV	Domain Funding % (DY3)	Domain Funding % (DY3, Q4)	Payment Available (\$)	Net Payment Earned (\$)		
	Domain 1 Organizational	Complete	5.00	5.00	100%	40%					
Domain 1	Project Implementation Speed	N/A	0.00	0.00	0%		40%	1,059,810	883,175		
	Patient Engagement Speed	Complete	1.00	0.00	0%						
	Domain 1 Subtotal		6.00	5.00	83%	40%	40%	1,059,810	883,175		
Domain 3	Domain 3 Pay for Reporting (P4R)	Complete	4.00	4.00	100%	10%	10%	264,953	264,953		
Domain 5	Domain 3 Pay for Performance (P4P)	Complete	2.00	1.00	50%	50%	50%	1,324,763	662,381		
	Domain 2 Subtotal		6.00	5.00	83%	60%	60%	1,589,715	927,334		
	Total	Complete	12.00	10.00	83%	100%	100%	2,649,525	1,810,509		

Total Project 3.d.ii AVs Awarded: 10 out of 12

Hide Reviewer Comments

	Domain 1 Project Milestones Project 3.d.ii								
AV Driving	Project Requirement and Metric/Deliverable		Committed Due Date	Milestone Status	Reviewer Status	AVs Awarded			
	Module 1 - Major risks to implementation and mitigation strategies	Ongoing	N/A	In Process	Pass & Ongoing	N/A			
	Enter Reviewer Comment								



Save & Return

Print					•
Module 2 - Project Implementation Speed	3/31/2017	3/31/2017	Completed	Pass & Ongoing	0.00
				Fail	0
Enter Reviewer Comment					
Total					0.00

	Domain 1 Project Prescribed M	lilestones - P	roject 3.d.ii				
AV Driving	Project Requirement and Metric/Deliverable	Required Due Date	Committed Due Date	Milestone Status	Reviewer Status	AVs Awarded	
	1. Expand asthma home-based self-management program to include home environmental trigger reduction, self-monitoring, medication use, and medical follow-up.	3/31/2017	3/31/2017	Completed	Pass & Complete	N/A	
	2. Establish procedures to provide, coordinate, or link the client to resources for evidence-based trigger reduction interventions. Specifically, change the patient's indoor environment to reduce exposure	3/31/2017	3/31/2017	Completed	Pass & Complete	N/A	
	Enter Reviewer Comment						
					Pass & Complete	N/A	
	Enter Reviewer Comment						



Print

Print						
4. Implement training and asthma self-management education services, including basic facts about asthma, proper medication use, identification and avoidance of environmental exposures that worsen asthma, self-monitoring of asthma symptoms and asthma control, and using written asthma action plans.	3/31/2017	3/31/2017	Completed	Pass & Complete	N/A	
Enter Revie	ewer Commer	nt				
5. Ensure coordinated care for asthma patients includes social services and support.	3/31/2017	3/31/2017	Completed	Pass & Complete	N/A	
Enter Reviewer Comment						
6. Implement periodic follow-up services, particularly after ED or hospital visit occurs, to provide patients with root cause analysis of what happened and how to avoid future events.	3/31/2017	3/31/2017	Completed	Fail	N/A	
Enter Reviewer Comment						
7. Ensure communication, coordination, and continuity of care with Medicaid Managed Care plans, Health Home care managers, primary care providers, and specialty providers.	3/31/2017	3/31/2017	Completed		N/A	
					N/A	

	Domain 3 Pay for Performance and Pay for Reporting						
AV Driving	Measure	Reviewer Status	AVs Awarded				
	Asthma Medication Ratio (5 – 64 Years)						



Save & Return Print	Achievement Value (AV) Scorecard DY3, Q4 January 1, 2018 - March 31, 2018 (Paymer Community Care of Brooklyn - P	
Time		
		0.5
		0.5
		0.5
		0.5
		1
-		1
	Domain 3 Pay for Performance and Pay for Reporting	
Asthma Medication Ratio (5 – 64 Years)		0
Astima Medication Natio (5 04 Tears)		U
		0.5
		0.5



Print

Achievement Value (AV) Scorecard DY3, Q4 January 1, 2018 - March 31, 2018 (Payment Quarter)

Community Care of Brooklyn - Project 3.g.i

Payment Snapshot	
DY3, Q4 Payment Available	\$ 2,823,956
DY3, Q4 Payment Earned	\$ 2,823,956

Domain	Component	Review Status	AVs Available	Net AVs Awarded	Percentage AV	Domain Funding % (DY3)	Domain Funding % (DY3, Q4)	Payment Available (\$)	Net Payment Earned (\$)		
	Domain 1 Organizational	Complete	5.00	5.00	100%	40%					
Domain 1	Project Implementation Speed	Complete	1.00	1.00	100%		27%	753,055	753,055		
	Patient Engagement Speed	Complete	1.00	1.00	100%						
	Domain 1 Subtotal		7.00	7.00	100%	40%	27%	753,055	753,055		
Domain 3	Domain 3 Pay for Reporting (P4R)	Complete	5.00	5.00	100%	10%	73%	2,070,901	2,070,901		
Dollidii 3	Domain 3 Pay for Performance (P4P)	N/A	N/A	N/A	N/A	50%	0%	-	-		
	Domain 2 Subtotal			5.00	100%	60%	73%	2,070,901	2,070,901		
	Total	Complete	12.00	12.00	100%	100%	100%	2,823,956	2,823,956		

Total Project 3.g.i AVs Awarded: 12 out of 12

Hide Reviewer Comments

	Domain 1 Project Milestones Project 3.g.i							
AV Driving	Project Requirement and Metric/Deliverable	Required Due Date	Committed Due Date	Milestone Status	Reviewer Status	AVs Awarded		
	Module 1 - Major risks to implementation and mitigation strategies	Ongoing	N/A	In Process	Pass & Ongoing	N/A		
	Enter Reviewer Comment							



Save & Return

Print							
Module 2 - Project Implementation Speed	3/17/2017	N/A	Completed	Pass & Ongoing	1.00		
Enter Reviewer Comment							
				Pass & Ongoing	1		
Enter Revie	ewer Commen	t					
Total					2.00		

	Domain 1 Project Prescribed N	1ilestones - P	roject 3.g.i			
AV Driving	Project Requirement and Metric/Deliverable	Required Due Date	Committed Due Date	Milestone Status	Reviewer Status	AVs Awarded
	1. Integrate Palliative Care into appropriate participating PCPs that have, or will have, achieved NCQA PCMH and/or APCM certification.	3/31/2018	3/31/2018	Completed	Pass & Complete	0.50
	2. Develop partnerships with community and provider resources including Hospice to bring the palliative care supports and services into the	3/31/2017	3/31/2017	Completed	Pass & Complete	N/A
	3. Develop and adopt clinical guidelines agreed to by all partners including services and eligibility.	3/31/2017	3/31/2017	Completed	Pass & Complete	N/A
	4. Engage staff in trainings to increase role-appropriate competence in palliative care skills and protocols developed by the PPS.	3/31/2017	3/31/2017	Completed	Pass & Complete	N/A
					Pass & Complete	



Save & Return	Achievement Value (AV) Scorecard DY3, Q4 January 1, 2018		
Print	Com	munity Care of Brooklyn -	Project 3.g.i
 			N/A
Domain	3 Pay for Performance and Pay for Reporting - Project 3.g.i (all Milestones are P4R	in DV2)	
	or dy for the formation and they for reporting the following from the state of the		
Percentage of members who	remained stable or demonstrated improvement in pain		1
			1
			1
			1
			1



Print

Achievement Value (AV) Scorecard DY3, Q4 January 1, 2018 - March 31, 2018 (Payment Quarter)

Community Care of Brooklyn - Project 4.a.iii

	Project Snapshot					
Project Domain	Domain 4: Population-wide Projects: New York's					
Project ID	4.a.iii					
Project Title	Strengthen Mental Health and Substance Abuse Infrastructure Across Systems					

Payment Snapshot	
DY3, Q4 Payment Available	\$ 1,878,959
DY3, Q4 Payment Earned	\$ 1,878,959

	4.a.iii Scoresheet									
Domain	Component	Review Status	AVs Available	Net AVs Awarded	Percentage AV	Domain Funding % (DY3)	Domain Funding % (DY3, Q4)	Payment Available (\$)	Net Payment Earned (\$)	
	Domain 1 Organizational	Complete	5.00	5.00	100%	40%				
Domain 1	Project Implementation Speed	N/A	0.00	0.00	0%		40%	751,584	751,584	
	Patient Engagement Speed	N/A	0.00	0.00	0%					
	Domain 1 Subtotal		5.00	5.00	100%	40%	40%	751,584	751,584	
Domain 4	Domain 4 Pay for Reporting (P4R)	Complete	11.00	11.00	100%	60%	60%	1,127,375	1,127,375	
Domain 4	Domain 4 Pay for Performance (P4P) N/A		N/A	N/A	N/A	0%	0%	-	-	
	Domain 4 Subtotal			11.00	100%	60%	60%	1,127,375	1,127,375	
	Total	Complete	16.00	16.00	100%	100%	100%	1,878,959	1,878,959	

Total Project 4.a.iii AVs Awarded: 16 out of 16

Hide Reviewer Comments

	Domain 4 Pay for Performance and Pay for Reporting - Project 4.a.iii (all Milestones are P4R in DY2)					
AV Driving	Measure	Reviewer Status	AVs Awarded			
	Age-adjusted preventable hospitalizations rate per 10,000 - Aged 18+ years – Ratio of Hispanics to White non-Hispanics	Pass & Ongoing	1			
	Enter Reviewer Comment					



Save & Return

F	Print	numey care of brooklyn	rroject mum
	Age-adjusted suicide death rate per 100,000	Pass & Ongoing	1
	Enter Reviewer Comment		
		Pass & Ongoing	1
	Enter Reviewer Comment		
		Pass & Ongoing	1
	Enter Reviewer Comment	_	
		Pass & Ongoing	1
	Enter Reviewer Comment	_	
		Pass & Ongoing	1
	Enter Reviewer Comment	_	
		Pass & Ongoing	1
	Enter Reviewer Comment	_	
		Pass & Ongoing	1
	Enter Reviewer Comment		
-		Pass & Ongoing	1
	Enter Reviewer Comment		



Save & Return Achievement Value (AV) Scorecard DY3, Q4 January 1, 2018 - March 31, 2018 (Payment Quarter) Community Care of Brooklyn - Project 4.a.iii					
Age-adjusted preventable hospitalizations rate per 10,000 - Aged 18+ years		1			
Enter Reviewer Comment					
	Pass & Ongoing	1			
Enter Reviewer Comment					
Total		11.00			



Print

Achievement Value (AV) Scorecard DY3, Q4 January 1, 2018 - March 31, 2018 (Payment Quarter)

Community Care of Brooklyn - Project 4.c.ii

Project Snapshot					
Project Domain Domain 4: Population-wide Projects: New York's					
Project ID	4.c.ii				
Project Title	Increase early access to, and retention in, HIV care				

Payment Snapshot	
DY3, Q4 Payment Available	\$ 1,810,080
DY3, Q4 Payment Earned	\$ 1,810,080

4.c.ii Scoresheet									
Domain	Component	Review Status	AVs Available	Net AVs Awarded	Percentage AV	Domain Funding % (DY3)	Domain Funding % (DY3, Q4)	Payment Available (\$)	Net Payment Earned (\$)
	Domain 1 Organizational	Complete	5.00	5.00	100%	40%		724,032	
Domain 1	Project Implementation Speed	N/A	0.00	0.00	0%		40%		724,032
	Patient Engagement Speed	N/A	0.00	0.00	0%				
	Domain 1 Subtotal		5.00	5.00	100%	40%	40%	724,032	724,032
Domain 4	Domain 4 Pay for Reporting (P4R)	Complete	11.00	11.00	100%	60%	60%	1,086,048	1,086,048
Domain 4	Domain 4 Pay for Performance (P4P)	N/A	N/A	N/A	N/A	0%	0%	-	-
	Domain 4 Subtotal			11.00	100%	60%	60%	1,086,048	1,086,048
Total Complete		Complete	16.00	16.00	100%	100%	100%	1,810,080	1,810,080

Total Project 4.c.ii AVs Awarded: 16 out of 16

Hide Reviewer Comments

Domain 4 Pay for Performance and Pay for Reporting - Project 4.c.ii (all Milestones are P4R in DY2)					
AV Driving	Measure	Reviewer Status	AVs Awarded		
	Age-adjusted preventable hospitalizations rate per 10,000 - Aged 18+ years – Ratio of Hispanics to White non-Hispanics	Pass & Ongoing	1		
	Enter Reviewer Comment				



Save & Return Achievement Value (AV) Scorecard DY3, Q4 January 1, 2018 - March 31, 2018 (Payment Quarter) Community Care of Brooklyn - Project 4.c.ii Print Newly diagnosed HIV case rate per 100,000 Pass & Ongoing 1 Enter Reviewer Comment Pass & Ongoing 1 Enter Reviewer Comment



Save & Return Achievement Value (AV) Scorecard DY3, Q4 January 1, 2018 - March 31, 2018 (Payment Quarter) Community Care of Brooklyn - Project 4.c.ii				
	Age-adjusted preventable hospitalizations rate per 10,000 - Aged 18+ years		1	
	Enter Reviewer Comment			
		Pass & Ongoing	1	
	Enter Reviewer Comment			
	Total		11.00	