

Achievement Value (AV) Scorecard North Country Initiative - Samaritan

	General Instructions	
Step	Description/Link	Image
1. Enable Content	Click "Enable Content" at the top of the screen to enable macros.	SECURITY WARNING Macros have been disabled. Enable Content
2. Review AV Scorecard Overview	The AV scorecard Overview is a summary of the report	Click to Access AV Scorecard Overview

	Functionality	
Step	Description/Link	Image
1. Print	All tabs include a print button in the upper left hand corner. The AV Scorecard Overview tab also includes a "Print All" button which will print all relevany reports.	Print All
	The AV Scorecard Overview tab is the landing page from which detailed project reports can be viewed. From the AV Scorecard Overview" click the relevant project button to access the project tab. From the project tab click "Save and Return" to access the AV Scorecard Overview	Project Link (dick on the purple link below to access each leichdual project report) Comman (= Organizational (All Projects) All Adjustments (column t) 2 a.i. 2 a.ii. 2 a.v. 2.av
3. Show or Hide reviewer comments	Each project tab includes a Show/Hide Reviewer Comments button on the left hand side of the screen. Click "Show Reviewer Comments" to show comments and "Hide Reviewer Comments" to hide comments.	Hide Reviewer Comments



Print Summary

Print All

Achievement Value (AV) Scorecard North Country Initiative - Samaritan

	PPS Information
Quarter	DY3, Q4 January 1, 2018 - March 31, 2018 (Payment Quarter)
PPS	North Country Initiative - Samaritan
PPS Number	45

A	Achievement A	/alue (AV) Sco	recard Summa	ary		
Project Link (click on the purple link below to access		AV [Data		Payme	ent Data
each individual project report)	AVs Available	AVs Awarded	AV Adjustment	Net AVs Awarded	DY3, Q4 Payment Available	DY3, Q4 Payment Earned
Domain I Organizational (All Projects)	5.00	5.00	0.00	5.00		nds are embedded oject's payment
2.a.i	28.67	24.00	0.00	24.00	\$ 2,180,553	\$ 1,295,691
2.a.ii	29.67	25.00	0.00	25.00	\$ 1,480,829	\$ 879,913
2.a.iv	29.67	25.00	0.00	25.00	\$ 2,250,322	\$ 1,337,148
2.b.iv	28.67	24.00	0.00	24.00	\$ 1,652,741	\$ 982,064
2.d.i	14.00	13.00	0.00	13.00	\$ 1,431,916	\$ 1,113,713
3.a.i	16.00	11.50	0.00	11.50	\$ 980,413	\$ 665,280
3.b.i	15.00	15.00	0.00	15.00	\$ 722,955	\$ 722,955
3.c.i	13.00	13.00	0.00	13.00	\$ 728,418	\$ 728,418
3.c.ii	12.00	12.00	0.00	12.00	\$ 722,325	\$ 722,325



Print Summary Print All

Achievement Value (AV) Scorecard North Country Initiative - Samaritan

4.a.iii	16.00	16.00	0.00	16.00	\$ 555,635	\$ 555,635
4.b.ii	22.00	22.00	0.00	22.00	\$ 472,290	\$ 472,290
AV Adjustments (Column F)						
Total	224.67	200.50	0.00	200.50	\$ 13,178,397	\$ 9,475,431



Print

	Domain I Organizati	onal Scoresheet				
Domain I Organizational	Review Status	AVs Available	AVs Awarded	Adjustments	Net AVs	AV Percentage
Workforce Strategy	Complete	1.00	1.00	0.00	1.00	100%
Section 01 - Budget	Complete	1.00	1.00	0.00	1.00	100%
Section 02 - Governance	Complete	1.00	1.00	0.00	1.00	100%
Section 03 - Financial Sustainability	Complete	1.00	1.00	0.00	1.00	100%
Section 04 - Cultural Competency & Health Literacy	Complete	1.00	1.00	0.00	1.00	100%
Section 05 - IT Systems and Processes	Complete	N/A	N/A	N/A	N/A	N/A
Section 06 - Performance Reporting	Complete	N/A	N/A	N/A	N/A	N/A
Section 07 - Practitioner Engagement	Complete	N/A	N/A	N/A	N/A	N/A
Section 08 - Population Health Management	Complete	N/A	N/A	N/A	N/A	N/A
Section 09 - Clinical Integration	Complete	N/A	N/A	N/A	N/A	N/A
Section 10 - General Project Reporting	Complete	N/A	N/A	N/A	N/A	N/A

	Workforce Strategy									
Workforce Strategy		Workforce Strategy Spending (Baseline)	Ongoing	N/A	Completed					
Budget Updates										



Save & Return Print

1. Define target workforce state (in line with DSRIP program's goals) 2. Create a workforce transition roadmap for achieving defined target workforce Additional Workforce Strategy Budget Updates 1. Define target workforce state (in line with DSRIP program's goals) N/A N/A N/A In Process Pass & Ongoing N/A In Process Pass & Ongoing N/A In Process Pass & Ongoing A N/A In Process Pass & Ongoing	with DSRIP program's goals) 2. Create a workforce transition roadmap for achieving defined target workforce 3. Perform detailed gap analysis between current state assessment of workforce and projected future state 4. Produce a compensation and benefit analysis, covering impacts on both retrained and redeployed staff, as well as new hires, particularly focusing on full and	with DSRIP program's goals) 2. Create a workforce transition roadmap for achieving defined target workforce 3. Perform detailed gap analysis between current state assessment of workforce and projected future state 4. Produce a compensation and benefit analysis, covering impacts on both retrained and redeployed staff, as well as 6/30/2016 N/A Completed Pass & Ongoing N/A N/A In Process Pass & Ongoing N/A N/A In Process Pass & Ongoing N/A N/A In Process Pass & Completed Pass & Completed Pass & Completed	with DSRIP program's goals) 2. Create a workforce transition roadmap for achieving defined target workforce 3. Perform detailed gap analysis between current state assessment of workforce and projected future state 3. Perform detailed gap analysis between current state assessment of workforce and projected future state 4. Produce a compensation and benefit analysis, covering impacts on both retrained and redeployed staff, as well as new hires, particularly focusing on full and partial placements N/A N/A N/A In Process Pass & Ongoing N/A N/A In Process Pass & Ongoing N/A N/A N/A N/A N/A N/A N/A N/						
Additional Norkforce 3. Perform detailed gap analysis between current state assessment of workforce and projected future state 4. Produce a compensation and benefit	for achieving defined target workforce 3. Perform detailed gap analysis between current state assessment of workforce and projected future state 4. Produce a compensation and benefit analysis, covering impacts on both retrained and redeployed staff, as well as new hires, particularly focusing on full and	for achieving defined target workforce 3. Perform detailed gap analysis between current state assessment of workforce and projected future state 4. Produce a compensation and benefit analysis, covering impacts on both retrained and redeployed staff, as well as new hires, particularly focusing on full and partial placements N/A N/A In Process Pass & Ongoing	for achieving defined target workforce Solution Solution			N/A	N/A	In Process	Pass & Ongoing
Current state assessment of workforce and projected future state Strategy Budget Jpdates 4. Produce a compensation and benefit	Current state assessment of workforce and projected future state Living 4. Produce a compensation and benefit analysis, covering impacts on both retrained and redeployed staff, as well as new hires, particularly focusing on full and	Workforce strategy Budget Updates non AV-driving) 4. Produce a compensation and benefit analysis, covering impacts on both retrained and redeployed staff, as well as new hires, particularly focusing on full and partial placements N/A N/A In Process Pass & Ongoing N/A N/A In Process Pass & Completed N/A N/A N/A N/A In Process Pass & Completed Pass & Completed Pass & Complete	Current state assessment of workforce and projected future state 4. Produce a compensation and benefit analysis, covering impacts on both retrained and redeployed staff, as well as new hires, particularly focusing on full and partial placements 4. Produce a compensation and benefit analysis, covering impacts on both retrained and redeployed staff, as well as new hires, particularly focusing on full and partial placements 5. Develop training strategy 6/30/2016 N/A Completed Pass & Complete Pass & Complete		•	N/A	N/A	In Process	Pass & Ongoing
Budget Jpdates 4. Produce a compensation and benefit	Budget Updates non AV- Iriving) 4. Produce a compensation and benefit analysis, covering impacts on both retrained and redeployed staff, as well as new hires, particularly focusing on full and	Budget Updates non AV- Iriving) 4. Produce a compensation and benefit analysis, covering impacts on both retrained and redeployed staff, as well as new hires, particularly focusing on full and partial placements 6/30/2016 N/A Completed Pass & Complete	At Produce a compensation and benefit analysis, covering impacts on both retrained and redeployed staff, as well as new hires, particularly focusing on full and partial placements 4. Produce a compensation and benefit analysis, covering impacts on both retrained and redeployed staff, as well as new hires, particularly focusing on full and partial placements 5. Develop training strategy 6/30/2016 N/A Completed Pass & Complete Major Risks to Implementation & Risk	/orkforce	current state assessment of workforce and	N/A	N/A	In Process	Pass & Ongoing
	Iriving) retrained and redeployed staff, as well as new hires, particularly focusing on full and	driving) Iriving) retrained and redeployed staff, as well as new hires, particularly focusing on full and partial placements Output	Arriving) Irriving) Pass & Complete	udget pdates					



Save & Return Print

	•	Major Dependencies on Organizational Workstreams	N/A	N/A	In Process	
Additional	•	Roles and Responsibilities	N/A	N/A	In Process	
Workforce Strategy Topic Areas		Key Stakeholders	N/A	N/A	In Process	N/A
		IT Expectations	N/A	N/A	In Process	
		December 1 December 1	21/2	N/A	la Dan son	
	•	Progress Reporting	N/A	N/A	In Process	
			Total			1

			Section 01 -	Budget			
Process Measure	AV Driving	Milestone	Required Due Date	Committed Due Date	Milestone Status	Reviewer Status	AV Awarded
		Module 1.1 - PPS Budget Report (Baseline)	Ongoing	N/A	Completed	Pass & Complete	
		Module 1.2 - PPS Budget Report (Quarterly	Ongoing	N/A	In Process	Pass & Ongoing	



	Print			7.07.01.	Country Interest	oc samantan boman 1 o	9
Quarterly Project							
Reports, Project		Module 1.3 - PPS Flow of Funds (Baseline)	Ongoing	N/A	Completed		1
Budget and Flow of							
	_						
		Quarterly Progress Reports	N/A	N/A	In Process		

		Section 02 - Go	vernance		
	1. Finalize governance structure and sub- committee structure	9/30/2015	N/A	Completed	
Governance Structure Updates					
	2. Establish a clinical governance structure, including clinical quality	12/31/2015	N/A	Completed	
	committees for each DSRIP project				
				ı	
	3. Finalize bylaws and policies or Committee Guidelines where applicable	9/30/2015	N/A	Completed	



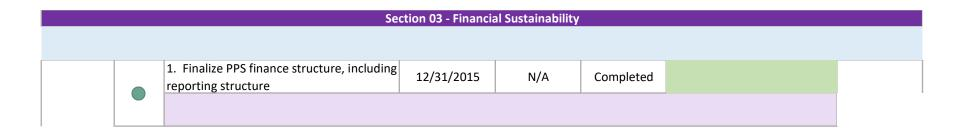
Save & Return Print

Governance		Establish governance structure reporting and monitoring processes	12/31/2015	N/A	Completed	Pass & Complete	
Jpdate							
	•	5. Finalize community engagement plan, including communications with the public and non-provider organizations (e.g. schools, churches, homeless services,	12/31/2015	N/A	Completed	Pass & Complete	
Additional — Governance Milestones non AV-	•	6. Finalize partnership agreements or contracts with CBOs	3/31/2016	N/A	Completed	Pass & Complete	
	•	7. Finalize agency coordination plan aimed at engaging appropriate public sector agencies at state and local levels (e.g. local departments of health and	6/30/2016	N/A	Completed	Pass & Complete	N/A
riving)							
		8. Finalize workforce communication and engagement plan	3/31/2016	N/A	Completed	Pass & Complete	
		9. Inclusion of CBOs in PPS Implementation	6/30/2016	N/A	Completed	Pass & Complete	
		Major Risks to Implementation & Risk Mitigation Strategies	N/A	N/A	In Process	Pass & Ongoing	



Print

	 Major Dependencies on Organizational Workstreams	N/A	N/A	In Process	
	Roles and Responsibilities	N/A	N/A	In Process	
dditional Governance					
opic Areas	Key Stakeholders	N/A	N/A	In Process	
	IT Expectations	N/A	N/A	In Process	
	Progress Reporting	N/A	N/A	In Process	





Print

		2. Perform network financial health				
		current state assessment and develop	2/21/2016	NI/A	Completed	Pass & Complete
		financial sustainability strategy to address	3/31/2016	N/A	Completed	rass & Complete
		key issues.				
Financial						
Stability		3. Finalize Compliance Plan consistent				
Update		with New York State Social Services Law	12/31/2015	N/A	Completed	Pass & Complete
		363-d				
		4. Develop a Value Based Needs				
		Assessment "VNA"	3/31/2017	N/A	Completed	Pass & Complete
		ASSESSITIETT VIVA				
					I	
		Major Risks to Implementation & Risk	N/A	N/A	In Process	Pass & Ongoing
	•	Mitigation Strategies	,	,		, , , , , , , , , , , , , , , , , , ,
					l	
		Major Dependencies on Organizational	N/A	N/A	In Process	Pass & Ongoing
		Workstreams	,	<u> </u>		0 0
					I	
		Roles and Responsibilities	N/A	N/A	In Process	Pass & Ongoing
Additional		·				
Financial						
Stability		Key Stakeholders	N/A	N/A	In Process	Pass & Ongoing
Topic Areas						

1



Save & Return Print

•								
	IT Expectations	N/A	N/A	In Process	Pass & Ongoing			
	Progress Reporting	N/A	N/A	In Process	Pass & Ongoing			
Total								

	Section 04 - Cultural Competency & Health Literacy								
Process Measure	AV Driving	Milestone	Required Due Date	Committed Due Date	Milestone Status	Reviewer Status	AV Awarded		
		Finalize cultural competency / health literacy strategy.	12/31/2015	N/A	Completed	Pass & Complete			
Cultural									
Competency /Health Literacy		2. Develop a training strategy focused on addressing the drivers of health disparities (beyond the availability of language-appropriate material).	3/31/2016	N/A	Completed	Pass & Complete	1		
		Major Risks to Implementation & Risk Mitigation Strategies	N/A	N/A	In Process	Pass & Ongoing			
		Major Dependencies on Organizational Workstreams	N/A	N/A	In Process	Pass & Ongoing			



Save & Return

Print

						T
Additional Cultural Competency /Health Literacy		Roles and Responsibilities	N/A	N/A	In Process	
	•	Key Stakeholders	N/A	N/A	In Process	111/7
Topic Areas						
		IT Expectations	N/A	N/A	In Process	
		Progress Reporting	N/A	N/A	In Process	

	Sect	ion 05 - IT System	ns and Processe	S	
•	1. Perform current state assessment of IT capabilities across network, identifying any critical gaps, including readiness for data sharing and the implementation of interoperable IT platform(s).	9/30/2016	N/A	Complete	
	Develop an IT Change Management Strategy.	12/31/2016	N/A	Complete	



Print

IT Sustance					
IT Systems and Processes	 Develop roadmap to achieving clin data sharing and interoperable syster across PPS network 		N/A	Complete	Pass & Complete
	4. Develop a specific plan for engagir attributed members in Qualifying Ent	- 6/30/2016	N/A	Complete	Pass & Complete
	5. Develop a data security and confidentiality plan.	N/A	N/A	In Process	Pass & Ongoing
	Major Risks to Implementation & Risk Mitigation Strategies	N/A	N/A	In Process	Pass & Ongoing
	Major Dependencies on Organization Workstreams	al N/A	N/A	In Process	Pass & Ongoing
Additional IT Systems and	Roles and Responsibilities	N/A	N/A	In Process	Pass & Ongoing
Processes Topic Areas					
	Key Stakeholders	N/A	N/A	In Process	Pass & Ongoing



Print				-	_		
	Progress Reporting	N/A	N/A	In Process	Pass & Ongoing		
Total							

		Sec	ction 06 - Perforn	nance Reporting			
Process Measure	AV Driving	Milestone	Required Due Date	Committed Due Date	Milestone Status	Reviewer Status	AV Awarded
	•	Establish reporting structure for PPS-wide performance reporting and communication.	3/31/2016	N/A	Completed	Pass & Complete	N/A
Performanc e Reporting	•	2. Develop training program for organizations and individuals throughout the network, focused on clinical quality and performance reporting.	N/A	N/A	In Process	Pass & Ongoing	N/A
		Major Risks to Implementation & Risk	21/2			2 22 :	
	•	Mitigation Strategies	N/A	N/A	In Process	Pass & Ongoing	
	•	Major Dependencies on Organizational Workstreams	N/A	N/A	In Process	Pass & Ongoing	
		Roles and Responsibilities	N/A	N/A	In Process	Pass & Ongoing	



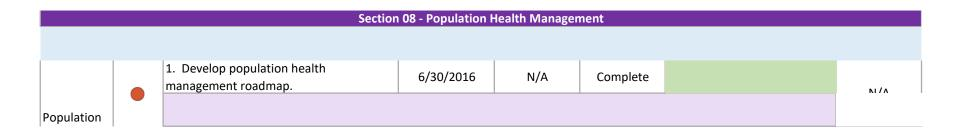
	Print		North Country Initiative - Samaritan - Domain 1 Organi				
Additional Performanc e Reporting Topic Areas							N/A
		Key Stakeholders	N/A	N/A	In Process	Pass & Ongoing	IN/A
		IT Expectations	N/A	N/A	In Process	Pass & Ongoing	
		Progress Reporting	N/A	N/A	In Process	Pass & Ongoing	
			Total				0

Section 07 - Practitioner Engagement									
Process Measure	AV Driving	Milestone	Required Due Date	Committed Due Date	Milestone Status	Reviewer Status	AV Awarded		
		1. Develop Practitioners communication and engagement plan.	12/31/2015	N/A	Complete	Pass & Complete			
Practitioner Engagement	•	2. Develop training / education plan targeting practioners and other professional groups, designed to educate them about the DSRIP program and your PPS-specific quality improvement agenda.	12/31/2015	N/A	Complete	Pass & Complete	N/A		
		Major Risks to Implementation & Risk Mitigation Strategies	N/A	N/A	In Process	Pass & Ongoing			



Print

_		Major Dependencies on Organizational	21/2	21/2		
		Workstreams	N/A	N/A	In Process	
ditional ctitioner		Roles and Responsibilities	N/A	N/A	In Process	
gagement Dic Areas	•	Key Stakeholders	N/A	N/A	In Process	
	•	IT Expectations	N/A	N/A	In Process	
		Progress Reporting	N/A	N/A	In Process	



Save & Return Print

Health	2. Finalize PPS-wide bed reduction plan.	12/31/2016	N/A	Complete		NI/A
						KIZA
	Major Risks to Implementation & Risk Mitigation Strategies	N/A	N/A	In Process		
	Major Dependencies on Organizational Workstreams	N/A	N/A	In Process		1
						IN/A
	Roles and Responsibilities	N/A	N/A	In Process		
Additional Population						197.50
Health Topic Areas	Key Stakeholders	N/A	N/A	In Process		N/A
	IT Expectations	N/A	N/A	In Process		
	Progress Reporting	N/A	N/A	In Process		



Print

Process Measure	AV Driving	Milestone	Required Due Date	Committed Due Date	Milestone Status	Reviewer Status	AV Awarded
		1. Perform a clinical integration 'needs assessment'.	12/31/2016	N/A	Completed	Pass & Complete	N/A
Clinical							IN/A
Integration		2. Develop a Clinical Integration strategy.	3/31/2016	N/A	Completed	Pass & Complete	N/A
							N/A N/A
		Major Risks to Implementation & Risk Mitigation Strategies	N/A	N/A	In Process	Pass & Ongoing	
		Major Dependencies on Organizational Workstreams	N/A	N/A	In Process	Pass & Ongoing	
		Roles and Responsibilities	N/A	N/A	In Process	Pass & Ongoing	
Additional Clinical							N/A
Integration Topic Areas		Key Stakeholders	N/A	N/A	In Process	Pass & Ongoing	IN/A
		IT Expectations	N/A	N/A	In Process	Pass & Ongoing	
		Progress Reporting	N/A	N/A	In Process	Pass & Ongoing	



Save & Return		Achievement Value (AV) Scorecard DY3, Q4 January 1, 2018 - March 31,	
	Print	North Country Initiative - Samaritan - Domain 1 Orgo	inizational AVs
		Total	0



Save & Return

Print

Achievement Value (AV) Scorecard DY3, Q4 January 1, 2018 - March 31, 2018 (Payment Quarter)

North Country Initiative - Samaritan AV Adjustments

AV Adjustment Scoresheet								
	AVs Per	Total	Total AVs	Total AV	Awarded	Adjusted	Net A	Vs Awarded
Adjustment	Project	Projects	Available	Net	Percentage	Aujusteu AVs	Net	Percentage AV
	rioject	Selected	Available	Awarded	AV	Avs	Awarded	reiteiltage Av
Organizational Adjustments (applied to all projects)	5.00	11.00	55.00	55.00	100%	0.00	55.00	100%
Project Adjustments (applied to one project only)	Various	11.00	169.67	145.50	86%	0.00	145.50	86%
Total			224.67	200.50	89%	0.00	200.50	89%

□ Organizational

☐ Project Adjustments

No AV Adjustments



Please note that there are no AV adjustments for North Country Initiative - Samaritan in DY2, Q1



Print

Achievement Value (AV) Scorecard DY3, Q4 January 1, 2018 - March 31, 2018 (Payment Quarter)

North Country Initiative - Samaritan - Project 2.a.i

Project Snapshot	
	DY3, Q4 Payn
	DY3, Q4 Payn DY3, Q4 Payn

Payment Snapshot	
DY3, Q4 Payment Available	\$ 2,180,553
DY3, Q4 Payment Earned	\$ 1,295,691

			2.a.i Scores	heet					
Domain	Component	Review Status	AVs Available	Net AVs Awarded	Percentage AV	Domain Funding % (DY3)	Domain Funding % (DY3, Q4)	Payment Available (\$)	Net Payment Earned (\$)
	Domain 1 Organizational	Complete	5.00	5.00	100%				
Domain 1	Project Implementation Speed	Complete	1.00	1.00	100%	40%	27%	581,481	581,481
	Patient Engagement Speed	N/A	0.00	0.00	0%				
	Domain 1 Subtotal		6.00	6.00	100%	40%	27%	581,481	581,481
Domain 2	Domain 2 Pay for Reporting (P4R)	Complete	15.00	15.00	100%	10%	7%	145,370	145,370
Domain 2	Domain 2 Pay for Performance (P4P	Complete	7.67	3.00	39%	50%	67%	1,453,702	568,840
	Domain 2 Subtotal			18.00	79%	60%	73%	1,599,072	714,210
	Total Complete		28.67	24.00	84%	100%	100%	2,180,553	1,295,691

Total Project 2.a.i AVs Awarded: 24 out of 28.6666666666

Hide Reviewer Comments

	Domain 1 Project Milestones Project 2.a.i							
AV Driving	Project Requirement and Metric/Deliverable	Required Due Date	Committed Due Date	Milestone Status	Reviewer Status	AVs Awarded		
	Module 1 - Major risks to implementation and mitigation strategies	Ongoing	N/A		Pass & Ongoing	N/A		
	Enter Revie	ewer Commer	nt					



Save & Return Print

Achievement Value (AV) Scorecard DY3, Q4 January 1, 2018 - March 31, 2018 (Payment Quarter) North Country Initiative - Samaritan - Project 2.a.i

Module 2 - Project Implementation Speed	Ongoing	N/A	In Process	Pass & Ongoing	1.00
Enter Revie	wer Commen	nt			
Total					1.00

	Domain 1 Project Prescribed M	lilestones P	roject 2.a.i					
AV Driving	Project Requirement and Metric/Deliverable	Required Due Date	Committed Due Date	Milestone Status	Reviewer Status	AVs Awarded		
•	1. All PPS providers must be included in the Integrated Delivery System. The IDS should include all medical, behavioral, post-acute, long-term care, and community-based service providers within the PPS network; additionally, the IDS structure must include payers and social service organizations, as necessary to support its strategy.	3/31/2018	3/31/2018	Completed	Pass & Complete	0.14		
	Enter Revie	wer Commer	nt					
	2. Utilize partnering HH and ACO population health management systems and capabilities to implement the PPS' strategy towards evolving into an IDS.	3/31/2017	3/31/2017	In Process	Pass & Complete	N/A		
	Enter Reviewer Comment							
	3. Ensure patients receive appropriate health care and community support, including medical and behavioral health, post-acute care, long term care and public health services.	3/31/2017	3/31/2017	In Process	Pass & Complete	N/A		
	Enter Revie	wer Commer	nt					
•	4. Ensure that all PPS safety net providers are actively sharing EHR systems with local health information exchange/RHIO/SHIN-NY and sharing health information among clinical partners, including directed exchange (secure messaging), alerts and patient record look up, by the end of Demonstration Year (DY) 3.	3/31/2018	3/31/2018	Completed	Pass & Complete			



Save & Return Print

Achievement Value (AV) Scorecard DY3, Q4 January 1, 2018 - March 31, 2018 (Payment Quarter)

North Country Initiative - Samaritan - Project 2.a.i

Enter Revie	wer Commer	nt					
5. Ensure that EHR systems used by participating safety net providers meet Meaningful Use and PCMH Level 3 standards and/or APCM by the end of Demonstration Year 3.	3/31/2018	3/31/2018	Completed	Pass & Complete	0.14		
Enter Reviewer Comment							
6. Perform population health management by actively using EHRs and other IT platforms, including use of targeted patient registries, for all participating safety net providers.	3/31/2018	3/31/2018	Completed	Pass & Complete	0.14		
Enter Revie	wer Commer	nt					
7. Achieve 2014 Level 3 PCMH primary care certification and/or meet state-determined criteria for Advanced Primary Care Models for all participating PCPs, expand access to primary care providers, and meet EHR Meaningful Use standards by the end of DY 3.	3/31/2018	3/31/2018	Completed	Pass & Complete	0.14		
Enter Reviewer Comment							
8. Contract with Medicaid Managed Care Organizations and other payers, as appropriate, as an integrated system and establish value-based payment arrangements.			In Process	Pass & Ongoing	N/A		
Enter Revie	wer Commer	nt					
9. Establish monthly meetings with Medicaid MCOs to discuss utilization trends, performance issues, and payment reform.	3/31/2017	3/31/2017	In Process	Pass & Complete	N/A		
Enter Revie	wer Commer	nt					
10. Re-enforce the transition towards value-based payment reform by aligning provider compensation to patient outcomes.	3/31/2018	3/31/2018	Completed	Pass & Complete	0.14		
Enter Revie	wer Commer	nt					



Save & Return Print

Achievement Value (AV) Scorecard DY3, Q4 January 1, 2018 - March 31, 2018 (Payment Quarter)

North Country Initiative - Samaritan - Project 2.a.i

11. Engage patients in the integrated delivery system through outreach				
and navigation activities, leveraging community health workers, peers,	3/31/2018	3/31/2018	Completed	0.14
and culturally competent community-based organizations, as				
Domain 2 Pay for Report	ting - Project	2.a.i		
T				
Adult Access to Preventive or Ambulatory Care - 20 to 44 years				0.3333333
				0.3333333
				0.3333333
				0.333333
				1
				0.25



Save & Return Achievement Value (AV) Scorecard DY3, Q4 January 1, 2018 - March 31, 2018 (Payment Quarter) North Country Initiative - Samaritan - Project 2.a.i

Print	North Country Initiative - Samaritan - Project 2.d.				
Enter Reviewer Comment					
	Pass & Ongoing	0.25			
Enter Reviewer Comment					
	Pass & Ongoing	0.25			
Enter Reviewer Comment					
	Pass & Ongoing	1			
Enter Reviewer Comment					
	Pass & Ongoing	1			
Enter Reviewer Comment					
	Pass & Ongoing	1			
Enter Reviewer Comment					
	Pass & Ongoing	1			
Enter Reviewer Comment					
PDI 90– Composite of all measures +/-	Pass & Ongoing	1			
Enter Reviewer Comment					
Percent of eligible providers with participating agreements with RHIOs, meeting Meaningful Use criteria at able to participate in bidirectional exchange	nd Pass & Ongoing				



15.00

Save & Return Achievement Value (AV) Scorecard DY3, Q4 January 1, 2018 - March 31, 2018 (Payment Quarter) North Country Initiative - Samaritan - Project 2.a.i Print Enter Reviewer Comment Pass & Ongoing 1 Enter Reviewer Comment Pass & Ongoing 0.5 Enter Reviewer Comment Pass & Ongoing 0.5 Enter Reviewer Comment

Total



Save & Return
Print

Achievement Value (AV) Scorecard DY3, Q4 January 1, 2018 - March 31, 2018 (Payment Quarter)

North Country Initiative - Samaritan - Project 2.a.i

Domain 2 Pay for Performance - Project 2.a.i **AV Driving** Measure **Reviewer Status** Adult Access to Preventive or Ambulatory Care - 20 to 44 years 0 0 0 0 0 0 0 1 0 1 1 0 0 Enter Reviewer Comment



Print

Achievement Value (AV) Scorecard DY3, Q4 January 1, 2018 - March 31, 2018 (Payment Quarter)

North Country Initiative - Samaritan - Project 2.a.ii

Project Snapshot					
Project Domain	System Transformation Projects (Domain 2)				
Project ID	2.a.ii				
	Increase Certification of Primary Care Practitioners				
Project Title	with PCMH Certification and/or Advanced Primary				
	Care Models (as developed under the New York				

Payment Snapshot	
DY3, Q4 Payment Available	\$ 1,480,829
DY3, Q4 Payment Earned	\$ 879,913

	2.a.ii Scoresheet								
Domain	Component	Review Status	AVs Available	Net AVs Awarded	Percentage AV	Domain Funding % (DY3)	Domain Funding % (DY3, Q4)	Payment Available (\$)	Net Payment Earned (\$)
	Domain 1 Organizational	Complete	5.00	5.00	100%	40%	27%	394,888	394,888
Domain 1	Project Implementation Speed	Complete	1.00	1.00	100%				
	Patient Engagement Speed	Complete	1.00	1.00	100%				
	Domain 1 Subtotal		7.00	7.00	100%	40%	27%	394,888	394,888
Domain 2	Domain 2 Pay for Reporting (P4R)	Complete	15.00	15.00	100%	10%	7%	98,722	98,722
Domain 2	Domain 2 Pay for Performance (P4P)	Complete	7.67	3.00	39%	50%	67%	987,220	386,303
	Domain 2 Subtotal		22.67	18.00	79%	60%	73%	1,085,942	485,025
	Total Complete		29.67	25.00	84%	100%	100%	1,480,829	879,913

Total Project 2.a.ii AVs Awarded: 25 out of 29.6666666666

Hide Reviewer Comments

	Domain 1 Project Milestones Project 2.a.ii							
AV Driving	Project Requirement and Metric/Deliverable Required Due Date Due				Reviewer Status	AVs Awarded		
	Module 1 - Major risks to implementation and mitigation strategies	Ongoing	N/A	In Process	Pass & Ongoing	N/A		
	Enter Reviewer Comment							



Save & Return

Achievement Value (AV) Scorecard DY3, Q4 January 1, 2018 - March 31, 2018 (Payment Quarter)

North Country Initiative - Samaritan - Project 2.a.ii

Print

	Module 2 - Project Implementation Speed	Ongoing	N/A	In Process	Pass & Ongoing	1.00
Enter Reviewer Comment						
					Pass & Ongoing	1
Enter Reviewer Comment						
Total					2.00	

	Domain 1 Project Prescribed Milestones - Project 2.a.ii							
AV Driving	Project Requirement and Metric/Deliverable	Required Due Date	Committed Due Date	Milestone Status	Reviewer Status	AVs Awarded		
	1. Ensure that all participating PCPs in the PPS meet NCQA 2014 Level 3							
	PCMH accreditation and/or meet state-determined criteria for Advanced	3/31/2018	3/31/2018	Completed	Pass & Complete	0.17		
	Primary Care Models by the end of DSRIP Year 3.							
	Enter Reviewer Comment							
	2. Identify a physician champion with knowledge of PCMH/APCM	3/31/2017	3/31/2017	Completed	Pass & Complete	N/A		
	implementation for each primary care practice included in the project.	3/31/2017	3/31/2017	Completed	1 ass & complete	IN/A		
	Enter Reviewer Comment							
	3. Identify care coordinators at each primary care site who are							
	responsible for care connectivity, internally, as well as connectivity to	3/31/2017	3/31/2017	Completed	Pass & Complete	N/A		
	care managers at other primary care practices.							
	Enter Reviewer Comment							



Print

Achievement Value (AV) Scorecard DY3, Q4 January 1, 2018 - March 31, 2018 (Payment Quarter)

North Country Initiative - Samaritan - Project 2.a.ii

F	TIHIC						
•	4. Ensure all PPS safety net providers are actively sharing EHR systems with local health information exchange/RHIO/SHIN-NY and sharing health information among clinical partners, including direct exchange (secure messaging), alerts and patient record look up by the end of Demonstration Year (DY) 3.	3/31/2018	3/31/2018	Completed	Pass & Complete	0.17	
	Enter Revie	wer Commen	it				
	5. Ensure that EHR systems used by participating safety net providers meet Meaningful Use and PCMH Level 3 standards and/or APCM by the end of Demonstration Year 3.	3/31/2018	3/31/2018	Completed	Pass & Complete	0.17	
	Enter Revie	wer Commen	nt				
	6. Perform population health management by actively using EHRs and other IT platforms, including use of targeted patient registries, for all participating safety net providers.	3/31/2018	3/31/2018	Completed	Pass & Complete	0.17	
	Enter Reviewer Comment						
	7. Ensure that all staff are trained on PCMH or Advanced Primary Care models, including evidence-based preventive and chronic disease management.	3/31/2018	3/31/2018	Completed	Pass & Complete	0.17	
	Enter Reviewer Comment						
	8. Implement preventive care screening protocols including behavioral health screenings (PHQ-2 or 9 for those screening positive, SBIRT) for all patients to identify unmet needs. A process is developed for assuring referral to appropriate care in a timely manner.	3/31/2017	3/31/2017	Completed	Pass & Complete	N/A	
	Enter Reviewer Comment						
					Pass & Complete	0.17	
	Enter Revie	wer Commen	nt				



Save & Return

Achievement Value (AV) Scorecard DY3, Q4 January 1, 2018 - March 31, 2018 (Payment Quarter)

North Country Initiative - Samaritan - Project 2.a.ii

Print


Domain 2 Pay for Reporting Project 2.a.ii					
Adult Access to Preventive or Ambulatory Care - 20 to 44 years		0.3333333			
		0.3333333			
		0.3333333			
		1			
		0.25			
		0.25			



Save & Return Achievement Value (AV) Scorecard DY3, Q4 January 1, 2018 - March 31, 2018 (Payment Quarter) North Country Initiative - Samaritan - Project 2.a.ii Print Enter Reviewer Comment Pass & Ongoing 0.25 Enter Reviewer Comment Pass & Ongoing 1 Enter Reviewer Comment PDI 90- Composite of all measures +/-Pass & Ongoing 1 Enter Reviewer Comment Percent of eligible providers with participating agreements with RHIOs, meeting Meaningful Use criteria and able Pass & Ongoing 1 to participate in bidirectional exchange Enter Reviewer Comment Pass & Ongoing



Save & Return	Achievement Value (AV) Scorecard DY3, Q4 January 1, 2018 - March 31, 2018 (Payment Quarter)
Print	North Country Initiative - Samaritan - Project 2.a.ii
	1
	1
	1
	1
	0.5
	0.5





Save & Return
Print

Achievement Value (AV) Scorecard DY3, Q4 January 1, 2018 - March 31, 2018 (Payment Quarter)

North Country Initiative - Samaritan - Project 2.a.ii

AV Driving	Measure	Reviewer Status	Avardad
	Adult Access to Preventive or Ambulatory Care - 20 to 44 years	Fail	0
	Enter Reviewer Comment		
		Fail	0
	Enter Reviewer Comment		
	Enter Reviewer Comment		
_		Fail	0
	Enter Reviewer Comment		
		Fail	0
	Enter Reviewer Comment		
		Fail	0
	Enter Reviewer Comment		
		Fail	0
	Enter Reviewer Comment		_
		Fail	0
	Enter Reviewer Comment	2 00 :	
	Forter Deviewer Comment	Pass & Ongoing	1
	Enter Reviewer Comment	Fail	
	Enter Reviewer Comment	Fall	0
	Enter Reviewer Comment	Pass & Ongoing	1
	Enter Reviewer Comment	rass & Oligoling	1
	Litter Neviewer Comment	Pass & Ongoing	1
	Enter Reviewer Comment	1 ass & Ongoing	1
	Litter Neviewer Comment	Fail	0
	Enter Reviewer Comment	run	- 0
	Enter Neviewer comment	Fail	0
	Enter Reviewer Comment		
	Total		3.00



Print

Achievement Value (AV) Scorecard DY3, Q4 January 1, 2018 - March 31, 2018 (Payment Quarter)

North Country Initiative - Samaritan - Project 2.a.iv

Project Snapshot					
Project Domain	System Transformation Projects (Domain 2)				
Project ID	2.a.iv				
Project Title	Create a medical village using existing hospital infrastructure				

Payment Snapshot	
DY3, Q4 Payment Available	\$ 2,250,322
DY3, Q4 Payment Earned	\$ 1,337,148

2.a.iv Scoresheet									
Domain	Component	Review Status	AVs Available	Net AVs Awarded	Percentage AV	Domain Funding % (DY3)	Domain Funding % (DY3, Q4)	Payment Available (\$)	Net Payment Earned (\$)
Domain 1	Domain 1 Organizational	Complete	5.00	5.00	100%	40%	27%	600,086	600,086
	Project Implementation Speed	Complete	1.00	1.00	100%				
	Patient Engagement Speed	Complete	1.00	1.00	100%				
	Domain 1 Subtotal			7.00	100%	40%	27%	600,086	600,086
Domain 2	Domain 2 Pay for Reporting (P4R)	Complete	15.00	15.00	100%	10%	7%	150,021	150,021
	Domain 2 Pay for Performance (P4P)	Complete	7.67	3.00	39%	50%	67%	1,500,214	587,040

Total Project 2.a.iv AVs Awarded: 25 out of 29.6666666666

Hide Reviewer Comments

	Domain 1 Project Milestones Project 2.a.iv							
AV Driving	Project Requirement and Metric/Deliverable		Committed Due Date	Milestone Status	Reviewer Status	AVs Awarded		
	Module 1 - Major risks to implementation and mitigation strategies	Ongoing	N/A	In Process	Pass & Ongoing	N/A		
	Enter Reviewer Comment							



Save & Return


Achievement Value (AV) Scorecard DY3, Q4 January 1, 2018 - March 31, 2018 (Payment Quarter)

North Country Initiative - Samaritan - Project 2.a.iv

Print

	Module 2 - Project Implementation Speed	Ongoing	N/A	In Process	Pass & Ongoing	1.00
	Enter Reviewer Comment					
					Pass & Ongoing	1
	Enter Reviewer Comment					
Total					2.00	

	Domain 1 Project Prescribed M	ilestones - Pi	oject 2.a.iv				
AV Driving	Project Requirement and Metric/Deliverable	Required Due Date	Committed Due Date	Milestone Status	Reviewer Status	AVs Awarded	
	1. Convert outdated or unneeded hospital capacity into an outpatient						
	services center, stand-alone emergency department/urgent care center			In Process	Pass & Ongoing	N/A	
	or other healthcare-related purpose.						
	Enter Reviewer Comment						
	2. Provide a detailed timeline documenting the specifics of bed reduction						
	and rationale. Specified bed reduction proposed in the project must	3/31/2017	3/31/2017	Completed	Pass & Complete	N/A	
	include active or "staffed" beds.						
	Enter Reviewer Comment						
	3. Ensure that all participating PCPs meet NCQA 2014 Level 3 PCMH						
	accreditation and/or meet state-determined criteria for Advanced	3/31/2018	3/31/2018	Completed	Pass & Complete	1.00	
	Primary Care Models by the end of DSRIP Year 3.						
	Enter Reviewer Comment						





4. Ensure that all safety net providers participating in Medical Villages are actively sharing EHR systems with local health information exchange/RHIO/SHIN-NY and sharing health information among clinical partners, including direct exchange (secure messaging), alerts and patient record look up.			In Process		N/A
Enter Povice	wer Commer	at .			N/A
6. Ensure that EHR systems used in Medical Villages meet Meaningful Use Stage 2	wer commen		In Process	Pass & Ongoing	N/A
Enter Revie	wer Commer	nt			
7. Ensure that services which migrate to a different setting or location (clinic, hospitals, etc.) are supported by the comprehensive community needs assessment.	3/31/2017	3/31/2017	Completed	Pass & Complete	N/A

	Domain 2 Pay for Reporting Project 2.a.iv					
AV Driving	Measure	Reviewer Status	AVs Awarded			
	Adult Access to Preventive or Ambulatory Care - 20 to 44 years		0.3333333			
,						



Save & Return Achievement Value (AV) Scorecard DY3, Q4 January 1, 2010 North Counti	3 - March 31, 2018 (Paymo y Initiative - Samaritan - I	
Enter Reviewer Comment		
	Pass & Ongoing	0.3333333
Enter Reviewer Comment		
	Pass & Ongoing	1
Enter Reviewer Comment		
	Pass & Ongoing	0.25
Enter Reviewer Comment		
	Pass & Ongoing	0.25
Enter Reviewer Comment		
	Pass & Ongoing	0.25
Enter Reviewer Comment		
	Pass & Ongoing	0.25
Enter Reviewer Comment		
	Pass & Ongoing	1
Enter Reviewer Comment		
	Pass & Ongoing	



Print Print	initiative - Samantan - P	roject z.u.iv
Enter Reviewer Comment		
	Pass & Ongoing	1
Enter Reviewer Comment		
	Pass & Ongoing	1
Enter Reviewer Comment		
PDI 90– Composite of all measures +/-	Pass & Ongoing	1
Enter Reviewer Comment		
Percent of eligible providers with participating agreements with RHIOs, meeting Meaningful Use criteria and able to participate in bidirectional exchange	Pass & Ongoing	1
Enter Reviewer Comment		
	Pass & Ongoing	1
Enter Reviewer Comment		
	Pass & Ongoing	1
Enter Reviewer Comment		
	Pass & Ongoing	1
Enter Reviewer Comment		
	Pass & Ongoing	



Save & Return	Achievement Value (AV) Scorecard DY3, Q4 January 1, 2018 - March 31, 2018 (Payment Quart		
Print	North Country Initiative - Samaritan - P	roject 2.a.iv	
		1	
		0.5	
		0.5	

	Domain 2 Pay for Performance Project 2.a.iv					
	Adult Access to Preventive or Ambulatory Care - 20 to 44 years	Fail	0			
			0			
			0			
			0			
	Enter Reviewer Comment					
-						



3.00

Save & Return Achievement Value (AV) Scorecard DY3, Q4 January 1, 2018 - March 31, 2018 (Payment Quarter) North Country Initiative - Samaritan - Project 2.a.iv Print Enter Reviewer Comment Fail 0 Enter Reviewer Comment Fail 0 Enter Reviewer Comment Pass & Ongoing 1 Enter Reviewer Comment Fail 0 Enter Reviewer Comment Pass & Ongoing 1 Enter Reviewer Comment Pass & Ongoing 1 Enter Reviewer Comment Fail 0 Enter Reviewer Comment Fail 0 Enter Reviewer Comment

Total



Save & Return
Print

Achievement Value (AV) Scorecard DY3, Q4 January 1, 2018 - March 31, 2018 (Payment Quarter)

North Country Initiative - Samaritan - Project 2.b.iv

Project Snapshot					

Payment Snapshot	
DY3, Q4 Payment Available	\$ 1,652,741
DY3, Q4 Payment Earned	\$ 982,064

	2.b.iv Scoresheet								
Domain	Component	Review Status	AVs Available	Net AVs Awarded	Percentage AV	Domain Funding % (DY3)	Domain Funding % (DY3, Q4)	Payment Available (\$)	Net Payment Earned (\$)
	Domain 1 Organizational	Complete	5.00	5.00	100%	40%		440,731	440,731
Domain 1	Project Implementation Speed	N/A	0.00	0.00	0%		27%		
	Patient Engagement Speed	Complete	1.00	1.00	100%				
	Domain 1 Subtotal		6.00	6.00	100%	40%	27%	440,731	440,731
Domain 2	Domain 2 Pay for Reporting (P4R)	Complete	15.00	15.00	100%	10%	7%	110,183	110,183
Domain 2	Domain 2 Pay for Performance (P4P)	Complete	7.67	3.00	39%	50%	67%	1,101,827	431,150
	Domain 2 Subtotal		22.67	18.00	79%	60%	73%	1,212,010	541,333
	Total	Complete	28.67	24.00	84%	100%	100%	1,652,741	982,064

Total Project 2.b.iv AVs Awarded: 24 out of 28.6666666666

Hide Reviewer Comments

	Domain 1 Project Milestones Project 2.b.iv						
AV Driving	Project Requirement and Metric/Deliverable		Committed Due Date	Milestone Status	Reviewer Status	AVs Awarded	
	Module 1 - Major risks to implementation and mitigation strategies	Ongoing	N/A	In Process	Pass & Ongoing	N/A	
	Enter Reviewer Comment						



Print						
	Module 2 - Project Implementation Speed	3/31/2017	3/31/2017	Completed	Pass & Complete	0.00
	Enter Reviewer Comment					
					Pass & Ongoing	1
	Enter Reviewer Comment					
	Total					1.00

	Domain 1 Project Prescribed Milestones - Project 2.b.iv						
AV Driving	Project Requirement and Metric/Deliverable	Required Due Date	Committed Due Date	Milestone Status	Reviewer Status	AVs Awarded	
	1. Develop standardized protocols for a Care Transitions Intervention Model with all participating hospitals, partnering with a home care service or other appropriate community agency.	3/31/2017	3/31/2017	Completed	Pass & Complete	N/A	
	Enter Revie	ewer Commer	nt				
	2. Engage with the Medicaid Managed Care Organizations and Health Homes to develop transition of care protocols that will ensure appropriate post-discharge protocols are followed.	9/30/2017	9/30/2017	Completed	Pass & Complete	N/A	
Enter Reviewer Comment							
	3. Ensure required social services participate in the project.	9/30/2017	9/30/2017	Completed	Pass & Complete	N/A	
Enter Reviewer Comment							
	4. Transition of care protocols will include early notification of planned discharges and the ability of the transition care manager to visit the patient in the hospital to develop the transition of care services.	3/31/2017	3/31/2017	Completed	Pass & Complete		




Save & Return Achievement Value (A	AV) Scorecard			3 - March 31, 2018 (Paym y Initiative - Samaritan - I			
Enter Reviewer Comment							
5. Protocols will include care record transitions with timely updates provided to the members' providers, particularly primary care provider.	3/31/2017	3/31/2017	Completed		N/A		
					N/A		
					N/A		
Domain 2 Pay for Report	ing Project	2 h iv					
Domain 2 ray for Report	ing Project	-15114					
Adult Access to Preventive or Ambulatory Care - 20 to 44 years					0.3333333		
					0.3333333		
					0.3333333		



New York State Department of Health Delivery System Reform Incentive Payment (DSRIP) Program

Print	ry miliative Samaritan i	
CAHPS Measures - Care Coordination with provider up-to-date about care received from other providers	Pass & Ongoing	1
Enter Reviewer Comment		
	Pass & Ongoing	0.25
Enter Reviewer Comment		
	Pass & Ongoing	0.25
Enter Reviewer Comment		
	Pass & Ongoing	0.25
Enter Reviewer Comment		
	Pass & Ongoing	0.25
Enter Reviewer Comment		
	Pass & Ongoing	1
Enter Reviewer Comment		
	Pass & Ongoing	1
Enter Reviewer Comment		
	Pass & Ongoing	1
Enter Reviewer Comment		





Save & Return

Print

Print		
Medicaid spending on Primary Care and community based behavioral health care	Pass & Ongoing	1
Enter Reviewer Comment		
PDI 90– Composite of all measures +/-	Pass & Ongoing	1
Enter Reviewer Comment		
Percent of eligible providers with participating agreements with RHIOs, meeting Meaningful Use criteria and able to participate in bidirectional exchange	Pass & Ongoing	1
Enter Reviewer Comment		
	Pass & Ongoing	1
Enter Reviewer Comment		
	Pass & Ongoing	1
Enter Reviewer Comment		
	Pass & Ongoing	1
Enter Reviewer Comment		
	Pass & Ongoing	1
Enter Reviewer Comment		
	Pass & Ongoing	1
Enter Reviewer Comment		



Save & Return Print	Achievement Value (AV) Scorecard DY3, Q4 January 1, 2018 North Country	8 - March 31, 2018 (Payme y Initiative - Samaritan - Pa	
Primary Care - Length of Relationship - Q3			0.5
			0.5

Domain 2 Pay for Performance Project 2.b.iv



Print

Achievement Value (AV) Scorecard DY3, Q4 January 1, 2018 - March 31, 2018 (Payment Quarter)

North Country Initiative - Samaritan - Project 2.d.i

	Project Snapshot							
Project Domain	System Transformation Projects (Domain 2)							
Project ID	2.d.i							
	Implementation of Patient Activation Activities to							
Project Title	Engage, Educate and Integrate the uninsured and							
	low/non-utilizing Medicaid populations into							

Payment Snapshot	
DY3, Q4 Payment Available	\$ 1,431,916
DY3, Q4 Payment Earned	\$ 1,113,713

		2.d.i Scores	heet							
Domain	Component	Review Status	AVs Available	Net AVs Awarded	Percentage AV	Domain Funding % (DY3)	Domain Funding % (DY3, Q4)	Payment Available (\$)	Net Payment Earned (\$)	
	Domain 1 Organizational	Complete	5.00	5.00	100%	40%				
Domain 1	Project Implementation Speed	Complete	1.00	1.00	100%		27%	381,844	381,844	
	Patient Engagement Speed	Complete	1.00	1.00	100%					
	Domain 1 Subtotal		7.00	7.00	100%	40%	27%	381,844	381,844	
Domain 2	Domain 2 Pay for Reporting (P4R)	Complete	4.00	4.00	100%	10%	7%	95,461	95,461	
Domain 2	Domain 2 Pay for Performance (P4P)	Complete	3.00	2.00	67%	50%	67%	954,611	636,407	
	Domain 2 Subtotal			6.00	86%	60%	73%	1,050,072	731,868	
	Total Complete		14.00	13.00	93%	100%	100%	1,431,916	1,113,713	

Total Project 2.d.i AVs Awarded: 13 out of 14

Hide Reviewer Comments

	Domain 1 Project Milestones Project 2.d.i							
AV Driving	Project Requirement and Metric/Deliverable	Required Due Date	Committed Due Date	Milestone Status	Reviewer Status	AVs Awarded		
	Module 1 - Major risks to implementation and mitigation strategies	Ongoing	N/A	In Process	Pass & Ongoing	N/A		
	Enter Reviewer Comment							



Save & Return

Print			North Countr	y initiative - Samaritan -	Project 2.a.i
Module 2 - Project Implementation Speed	Ongoing	N/A	Completed	Pass & Ongoing	1.00
				Pass & Ongoing	1
Enter Revi	ewer Commen	t			
Total					2.00

	Domain 1 Project Prescribed M	lilestones - P	roject 2.d.i				
AV Driving	Project Requirement and Metric/Deliverable	Required Due Date	Committed Due Date	Milestone Status	Reviewer Status	AVs Awarded	
•	1. Contract or partner with community-based organizations (CBOs) to engage target populations using PAM® and other patient activation techniques. The PPS must provide oversight and ensure that engagement is sufficient and appropriate.	3/31/2018	3/31/2018	Completed	Pass & Complete	0.111	
	Enter Reviewer Comment						
	2. Establish a PPS-wide training team, comprised of members with training in PAM® and expertise in patient activation and engagement.	3/31/2017	3/31/2017	Completed	Pass & Complete	N/A	
	Enter Reviewer Comment						
	3. Identify UI, NU, and LU "hot spot" areas (e.g., emergency rooms). Contract or partner with CBOs to perform outreach within the identified "hot spot" areas.	3/31/2017	3/31/2017	Completed	Pass & Complete	N/A	
	Enter Revie						
					Pass & Complete		



	Print			North Counti	ry initiative - Samaritan	Project 2.a.i		
	Enter Reviewer Comment							
	5. Train providers located within "hot spots" on patient activation techniques, such as shared decision-making, measurements of health literacy, and cultural competency.	3/31/2018	3/31/2018	Completed	Pass & Complete	0.111		
	Enter Revie	ewer Commer	nt					
	6. Obtain list of PCPs assigned to NU and LU enrollees from MCOs. Along with the member's MCO and assigned PCP, reconnect beneficiaries to his/her designated PCP (see outcome measurements in #10).	3/31/2017	3/31/2017	Completed	Pass & Complete	N/A		
	Enter Revie	ewer Commer	nt					
•	7. Baseline each beneficiary cohort (per method developed by state) to appropriately identify cohorts using PAM® during the first year of the project and again, at set intervals. Baselines, as well as intervals towards improvement, must be set for each cohort at the beginning of each performance period.	3/31/2018	3/31/2018	Completed	Pass & Complete	0.111		
	Enter Reviewer Comment							
					Pass & Complete	N/A		
	Enter Revie	ewer Commer	nt					
	9. Measure PAM® components	3/31/2018	3/31/2018	Completed	Pass & Complete	0.111		
	Enter Reviewer Comment							
	10. Increase the volume of non-emergent (primary, behavioral, dental) care provided to UI, NU, and LU persons.	3/31/2018	3/31/2018	Completed	Pass & Complete	0.111		
	Enter Reviewer Comment							



Print

	1.1.1.1.						
•	11. Contract or partner with CBOs to develop a group of community navigators who are trained in connectivity to healthcare coverage, community healthcare resources (including for primary and preventive services) and patient education.	3/31/2018	3/31/2018	Completed	Pass & Complete	0.111	
	Enter Revie	red in connectivity to healthcare coverage, esources (including for primary and preventive ucation. Solution					
	12. Develop a process for Medicaid recipients and project participants to report complaints and receive customer service.	3/31/2017	3/31/2017	Completed	Pass & Complete	N/A	
	Enter Revie	wer Commen	t				
	13. Train community navigators in patient activation and education, including how to appropriately assist project beneficiaries using the PAM®.	3/31/2017	3/31/2017	Completed	Pass & Complete	N/A	
	Enter Revie	wer Commen	t				
•	14. Ensure direct hand-offs to navigators who are prominently placed at "hot spots," partnered CBOs, emergency departments, or community events, so as to facilitate education regarding health insurance coverage, age-appropriate primary and preventive healthcare services and	3/31/2018	3/31/2018	Completed	Pass & Complete	0.111	
	15. Inform and educate navigators about insurance options and healthcare resources available to UI, NU, and LU populations.	3/31/2018	3/31/2018	Completed	Pass & Complete	0.111	
	Enter Reviewer Comment						
	16. Ensure appropriate and timely access for navigators when attempting to establish primary and preventive services for a community member.	3/31/2018	3/31/2018	Completed	Pass & Complete	0.111	
	Enter Reviewer Comment						
	17. Perform population health management by actively using EHRs and other IT platforms, including use of targeted patient registries, to track all patients engaged in the project.	3/31/2017	3/31/2017	Completed	Pass & Complete	N/A	



Save & Return

Print

Domain 2 Pay for Performance and Pay for Reporting - Project 2.d.i	
C&G CAHPS by PPS for uninsured- Getting timely appointments, care, and information	0.25
	0.25
	0.25
	0.25
	1
	1



Save & Return

Achievement Value (AV) Scorecard DY3, Q4 January 1, 2018 - March 31, 2018 (Payment Quarter)

North Country Initiative - Samaritan - Project 2.d.i

Use of primary and preventive care services-- Percent of attributed Medicaid members with no claims history for

Total

primary care and preventive services in measurement year compared to same in baseline year

1

Enter Reviewer Comment

4.00

	Domain 2 Pay for Performance Project 2.d.i		
AV Driving	Measure	Reviewer Status	AVS
		Fail	
	Enter Reviewer Comment		
		Fail	
	Enter Reviewer Comment		
		Fail	
	Enter Reviewer Comment		
		Fail	
	Enter Reviewer Comment		
		Pass & Ongoing	
	Enter Reviewer Comment		
	Enter Reviewer Comment		
		Pass & Ongoing	
	Enter Reviewer Comment		
	Total		2.00



Print

Achievement Value (AV) Scorecard DY3, Q4 January 1, 2018 - March 31, 2018 (Payment Quarter)

North Country Initiative - Samaritan - Project 3.a.i

	Project Snapshot						
Project Domain Clinical Improvement Projects (Domain 3)							
Project ID	3.a.i						
Project Title	Integration of primary care and behavioral health services						

Payment Snapshot	
DY3, Q4 Payment Available	\$ 980,413
DY3, Q4 Payment Earned	\$ 665,280

	3.a.i Scoresheet									
Domain	Component	Review Status	AVs Available	Net AVs Awarded	Percentage AV	Domain Funding % (DY3)	Domain Funding % (DY3, Q4)	Payment Available (\$)	Net Payment Earned (\$)	
	Domain 1 Organizational	Complete	5.00	5.00	100%	40%		392,165		
Domain 1	Project Implementation Speed	Complete	1.00	1.00	100%		40%		392,165	
	Patient Engagement Speed	Complete	1.00	1.00	100%					
	Domain 1 Subtotal		7.00	7.00	100%	40%	40%	392,165	392,165	
Domain 3	Domain 3 Pay for Reporting (P4R)	Complete	2.00	2.00	100%	10%	10%	98,041	98,041	
Domain 5	Domain 3 Pay for Performance	Complete	7.00	2.50	36%	50%	50%	490,206	175,074	
Domain 3 Subtotal			9.00	4.50	50%	60%	60%	588,248	273,115	
	Total	Complete	16.00	11.50	72%	100%	100%	980,413	665,280	

Total Project 3.a.i AVs Awarded: 11.5 out of 16

Hide Reviewer Comments

	Domain 1 Project Milestones Project 3.a.i								
AV Driving	Project Requirement and Metric/Deliverable	Required Due Date			Reviewer Status	AVs Awarded			
	Module 1 - Major risks to implementation and mitigation strategies	Ongoing	N/A	In Process	Pass & Ongoing	N/A			
	Enter Reviewer Comment								



Save & Return Print

•	Module 2 - Project Implementation Speed	Ongoing	N/A	In Process	Pass & Ongoing	1.00	
	Enter Reviewer Comment						
	Module 3 - Patient Engagement Speed	Ongoing	N/A	In Process	Pass & Ongoing	1	
	Enter Reviewer Comment						
Total							

	Domain 1 Project Prescribed Milestones - Project 3.a.i Models 1, 2 and 3								
	☑ 3.a.i Model 1 ☑ 3.a.i Model 2 ☑ 3.a.i Model 3								
Model	AV Driving	Project Requirement and Metric/Deliverable	Required Due Date	Committed Due Date	Milestone Status	Reviewer Status	AVs Awarded		
	•	 Co-locate behavioral health services at primary care practice sites. All participating primary care practices must meet 2014 NCQA level 3 PCMH or Advance Primary Care Model standards by DY 3. 	3/31/2018	3/31/2018	Completed	Pass & Complete	0.14285714		
		Enter Reviewer Comment							
		2. Develop collaborative evidence-based standards of care including medication management and care engagement process.	3/31/2017	3/31/2017	Completed	Pass & Complete	N/A		
3.a.i Model 1		Ent	ter Reviewer	Comment					
	•	3. Conduct preventive care screenings, including behavioral health screenings (PHQ-2 or 9 for those screening positive, SBIRT) implemented for all patients to identify unmet needs.	3/31/2018	3/31/2018	Completed	Pass & Complete	0.14285714		
		Ent	ter Reviewer	Comment					



	Print				North Count	ry mittative - Samaritan -	r roject S.u.r	
		4. Use EHRs or other technical platforms to track all patients engaged in this project.	3/31/2017	3/31/2017	Completed	Pass & Complete	N/A	
		En	ter Reviewer	Comment				
						Pass & Complete	0.14285714	
		En	ter Reviewer	Comment				
		6. Develop collaborative evidence-based standards of care including medication management and care engagement process.	3/31/2017	3/31/2017	Completed	Pass & Complete	N/A	
		En	ter Reviewer	Comment				
3.a.i Model 2	•	7. Conduct preventive care screenings, including behavioral health screenings (PHQ-2 or 9 for those screening positive, SBIRT) implemented for all patients to identify unmet needs.	3/31/2018	3/31/2018	Completed	Pass & Complete	0.14285714	
		En	ter Reviewer	Comment				
						Pass & Complete	N/A	
		En	ter Reviewer	Comment				
		9. Implement IMPACT Model at Primary Care Sites.	3/31/2018	3/31/2018	Completed	Pass & Complete	0.14285714	
		En	Enter Reviewer Comment					
	•	10. Utilize IMPACT Model collaborative care standards, including developing coordinated evidence-based care standards and policies and procedures for care engagement.	3/31/2017	3/31/2017	Completed	Pass & Complete		



Save & Return Achievement Value (AV) Scorecard DY3, Q4 January 1, 2018 - March 31, 2018 (Payment Quarter) North Country Initiative - Samaritan - Project 3.a.i Print 11. Employ a trained Depression Care Manager meeting 3/31/2017 3/31/2017 Completed N/A requirements of the IMPACT model. N/A 0.14285714 0.14285714 N/A **Domain 3 Pay for Performance and Pay for Reporting** Follow-up care for Children Prescribed ADHD Medications - Continuation Phase 0.5



Follow-up care for Children Prescribed ADHD Medications - Initiation Phase	Pass & Ongoing	0.5
		1

Domain 3 Pay for Performance and Pay for Reporting						
Adherence to Antipsychotic Medications for People with Schizophrenia	Pass & Ongoing	1				
		0.5				
		0				
		0				
		0				
		0				
		0				
		0				
P4P Measure DY3Q4						
		0				



Save & Return	Achievement Value (AV) Scorecard DY3, Q4 January 1, 2018	3 - March 31, 2018 (Payme	nt Quarter)
Print	North Count	ry Initiative - Samaritan -	Project 3.a.i
Initiation of Alcohol and Otl		0	

	Initiation of Alcohol and Other Drug Dependence Treatment (1 visit within 14 days)		0
	P4P Measure DY3Q4		
		Pass & Ongoing	1
	P4P Measure DY3Q4		
	Total		2.50



Print

Achievement Value (AV) Scorecard DY3, Q4 January 1, 2018 - March 31, 2018 (Payment Quarter)

North Country Initiative - Samaritan - Project 3.b.i

Project Snapshot					
Project Domain Clinical Improvement Projects (Domain 3)					
Project ID	3.b.i				
Project Title	Evidence-based strategies for disease management in high risk/affected populations. (adult only)				

Payment Snapshot	
DY3, Q4 Payment Available	\$ 722,955
DY3, Q4 Payment Earned	\$ 722,955

	3.b.i Scoresheet								
Domain	Component	Review Status	AVs Available	Net AVs Awarded	Percentage AV	Domain Funding % (DY3)	Domain Funding % (DY3, Q4)	Payment Available (\$)	Net Payment Earned (\$)
	Domain 1 Organizational	Complete	5.00	5.00	100%	40%	40%		
Domain 1	Project Implementation Speed	Complete	1.00	1.00	100%			289,182	289,182
	Patient Engagement Speed	Complete	1.00	1.00	100%				
	Domain 1 Subtotal		7.00	7.00	100%	40%	40%	289,182	289,182
Domain 3	Domain 3 Pay for Reporting (P4R)	Complete	8.00	8.00	100%	10%	60%	433,773	433,773
Domain 3	Domain 3 Pay for Performance (P4P)	Complete	0.00	0.00	N/A	50%	0%	-	-
	Domain 3 Subtotal			8.00	100%	60%	60%	433,773	433,773
Total Complet		Complete	15.00	15.00	100%	100%	100%	722,955	722,955

Total Project 3.b.i AVs Awarded: 15 out of 15

Hide Reviewer Comments

	Domain 1 Project Milestones Project 3.b.i							
AV Driving	Project Requirement and Metric/Deliverable	Required Due Date	Committed Due Date	Milestone Status	Reviewer Status	AVs Awarded		
	Module 1 - Major risks to implementation and mitigation strategies	Ongoing	N/A	In Process	Pass & Ongoing	N/A		
	Enter Reviewer Comment							



Save & Return

Print						•	
	Module 2 - Project Implementation Speed	Ongoing	N/A	In Process	Pass & Ongoing	1.00	
	Enter Reviewer Comment						
					Pass & Ongoing	1	
	Enter Revie	wer Commen	nt				
	Total					2.00	

	Domain 1 Project Prescribed Milestones - Project 3.b.i							
AV Driving	Project Requirement and Metric/Deliverable	Required Due Date	Committed Due Date	Milestone Status	Reviewer Status	AVs Awarded		
	1. Implement program to improve management of cardiovascular disease using evidence-based strategies in the ambulatory and community care setting.	3/31/2018	3/31/2018	Completed	Pass & Complete	0.10		
	Enter Reviewer Comment							
	2. Ensure that all PPS safety net providers are actively connected to EHR systems with local health information exchange/RHIO/SHIN-NY and share health information among clinical partners, including direct exchange (secure messaging), alerts and patient record look up, by the end of DY 3.	3/31/2018	3/31/2018	Completed	Pass & Complete	0.10		
	Enter Revie							
	3. Ensure that EHR systems used by participating safety net providers meet Meaningful Use and PCMH Level 3 standards and/or APCM by the end of Demonstration Year 3.	3/31/2018	3/31/2018	Completed	Pass & Complete	0.10		
	Enter Reviewer Comment							
					Pass & Complete			



Drint

Enter Review	wer Commer	nt				
5. Use the EHR to prompt providers to complete the 5 A's of tobacco control (Ask, Assess, Advise, Assist, and Arrange).	3/31/2018	3/31/2018	Completed	Pass & Complete	0.10	
Enter Review	wer Commer	nt				
6. Adopt and follow standardized treatment protocols for hypertension and elevated cholesterol.	3/31/2017	3/31/2017	Completed	Pass & Complete	N/A	
Enter Review	wer Commen	nt				
7. Develop care coordination teams including use of nursing staff, pharmacists, dieticians and community health workers to address lifestyle changes, medication adherence, health literacy issues, and patient self-efficacy and confidence in self-management.	3/31/2017	3/31/2017	Completed	Pass & Complete	N/A	
Enter Reviewer Comment						
8. Provide opportunities for follow-up blood pressure checks without a copayment or advanced appointment.	3/31/2018	3/31/2018	Completed	Pass & Complete	0.10	
Enter Reviewer Comment						
9. Ensure that all staff involved in measuring and recording blood pressure are using correct measurement techniques and equipment.	3/31/2017	3/31/2017	Completed	Pass & Complete	N/A	
Enter Reviewer Comment						
10. Identify patients who have repeated elevated blood pressure readings in the medical record but do not have a diagnosis of hypertension and schedule them for a hypertension visit.	3/31/2018	3/31/2018	Completed	Pass & Complete	0.10	
Enter Reviewer Comment						
				Pass & Complete		



Print

Print							
Enter Revie	wer Commer	nt					
12. Document patient driven self-management goals in the medical record and review with patients at each visit.	3/31/2018	3/31/2018	Completed	Pass & Complete	0.10		
Enter Revie	wer Commer	nt					
13. Follow up with referrals to community based programs to document participation and behavioral and health status changes.	3/31/2018	3/31/2018	Completed	Pass & Complete	0.10		
Enter Revie	wer Commer	it					
14. Develop and implement protocols for home blood pressure monitoring with follow up support.	3/31/2017	3/31/2017	Completed	Pass & Complete	N/A		
Enter Reviewer Comment							
15. Generate lists of patients with hypertension who have not had a recent visit and schedule a follow up visit.	3/31/2017	3/31/2017	Completed	Pass & Complete	N/A		
Enter Reviewer Comment							
16. Facilitate referrals to NYS Smoker's Quitline.	3/31/2017	3/31/2017	Completed	Pass & Complete	N/A		
Enter Reviewer Comment							
17. Perform additional actions including "hot spotting" strategies in high risk neighborhoods, linkages to Health Homes for the highest risk	3/31/2018	3/31/2018	Completed	Pass & Complete	0.10		
Enter Reviewer Comment							
18. Adopt strategies from the Million Hearts Campaign.	3/31/2017	3/31/2017	Completed	Pass & Complete	N/A		
Enter Reviewer Comment							
19. Form agreements with the Medicaid Managed Care organizations serving the affected population to coordinate services under this project.	3/31/2018	3/31/2018	Completed	Pass & Complete			



Save & Return Print	Achievement Value (AV) Scorecard DY3, Q4 January 1, 2018 North Coun	8 - March 31, 2018 (Paymer try Initiative - Samaritan - F	
			N/A
	Domain 3 Pay for Performance and Pay for Reporting		
Aspirin Use			0.5
			0.5
			1
_			1
			1



8.00

Save & Return Achievement Value (AV) Scorecard DY3, Q4 January 1, 2018 - March 31, 2018 (Payment Quarter) North Country Initiative - Samaritan - Project 3.b.i					
Medical Assistance with Smoking and Tobacco Use Cessation - Advised to Quit	Pass & Ongoing	0.3333333			
P4R Measure DY3Q4					
	Pass & Ongoing	0.3333333			
P4R Measure DY3Q4					
	Pass & Ongoing	0.3333333			
P4R Measure DY3Q4					
	Pass & Ongoing	0.5			
P4R Measure DY3Q4					
	Pass & Ongoing	0.5			
P4R Measure DY3Q4					
	Pass & Ongoing	1			
P4R Measure in DY3Q4					
	Pass & Ongoing	1			
P4R Measure DY3Q4					

Total



Print

Achievement Value (AV) Scorecard DY3, Q4 January 1, 2018 - March 31, 2018 (Payment Quarter)

North Country Initiative - Samaritan - Project 3.c.i

	Project Snapshot					
Project Domain	Clinical Improvement Projects (Domain 3)					
Project ID	3.c.i					
Project Title	Evidence-based strategies for disease management in high risk/affected populations. (adult only)					

Payment Snapshot	
DY3, Q4 Payment Available	\$ 728,418
DY3, Q4 Payment Earned	\$ 728,418

			3.c.i Scores	heet														
Domain	Component	Review Status	AVs Available	Net AVs Awarded	Percentage AV	Domain Funding % (DY3)	Domain Funding % (DY3, Q4)	Payment Available (\$)	Net Payment Earned (\$)									
	Domain 1 Organizational	Complete	5.00	5.00	100%	40%	40%	40%	40% 40%									
Domain 1	Project Implementation Speed	Complete	1.00	1.00	100%					40%	291,367	291,367						
	Patient Engagement Speed	Complete	1.00	1.00	100%													
	Domain 1 Subtotal		7.00	7.00	100%	40%	40%	291,367	291,367									
Domain 3	Domain 3 Pay for Reporting (P4R)	Complete	6.00	6.00	100%	10%	60%	437,051	437,051									
Domain 5	Domain 3 Pay for Performance (P4P)	Complete	0.00	0.00	N/A	50%	0%	-	-									
	Domain 2 Subtotal		6.00	6.00	100%	60%	60%	437,051	437,051									
	Total	Complete	13.00	13.00	100%	100%	100%	728,418	728,418									

Total Project 3.c.i AVs Awarded: 13 out of 13

Hide Reviewer Comments

	Domain 1 Project Milestones Project 3.c.i								
AV Driving	Project Requirement and Metric/Deliverable	Required Due Date	Committed Due Date	Milestone Status	Reviewer Status	AVs Awarded			
	Module 1 - Major risks to implementation and mitigation strategies	Ongoing	N/A	In Process	Pass & Ongoing	N/A			
	Enter Reviewer Comment								



Print

Module 2 - Project Implementation Speed	Ongoing	N/A	In Process	Pass & Ongoing	1.00		
Enter Reviewer Comment							
Module 3 - Patient Engagement Speed	Ongoing	N/A	In Process	Pass & Ongoing	1		
Enter Reviewer Comment							
Total					2.00		

	Domain 1 Project Prescribed Milestones - P	roject 3.c.i							
AV Driving	Project Requirement and Metric/Deliverable	Committed Due Date	Milestone Status	Reviewer Status	AVs Awarded				
	1. Implement evidence-based best practices for disease management, specific to diabetes, in community and ambulatory care settings.	3/31/2018	Completed	Pass & Complete	0.33				
	Enter Reviewer Commer	nt							
	2. Engage at least 80% of primary care providers within the PPS in the implementation of disease management evidence-based best practices.	3/31/2017	Completed	Pass & Complete	N/A				
	Enter Reviewer Comment								
•	3. Develop care coordination teams (including diabetes educators, nursing staff, behavioral health providers, pharmacy, community health workers, and Health Home care managers) to improve health literacy, patient self-efficacy, and patient self-management.	3/31/2017	Completed	Pass & Complete	N/A				
	Enter Reviewer Comment								
	4. Develop "hot spotting" strategies, in concert with Health Homes, to implement programs such as the Stanford Model for chronic diseases in high risk neighborhoods.	3/31/2017	Completed	Pass & Complete	N/A				
	Enter Reviewer Comment								



Print

5. Ensure coordination with the Medicaid Managed Care organizations serving the target population.	3/31/2018	Completed	Pass & Complete	0.33			
Enter Reviewer Comment							
6. Use EHRs or other technical platforms to track all patients engaged in this project.	3/31/2017	Completed	Pass & Complete	N/A			
Enter Reviewer Commen	Enter Reviewer Comment						
7. Meet Meaningful Use and PCMH Level 3 standards and/or APCM by the end of Demonstration Year 3 for EHR systems used by participating safety net providers.	3/31/2018	Completed	Pass & Complete	0.33			
Enter Reviewer Comment							
Total				1.00			

	Domain 3 Pay for Performance and Pay for Reporting						
AV Driving	Measure	Reviewer Status	AVs Awarded				
	Comprehensive Diabetes Care: Hemoglobin A1c (HbA1c) Poor Control (>9.0%) ±	Pass & Ongoing	1				
	P4R Measure in DY3Q4						
	Comprehensive Diabetes screening – All Four Tests (HbA1c, lipid profile, dilated eye exam, nephropathy monitor)	Pass & Ongoing	1				
	P4R Measure in DY3Q4						
	Flu Shots for Adults Ages 18 – 64	Pass & Ongoing	1				
	P4R Measure in DY3Q4						
	Health Literacy (QHL13, 14, and 16)	Pass & Ongoing	1				



P.	Print		
	P4R Measure in DY3Q4		
	Medical Assistance with Smoking and Tobacco Use Cessation - Advised to Quit	Pass & Ongoing	0.3333333
	P4R Measure in DY3Q4		
	Medical Assistance with Smoking and Tobacco Use Cessation - Discussed Cessation Medication	Pass & Ongoing	0.3333333
	P4R Measure in DY3Q4		
	Medical Assistance with Smoking and Tobacco Use Cessation - Discussed Cessation Strategies	Pass & Ongoing	0.3333333
	P4R Measure in DY3Q4		
	Prevention Quality Indicator # 1 (DM Short term complication) ±	Pass & Ongoing	1
	P4R Measure in DY3Q4		
	Total		6.00



Print

Achievement Value (AV) Scorecard DY3, Q4 January 1, 2018 - March 31, 2018 (Payment Quarter)

North Country Initiative - Samaritan - Project 3.c.ii

Project Snapshot							
Project Domain	Clinical Improvement Projects (Domain 3)						
Project ID	3.c.ii						
	Implementation of evidence-based strategies in						
Project Title	the community to address chronic disease-primary						
	and secondary prevention strategies (adult only).						

Payment Snapshot	
DY3, Q4 Payment Available	\$ 722,325
DY3, Q4 Payment Earned	\$ 722,325

	3.c.ii Scoresheet															
Domain	Component	Review Status	AVs Available	Net AVs Awarded	Percentage AV	Domain Funding % (DY3)	Domain Funding % (DY3, Q4)	Payment Available (\$)	Net Payment Earned (\$)							
	Domain 1 Organizational	Complete	5.00	5.00	100%	40%	40% 40									
Domain 1	Project Implementation Speed	N/A	0.00	0.00	0%			40%	288,930	288,930						
	Patient Engagement Speed	Complete	1.00	1.00	100%											
	Domain 1 Subtotal		6.00	6.00	100%	40%	40%	288,930	288,930							
Domain 3	Domain 3 Pay for Reporting (P4R)	Complete	6.00	6.00	100%	10%	60%	433,395	433,395							
Domain 3	Domain 3 Pay for Performance (P4P)	Complete	0.00	0.00	N/A	50%	0%	-	-							
	Domain 3 Subtotal			6.00	100%	60%	60%	433,395	433,395							
	Total	Complete	12.00	12.00	100%	100%	100%	722,325	722,325							

Total Project 3.c.ii AVs Awarded: 12 out of 12

Hide Reviewer Comments

	Domain 1 Project Milestones Project 3.c.ii								
AV Driving	Project Requirement and Metric/Deliverable		Committed Due Date	Milestone Status	Reviewer Status	AVs Awarded			
	Module 1 - Major risks to implementation and mitigation strategies	Ongoing	N/A	In Process	Pass & Ongoing	N/A			
	Enter Reviewer Comment								



Save & Return

JE .	Print					
	Module 2 - Project Implementation Speed	9/30/2016	9/30/2017	Completed	Pass & Ongoing	0.00
	Enter Reviewer Comment					
					Pass & Ongoing	1
	Enter Revie	wer Commen	nt			
	Total					1.00

	Domain 1 Project Prescribed N	lilestones - P	roject 3.c.ii					
AV Driving	Project Requirement and Metric/Deliverable	Required Due Date	Committed Due Date	Milestone Status	Reviewer Status	AVs Awarded		
	Implement Center for Disease Control (CDC)-recognized National Diabetes Prevention Programs (NDPP) and/or create partnerships with community sites to refer patients to CDC-recognized programs.	9/30/2016	9/30/2016	Completed	Pass & Complete	N/A		
	Enter Revie	wer Commer	nt					
	2. Use EHRs or other technical platforms to track all patients engaged in this project.	9/30/2016	9/30/2016	Completed	Pass & Complete	N/A		
	Enter Reviewer Comment							
	3. Identify high-risk patients (including those at risk for onset of diabetes or with pre-diabetes) and establish referral process to institutional or community NDPP delivery sites.	9/30/2016	9/30/2016	Completed	Pass & Complete	N/A		
	Enter Reviewer Comment							
					Pass & Complete	N/A		
	Enter Revie	wer Commer	nt					



Save & Return	

5. Establish lifestyle modification programs including diet, tobacco use, and exercise and medication compliance.	9/30/2016	9/30/2016	Completed	Pass & Complete	N/A	
Enter Reviewer Comment						
6. Ensure coordination with Medicaid Managed Care organizations and Health Homes for eligible/involved patients. providers.	9/30/2016	9/30/2016	Completed		N/A	

Domain 3 Pay for Performance and Pay for Reporting				
Comprehensive Diabetes Care: Hemoglobin A1c (HbA1c) Poor Control (>9.0%) ±	Pass & Ongoing	1		
		1		
		1		
		_		
		1		
P4R Measure in DY3Q4				



Save & Return Print	Achievement Value (AV) Scorecard DY3, Q4 January 1, 2018 North Count	: - March 31, 2018 (Paymo ry Initiative - Samaritan -	-
	P4R Measure in DY3Q4		
		Pass & Ongoing	0.3333333
	P4R Measure in DY3Q4		
		Pass & Ongoing	0.3333333
	P4R Measure in DY3Q4		
		Pass & Ongoing	1
	P4R Measure in DY3Q4		
	Total		6.00



Print

Achievement Value (AV) Scorecard DY3, Q4 January 1, 2018 - March 31, 2018 (Payment Quarter)

North Country Initiative - Samaritan - Project 4.a.iii

	Project Snapshot			
Project Domain	Domain 4: Population-wide Projects: New York's			
Project ID	4.a.iii			
Project Title	Strengthen Mental Health and Substance Abuse Infrastructure Across Systems			

Payment Snapshot	
DY3, Q4 Payment Available	\$ 555,635
DY3, Q4 Payment Earned	\$ 555,635

	4.a.iii Scoresheet								
Domain	Component	Review Status	AVs Available	Net AVs Awarded	Percentage AV	Domain Funding % (DY3)	Domain Funding % (DY3, Q4)	Payment Available (\$)	Net Payment Earned (\$)
	Domain 1 Organizational	Complete	5.00	5.00	100%	40%	40%	222,254	
Domain 1	Project Implementation Speed	N/A	0.00	0.00	0%				222,254
	Patient Engagement Speed	N/A	0.00	0.00	0%				
	Domain 1 Subtotal		5.00	5.00	100%	40%	40%	222,254	222,254
Domain 4	Domain 4 Pay for Reporting (P4R)	Complete	11.00	11.00	100%	60%	60%	333,381	333,381
Domain 4	Domain 4 Pay for Performance (P4P)	N/A	N/A	N/A	N/A	0%	0%	-	-
Domain 4 Subtotal			11.00	11.00	100%	60%	60%	333,381	333,381
	Total	Complete	16.00	16.00	100%	100%	100%	555,635	555,635

Total Project 4.a.iii AVs Awarded: 16 out of 16

Hide Reviewer Comments

	Domain 4 Pay for Performance and Pay for Reporting - Project 4.a.iii (all Milestones are P4R in DY2)					
AV Driving	Measure	Reviewer Status	AVs Awarded			
	Age-adjusted preventable hospitalizations rate per 10,000 - Aged 18+ years – Ratio of Hispanics to White non-Hispanics	Pass & Ongoing	1			
	Enter Reviewer Comment					



Save & Return

E	Print		
	Age-adjusted suicide death rate per 100,000	Pass & Ongoing	1
	Enter Reviewer Comment		
		Pass & Ongoing	1
	Enter Reviewer Comment		
		Pass & Ongoing	1
	Enter Reviewer Comment		
		Pass & Ongoing	1
	Enter Reviewer Comment		
		Pass & Ongoing	1
	Enter Reviewer Comment		
		Pass & Ongoing	1
	Enter Reviewer Comment		
		Pass & Ongoing	1
	Enter Reviewer Comment		
		Pass & Ongoing	1
	Enter Reviewer Comment		



Save & Return Achievement Value (AV) Scorecard DY3, Q4 January 1, 2018 - March 31, 2018 (Payment Quar North Country Initiative - Samaritan - Project 4.				
Age-adjusted preventable hospitalizations rate per 10,000 - Aged 18+ years		1		
Enter Reviewer Comment				
	Pass & Ongoing	1		
Enter Reviewer Comment				
Total		11.00		



Print

Achievement Value (AV) Scorecard DY3, Q4 January 1, 2018 - March 31, 2018 (Payment Quarter)

North Country Initiative - Samaritan - Project 4.b.ii

Project Snapshot				
Project Domain Domain 4: Population-wide Projects: New York's				
Project ID	4.b.ii			
	Increase Access to High Quality Chronic Disease			
Project Title	Preventive Care and Management in Both Clinical			
	and Community Settings			

Payment Snapshot	
DY3, Q4 Payment Available	\$ 472,290
DY3, Q4 Payment Earned	\$ 472,290

	4.b.ii Scoresheet								
Domain	Component	Review Status	AVs Available	Net AVs Awarded	Percentage AV	Domain Funding % (DY3)	Domain Funding % (DY3, Q4)	Payment Available (\$)	Net Payment Earned (\$)
	Domain 1 Organizational	Complete	5.00	5.00	100%	40%		188,916	188,916
Domain 1	Project Implementation Speed	N/A	0.00	0.00	0%		40%		
	Patient Engagement Speed	N/A	0.00	0.00	0%				
	Domain 1 Subtotal			5.00	100%	40%	40%	188,916	188,916
Domain 4	Domain 4 Pay for Reporting (P4R)	Complete	17.00	17.00	100%	60%	60%	283,374	283,374
Domain 4	Domain 4 Pay for Performance (P4P)	N/A	N/A	N/A	N/A	0%	0%	-	-
	Domain 4 Subtotal			17.00	100%	60%	60%	283,374	283,374
	Total	Complete	22.00	22.00	100%	100%	100%	472,290	472,290

Total Project 4.b.ii AVs Awarded: 22 out of 22

Hide Reviewer Comments

Domain 4 Pay for Performance and Pay for Reporting					
AV Driving	Measure	Reviewer Status	AVs Awarded		
•	Percentage of premature death (before age 65 years)	Pass & Ongoing	1		
	Enter Reviewer Comment				



Save & Return

E	Print		
	Percentage of premature death (before age 65 years) – Ratio of Black non-Hispanics to White non-Hispanics	Pass & Ongoing	1
	Enter Reviewer Comment		
		Pass & Ongoing	1
	Enter Reviewer Comment		
		Pass & Ongoing	1
	Enter Reviewer Comment		
		Pass & Ongoing	1
	Enter Reviewer Comment		
		Pass & Ongoing	1
	Enter Reviewer Comment		
		Pass & Ongoing	1
	Enter Reviewer Comment		
		Pass & Ongoing	1
	Enter Reviewer Comment		
		Pass & Ongoing	1
	Enter Reviewer Comment		



Save & Return

Print		
Percentage of children and adolescents who are obese	Pass & Ongoing	1
Enter Reviewer Comment		
	Pass & Ongoing	1
Enter Reviewer Comment		
	Pass & Ongoing	1
Enter Reviewer Comment		
	Pass & Ongoing	1
Enter Reviewer Comment		
	Pass & Ongoing	1
Enter Reviewer Comment		
	Pass & Ongoing	1
Enter Reviewer Comment		
	Pass & Ongoing	1
Enter Reviewer Comment		
	Pass & Ongoing	1
Enter Reviewer Comment		



Save & Return

Achievement Value (AV) Scorecard DY3, Q4 January 1, 2018 - March 31, 2018 (Payment Quarter)

North Country Initiative - Samaritan - Project 4.b.ii

Print

Total 17.00