

Behavioral Health (HARP, Depression, Bipolar Disorder)

Clinical Advisory Group

Meeting Date: October 6

October 6

Content

Introductions & Tentative Meeting Schedule and Agenda

- A. Bundles Understanding the Approach
- B. Depression Bundle Current State
- C. Bipolar Disorder Bundle
- D. Bipolar Disorder Outcome Measures



Tentative Meeting Schedule & Agenda

Depending on the number of issues address during each meeting, the meeting agenda for each CAG meeting will consist of the following:

Meeting 1

- Clinical Advisory Group- Roles and Responsibilities
 Bundles Understanding the Approach
- Introduction to Value Based Payment
- HARP Population Definition and Analysis
- Introduction to Outcome Measures

Meeting 2

- Recap First Meeting
- HARP Population Quality Measures

Meeting 3

- - Depression Bundle
 - Bipolar Disorder Bundle
- Introduction to Bipolar Disorder Outcome Measures

Meeting 4

- Depression Outcome Measures
- Trauma and Stressor Bundle
- Wrap-up of open questions

If necessary, a fifth meeting can be planned



Any Questions, Comments or Suggestions from the Second Meeting?

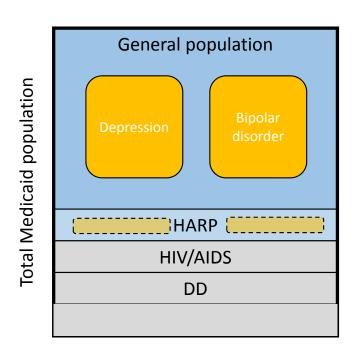
Content of Behavioral Health CAG Meeting 2

HARP Population Quality Measures



Department of Health

Today we look at the bipolar and depression episode for the general population



- For the general population those episodes can be used for contracting.
- Patients in a subpopulation can have one or more episodes.
- However, for subpopulation contracts episodes are only used for analytical purposes. They can be used to help inform analysis on what is happening within the subpopulation.
- But they do not form the basis of any financial, contractual care arrangement.
 Subpopulation arrangements are inclusive of total cost of care and outcomes are measured at the level of the whole subpopulation.

October 6

A. Understanding the Approach

Bundles



Why HCI3?

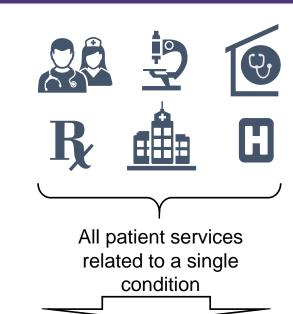
- One of two nationally used bundled payment programs
- Specifically built for use in value based payment
- Not-for-profit and independent
- Open source
- Clinically validated
- National standard which evolves based on new guidelines as well as lessons learned



Evidence Informed Case Rates (ECRs)

Evidence Informed Case Rates (ECRs) are the HCI3 episode definitions

- ECRs are patient centered, time-limited, episodes of treatment
- Include all covered services related to the specific condition
 - E.g.: surgery, procedures, management, ancillary, lab, pharmacy services
- Distinguish between "typical" services from "potentially avoidable" complications
- Are based on clinical logic: Clinically vetted and developed based on evidence-informed practice guidelines or expert opinions





Sum of services (based on encounter data the State receives from MCOs).

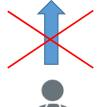


Clinical Logic

Depression



Initial psychologist visit, during which a diagnosis of depression is given.



Doctor visit for a fractured leg (e.g. a sports injury).



Depression as an Example



ER Visits and inpatient admissions related to depression episode conditions.





Prescription medicine to treat depression condition.



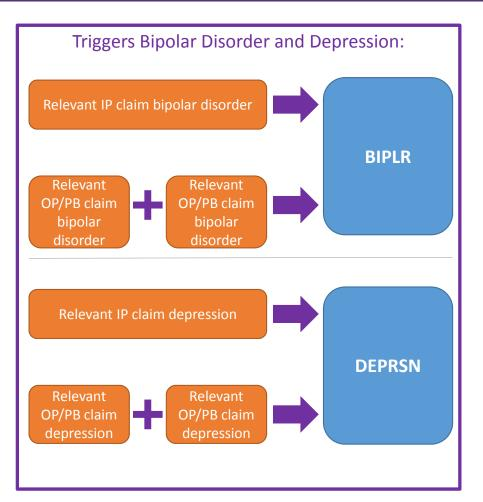


Inpatient admission caused by acute exacerbation.



Episode Component: Triggers

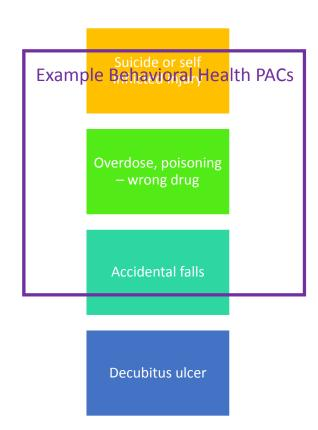
- A trigger signals the opening of an episode, e.g.:
 - Inpatient Facility Claim
 - Outpatient Facility Claim
 - Professional Claim
- More than one trigger can be used for an episode
 - Often a confirming claim is used to reduce false positives
- Trigger codes are unique to each episode—no overlaps





Episode Components: PACs

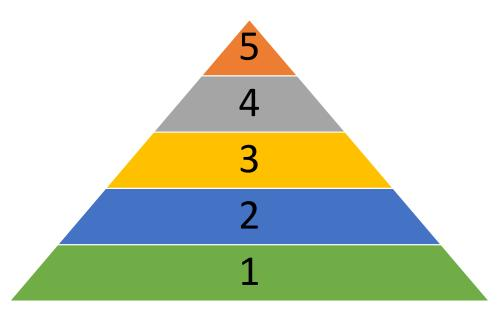
- Costs are separated for "typical" care, from costs associated with care for Potentially Avoidable Complications (PACs)
- PACs can stem from poor coordination, failure to implement evidence-based practices or from medical error
- PACs for chronic conditions and some acute conditions have been endorsed by the NQF as comprehensive outcome measures1
- Expected costs of PACs are built in as an incentive towards a shared savings
- Only events that are generally considered to be (potentially) avoidable by the caregivers that manage and co-manage the patient are labeled as 'PACs'
- Examples of PACs: exacerbations, ambulatory-care sensitive admissions, and inpatient-based patient safety features





Episode Components: Leveling

The grouper uses the concept of leveling (1-5), in which individual associated episodes may get grouped together into a "bundles" as you move higher in the levels.



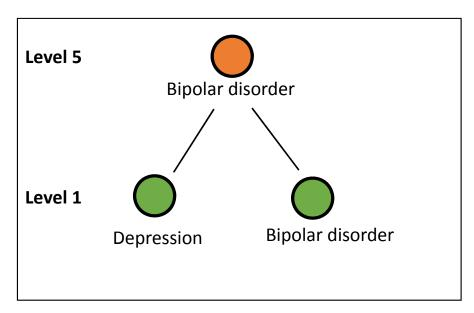
As you move higher up in levels, associated episodes get grouped together into a bundle, in our example, depression rolls up under bipolar

In Level 1, claims are grouped into defined episodes, for example depression and bipolar disorders exist as separate episodes at level 1.



Leveling for Depression and Bipolar Disorder

- At level 1 both depression and bipolar disorder are separate episodes
- At level 5 depression rolls up under bipolar disorder as typical cost, if the bipolar episode started earlier





Risk Adjustment for Episodes



Make "apples-to-apples" comparisons between providers by accounting for differences in their patient populations



Takes the patient factors (co-morbidity, severity of condition at outset, etc.) out of the equation



Separate risk adjustment models are created for 'typical' services and for 'potentially avoidable complications'



Inclusion and Identification of Risk Factors

Risk Factors

- Patient demographics Age, gender, etc.
- Risk factors Co-morbidities
- Subtypes Markers of clinical severity within an episode

Patient related risk factors

Episode related risk factors

Examples of Sub Types

Bipolar Disorder Subtypes: Severe Bipolar Disorder, Depressive Personality, Homicidal ideation

Depression Subtypes: Severe depression, Suicidal ideation, Depressive Personality

Identification Risk Factors

- Risk factors come from historic claims (prior to start of an episode) and same list is applied across all episode types
- Subtypes identified from claims at start of the episode and specific to episode type



Four Important Costs Drivers for Episodes are Price, Volume, PACs and Service Mix



Cost Drivers



Price

The price of a service can vary based on providers' own costs (e.g. wages).

In NYS, we will in the beginning only use pricestandardized data.



Volume

The volume of services rendered (e.g. doing 1 psychiatric evaluation vs. 3 in the first 2 months).



PACs

Potentially avoidable complications (e.g. acute situation).



Service Mix

The mix of services and intensity of care received during the episode (e.g. inpatient vs. outpatient point of care).



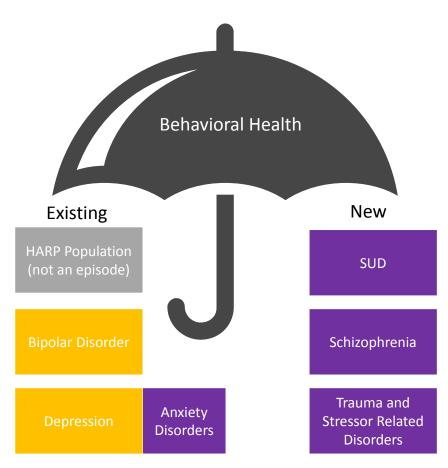
October 6 17

B. Bundles

Depression



Upcoming Enhancements to BH Episodes



- The BH Clinical Validation Group (CVG) is working to adjust current episodes and also to create new BH episodes.
 - SUDs being enhanced to include tobacco and alcohol abuse subtypes.
 - Schizophrenia bundle is being created.
 - Depression being changed to Depression & Anxiety.
 - Trauma and Stressor Related Disorders bundle is being created and will include PTSD and stress, adjustment, and mood disorders.
- These bundles all fall under the BH umbrella.



Depression Bundle



Trigger

- Inpatient claim with depression as principal diagnosis OR
- Outpatient or professional billing claim with E&M (evaluation and management) service and depression as diagnosis

Confirming trigger

 Another trigger as stated above at least 30 days after the first trigger Bundle is open until end of analysis period

Included in bundle:

- All typical and complication costs for depression during the duration of the bundle
- Complication includes, but are not limited to:
 - Suicide or self inflicted injury
 - overdose, poisoning wrong drug
 - accidental falls
 - decubitus ulcer



Depression episodes account for nearly \$154M in Annual Medicaid Spend

40

30



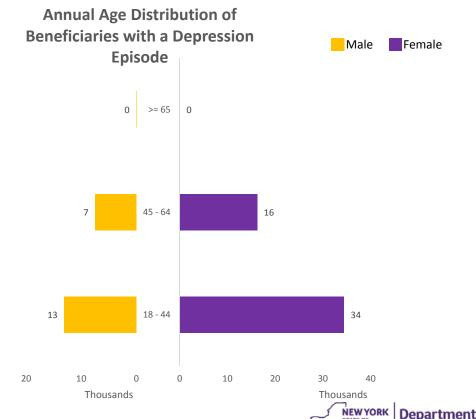
Total Annual Cost of Depression (to the State)

\$154M



Average Costs per Episode for Beneficiaries with a Depression Episode

\$1,100



Costs Included

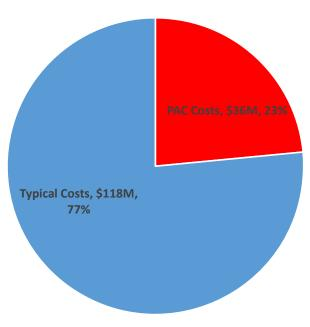
- Fee-for-service and MCO payments (paid encounters);
- Caveat: add-on payments included in some cost data, not in others (GME/IME, HCRA, Capital). Data not yet standardized.
 Source: 01/01/2012 12/31/2013 Medicaid claims, Level 5, General Population

October 6 21

PAC Costs Represent \$36M of All Depression Annual Costs

% Potentially Avoidable Complication Costs Relative to Total Costs of Depression Episodes

Total Annual Depression Spend: \$154M

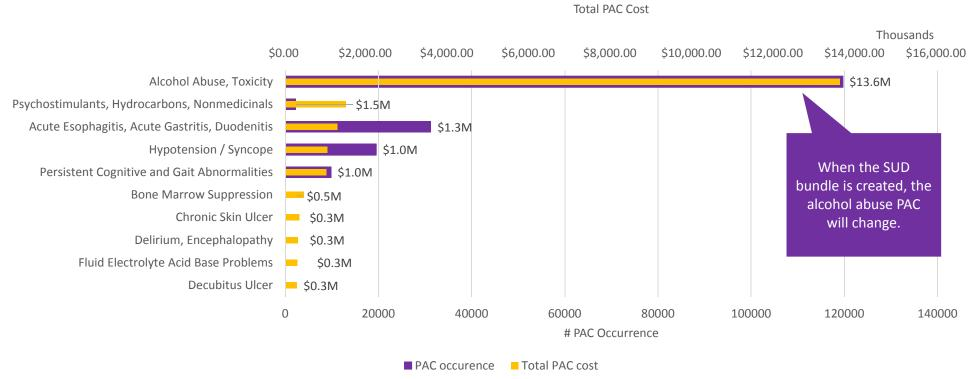


Costs Included

- · Fee-for-service and MCO payments (paid encounters);
- Caveat: add-on payments included in some cost data, not in others (GME/IME, HCRA, Capital). Data not yet standardized.
 Source: 01/01/2012 12/31/2013 Medicaid claims, Level 5, General Population

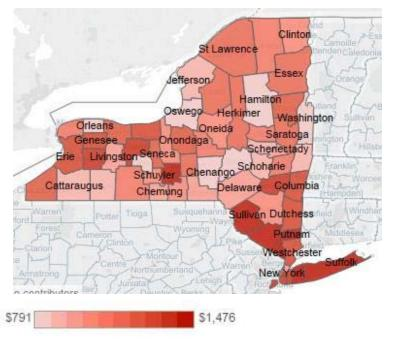


Top 10 Depression PACs Represent 57% of the Total Cost of Depression PACs

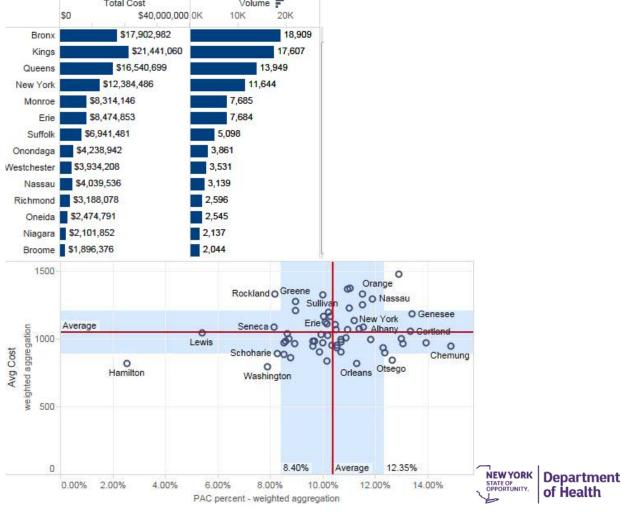


The Average Cost per Depression Episode is Between \$800 and

\$1,500



Brighter red means higher costs



Source: 01/01/2012 – 12/31/2013 Medicaid claims, Level 5, General Population

Future Changes to the Depression Bundle

- The depression bundle is being enhanced by a Clinical Validation Group to include anxiety related disorders, including OCD and panic disorders.
 - Both should in principle be detected by primary care.
 - Combining anxiety and depression into a single bundle will incentivize testing for both.
 - SUDs will have its own episode, so this care is going to be removed as a PAC for Depression. The SUDs episode will get associated with Depression at level 5
- Since the depression is bundle is being modified, we will revisit depression outcomes when that modification process is complete.
- In addition, the discussion about these outcomes today can focus on this broader diagnostic cluster

Current
Depression
Bundle

Anxiety + OCD
+ Panic
disorders

Depression

Depression



October 6 25

C. Bundles

Bipolar Disorder



Bipolar Disorder Bundle



Bundle is open until end of analysis period

Trigger

- Inpatient claim with bipolar disorder as principal diagnosis
 OR
- Outpatient or professional billing claim with E&M (evaluation and management) service and bipolar disorder as diagnosis

Confirming trigger

 Another trigger as stated above at least 30 days after the first trigger

Included in bundle:

- All typical and complication costs for bipolar disorder during the duration of the bundle
- Complication includes, but are not limited to:
 - Suicide or self inflicted injury
 - overdose, poisoning wrong drug
 - accidental falls
 - decubitus ulcer



Bipolar Disorder episodes account for nearly \$96M in Annual Medicaid Spend



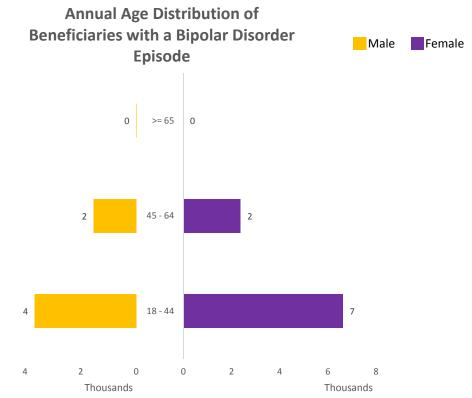
Total Annual Cost of Bipolar Disorder (to the State)

\$96M



Average Costs per Episode for Beneficiaries with a Bipolar Disorder Episode

\$3,500



osts Included

- Fee-for-service and MCO payments (paid encounters);
- Caveat: add-on payments included in some cost data, not in others (GME/IME, HCRA, Capital). Data not yet standardized.
 Source: 01/01/2012 12/31/2013 Medicaid claims, Level 5, General Population

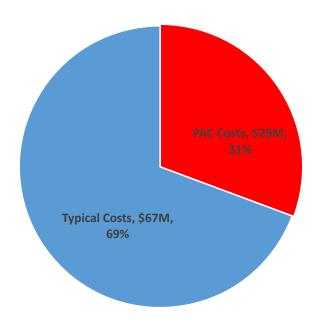


October 6 28

PAC Costs Represent \$29M of All Bipolar Disorder Costs

% Potentially Avoidable Complication Costs Relative to Total Costs of Bipolar Disorder Episodes

Total Annual Bipolar Disorder Spend: \$96M

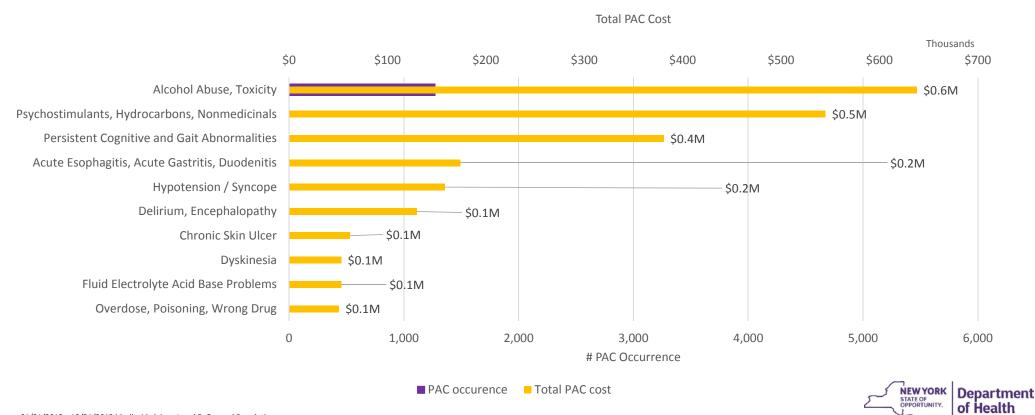


Costs Included:

- · Fee-for-service and MCO payments (paid encounters);
- Caveat: add-on payments included in some cost data, not in others (GME/IME, HCRA, Capital). Data not yet standardized.
 Source: 01/01/2012 12/31/2013 Medicaid claims, Level 5, General Population



Top 10 Bipolar Disorder PACs Represent 8% of the Total Cost of Bipolar Disorder PACs



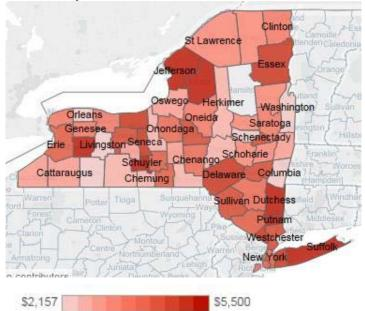
Department

of Health

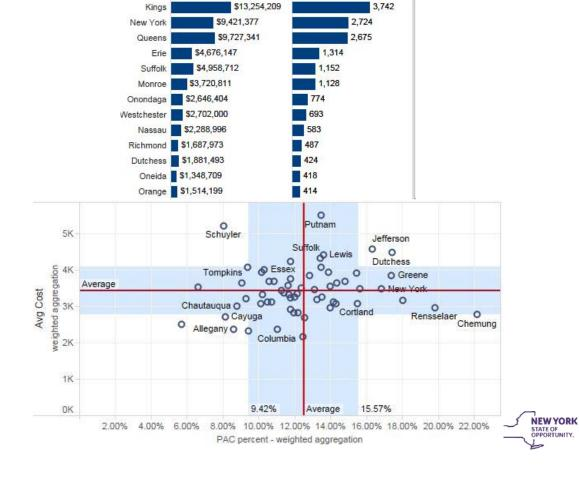
The Average Cost per Bipolar Episode is Between \$2,200 and

Bronx

\$5,500



Brighter red means higher costs



\$20,000,000 OK

\$14,111,022

4,219

Source: 01/01/2012 – 12/31/2013 Medicaid claims, Level 5, General Population

October 6 31

D. Outcome Measures

Bipolar Disorder



Remember: Criteria for Selecting Quality Measures

CLINICAL RELEVANCE

Focused on key outcomes of integrated care process

I.e. outcome measures are preferred over process measures; outcomes of the total care process are preferred over outcomes of a single component of the care process (i.e. the quality of one type of professional's care).

- For process measures: crucial evidence-based steps in integrated care process that may not be reflected in the patient outcome measures
- Existing variability in performance and/or possibility for improvement

RELIABILITY AND VALIDITY

Measure is well established by reputable organization

By focusing on established measures (owned by e.g. NYS Office of Quality and Patient Safety (OQPS), endorsed by the National Quality Forum (NQF), HEDIS measures and/or measures owned by organizations such as the Joint Commission, the validity and reliability of measures can be assumed to be acceptable.

Outcome measures are adequately risk-adjusted

Measures without adequate risk adjustment make it impossible to compare outcomes between providers.



Remember: Criteria for Selecting Quality Measures

FEASIBILITY

- Claims-based measures are preferred over nonclaims based measures (clinical data, surveys)
- When clinical data or surveys are required, existing sources must be available

I.e. the link between the Medicaid claims data and this clinical registry is already established.

Preferably, data sources be patient-level data

This allows drill-down to patient level and/or adequate risk-adjustment. The exception here is measures using samples from a patient panel or records. When such a measure is deemed crucial, and the infrastructure exists to gather the data, these measures could be accepted.

Data sources must be available without significant delay

I.e. data sources should not have a lag longer than the claims-based measures (which have a lag of six months).

KEY VALUES

Behavioral health transformation focus

i.e., measures are person-centered, recoveryoriented, integrated, data-driven and evidencebased



Measure Review Process

Similar process as was used in that last meeting: decide on measures by theme.

- Assessment and Screening
- Monitoring and Education
- Medication and Treatment Management
- Outcomes of care

After reviewing the list, assign measures to a categorization "bucket."





Categorizing and Prioritizing Measures by Category (or 'Buckets')



CATEGORY 1

Approved quality measures that are felt to be both clinically relevant, reliable and valid, and feasible.



CATEGORY 2

Measures that are clinically relevant, valid and probably reliable, but where the feasibility could be problematic. These measures should be investigated during the 2016 or 2017 pilot.



CATEGORY 3

Measures that are insufficiently relevant, valid, reliable and/or feasible.



Outcome Measures by Source

DSRIP

- Diabetes Screening for People With Schizophrenia or Bipolar Disorder Who Are Using Antipsychotic Medications
- Potentially preventable ED visits (PPV) (for persons with BH diagnosis)
- Potentially preventable readmissions (PPR) for SNF patients

QARR

- Readmission to mental health inpatient care within 30 days of discharge
- Admission to lower level care within 14 days if discharge from inpatient rehab or detox treatment

NQF

- Bipolar Disorder and Major Depression: Appraisal for alcohol or chemical substance use
- Proportion of patients with a chronic condition that have a potentially avoidable complication during a calendar year

HEDIS/NCQA

- Cardiovascular Health Screening for People With Schizophrenia or Bipolar Disorder Who Are Prescribed Antipsychotic Medications
- Diabetes Screening for People With Schizophrenia or Bipolar Disorder Who Are Using Antipsychotic Medications



Outcome Measures by Source

Center for Quality Assessment and Improvement in Mental Health

- Bipolar disorder: the percentage of patients with bipolar disorder who receive an initial assessment that considers alcohol and chemical substance use
- Bipolar disorder: the percentage of patients diagnosed with bipolar disorder who receive an initial assessment that considers the risk of suicide
- Bipolar disorder: the percentage of patients diagnosed with bipolar disorder and treated with an atypical antipsychotic agent who
 received at least one assessment for hyperlipidemia within the initial 16 week period of treatment
- <u>Bipolar disorder: the percentage of patients diagnosed with bipolar disorder and treated with an antipsychotic agent who were assessed for the presence of extrapyramidal symptoms twice within the first 24 weeks of treatment</u>
- Bipolar disorder: the percentage of patients diagnosed with bipolar disorder and treated with an atypical antipsychotic agent who
 receive at least one screening for hyperglycemia within the initial 16 weeks of treatment
- <u>Bipolar disorder: the percentage of patients diagnosed and treated for bipolar disorder who are monitored for change in their symptom complex within 12 weeks of initiating treatment</u>
- <u>Bipolar disorder: the percentage of patients diagnosed and treated for bipolar disorder who are monitored for change in their level-of-functioning in response to treatment</u>
- Bipolar disorder: the percentage of patients with bipolar disorder who were monitored for weight gain during initial 12 week period of treatment
- Bipolar disorder: the percentage of patients diagnosed and treated for bipolar disorder who are provided with education and information about their illness and treatment within 12 weeks of initiating treatment



Outcome Measures by Source

Center for Quality Assessment and Improvement in Mental Health (cont.)

- Bipolar disorder: the percentage of patients with Bipolar I Disorder with mania/hypomania, mixed or cycling symptoms and behaviors who have evidence of use of pharmacotherapy agent with antimanic properties during the first 12 weeks of treatment
- Bipolar disorder: percentage of patients with Bipolar I Disorder with depressive symptoms and behaviors who have evidence of use of a mood stabilizing or antimanic agent during the first 12 weeks of pharmacotherapy treatment
- <u>Bipolar disorder: the percentage of patients diagnosed with bipolar disorder and treated with lithium who have evidence of a lithium serum medication level with 12 weeks of beginning treatment</u>
- Bipolar disorder: the percentage of patients with Bipolar I Disorder symptoms and behaviors who received monotherapy with an antidepressant agent during the first 12 weeks of treatment
- Bipolar disorder: the percentage of patients with bipolar disorder who receive a recommendation for an adjunctive psychosocial intervention, including evidence-based therapies, within 12 weeks of initiating treatment

CMS

Adherence to Mood Stabilizers for Individuals with Bipolar I Disorder



Selection of Measures – Assessment and Screening

Topic	#	Quality Measure	Type of	DSRIP	QARR	NQF	NCQA	HEDIS	Center for Quality	CMS	Availa	bility	uo
			Measure						Assessment and Improvement in Mental Health (CQAIMH)		Medicaid Claims Data	Clinical data	CAG categorization
	1	Bipolar Disorder and Major Depression: Appraisal for alcohol or chemical substance use	Process			Х					Yes	No	
	2	Bipolar disorder: the percentage of patients with bipolar disorder who receive an initial assessment that considers alcohol and chemical substance use.	Process						Х		No	Yes	
and Screening	3	Cardiovascular Health Screening for People With Schizophrenia or Bipolar Disorder Who Are Prescribed Antipsychotic Medications	Process				Х	Х			Yes	Yes	
	4	Diabetes Screening for People With Schizophrenia or Bipolar Disorder Who Are Using Antipsychotic Medications	Process	X			Х	Х			Yes	No	
Assessment	5	Bipolar disorder: the percentage of patients diagnosed with bipolar disorder who receive an initial assessment that considers the risk of suicide.	Process						Х		No	Yes	
	6	Bipolar disorder: the percentage of patients diagnosed with bipolar disorder and treated with an atypical antipsychotic agent who received at least one assessment for hyperlipidemia within the initial 16 week period of treatment.	Process						Х			Yes	



Selection of Measures – Assessment and Screening

Topic	#	Quality Measure	Type of	DSRIP	QARR	NQF	NCQA	HEDIS	Center for Quality	CMS	Availa	oility	ou
			Measure						Assessment and Improvement in Mental Health (CQAIMH)		Medicaid Claims Data	Clinical data	CAG categorization
and Screening	7	Bipolar disorder: the percentage of patients diagnosed with bipolar disorder and treated with an antipsychotic agent who were assessed for the presence of extrapyramidal symptoms twice within the first 24 weeks of treatment.	Process						X		No	Yes	
Assessment a	8	Bipolar disorder: the percentage of patients diagnosed with bipolar disorder and treated with an atypical antipsychotic agent who receive at least one screening for hyperglycemia within the initial 16 weeks of treatment.	Process						X		No	Yes	



Selection of Measures – Monitoring and Education

	1		_										
Topic	#	Quality Measure	Type of Measure	DSRIP	QARR	NQF	NCQA	HEDIS	CQAIMH	CMS	Availa Medicaid Claims Data	ability Clinical data	CAG categorization
_	1	Bipolar disorder: the percentage of patients diagnosed and treated for bipolar disorder who are monitored for change in their symptom complex within 12 weeks of initiating treatment.	Process						X		No	Yes	
and Education	2	Bipolar disorder: the percentage of patients diagnosed and treated for bipolar disorder who are monitored for change in their level-offunctioning in response to treatment.	Process						Х		No	Yes	
Monitoring a	3	Bipolar disorder: the percentage of patients with bipolar disorder who were monitored for weight gain during initial 12 week period of treatment.	Process						Х		No	Yes	
	4	Bipolar disorder: the percentage of patients diagnosed and treated for bipolar disorder who are provided with education and information about their illness and treatment within 12 weeks of initiating treatment.	Process						Х		No	Yes	



Selection of Measures – Medication and Treatment Management

Topic	#	Quality Measure	Type of	DSRIP	QARR	NQF	NCQA	HEDIS	CQAIMH	CMS	Avail	ability	uo
			Measure								Medicaid Claims Data	Clinical data	CAG categorization
±	1	Adherence to Mood Stabilizers for Individuals with Bipolar I Disorder	Process							Х	Yes	Yes	
ent Management	2	Bipolar disorder: the percentage of patients with Bipolar I Disorder with mania/hypomania, mixed or cycling symptoms and behaviors who have evidence of use of pharmacotherapy agent with antimanic properties during the first 12 weeks of treatment.*	Process						Х		No	Yes	
tion and Treatment	3	Bipolar disorder: percentage of patients with Bipolar I Disorder with depressive symptoms and behaviors who have evidence of use of a mood stabilizing or antimanic agent during the first 12 weeks of pharmacotherapy treatment.*	Process						Х		No	Yes	
Medication	4	Bipolar disorder: the percentage of patients diagnosed with bipolar disorder and treated with lithium who have evidence of a lithium serum medication level with 12 weeks of beginning treatment.*	Process						Х		No	Yes	

^{*} Though the description of the measure does not explicitly state, data for these measures could probably come from claims.



Bipolar disorder

Selection of Measures – Medication and Treatment Management

Topic	#	Quality Measure	Type of	DSRIP	QARR	NQF	NCQA	HEDIS	CQAIMH	CMS	Avail	ability	on
			Measure								Medicaid Claims Data	Clinical data	CAG categorization
Treatment nent	5	Bipolar disorder: the percentage of patients with Bipolar I Disorder symptoms and behaviors who received monotherapy with an antidepressant agent during the first 12 weeks of treatment.	Process						X		No	Yes	
Medication and Trea Management	6	Bipolar disorder: the percentage of patients with bipolar disorder who receive a recommendation for an adjunctive psychosocial intervention, including evidence-based therapies, within 12 weeks of initiating treatment.	Process						Х		No	Yes	



Selection of Measures – Outcomes of Care

Topic	#	Quality Measure	Type of	DSRIP	QARR	NQF	NCQA	HEDIS	CQAIMH	CMS	Avai	lability	5
			Measure								Medicaid Claims Data	Clinical data	CAG categorization
	1	Potentially preventable ED visits (PPV) (for persons with BH diagnosis)	Outcome	X							Yes	No	
Care	2	Potentially preventable readmissions (PPR) for SNF patients	Outcome	X							Yes	No	
s of	3	Readmission to mental health inpatient care within 30 days of discharge	Outcome		X						Yes	Yes	
Outcome	4	Admission to lower level care within 14 days if discharge from inpatient rehab or detox treatment	Outcome		X						Yes	Yes	
	5	Proportion of patients with a chronic condition that have a potentially avoidable complication during a calendar year.	Outcome			X					Yes	No	



The 4th CAG Meeting will be on 10/28 in Albany

Meeting 4

- Depression Outcome Measures
- Trauma and Stressor Bundle
- Wrap-up of open questions





Appendix

October 2015

Assessment and Screening Quality Measures

#	Source	Quality Measure	Measure Steward	Data Source	Description	Numerator	Denominator
1	SAMSHA	Bipolar Disorder and Major Depression: Appraisal for alcohol or chemical substance use	NQF		age or older with depression or bipolar disorder with evidence of an initial assessment that includes an appraisal for alcohol or chemical substance use.	assessment for alcohol or other substance use following or concurrent with the new diagnosis, and prior to or concurrent with the initiation of treatment for	Patients in the Initial Patient Population with a new diagnosis of unipolar depression or bipolar disorder during the first 323 days of the measurement period, and evidence of treatment for unipolar depression or bipolar disorder within 42 days of diagnosis. The existence of a 'new diagnosis' is established by the absence of diagnoses and treatments of unipolar depression or bipolar disorder during the 180 days prior to the diagnosis.
2	cellence (STABLE)	Bipolar disorder: the percentage of patients with bipolar disorder who receive an initial assessment that considers alcohol and chemical substance use.	Center for Quality Assessmen t and Improvem ent in Mental Health		percentage of patients with bipolar disorder who receive an initial assessment that considers alcohol and chemical substance use.	Patients who receive an initial assessment for bipolar disorder that includes consideration of alcohol/chemical substance use	Patients diagnosed with bipolar disorder
3	NQF	Cardiovascular Health Screening for People With Schizophrenia or Bipolar Disorder Who Are Prescribed Antipsychotic Medications	National Committee for Quality Assurance	data	l .	_	Individuals ages 25 to 64 years of age by the end of the measurement year with a diagnosis of schizophrenia or bipolar disorder who were prescribed any antipsychotic medication during the measurement year.



Assessment and Screening Quality Measures

#	Source	Quality Measure	Measure Steward	Data Source	Description	Numerator	Denominator
4	HEDIS/ DSRIP/NQF	Diabetes Screening for People With Schizophrenia or Bipolar Disorder Who Are Using Antipsychotic Medications	HEDIS	Claims	percentage of members 18 to 64	performed during the	Medicaid members age 18 to 64 years as of December 31 of the measurement year with schizophrenia or bipolar disorder who were dispensed an antipsychotic medication
5	cellence (STABLE) Performance	Bipolar disorder: the percentage of patients diagnosed with bipolar disorder who receive an initial assessment that considers the risk of suicide	Center for Quality Assessment and Improvement in Mental Health	Clinical Data	percentage of patients diagnosed with bipolar disorder who receive an initial assessment that considers the	Patients who receive an initial assessment for bipolar disorder that includes an appraisal of the risk of suicide	Patients diagnosed with bipolar disorder
6	for Bipolar Ex cellence (STABLE) Performance Measures	Bipolar disorder: the percentage of patients diagnosed with bipolar disorder and treated with an atypical antipsychotic agent who received at least one assessment for hyperlipidemia within the initial 16 week period of treatment.	Center for Quality Assessment and Improvement in Mental Health	Clinical Data	percentage of patients diagnosed with bipolar disorder and treated with an atypical antipsychotic agent	hyperlipidemia within 16 weeks after initiating treatment with an atypical antipsychotic agent	Patients diagnosed with bipolar disorder and treated with an atypical antipsychotic agent



Assessment and Screening Quality Measures

October 6

#	Source	Quality Measure	Measure Steward	Data Source	Description	Numerator	Denominator
7	cellence (STABLE) Performance Measures	Bipolar disorder: the percentage of patients diagnosed with bipolar disorder and treated with an antipsychotic agent who were assessed for the presence of extrapyramidal symptoms twice within the first 24 weeks of treatment.	Center for Quality Assessment and Improvement in Mental Health	Clinical Data	This measure is used to assess the percentage of patients diagnosed with bipolar disorder and treated with an antipsychotic agent who were assessed for the presence of extrapyramidal symptoms (EPS) twice within the first 24 weeks of treatment.	Patients assessed for extrapyramidal symptoms (EPS) twice during initial 24 weeks of treatment	Patients diagnosed and treated for bipolar disorder with an antipsychotic agent
8	cellence (STABLE) Performance Measures	Bipolar disorder: the percentage of patients diagnosed with bipolar disorder and treated with an atypical antipsychotic agent who receive at least one screening for hyperglycemia within the initial 16 weeks of treatment.	Center for Quality Assessment and Improvement in Mental Health	Clinical Data	with bipolar disorder and treated with an atypical antipsychotic agent who receive at least one screening	Patients who are screened for evidence of hyperglycemia within 16 weeks after initiating treatment with an atypical antipsychotic agent	Patients diagnosed with bipolar disorder and treated with an atypical antipsychotic agent



October 6 50

Monitoring and Education Quality Measures

#	Source	Quality Measure	Measure Steward	Data Source	Description	Numerator	Denominator
1	cellence (STABLE) Performance	Bipolar disorder: the percentage of patients diagnosed and treated for bipolar disorder who are monitored for change in their symptom complex within 12 weeks of initiating treatment	Center for Quality Assessment and Improvement in Mental Health		and treated for bipolar disorder who are monitored for change in their symptom complex within 12 weeks of initiating treatment.	, ,	Patients diagnosed and treated for bipolar disorder
2	cellence (STABLE) Performance	Bipolar disorder: the percentage of patients diagnosed and treated for bipolar disorder who are monitored for change in their level-of-functioning in response to treatment.	Center for Quality Assessment and Improvement in Mental Health		and treated for bipolar disorder who	functioning was evaluated	Patients diagnosed and treated for bipolar disorder
3	cellence (STABLE)	Bipolar disorder: the percentage of patients with bipolar disorder who were monitored for weight gain during initial 12 week period of treatment.	Center for Quality Assessment and Improvement in Mental Health	Clinical Data	percentage of patients with bipolar disorder who were	Patients who have had actual weight documented twice within the initial 12 weeks of treatment	Patients diagnosed with bipolar disorder



October 6 51

Monitoring and Education Quality Measures

#	Source	Quality Measure	Measure Steward	Data Source	Description	Numerator	Denominator
4	Standards	Bipolar disorder: the	Center for	Clinical Data	This measure is used to assess the	Patients who receive	Patients diagnosed and treated
	for Bipolar Ex	percentage of patients	Quality		percentage of patients diagnosed	education/information	for bipolar disorder
	cellence	diagnosed and treated for	Assessment and		and treated for bipolar disorder who	about bipolar disorder within	
	(STABLE)	bipolar disorder who are	Improvement in		are provided with education and	12 weeks of initiating	
	Performance	provided with education and	Mental Health		information about their illness and	treatment	
	Measures	information about their illness			treatment within 12 weeks of		
		and treatment within 12 weeks			initiating treatment.		
		of initiating treatment.					



October 6 5

Medication and Treatment Management Quality Measures

#	Source	Quality Measure	Measure Steward	Data Source	Description	Numerator	Denominator
1		Adherence to Mood Stabilizers for Individuals with Bipolar I Disorder	Centers for Medicare & Medicaid Services	Claims/clinical data	period with bipolar I disorder who had at least two prescription drug claims for mood stabilizer medications and had a Proportion of	mood stabilizer medications and have a PDC of at least 0.8 for mood stabilizer medications.	measurement period with bipolar I disorder and at least two
2	for Bipolar Ex cellence (STABLE) Performance Measures	Bipolar disorder: the percentage of patients with Bipolar I Disorder with mania/hypomania, mixed or cycling symptoms and behaviors who have evidence of use of pharmacotherapy agent with antimanic properties during the first 12 weeks of treatment	Center for Quality Assessment and Improvement in Mental Health	Clinical Data	This measure is used to assess the percentage of patients with Bipolar I Disorder with mania/hypomania, mixed or cycling symptoms	of an antimanic agent during the first 12 weeks of pharmacotherapy treatment	Patients with Bipolar I Disorder episodes with -Manic/hypomanic symptoms or behaviors -Mixed symptoms or behaviors -Cycling symptoms or behaviors
3	for Bipolar Ex cellence (STABLE) Performance Measures		Quality	Clinical Data	of patients with Bipolar I Disorder with depressive symptoms and behaviors who have evidence of use of a mood stabilizing or	of a mood stabilizing or	Patients with Bipolar I Disorder with symptoms or episodes that involve depression



Medication and Treatment Management Quality Measures

#	Source	Quality Measure	Measure Steward	Data Source	Description	Numerator	Denominator
4	cellence	Bipolar disorder: the percentage of patients diagnosed with bipolar disorder and treated with lithium who have evidence of a lithium serum medication level with 12 weeks of beginning treatment.		Clinical Data	of patients diagnosed with bipolar disorder and treated with lithium	Patients with a serum medication level within 12 weeks of beginning treatment with lithium	Patients diagnosed and treated for bipolar disorder with a lithium agent
5	for Bipolar Ex cellence (STABLE) Performance	Bipolar disorder: the percentage of patients with Bipolar I Disorder symptoms and behaviors who received monotherapy with an antidepressant agent during the first 12 weeks of treatment.	Center for Quality Assessment and Improvement in Mental Health		of patients with Bipolar I Disorder symptoms and behaviors who received monotherapy with an antidepressant agent during the first 12	Patients who receive only antidepressant monotherapy during the first 12 weeks following initiation of pharmacotherapy treatment	Patients diagnosed with Bipolar I Disorder
6	cellence (STABLE) Performance Measures	Bipolar disorder: the percentage of patients with bipolar disorder who receive a recommendation for an adjunctive psychosocial intervention, including evidence-based therapies, within 12 weeks of initiating treatment.	Center for Quality Assessment and Improvement in Mental Health	Clinical Data	of patients with bipolar disorder who receive a recommendation for an adjunctive psychosocial intervention, including evidence-	Patients with a recommendation for psychosocial intervention within 12 weeks of initiating treatment	Patients diagnosed and treated for bipolar disorder



Outcomes of Care Quality Measures

#	Source	Quality Measure	Measure Steward	Data Source	Description	Numerator	Denominator
1	DSRIP	Potentially preventable ED visits (for persons with BH diagnosis)	3M	Claims			
2	DSRIP	Potential preventable readmission for SNF (skilled nursing facilities) patients	3M	Claims			
3	QARR	Readmission to mental health inpatient care within 30 days of discharge		Claims			
4	QARR	Admission to lower level of care within 14 days of discharge from inpatient rehab or detox treatment		Claims			
5	NQF	1 '	Excellence	Claims	years who were identified as having at least one of the following chronic conditions: Diabetes Mellitus (DM), Congestive Heart Failure (CHF), Coronary Artery Disease (CAD), Hypertension (HTN), Bipolar disorder (BPL) Chronic Obstructive Pulmonary Disease (COPD) or Asthma, were followed for one-year, and had one or more potentially avoidable complications (PACs).	having one of six chronic conditions: Diabetes Mellitus (DM), Congestive Heart Failure (CHF), Coronary Artery Disease (CAD), Hypertension (HTN), Bipolar disorder (BPL), Chronic Obstructive Pulmonary Disease (COPD) or Asthma, during the episode time	Adult patients aged 18 – 65 years who had a trigger code for one of the six chronic conditions: Diabetes Mellitus (DM), Congestive Heart Failure (CHF), Coronary Artery Disease (CAD), Hypertension (HTN), Bipolar disorder (BPL), Chronic Obstructive Pulmonary Disease (COPD) or Asthma (with no exclusions), and were followed for one year from the trigger code.

